

g9/2 AND h11/2 bands in121,123,125Cs

N. Yoshikawa, J. Gizon, A. Gizon

▶ To cite this version:

N. Yoshikawa, J. Gizon, A. Gizon. g9/2 AND h11/2 bands in
121,123,125Cs. Journal de Physique Lettres, 1978, 39 (8), pp.102-104. 10.1051/jphyslet:01978003908010200 . jpa-00231452

HAL Id: jpa-00231452 https://hal.science/jpa-00231452

Submitted on 4 Feb 2008

HAL is a multi-disciplinary open access archive for the deposit and dissemination of scientific research documents, whether they are published or not. The documents may come from teaching and research institutions in France or abroad, or from public or private research centers. L'archive ouverte pluridisciplinaire **HAL**, est destinée au dépôt et à la diffusion de documents scientifiques de niveau recherche, publiés ou non, émanant des établissements d'enseignement et de recherche français ou étrangers, des laboratoires publics ou privés. Classification Physics Abstracts 21.60 - 27.60

$g_{9/2}$ AND $h_{11/2}$ BANDS IN $^{121,123,125}Cs$

N. YOSHIKAWA (*), J. GIZON and A. GIZON

Institut des Sciences Nucléaires (IN2 P3) 53, av. des Martyrs, 38000 Grenoble, France

(Reçu le 15 février 1978, accepté le 2 mars 1978)

Résumé. — Des cascades de transitions E2 pures dans ^{121,123,125}Cs forment les bandes découplées résultant de l'existence d'un proton dans la plus basse orbitale de la couche $h_{11/2}$. La séquence de niveaux $\Delta I = 1$ a ses origines dans un trou de proton dans la couche $g_{9/2}$. Ces résultats impliquent une forme prolate pour ces noyaux de césium.

Abstract. — Cascades of stretched E2 transitions in ^{121,123,125}Cs constitute the decoupled bands generated from a proton in the lowest orbital of the $h_{11/2}$ shell. A $\Delta I = 1$ sequence originates from a hole in the $g_{9/2}$ proton shell. The results for both the $h_{11/2}$ and the $g_{9/2}$ bands imply a prolate shape of these nuclei.

Since the discovery of the band structure built on a unique-parity state in odd-A La isotopes [1], many bands based on $11/2^-$ states have been established in the same nuclear region ($50 \le Z, N \le 82$). They show strong-coupled structure generated from a neutron-hole state in Ba, Ce, Nd nuclei [2] and decoupled one based on a proton particle state in I isotopes [3] (for example). The rotation-aligned model [4] has been successful in explaining such features. Further studies extended to other nuclei are interesting in order to ascertain the evolution of these properties of such transitional nuclei as a function of their neutron and proton numbers.

Results are reported here for odd-A Cs isotopes which were produced by (¹²C, p2n) reactions. Preliminary data [5] were published simultaneously with those [6] of the Stony Brook group who used other reactions to investigate neutron-deficient Cs nuclei.

The experiments were carried out with the external beam of ${}^{12}C$ ions from the Grenoble variable energy cyclotron, at various energies between 55 and 63 MeV. Leadbacked targets of about 2 mg/cm² were made with metallic tin enriched to 79.6 %, 66.5 % and 84.4 % in ${}^{112}Sn$, ${}^{114}Sn$ and ${}^{116}Sn$, respectively. The ${}^{112}Sn$ target was obtained from the oxide after reduction with hydrogen.

Excitation functions, in-beam and out-of-beam single spectra and the angular distribution of γ -rays

(6 angles including 0° to the beam) were measured. The γ - γ -t coincidence experiments were performed with two coaxial Ge(Li) detectors. Due to the fact that the (¹²C, 3n), (¹²C, p2n) and (¹²C, αxn) reactions were competing, the lines in the Cs isotopes were identified by seeking coincidences between the γ -lines and the evaporated particles. The protons and α particles were detected with a silicon detector placed near the target and covered with a 400 µg/cm² aluminium absorber.

Energies, intensities and A_2 values of the transitions placed in the partial level schemes of 121,123,125 Cs (Figs. 1 and 2) are listed in table I.

From γ -p and γ - γ coincidence spectra, two types of cascades have been identified. The first one consists of stretched E2 transitions with energies similar to those of the level spacings in the even-even Xe cores as indicated in figure 1. This is a characteristic property of decoupled bands based on an $11/2^-$ state generated from the $h_{11/2}$ proton shell. As in the odd-A lanthanum cases [1], the Fermi surface is located on the lowest orbital of the $h_{11/2}$ shell and the coupling of a prolate core with the odd quasi-proton gives rise to a $\Delta I = 2$ sequence [7]. The $11/2^{-}$, $15/2^{-}$, $19/2^{-}$... levels are strongly populated in the de-excitation of the compound nucleus produced with ${}^{12}C$ ions; the unfavored states (I = j + 1, j + 3, j + 5, ...), on the contrary, are difficult to identify. Despite this difficulty, the assignments of the $21/2^-$ levels in 121,123 Cs and of the $17/2^-$ in 125 Cs could be made. They are supported by the strongly negative A_2

^(*) On leave from the Institute for Nuclear Study, Tokyo, Japon.

TABLE I

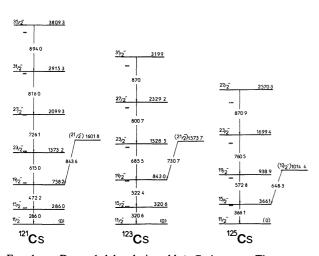
Transitions placed in the partial level schemes of ^{121,123,125}Cs

¹²¹ Cs				¹²³ Cs			
$\frac{E_{\gamma}}{(\text{keV})}$	Transition	$I_{\gamma}\left(^{a} ight)$	A_2^{\exp}/A_0	$\frac{E_{\gamma}}{(\text{keV})}$	Transition	$I_{\gamma}(^{a})$	$A_2^{\rm exp}/A_0$
 244.7 276.1	$\begin{array}{c} &\\ 11/2^+ \rightarrow & 9/2^+\\ 13/2^+ \rightarrow & 11/2^+ \end{array}$	47 31	0.03(1) 0.12(2)	269.1 303.7	$\begin{array}{ccc} & & \\ 11/2^+ & \rightarrow & 9/2^+ \\ 13/2^+ & \rightarrow & 11/2^+ \end{array}$	16 9	0.19(7) 0.12(6)
286.0	$15/2^- \rightarrow 11/2^-$	100	0.33(3)	320.6	$15/2^- \rightarrow 11/2^-$	100	0.32(4)
303.3 327.6	$15/2^+ \rightarrow 13/2^+$ $17/2^+ \rightarrow 15/2^+$	27 19	0.09(2) 0.02(5)	337.0 366.3	$\begin{array}{rrr} 15/2^+ & \to & 13/2^+ \\ 17/2^+ & \to & 15/2^+ \end{array}$	7 5	0.15(7) 0.08(5)
347.1 360.4	$19/2^+ \rightarrow 17/2^+$ $21/2^+ \rightarrow 19/2^+$	10 7	-0.02(4) 0.00(6)	388.8 522.4	$\begin{array}{rrr} 19/2^+ &\to 17/2^+ \\ 19/2^- &\to 15/2^- \end{array}$	3 71	0.04(3) 0.36(4)
366.0 367.8	$25/2^+ \rightarrow 23/2^+$ $23/2^+ \rightarrow 21/2^+$	6 8	0.11(2) 0.09(2)	572.7 640 (^b)	$\begin{array}{rrr} 13/2^+ & \to & 9/2^+ \\ 15/2^+ & \to & 11/2^+ \end{array}$	9 8 (^b)	0.30(3)
472.2 521 (°)	$19/2^- \rightarrow 15/2^-$ $13/2^+ \rightarrow 9/2^+$	82 (^b) 8	0.34(2) 0.17(4)	685.5 703 (^b)	$\begin{array}{ccc} 13/2^{-} & \rightarrow 12/2^{-} \\ 23/2^{-} & \rightarrow 19/2^{-} \\ 17/2^{+} & \rightarrow 13/2^{+} \end{array}$	36 8 (^b)	0.31(1)
579.8	$15/2^+ \rightarrow 11/2^+$	9	0.30(2)	730.7	$(21/2^-) \rightarrow 19/2^-$	14	- 0.51(3)
615.0 (°) 631.5	$23/2^- \rightarrow 19/2^-$ $17/2^+ \rightarrow 13/2^+$	< 58 13	0.32(2) 0.29(3)	755 (^b) 800.7	$\begin{array}{rrr} 19/2^+ & \to & 15/2^+ \\ 27/2^- & \to & 23/2^- \end{array}$	9 (^b) 20	0.13(20)
675 (°) 708 (°)	$19/2^+ \rightarrow 15/2^+$ $21/2^+ \rightarrow 17/2^+$	10 18	0.30(2) 0.27(7)	870	$31/2^- \rightarrow 27/2^-$	7 (^b)	0.37(18)
726.1 728 (°)	$27/2^- \rightarrow 23/2^-$ $23/2^+ \rightarrow 19/2^+$	39 9	0.30(2) 0.30(3)	366.1	$\frac{cs}{15/2^- \rightarrow 11/2^-}$	100	0.25(3)
734 (°)	$25/2^+ \rightarrow 21/2^+$	7	0.34(2)	572.8	$19/2^- \rightarrow 15/2^-$	52 18	0.27(2)
816.0 843.6	$31/2^- \rightarrow 27/2^-$ $21/2^- \rightarrow 19/2^-$ $35/2^- \rightarrow 21/2^-$	20 7 8	0.16(2) - 0.48(5) 0.10(4)	648.3 760.5 870.0	$(17/2^{-}) \rightarrow 15/2^{-}$ $23/2^{-} \rightarrow 19/2^{-}$ $27/2^{-} \rightarrow 23/2^{-}$	18 21 17	-1.05(18) 0.18(10) 0.18(7)
894.0	$35/2^- \rightarrow 31/2^-$	0	0.19(4)	870.9	$27/2^- \rightarrow 23/2^-$	1/	0.18(7)

(a) Relative intensities normalized to the $15/2^- \rightarrow 11/2^-$ transitions.

(b) Value deduced from the γ - γ coincidence spectra.

(*) Unresolved line in the singles γ -ray spectrum. The energy is obtained from γ - γ spectra.



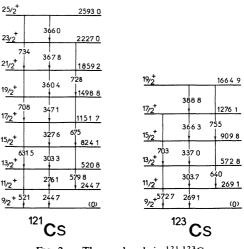


FIG. 2. — The $g_{9/2}$ bands in ^{121,123}Cs.

FIG. 1. — Decoupled bands in odd-A Cs isotopes. The crosses indicate the levels in the ground bands of the even-even Xe neighbouring nuclei.

coefficients of the M1 + E2 transitions which deexcite them.

The second kind of band found has a $\Delta I = 1$ rotational-like character. The assignment is based

on three main arguments : i) Positive A_2 coefficients correspond to positive δ (E2/M1) mixing ratios for $I + 1 \rightarrow I$, M1 + E2 transitions in bands generated from proton-hole configurations. ii) For Z = 55and for a positive β deformation in the range $0.1 \leq \beta \leq 0.3$, the only possible hole in the highest

References

Nilsson orbital of a shell is a $g_{9/2}$ one. iii) Ekström *et al.* [8] have observed a 9/2 isomer in ¹²¹Cs which is very likely the basic state of the $\Delta I = 1$ bands shown in figure 2. This band, based on a $1g_{9/2}$ hole-state was already known in odd-*A* Sb [9] and I [4] nuclei and observed in ¹²¹Cs [10].

The whole set of data relative to both $h_{11/2}$ and $g_{9/2}$ collective excitations is compatible with the triaxial-rotor-plus-particle model [8]. Indeed a prolate-type triaxial core coupled to a rotation-aligned $h_{11/2}$ proton and to a $g_{9/2}$ proton-hole reproduces the main features such as level energies, mixing ratios and branching ratios. The experimental evidence for triaxial shapes has been shown [11] in the similar case of light La nuclei.

Information on the behaviour of these Cs nuclei at high angular momentum can be extracted by considering the moment of inertia and the rotational frequency. A comparison of backbending plots for nuclei in the Cs region is shown in figure 3. It is seen that the even-even neighbouring nuclei do backbend between the 10^+ and 12^+ levels. In spite of the small number of experimental points, it seems that the $g_{9/2}$ positive-parity band in 121 Cs behaves like the yrast band in 122 Ba at almost the same rotational frequency. On the other hand, the $h_{11/2}$ decoupled band in 121,123 Cs does not backbend. These facts are in

- [1] LEIGH, J. R., NAKAI, K., MAIER, K. H., PUHLHOFFER, F., DIAMOND, R. M. and STEPHENS, F. S., *Nucl. Phys.* A 213 (1973) 1.
- [2] GIZON, J., GIZON, A., MAIER, M. R., DIAMOND, R. M. and STEPHENS, F. S., Nucl. Phys. A 222 (1974) 557.
- GIZON, J., GIZON, A. and MEYER-ter-VEHN, J., Nucl. Phys. A 277 (1977) 464.
- [3] HAGEMANN, U., KELLER, H. J. and BRINCKMANN, H. F., Nucl. Phys. A 289 (1977) 292.
 - GORDON, D. M., GAI, M., GAIGALAS, A. K., SHROY, R. E. and FOSSAN, D. B., *Phys. Lett.* **67B** (1977) 161.
- [4] STEPHENS, F. S., Rev. Mod. Phys. 47 (1975) 43.
- [5] YOSHIKAWA, N., GIZON, J. and GIZON, A., Proc. Int. Conf. on Nuclear Structure, Tokyo, Sept. 1977, p. 361.
- [6] GARG, U., SJOREEN, T. P. and FOSSAN, D. B., Proc. Int. Conf. on Nuclear Structure, Tokyo, Sept. 1977, p. 360.

- [7] MEYER-ter-VEHN, J., Nucl. Phys. A 249 (1975) 111, 141.
- [8] EKSTRÖM, C., INGELMAN, S., WANNBERG, G. and SKARESTAD, M., Nucl. Phys. A 292 (1977) 144.
- [9] GARGALAS, A. K., SHROY, R. E., SCHATZ, G. and FOSSAN, D. B., Phys. Rev. Lett. 35 (1975) 555.
- [10] GARG, U., SJOREEN, T. P. and FOSSAN, D. B., Bull. Am. Phys. Soc. 22 (1977) 595.
- [11] BUTLER, P. A., MEYER-TET-VEHN, J., WARD, D., BERTSCHAT, H., COLOMBANI, P., DIAMOND, R. M. and STEPHENS, F. S., *Phys. Lett.* 56B (1975) 453.
- [12] WARD, D., BERTSCHAT, H., BUTLER, P. A., COLOMBANI, P., DIAMOND, R. M. and STEPHENS, F. S., *Phys. Lett.* 56B (1975) 139.

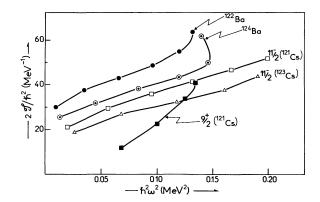


FIG. 3. — Backbending plots for nuclei in the Cs region.

agreement with deductions made from La data [12] which, in the rotation-aligned model, suggest that the backbending is mainly caused by two $h_{11/2}$ protons.

Acknowledgment. — The authors wish to thank Mr. Margotton for his technical assistance, Mr. Richaud for preparing the targets and the operating crew of the cyclotron for providing the beam.

One of us (N.Y.) wants to thank IN2 P3 for supporting his stay at the *Institut des Sciences Nucléaires de Grenoble*.