

HARD PHOTON PRODUCTION IN NUCLEUS-NUCLEUS COLLISIONS AT 30 MeV/u AND 44 MeV/u

R. Bertholet, S. Bjørnholm, M. Kwato Njock, M. Maurel, E. Monnand, H. Nifenecker, P. Perrin, J. Pinston, F. Schussler, D. Barneoud, et al.

▶ To cite this version:

R. Bertholet, S. Bjørnholm, M. Kwato Njock, M. Maurel, E. Monnand, et al.. HARD PHOTON PRO-DUCTION IN NUCLEUS-NUCLEUS COLLISIONS AT 30 MeV/u AND 44 MeV/u. International Conference on Heavy Ion Nuclear Collisions in the Fermi Energy Domain, Hicofed 86, 1986, Caen, France. pp.C4-201-C4-204, 10.1051/jphyscol:1986424 . jpa-00225790

HAL Id: jpa-00225790 https://hal.science/jpa-00225790

Submitted on 4 Feb 2008

HAL is a multi-disciplinary open access archive for the deposit and dissemination of scientific research documents, whether they are published or not. The documents may come from teaching and research institutions in France or abroad, or from public or private research centers. L'archive ouverte pluridisciplinaire **HAL**, est destinée au dépôt et à la diffusion de documents scientifiques de niveau recherche, publiés ou non, émanant des établissements d'enseignement et de recherche français ou étrangers, des laboratoires publics ou privés. HARD PHOTON PRODUCTION IN NUCLEUS-NUCLEUS COLLISIONS AT 30 MeV/u and 44 MeV/u

R. BERTHOLET, S. BJØRNHOLM, M. KWATO NJOCK, M. MAUREL,
E. MONNAND, H. NIFENECKER, P. PERRIN, J.A. PINSTON,
F. SCHUSSLER, D. BARNEOUD*, C. GUET** and Y. SCHUTZ**
DRF/SPh/PhN, Centre d'Etudes Nucléaires, 85X, F-38041 Grenoble Cedex, France
* Institut des Sciences Nucléaires (IN2P3, USTMG), 53 Avenue des

Martyrs, F-38026 Grenoble Cedex, France **GANIL, BP 5027, F-14021 Caen Cedex, France

<u>Résumé</u> - Les sections efficaces doublement différentielles de production du rayonnement de Bremsstrahlung ont été étudiées pour les réactions ${}^{40}\text{Ar} + 197\text{Au}$ à 30 MeV/u et ${}^{86}\text{Kr} + {}^{12}\text{C}$, Ag_{Nat} , ${}^{197}\text{Au}$ à 44 MeV/u. L'analyse qualitative des caractéristiques de l'émission γ observée suggère fortement que les premières collisions neutron-proton constituent la principale source de rayonnement.

<u>Abstract</u> - Doubly differential cross-sections for Bremsstrahlung production have been measured in the reactions $40 \,\mathrm{Ar} + 197 \,\mathrm{Au}$ at 30 MeV/u and $86 \,\mathrm{Kr} + 12 \,\mathrm{C}$, Ag_{Nat} and $197 \,\mathrm{Au}$ at 44 MeV/u. A qualitative analysis of the characteristics of the γ -ray emission suggests strongly that the initial proton-neutron collisions are the main source of nuclear Bremsstrahlung.

I - INTRODUCTION

Experiments on high energy photon production in nucleus-nucleus collisions have been reported very recently /1,2,3/ and different reaction mechanisms have been proposed to predict the production rate and the shape of the γ -spectra /4,5,6,7/. In an effort to increase our knowledge in this new field we have studied the $40 \, \text{Ar} + 197 \, \text{Au}$ reaction at 30 MeV/u and $86 \, \text{Kr} + 12 \, \text{C}$, $86 \, \text{Kr} + Ag_{\text{Nat}}$ and $86 \, \text{Kr} + 197 \, \text{Au}$ at 44 MeV/u. The $40 \, \text{Ar}$ projectile was provided by the SARA facility and the $^{86} \, \text{Kr}$ by the GANIL facility.

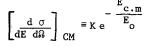
II - EXPERIMENTAL METHODS

The experimental set-up consisted of two identical detectors ; one was placed at the fixed angle $\theta_{LAB} = 90^{\circ}$ and the other was used to explore angles between 40° and 160°. The fixed detector was used for monitoring and, also, to obtain improved statistics at 90°. Each detector consisted of one active converter (10mm BaF2) and two (or three) plastic scintillators (2mm NE102) used to identify the electrons and positrons of the shower and a large volume 15 x 20 cm NaI(Tl) scintillator. The detection system was completed by a veto plastic scintillator to eliminate charged particles entering the detector and a TOF measurement (BaF2-RF) to eliminate neutrons. The γ -ray energy calibration was done with tagged photons produced at the SACLAY Linac. The γ -ray detection efficiency, which is the probability of producing a shower in the converter was computed with the EGS simulation code. The detection system has a low energy threshold of approximately 20 MeV.

III - <u>RESULTS</u>

Fig. 1 shows the γ -ray energy spectra observed at three laboratory angles. It is apparent

that the spectra have an exponential shape and their relative hardness increases as the angle decreases. On the other hand the cross-sections decreases smoothly with angle showing no apparent quadrupolar behavior. It is, therefore tempting to explain the data by an isotropic center of mass (c.m.) γ -ray distribution of exponential shape :



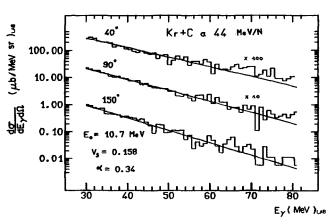


Fig. 1 - Energy spectra of high energy photons detected in the reaction 86 Kr + 12 C at 44 MeV/u. The lines have been calculated with eq.(2) of the text.

However a closer inspection shows that a better fit to the experimental data is obtained if one assumes that a part of the emission is anisotropic, with an E1 character. We have made the crude approximation that the source velocity (V_S) and the slope (E_0) are identical for the isotropic and anisotropic component. The amplitude of the anisotropic component has a large incertitude due to the lack of measurement below 40°. The cross-section relations used for the fit are:

$$\begin{bmatrix} \frac{d \sigma}{dE \ d\Omega} \end{bmatrix} = K e^{-\frac{c \cdot m}{E}} (1 - \alpha + \alpha \sin^2 \theta_{c.m})$$
(1)

$$\begin{bmatrix} \frac{d}{dE} \sigma \\ \frac{d}{dE} d\Omega \end{bmatrix}_{Lab} = \frac{K}{X} e^{-\frac{Lab}{E}} o (1 - \alpha + \frac{\alpha \sin^2 \theta_{Lab}}{X^2})$$
(2)

with $X = 1 - \frac{v_s}{c} \cos \theta_{Lab}$

and the results are reported in Table 1.

Several aspects of the γ -ray emission can be deduced from these experiments :

- The γ -energy spectrum has an exponentially decreasing shape. The slope parameter $E_{\rm O}$ decreases as the incident energy decreases and is nearly independent of the target in Kr induced reactions.

- The velocity of the γ -source in the collisions of asymmetric nuclei is very close to that of the nucleon-nucleon c.m.

- In the source c.m. the angular distribution is mainly isotropic. A small anisotropic E1 component of $\sim 25\%$ relative amplitude was tentatively deduced but no E2 component was evidenced. A similar result has recently been found by Grosse in C+C reaction at 60 MeV/u.

III - INTERPRETATION

The γ -ray production in nucleus-nucleus reactions and in p-nucleus reactions /8/ present several similarities. In both cases the γ -spectra have an exponentially decreasing shape and the γ -source velocity is close to that of the nucleon-nucleon c.m. Although no E1 isotropic component was found by the authors of ref./8/, we have deduced an amplitude $\alpha = 0.16$

 \pm 0.10 for this component, from a new examination of the previously studied p-C reaction (Table 1). All these features have already been explained by assuming that the γ -rays, in p induced reactions, are produced in the initial p-n-collisions /9/. This hypothesis is in good agreement with the fact that the γ cross-section, for different targets, is proportional to the number of expected initial p-n-collisions.

The similarities between p-nucleus and nuleus-nucleus reactions suggest strongly that the origin of the Bremsstrahlung radiation is the same in both cases. In order to verify this assertion we have shown in Fig. 2 that the cross-section is proportional to the number of initial collisions, in Kr induced reactions, at 44 MeV, for C, Ag and Au targets. The number of p-n-collisions have been computed with a simple equal participant model /4/. Calculations are however needed to confirm this first collision hypothesis and especially to test the variation of the slope parameter E_0 with the bombarding energy.

System	E _i MeV/u	E _O MeV	α	V _S /c	V _{Beam/c/2}
Kr + C	44	10.7	0.34	0.158	0.153
Kr + Ag	44	11.8	0.15	0.174	0.153
Kr + Au	44	11.3	0.28	0.138	0.153
mean value	44	11.3 ±0.6	0.26 \pm 0.10	0.157 ± 0.019	0.153
p + C	140	20.2	0.16	0.31	0.27

Table 1 – Least square fit parameters calculated with eq.(2). A mean value of the parameters for the Kr induced reactions on the three different targets is also given.

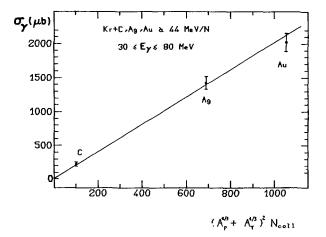


Fig. 2 – Total cross-section for Bremsstrahlung production with $30 \le E_Y \le 80$ MeV as a function of the product of the geometrical cross-section by the number of initial collisions (Ncoll). The line is drawn to guide the eye.

REFERENCES

/1/ Grosse, E., Workshop on Gross Properties of Nuclei Hirscheg (1985) and private communications.

/2/ Beard, K.B. et al, Phys. Rev. C32 (1985) 1111.

/3/ Nifenecker, H. et al, XXIV International Winter Meeting on Nuclear Physics, Bormio (Italy) (20-25 Jan.1986).

/4/ Nifenecker, H. and Bondorf, J.P., Nucl. Phys. A442 (1985) 478.

- /5/ Ko, C.M., Bertsh, G. and Aichelin, J., Phys. Rev. <u>C31</u> (1985) 2324.
 /6/ Vasak, D., Müller, B. and Greiner, W., J. Phys. G. : Nucl. Phys. <u>11</u> (1985) 1309.
 /7/ Shyam, R. and Knoll, J., Nucl. Phys. <u>A448</u> (1986) 322.
 /8/ Edgington, J.A. and Rose, B., Nucl. Phys. <u>89</u> (1966) 523.
 /9/ Beckam, W.C., Ph. D. Thesis UCRL 7001 (1962).