

INELASTIC NEUTRON SCATTERING AND LATTICE DYNAMICS OF THE LAYER SEMICONDUCTOR GaS

A. Polian, K. Kunc, J. Rossat-Mignod

► To cite this version:

A. Polian, K. Kunc, J. Rossat-Mignod. INELASTIC NEUTRON SCATTERING AND LATTICE DYNAMICS OF THE LAYER SEMICONDUCTOR GaS. Journal de Physique Colloques, 1981, 42 (C6), pp.C6-295-C6-297. 10.1051/jphyscol:1981685. jpa-00221621

HAL Id: jpa-00221621 https://hal.science/jpa-00221621

Submitted on 4 Feb 2008

HAL is a multi-disciplinary open access archive for the deposit and dissemination of scientific research documents, whether they are published or not. The documents may come from teaching and research institutions in France or abroad, or from public or private research centers. L'archive ouverte pluridisciplinaire **HAL**, est destinée au dépôt et à la diffusion de documents scientifiques de niveau recherche, publiés ou non, émanant des établissements d'enseignement et de recherche français ou étrangers, des laboratoires publics ou privés.

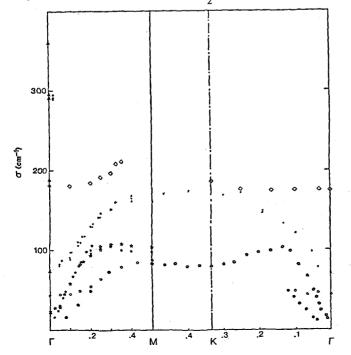
INELASTIC NEUTRON SCATTERING AND LATTICE DYNAMICS OF THE LAYER SEMICONDUCTOR GaS

A. Polian, K. Kunc and J. Rossat-Mignod

Laboratoire de Physique des Solides (Associé au C.N.R.S.), Université P. & M. Curie, 4, place Jussieu, F-75230 Paris Cedex 05, France * DRF/DN, Centre d'Etudes Nucléaires, 85 X, F 38041 Grenoble Cedex, France

<u>Abstract</u>.- Measurements of the phonon dispersion curves of GaS in the $\Gamma \rightarrow M$ and $\Gamma \rightarrow K \rightarrow M$ directions by inelastic neutron scattering have been performed. They show a non dispersive behaviour of the LA phonons in both directions. A Rigid Ion Model (RIM) with anisotropic effective charges and Axially Symetric Forces (ASF) is constructed from these data and discussed.

1. Experiment.- Inelastic neutron scattering experiments were performed on the layer crystal GaS on the IN3 and IN8 spectrometers at the ILL and DN1 at the C.E.N.G. Two experimental configurations were used allowing to obtain the phonon dispersion in the $\Gamma \rightarrow M$ and in the $\Gamma \rightarrow K \rightarrow M$ directions respectively. The experimental results shown in figure 1 match the earlier measurements (1,2) and confirm the fact that, in the $\Gamma \rightarrow M$ direction, the LA mode is non-dispersive from $\vec{k} \sim (0.25,0,0)$ to the zone boundary. Similar features are found in the $\Gamma \rightarrow K$ direction and there is no dispersion between M and K. The B₂ TA mode shows a similar behaviour.



<u>Fig. 1</u>: Experimental dispersion curves in the layer plane. Each symbol corresponds to a phonon with a different symetry. The phonons vibrating parallel to the y-axis are not shown here.

Article published online by EDP Sciences and available at http://dx.doi.org/10.1051/jphyscol:1981685

The layered nature of the crystal is reflected in the quadratic dispersion at small wave vector of the out-of-the-layer-plane TA mode $v = \alpha \zeta + \beta \zeta^2$: with frequency in Hz and reduced wave vector $\zeta = |\vec{k}|/|\vec{k}_M|$, $k_M = 4\pi/a\sqrt{3}$, our measurements yielded $\alpha = 5 \times 10^{-12} \text{ s}^{-1}$ and $\beta \approx 10.5 \times 10^{-12} \text{ s}^{-1}$. As β/α is zero in usual three-dimensionnal crystals, and 10 in graphite, the present value of $\beta/\alpha = 2$ indicates the degree of bidimensionnality.

2. Lattice Dynamics. - We used a Rigid Ion Model (RIM) associated with Axially Symetric Forces (ASF). The RIM is applied with an anisotropic effective charge tensor :

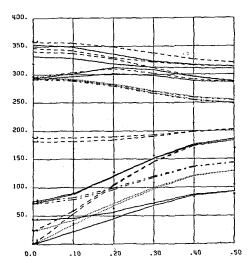
$$z^{*} = \begin{array}{ccc} z_{1} & 0 & 0 \\ z & z_{1} & 0 \\ 0 & 0 & z_{2} \end{array}$$

in order to reproduce the anisotropy of the LO - TO splits at the zone center.

The set of 5 central forces (10 parameters A_i , B_i ; i = 1,5) represents : interaction n° l : Ga - Ga first neighbours; n° 2 : Ga - S first neighbours; n° 3 : S - S interlayer; n° 4 : Ga - Ga second neighbours (intralayer, intercell); n° 5 : Ga - S second neighbours.

3. <u>Discussion</u>. - The ASF parameters A_3 and B_3 are calculated from the rigid layer modes E_{2g} (23 cm⁻¹) and B_{2g} (43 cm⁻¹), the other ones are obtained by least square fit to neutron data. The effective charges are obtained from LO - TO splits of the E_{11} modes ($Z_1 = 0.9$ |e|) and A_{21} modes ($Z_2 = 0.44$ |e|).

The dispersion curves calculated in the $\Gamma \rightarrow M$ direction are compared in figure 2. In spite of its simplicity, the model accounts well for all the zone center modes and provides elastic constants in good agreement with values obtained by Brillouin scattering⁽³⁾. On the contrary, the non-dispersive behaviour of the LA phonons in the $\Gamma \rightarrow M$ direction could not be reproduced. While a flat region in the



dispersion of TA modes was already observed in other materials like Si or Ge, a similar behaviour for the <u>LA</u> does not appear in other semiconducting materials.

A tentative explanation of this dispersion could be a coupling between the A_1 (LA)

Fig. 2 : Theoretical dispersion curves in the $\Gamma \rightarrow M$ direction. ---: B_1 modes; \dots : B_2 modes ---: A_1 modes; --: A_2 modes. mode and the B_1 (E_{1g} in Γ) mode.

Owing to the use of anisotropic effective charge, the present model is able to describe the angular dispersion of the zone center polar phonons. Due to the high symetry of GaS, the only experimental data available are those parallel and perpendicular to the c-axis so that the prediction cannot be checked. We prefered thus to show in figure 3 the dispersion predicted by the same model rather for γ -GaSe ($Z_1 = 0.84 | e|; Z_2 = 0.39 | e|$) a closely related structure in which, however the different stacking and consequently lowered symetry made possible to obtain more complete data^(4,5).

Large polarisability of bonds in GaS, which is suggested by the space distribution of electronic charges⁽⁶⁾ and shown by the high intensity of the Raman allowed lines raises some doubts about the adequacy of RIM for the description of the lattice dynamics of GaS. It is very likely that any of the standard dipole models (shell, d.d.m. etc.) would be

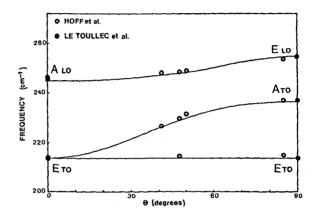


Fig. 3: Angular dispersion of the polar modes of GaSe.

more satisfactory. It is questionable, however, whether the introduction of polarizable ions alone, would be sufficient to explain the non-dispersive behaviour of the A_1 (LA) and B_2 (TA) branches : looking for a description accounting explicitly for the large bond-charges showing up between the Ga atoms would probably be more appropriate.

References

- (1) B.M. POWELL, S. JANDL, J.L. BREBNER and F. LEVY : J. Phys. C 10, 3039 (1977)
- (2) A. POLIAN, K. KUNC, R. LETOULLEC and B. DORNER : Proc 14th I.C.P.S. Edinburgh 1978. Inst. Phys. Conf. Ser 43, 907 (1979)
- (3) A. POLIAN, J.M. BESSON, M. GRIMSDITCH and H. VOGT : to be published, Phys. Rev.B
- (4)R.M. HOFF, J.C. IRWIN and R.M.A. LIETH : Can. J. Phys. 53, 1606 (1974)
- (5) R. LETOULLEC, N. PICCIOLI, M. MEJATTY and M. BALKANSKI : Nuevo Cimento 38B, 159 (1977)
- (6) A. KUHN, A. BOURDON, J. RIGOULT and A. RIMSKY : submitted to Phys. Rev.