

# Worldwide Soundscapes: a synthesis of passive acoustic monitoring across realms

Kevin Fa Darras, Rodney Rountree, Steven van Wilgenburg, Anna F Cord, Frederik Pitz, Youfang Chen, Lijun Dong, Amandine Gasc, Tzu-Hao Lin, Patrick Mauritz Diaz, et al.

#### ▶ To cite this version:

Kevin Fa Darras, Rodney Rountree, Steven van Wilgenburg, Anna F Cord, Frederik Pitz, et al.. Worldwide Soundscapes: a synthesis of passive acoustic monitoring across realms. 2025. hal-04903892

# HAL Id: hal-04903892 https://hal.science/hal-04903892v1

Preprint submitted on 21 Jan 2025

**HAL** is a multi-disciplinary open access archive for the deposit and dissemination of scientific research documents, whether they are published or not. The documents may come from teaching and research institutions in France or abroad, or from public or private research centers. L'archive ouverte pluridisciplinaire **HAL**, est destinée au dépôt et à la diffusion de documents scientifiques de niveau recherche, publiés ou non, émanant des établissements d'enseignement et de recherche français ou étrangers, des laboratoires publics ou privés.



Distributed under a Creative Commons Attribution 4.0 International License

# Worldwide Soundscapes: a synthesis of passive acoustic monitoring across realms 3

# 4 Authors & affiliations

5 Kevin FA Darras<sup>1,2,3C</sup>, Rodney Rountree<sup>4,5</sup>, Steven Van Wilgenburg<sup>6</sup>, Anna F Cord<sup>3,7</sup>, Frederik Pitz<sup>3</sup>, Youfang Chen<sup>2</sup>, Lijun Dong<sup>9</sup>, Amandine Gasc<sup>10</sup>, Tzu-Hao Lin<sup>11</sup>, Patrick Mauritz Diaz<sup>12</sup>, 6 Shih-Hung Wu<sup>13</sup>, Marcus Salton<sup>14</sup>, Sarah Marley<sup>15</sup>, Laura Schillé<sup>16</sup>, Paul Jacobus Wensveen<sup>17</sup>, Camille Desjonquères<sup>18,19</sup>, Orlando Acevedo-Charry<sup>20,21</sup>, Matyáš Adam<sup>22</sup>, 7 8 Jacopo Aguzzi<sup>23</sup>, Michel André<sup>24</sup>, Alexandre Antonelli<sup>25,26,27</sup>, Leandro Aparecido Do 9 Nascimento<sup>28</sup>, Giulliana Appel<sup>29</sup>, Christos Astaras<sup>30</sup>, Andrey Atemasov<sup>31,32</sup>, Luc Barbaro<sup>33</sup>, Fritjof Basan<sup>34</sup>, Carly Batist<sup>35,36</sup>, Adriá López Baucells<sup>37</sup>, Julio Ernesto Baumgarten<sup>38</sup>, Just T Bayle Sempere<sup>39</sup>, Kristen Bellisario<sup>40</sup>, Asaf Ben David<sup>41</sup>, Oded Berger-Tal<sup>42</sup>, Matthew G Betts<sup>43</sup>, Iqbal Bhalla<sup>44</sup>, Thiago Bicudo<sup>35</sup>, Marta Bolgan<sup>45</sup>, Sara Bombaci<sup>46</sup>, Martin 10 11 12 13 Boullhesen<sup>47</sup>, Tom Bradfer-Lawrence<sup>48,49</sup>, Robert A Briers<sup>50</sup>, Michal Budka<sup>51</sup>, Katie 14 Burchard<sup>52</sup>, Alice Calvente<sup>53</sup>, Maite Cerezo-Araujo<sup>54</sup>, Gunnar Cerwén<sup>55</sup>, Maria Chistopolova<sup>56</sup>, 15 Christopher W Clark<sup>57</sup>, Benjamin Cretois<sup>58</sup>, Chapin Czarnecki<sup>59</sup>, Luis P da Silva<sup>60,61</sup>, Wigna da 16 Silva<sup>62</sup>, Laurence H De Clippele<sup>63</sup>, David de la Haye<sup>64</sup>, Ana Silvia de Oliveira Tissiani<sup>65</sup>, Devin 17 de Zwaan<sup>66,67</sup>, Ricardo Díaz-Delgado<sup>68</sup>, Pedro Diniz<sup>69</sup>, Dorgival Diógenes Oliveira-Júnior<sup>70,71</sup>, Thiago Dorigo<sup>72</sup>, Saskia Dröge<sup>73</sup>, Marina Duarte<sup>74,75</sup>, Adam Duarte<sup>76</sup>, Kerry Dunleavy<sup>77</sup>, Robert Dziak<sup>78</sup>, Simon Elise<sup>79,80</sup>, Hiroto Enari<sup>8</sup>, Haruka S Enari<sup>8</sup>, Florence Erbs<sup>24</sup>, Nina 18 19 20 Ferrari<sup>43</sup>, Luane Ferreira<sup>62</sup>, Abram B Fleishman<sup>77</sup>, Bárbara Freitas<sup>81,82,83</sup>, Nick Friedman<sup>84</sup>, 21 Jérémy SP Froidevaux<sup>48,85</sup>, Svetlana Gogoleva<sup>86</sup>, Maria Isabel Gonçalves<sup>38</sup>, Carolina 22 Gonzaga<sup>74</sup>, José Miguel González Correa<sup>39</sup>, Eben Goodale<sup>87</sup>, Benjamin Gottesman<sup>57</sup>, Ingo 23 Grass<sup>88</sup>, Jack Greenhalgh<sup>89</sup>, Jocelyn Gregoire<sup>90</sup>, Jonas Hagge<sup>91</sup>, William Halliday<sup>92</sup>, Antonia 24 Hammer<sup>93</sup>, Tara Hanf-Dressler<sup>94</sup>, Samara Haver<sup>95</sup>, Daniel Hending<sup>96</sup>, Jose Hernandez-25 Blanco<sup>56</sup>, Thomas Hiller<sup>88</sup>, Joe Chun-Chia Huang<sup>97</sup>, Katie Lois Hutchinson<sup>98</sup>, Janet Jackson<sup>99</sup>, Alain Jacot<sup>100</sup>, Olaf Jahn<sup>101,102</sup>, Jasper Kanes<sup>^</sup>, Ellen Kenchington<sup>103</sup>, Sebastian Kepfer-26 27 Rojas<sup>104</sup>, Justin Kitzes<sup>59</sup>, Tharaka Kusumida<sup>105</sup>, Yael Lehnardt<sup>42</sup>, Paula Leitman<sup>72</sup>, José Leon<sup>106</sup>, Cicero Simão Lima-Santos<sup>70,71</sup>, Kyle John Lloyd<sup>107,108,109</sup>, Audrey Looby<sup>110,111</sup>, David 28 29 López-Bosch<sup>37</sup>, Tatiana Maeda<sup>112</sup>, Christos Mammides<sup>113</sup>, Gabriel Marcacci<sup>100</sup>, Matthias 30 Markolf<sup>114,115</sup>, Marinez Isaac Marques<sup>65</sup>, Charles W Martin<sup>110</sup>, Dominic A Martin<sup>116,117</sup>, Kathy Martin<sup>66,118</sup>, Matthew McKown<sup>77</sup>, Logan JT McLeod<sup>119</sup>, Oliver Metcalf<sup>120</sup>, Christoph Meyer<sup>121</sup>, Grzegorz Mikusinski<sup>122</sup>, Larissa Sayuri Moreira Sugai<sup>57</sup>, Dave Morris<sup>99</sup>, Sandra Müller<sup>123</sup>, 31 32 33 Kelsie A Murchy<sup>124</sup>, Maria Mas Navarro<sup>37</sup>, Rym Nouioua<sup>125</sup>, Julian D Olden<sup>126</sup>, Steffen 34 Oppel<sup>49,100</sup>, Anna N Osiecka<sup>127</sup>, Miles Parsons<sup>92</sup>, Filipa Isabel Pereira Samarra<sup>17</sup>, Cristian 35 Pérez-Granados<sup>128</sup>, Liliana Piatti<sup>129</sup>, Mauro Pichorim<sup>70,71</sup>, Thiago Pinheiro<sup>62</sup>, Jean-Nicolas Pradervand<sup>100</sup>, Craig Radford<sup>130</sup>, Emiliano Ramalho<sup>35</sup>, Laura K Reynolds<sup>131</sup>, Klaus Riede<sup>101</sup>, 36 37 Talen Rimmer<sup>124</sup>, Ricardo Rocha<sup>96</sup>, Luciana Rocha<sup>62</sup>, Samuel RP-J Ross<sup>132</sup>, Carolyn 38 Rosten<sup>133</sup>, Carlos Salustio-Gomes<sup>70,71</sup>, Philip Samartzis<sup>134</sup>, José Santos<sup>62</sup>, Kevin 39 Scharffenberg<sup>135</sup>, Renée P Schoeman<sup>136</sup>, Karl-Ludwig Schuchmann<sup>65</sup>, Esther Sebastián-González<sup>128</sup>, Fannie Shabangu<sup>137,138</sup>, Taylor Shaw<sup>123</sup>, Xiaoli Shen<sup>139</sup>, David Singer<sup>91</sup>, Jenni 40 41 Stanley<sup>140</sup>, Karolin Thomisch<sup>141</sup>, Laura Torrent<sup>37</sup>, Juan Traba<sup>142,143</sup>, Junior A Tremblay<sup>144</sup>, Sunny Tseng<sup>145</sup>, Mao-Ning Tuanmu<sup>146</sup>, Marisol Valverde<sup>147</sup>, Ben Vernasco<sup>76,148</sup>, Raiane Vital 42 43 da Paz<sup>70,71</sup>, Matthew Ward<sup>149</sup>, Matthew Weldy<sup>43,150</sup>, Julia Wiel<sup>58</sup>, Jacob Willie<sup>151</sup>, Heather Wood<sup>152</sup>, Songhai Li<sup>9C</sup>, Renata Sousa-Lima<sup>62C</sup>, Thomas Cherico Wanger<sup>2C</sup> 44 45

- 46
- 47 <sup>c</sup>: corresponding authors
- 48

50 Loire, 45290, France

<sup>49 1:</sup> EFNO, ECODIV, INRAE, Domaine des Barres, Nogent-sur-Vernisson, Centre-Val de

- 51 2: Sustainable Agricultural Systems & Engineering Lab, School of Engineering, Westlake
- 52 University, No. 600 Dunyu Road, Sandun Town, Xihu District, Hangzhou, Zhejiang 53 province, , China
- 3: Chair of Computational Landscape Ecology, Faculty of Environmental Sciences, Dresden
- 55 University of Technology, Helmholtzstr. 10, Dresden, 01069, Germany
- 4: Biology Department, University of Victoria, Cunningham Building, Room 202, PO Box
- 57 1700 STN CSC, Victoria, BC, V8W 2Y2, Canada
- 58 5: The Fish Listener, , , 23 Joshua Lane, Waguoit, MA, 2536, U.S.A.
- 59 6: Terrestrial Unit, Prairie Region, Canadian Wildlife Service, Environment & Climate
- 60 Change Canada, Prairie & Northern Wildlife Research Centre, 115 Perimeter Road,
- 61 Saskatoon, Saskatchewan, S7N 0X4, Canada
- 62 7: Agro-ecological Modeling Group, Faculty of Agriculture, University of Bonn, Niebuhrstr.
- 63 1a, Bonn, 53113, Germany
- 64 8: Wildlife Ecology & Management, Faculty of Agriculture, Yamagata University, 1-23
- 65 Wakabamachi, Tsuruoka, Yamagata, 9978555, Japan
- 66 9: Marine Mammal and Marine Bioacoustics Laboratory, Department of Deep Sea Science,
- 67 Institute of Deep-sea Science and Engineering Chinese Academy of Sciences, 28 Luhuitou
- 68 Road, Sanya, Hainan, 572000, China
- 69 10: Institut Méditerranéen de Biodiversité et d'Ecologie marine et continentale, , Aix
- 70 Marseille Univ, Avignon Univ, CNRS, IRD, Campus Aix Technopôle de l'environnement
- 71 Arbois Méditerranée Avenue Louis Philibert Bât Villemin, Aix-en-Provence, 13545, France
- 11: Marine Ecoacoustics and Informatics Lab, Biodiversity Research Center, Academia
- 73 Sinica, 128 Academia Road, Section 2, Nankang, Taipei , , 11529, Taiwan
- 12: Climate Change and Biodiversity, , Hanns R. Neumann Stiftung Indonesia, , Muaradua,
- 75 OKU Selatan, South Sumatera, 32212, Indonesia
- 13: Biodiversity Indicator Lab, Division of Habitats and Ecosystems, Endemic Species
- Research Institute, 1 Minsheng East Road, Jiji Town, Nantou County, Taiwan, 552005,
  Taiwan
- 79 14: Australian Antarctic Division, Science Branch, Department of Climate Change, Energy,
- 80 Environment and Water, Channel Highway, Kingston, Tasmania, 7050, Australia
- 15: Scotland's Rural College, Craibstone Estate, Aberdeen, AB21 9YA, United Kingdom
- 82 16: BIOGECO, INRAE, University of Bordeaux, 69 route d'Arcachon, Cestas, 33610, France
- 17: Westman Islands Research Centre, , University of Iceland, Ægisgata 2, Vestmannaeyjar,
- 84 900, Iceland
- 18: Institut de Systématique, Évolution, Biodiversité, , Muséum National d'Histoire naturelle,
  Rue Buffon, Paris, 75005, France
- 19: Université Grenoble Alpes, Université Savoie Mont Blanc, CNRS, LECA, , , Grenoble,
  38000, France
- 89 20: Colección de Sonidos Ambientales Mauricio Álvarez-Rebolledo Colecciones
- 90 Biológicas, Subdirección de Investigaciones, Instituto de Investigación de Recursos
- 91 Biológicos Alexander von Humboldt, Claustro de San Agustín, Villa de Leyva, Boyacá, ,
  92 Colombia
- 93 21: Quantitative Ecology Lab & Ordway Lab of Ecosystem Conservation, School of Natural
- 94 Resources and Environment, Department of Wildlife Ecology and Conservation, & Florida
- 95 Museum of Natural History, University of Florida, 715 Newell Dr, Building 866 & 1659
- 96 Museum Rd, Dickinson Hall 315, Gainesville, Florida, 32611, U.S.A.
- 97 22: Department of Environmental Security, Faculty of Logistics and Crisis Management,
- 98 Tomas Bata University, Studentské nám. 1532, Uherské Hradiště, , 68601, Czech Republic 99 23: Marine Science Institute, ICM, CSIC, ICM, CSIC, Paseig Barceloneta, Barcelona, , Spain
- 100 24: Laboratory of Applied Bioacoustics, , Polytechnic University of Catalonia,
- 101 BarcelonaTech, Rambla Exposicion, 24, Vilanova I la Geltrú, Barcelona, 8800, Spain
- 102 25: Royal Botanic Gardens, Kew, Richmond, Surrey, TW9 3AE, United Kingdom, , Kew,
- 103 Richmond, Surrey, TW9 3AE, United Kingdom
- 104 26: Gothenburg Global Biodiversity Centre, Department of Biological and Environmental
- 105 Sciences, University of Gothenburg, Box 461, Göteborg, SE 40530, Sweden

- 106 27: Department of Plant, University of Oxford, South Parks Road, Oxford, OX1 3RB, United
- 107 Kingdom
- 108 28: Bioacoustics Group, Science Department, Biometrio.earth, Dr. Schönemann Str. 38, 109 Saarbrücken, 66123, Germany
- 110 29: Biodiversidade e Servicos Ecossistêmicos, Instituto Tecnológico Vale, Boaventura da Silva, 955, Belém, PA, 66055-090, Brazil 111
- 112 30: Wildlife Lab, Forest Research Institute, Hellenic Agricultural Organization - DIMITRA
- 113 (ELGO-DIMITRA), Vasilika, Thessaloniki, TK 57006, Greece
- 114 31: Department of Zoology and Animal Ecology, School of Biology, V.N.Karazin Kharkiv
- National University, 4 Svobody Square, Kharkiv, 61022, Ukraine 115
- 32: Research Department, National Park 'Homilshanski Lisy', 27 Monastyrska Street, 116
- 117 Koropove village, Kharkiv region, 63437, Ukraine
- 118 33: DYNAFOR, University of Toulouse, INRAE, Chemin de Borde-Rouge, Castanet-Tolosan,
- 119 F-31326, France
- 120 34: Federal Maritime and Hydrographic Agency (BSH), , , Bernhard-Nocht Straße 78,
- 121 Hamburg, 20359, Germany
- 122 35: Rainforest Connection, Science department, , 440 Cobia Drive, Suite 1902, , TX, 77494, 123 U.S.A.
- 124 36: Arbimon, , , , , , U.S.A.
- 125 37: BiBio Research Group, , Natural Sciences Museum of Granollers, Av. Francesc Macià 126
- 51, Granollers, Catalonia, 08402, Spain
- 38: Applied Ecology & Conservation Lab, Biological Sciences, Universidade Estadual de 127
- 128 Santa Cruz, Rodovia Jorge Amado km 16, Salobrinho, Ilhéus, Bahia, 45662900, Brazil
- 129 39: Marine Biological Acoustic, Marine Sciences and Applied Biology, University of Alicante,
- 130 C/ San Vicente del Raspeig s/n, San Vicente del Raspeig, Alicante, 3690, Spain
- 40: HIFI Lab, John Martinson Honors College, Purdue University West Lafayette Indiana, 131 132 1101 Third Street, West Lafayette, Indiana , 47906, U.S.A.
- 133 41: Tamar Dayan's Lab, School of zoology, Steinhardt Museum of Natural History, Tel-Aviv 134 university, Klausner 12, Tel-Aviv, Tel-Aviv, 6997801, Israel
- 135 42: The Conservation Behavior Research Group, Mitrani Department of Desert Ecology,
- Jacob Blaustein Institutes for Desert Research, Ben-Gurion University of the Negev, 136
- 137 Midreshet Ben-Gurion, , 8499000, Israel
- 138 43: Forest Landscape Ecology Lab, Department of Forest Ecosystems and Society, Oregon State University, , , , U.S.A. 139
- 44: School of Geography and the Environment, Oxford University, South Parks Rd, Oxford, 140 141 OX1 3OY, United Kingdom
- 45: Ocean Science Consulting Limited, , , Spott Road, Dunbar, EH42 1RR , United Kingdom 142
- 143 46: Equity in Ecological Research Lab, Department of Fish, Wildlife, and Conservation
- 144 Biology, Colorado State University, 1474 Campus Delivery, Fort Collins, Colorado, 80521, 145 U.S.A.
- 146 47: Instituto de Ecorregiones Andinas (INECOA-UNJu-CONICET), Facultad de Ingeniería,
- 147 Universidad Nacional de Jujuy, Gorriti 237, San Salvador de Jujuy, Jujuy, 4600, Argentina
- 148 48: Biological and Environmental Sciences, University of Stirling, Stirling, Stirlingshire, FK9 149 4LA. Scotland
- 49: Centre for Conservation Science, RSPB, 2 Lochside View, Edinburgh Park, Edinburgh, , 150 151 EH12 9DH, United Kingdom
- 152 50: Centre for Conservation and Restoration Science, School of Applied Sciences,
- 153 Edinburgh Napier University, Sighthill Campus, Edinburgh, EH11 4BN, United Kingdom
- 154 51: Department of Behavioural Ecology, Faculty of Biology, Adam Mickiewicz University,
- 155 Uniwersytetu Poznańskiego 6, Poznań, 61614, Poland
- 156 52: Northeast Fisheries Science Center, Narragansett Laboratory, , 28 Tarzwell Drive,
- Narragansett, RI, 2882, U.S.A. 157
- 158 53: Laboratório de Botânica Sistemática, Departamento de Botânica, Ecologia e Zoologia,
- 159 Universidade Federal do Rio Grande do Norte, Av. Sen. Salgado Filho 3000, Natal, Rio
- 160 Grande do Norte, 59078-900, Brazil

161 54: South Iceland Research Centre, , University of Iceland, Lindarbraut 4, Laugarvatn, 840,

- 162 Iceland
- 163 55: Sensola SLU Multisensory Outdoor Laboratory, Department of Landscape Architecture,
- 164 Planning and Management, Swedish University of Agricultural Sciences, SLU, Sundsvägen
- 165 4-6, Alnarp, 23053, Sweden
- 166 56:,,,,
- 167 57: K. Lisa Yang Center for Conservation Bioacoustics , Cornell Lab of Ornithology , Cornell 168 University , 159 Sapsucker Woods Rd , New York , 14850, U.S.A.
- 169 58: Miljødata, Norwegian Institute for Nature Research, Høgskoleringen 9, Trøndelag,
- 170 Trondheim, 7034, Norway
- 171 59: Department of Biological Sciences, University of Pittsburgh, Clapp Hall, Fifth and Ruskin 172 Avenues, Pittsburgh, PA, 15237, U.S.A.
- 173 60: CIBIO, Centro de Investigação em Biodiversidade e Recursos Genéticos, InBIO
- 174 Laboratório Associado, Campus de Vairão, Universidade do Porto-InBIO, Universidade do
- 175 Porto, Campus de Vairão, Rua Padre Armando Quintas, Porto, 4485-661 Vairão, Portugal
- 176 61: BIOPOLIS Program in Genomics, Biodiversity and Land Planning, CIBIO, University of
- 177 Porto, Campus de Vairão, Rua Padre Armando Quintas, Porto, 4485-661 Vairão, Portugal
- 178 62: EcoAcoustic Research Hub (EAR Hub), Biosciences Center, Universidade Federal do
- 179 Rio Grande do Norte, Av. Sen. Salgado Filho 3000, Natal, Rio Grande do Norte, 59078-900,180 Brazil
- 181 63: School of Biodiversity, One Health & Veterinary Medicine, University of Glasgow,
- 182 Graham Kerr Building, Hillhead street 82, Scotland, United Kingdom, G12 8QQ, United 183 Kingdom
- 184 64: School of Arts and Cultures, Newcastle University, , Newcastle upon Tyne, NE1 7RU, 185 United Kingdom
- 186 65: INAU Pantanal Biodata Center, National Institute of Science and Technology in
- 187 Wetlands (INAU), Computational Bioacoustics Research Unit (CO.BRA), Federal University
- 188 of Mato Grosso (UFMT), Cuiabá, 2367 Fernando Correa da Costa Ave, Mato Grosso,
- 189 78060-900, Brazil
- 190 66: Forest and Conservation Sciences, University of British Columbia, 2424 Main Mall,
- 191 Vancouver, British Columbia, V6T 1Z4, Canada
- 192 67: Department of Biology, Mount Allison University, 63B York Street, Sackville, New
- 193 Brunswick, E4L 1E7, Canada
- 194 68: Estación Biológica de Doñana-CSIC, , CSIC, c/ Americo Vespucio 26, Sevilla, 41092,
  195 Spain
- 196 69: Laboratório de Comportamento Animal, Departamento de Zoologia, Universidade de
- 197 Brasília, Instituto de Ciências Biológicas, Distrito Federal, 70910-900, Brazil
- 198 70: Laboratório de Ornitologia, Departamento de Botânica e Zoologia, Universidade Federal
- do Rio Grande do Norte, Av. Sen. Salgado Filho 3000, Natal, RN, 59078-900, Brazil
- 200 71: Programa de Pós-Graduação em Ecologia, Centro de Biociências, Universidade Federal
- do Rio Grande do Norte, Av. Sen. Salgado Filho 3000, Natal, RN, 59078-900, Brazil
- 202 72: Lifeplan Rio de Janeiro / Araçá project, , , Estrada Hans Garlipp, s/n, Macaé de Cima,
- 203 Fazenda Bacchus, Nova Friburgo, 28605-270, Brazil
- 204 73: Forest, Nature and Landscape, KU Leuven, Celestijnenlaan 200e, Leuven, 3001,
- 205 Belgium
- 206 74: ECOA Laboratory of Bioacoustics, Post graduate Program in Vertebrate Biology /
- 207 Museum of Natural Sciences, Pontifical Catholic University of Minas Gerais, , Minas 208 Gerais, , Brazil
- 209 75: Environmental Studies Center (CEA), , Sao Paulo State University UNESP, Av. 24a,
- 210 1515, Bela Vista, Rio Claro, Sao Paulo, 13506-900, Brazil
- 211 76: Pacific Northwest Research Station, U.S.D.A. Forest Service, 3625 93rd Ave. SW,
- 212 Olympia, Washington, 98512, U.S.A.
- 213 77: Conservation Metrics, Inc., 145 McAllister Way, Santa Cruz, CA, 95060, U.S.A.
- 214 78: Acoustics Program, Pacific Marine Envrionmental Laboratory, National Oceanic and
- 215 Atmospheric Administration, 2030 SE Marine Science Drive, Newport, OR, 97365, U.S.A.

- 216 79: Reef Pulse S.A.S., NA, NA, Allée Maureau, Sainte-Clotilde, Reunion Island, 97490,
- 217 France
- 218 80: UMR 9220 ENTROPIE, Faculté des sciences et technologies, University of Reunion
- 219 Island, Avenue René Cassin, Sainte-Clotilde, Reunion Island, 97490, France

81: National Museum of Natural Sciences, Spanish National Research Council, Calle José
 Gutiérrez Abascal 2, Madrid, 28006, Spain

- 222 82: Centre de Recherche sur la Biodiversité et l'Environnement (UMR 5300 CNRS-IRD-
- 223 TINPT-UPS), Université Paul Sabatier, 118 route de Narbonne, Toulouse, 31062 Toulouse 224 Cedex 9, France
- 225 83: Facultad de Ciencias, Universidad Autónoma de Madrid, C. Darwin 2, Madrid, 28049, 226 Spain
- 227 84: Centre for Taxonomy and Morphology, Leibniz Institute for the Analysis of Biodiversity
- 228 Change, Museum of Nature Hamburg, Martin-Luther-King-Platz 3, Hamburg, 20146,
- 229 Germany
- 230 85: Centre d'Ecologie et des Sciences de la Conservation (CESCO, UMR 7204), Museum
- 231 National d'Histoire Naturelle, Place de la Croix, Concarneau, Finistère, 29900, France
- 232 86: Laboratory of tropical ecology, , A.N. Severtsov Institute of Ecology and Evolution of
- 233 Russian Academy of Sciences, Leninsky Prospect, 33, Moscow, 119071, Russia
- 234 87: Department of Health and Environmental Science, , Xi'an Jiaotong-Liverpool University,
- 235 No. 8 Chongwen Road, Suzhou Industrial Park, Suzhou, Jiangsu, 215123, China
- 236 88: Ecology of Tropical Agricultural Systems, Institute of Agricultural Sciences in the Tropics,
- 237 University of Hohenheim, Garbenstrasse 13, Stuttgart, 70599, Germany
- 89: School of Biological Sciences , Life Sciences Building, University of Bristol, 24 Tyndall
   Ave, Bristol, BS8 1TQ, United Kingdom
- 240 90: Migratory Bird Unit, Northern Region, Canadian Wildlife Service, Environment and
- Climate Change Canada, 5019 52nd Street, Yellowknife, Northwest Territories, X1A 2P7,
   Canada
- 243 91: Species and Habitat Conservation, Forest Nature Conservation, Northwest German
- Forest Research Institute, Prof.-Oelkers-Str. 6, Hann. Münden, Lower Saxony, 34346, Germany
- 246 92: Wildlife Conservation Society Canada, 169 Titanium Way, Whitehorse, Yukon, Y1A 0E9,
  247 Canada
- 248 93: Applied Zoology and Nature Conservation, Zoological Institute and Museum, University
- of Greifswald, Loitzer Strasse 26, Greifswald, 17489, Germany
- 250 94: Bat Lab, Department of Evolutionary Ecology, Leibnitz Institute for Zoo and Wildlife
- 251 Research, Alfred-Kowalke-Straße 17, Berlin, 10315, Germany
- 252 95: Cooperative Institute for Marine Ecosystem and Resources Studies, , National Oceanic
- and Atmospheric Administration Pacific Marine Environmental Laboratory and Oregon State
   University, 2030 SE Marine Science Drive, Newport, OR, 97365, USA
- 255 96: Department of Biology, University of Oxford, , Oxford, OX1 3SZ, United Kingdom
- 256 97: Bat Squad Lab, Department of Life Science, National Taiwan Normal University, No. 88,
- 257 Section 4, Tingzhou Rd, Wenshan District, Taipei City, 116, Taiwan
- 258 98: Nature based Solutions Initiative, Department of Biology , University of Oxford, 11A
- 259 Mansfield Road, Oxford, OX13SZ, England
- 260 99: Centre for Northern Forest Ecosystem Research, Ministry of Northern Development,
- 261 Mines, Natural Resources and Forestry, Ontario Government, 103 421 James Street
- 262 South, Thunder Bay, Ontario, P7E 2V6, Canada
- 263 100: Swiss Ornithological Institute, Seerose 1, Sempach, 6204, Switzerland
- 101: Zoological Research Museum Alexander Koenig, , Leibniz Institute for the Analysis of Biodiversity Change , Adenauerallee 160, Bonn, 53113, Germany
- 266 102: Museum für Naturkunde, , Leibniz-Institut für Evolutions- und Biodiversitätsforschung,
- 267 Invalidenstraße 43, Berlin, 10115, Germany
- 268 103: , , , ,
- 269 104: Ecology and Nature Management, Geosciences and Natural Resource Management,
- 270 University of Copenhagen, Rolighedsvej 23, Frederiksberg, 1958, Denmark

- 271 105: Department of Agricultural Biology, Faculty of Agriculture, University of Ruhuna,
- 272 Mapalana, Kamburupitiya, x, , Sri Lanka
- 273 106: Fundación de Conservación Jocotoco, Fundación de Conservación Jocotoco,
- Fundación de Conservación Jocotoco, Valladolid N24-414 y Luis Cordero, Quito, 170525,
   Ecuador
- 276 107: Landscape Conservation Programme, Conservation Division, BirdLife South Africa, ,
- 277 Gauteng, , South Africa
- 278 108: Afromontane Research Unit, Department of Zoology and Entomology, University of the
   279 Free State, Phuthaditihaba, South Africa
- 280 109: Centre for Statistics in Ecology, the Environment and Conservation, Department of
- 281 Statistical Sciences, University of Cape Town, , Cape Town, , South Africa
- 110: Nature Coast Biological Station, Institute of Food and Agricultural Sciences, University
   of Florida, 552 1st Street, Cedar Key, Florida, 32625, U.S.A.
- 111: Fisheries and Aquatic Sciences, Institute of Food and Agricultural Sciences, University
   of Florida, 136 Newins-Ziegler Hall, Florida, 32611, U.S.A.
- 286 112: Sound Forest Lab, The Nelson Institute of Environmental Studies and The Department
- of Forest and Wildlife Ecologz, University of Wisconsin-Madison, 1650 Linden Drive,
- 288 Wisconsin, 53706, U.S.A.
- 113: Nature Conservation Unit, , Frederick University, 7, Yianni Frederickou Street, Nicosia,
   1036, Cyprus
- 291 114: Madagascar Programme, , Chances for Nature, Brauweg 9a, Göttingen, 37073,
- 292 Germany
- 293 115: Cologne Zoo, Riehler Straße 173, Köln, Lower Saxony, 50735, Germany
- 294 116: Biodiversity, Macroecology and Biogeography, Faculty of Forest Sciences and Forest
- Ecology, University of Goettingen, Büsgenweg 1, Göttingen, Niedersachsen, 37077,
- 296 Germany
- 297 117: Plant Ecology, Institute of Plant Sciences, University of Bern, Altenbergrain 21, Bern,
  298 Bern, 3013, Switzerland
- 299 118: Pacific Wildlife Research Center, Environment and Climate Change Canada, 5421
- 300 Robertson Road, Delta, British Columbia, V4K 3Y3, Canada
- 301 119: Migratory Bird Unit, Northern Region, Canadian Wildlife Service, Environment and
- 302 Climate Change Canada, 91780 Alaska Highway, Whitehorse, Yukon Territory, Y1A 5B7, 303 Canada
- 120: Lancaster Environment Centre, Lancaster University, Library Ave, Bailrigg, Lancaster,
   LA1 4YQ, United Kingdom
- 306 121: Environmental Research and Innovation Centre, School of Science, Engineering and
- 307 Environment, University of Salford, Peel Building, Salford, M5 4WT, United Kingdom
- 308 122: School for Forest Management, Swedish University of Agricultural Sciences SLU, Box
- 309 43, Skinnskatteberg, SE-739 21, Sweden
- 310 123: Chair of Geobotany, Chair of Geobotany, University of Freiburg, Schaenzlestr. 1,
- 311 Freiburg im Breisgau, 79104, Germany
- 312 124: Fisheries Ecology and Conservation Lab, Department of Biology , University of Victoria,
- 313 3800 Finnerty Rd., Victoria, British Columbia, V8P 5C2, Canada
- 125: Department of Botany and Biodiversity Research, Faculty of Life Sciences, University of
   Vienna, Rennweg 14, Vienna, 1030, Austria
- 316 126: School of Aquatic and Fishery Sciences, University of Washington, 1122 NE Boat
- 317 Street, Seattle, Washington, 98105, U.S.A.
- 318 127: Polar Ecology Group, Department of Vertebrate Ecology and Zoology, University of
- 319 Gdańsk, Poland, Wita Stwosza 59, Gdańsk, , 80-308, Poland
- 320 128: Department of Ecology, University of Alicante, Cra. San Vicente del raspeig sn,
- 321 Alicante, 3690, Spain
- 129: Laboratório de Ecologia, Instituto de Biociências, Universidade Federal de Mato Grosso
   do Sul, , , , , , Brazil
- 324 130: Institute of Marine Science, , University of Auckland, Private Bag 92019. Auckland Mail
- 325 Centre, Auckland, 1142, New Zealand

- 131: Department of Soil, Water, and Ecosystem Sciences, Institute of Food and Agricultural
   Sciences, University of Florida, 2181 McCarty Hall A, Florida, 32611, U.S.A.
- 328 132: Integrative Community Ecology Unit, , Okinawa Institute of Science and Technology
- 329 Graduate University, 1919-1 Tancha, Onna-son, Kunigami-gun, Okinawa, 904-0495, Japan
- 330 133: Salmonid fishes, Norwegian Institute for Nature Research, Høgskoleringen 9,
- 331 Trøndelag, Trondheim, 7034, Norway
- 332 134: Cold Climate Research Lab, School of Art, RMIT University, 124 La Trobe Street,
- 333 Melbourne, Victoria, 3000, Australia
- 334 135: Fisheries and Oceans Canada, Freshwater Institute, 501 University Crescent,
- 335 Winnipeg, Manitoba, R3T 2N6, Canada
- 136: Centre for Marine Science and Technology, , Curtin University, , Perth, 6102, Western
   337 Australia
- 338 137: Fisheries Management Branch, Department of Forestry, Fisheries and the
- 339 Environment, , Foreshore, Cape Town, 8000, South Africa
- 340 138: Mammal Research Institute Whale Unit, Department of Zoology and Entomology,
- 341 University of Pretoria, Hatfield, Pretoria, 28, South Africa
- 342 139: State Key Laboratory of Vegetation and Environmental Change, Institute of Botany,
- 343 Chinese Academy of Sciences, , Beijing, 100093, China
- 344 140: Coastal Marine Field Station, School of Science, University of Waikato, 58 Cross Road,
- 345 Sulphur Point, Tauranga, 3110, New Zealand
- 346 141: Ocean Acoustics Group, , Alfred Wegener Institute Helmholtz Centre for Polar and
- 347 Marine Research, Klussmannstr. 3d, Bremerhaven, 27570, Germany
- 348 142: Department of Ecology, Universidad Autónoma de Madrid, Darwin 2, Madrid, 28049,
  349 Spain
- 350 143: Centro de Investigación en Biodiversidad y Cambio Global, Universidad Autónoma de 351 Madrid, Darwin 2, Madrid, 28049, Spain
- 352 144: Wildlife Research Division, Environment and Climate Change Canada, 801-1550,
- 353 avenue d'Estimauville, Québec (Québec) , G1J 0C3, Canada
- 354 145: Natural Resources & Environmental Studies, University of Northern British Columbia,
- 355 3333 University Way, British Columbia, V2N 4Z9, Canada
- 356 146: Asian Soundscape Monitoring Network, Biodiversity Research Center, Academia
- 357 Sinica, 128 Academia Road, Section 2, Nankang, Taipei , , 11529, Taiwan
- 358 147: Department of Ecology and Evolutionary Biology & K. Lisa Yang Center for
- Conservation Bioacoustics, , Cornell University, Corson Mudd, 215 Tower Road, Ithaca, New York, 14853, U.S.A.
- 361 148: Department of Biology, Whitman College, 345 Boyer AVe, Walla Walla, Washington,
  362 99362, U.S.A.
- 363 149: Talarak Foundation, Inc., Negros Forest Park, Bacolod City, Negros Occidental, 6100,364 Philippines
- 365 150: Department of Forest Ecosystems and Society, Oregon State University, 3180 SW
   366 Jefferson Way, Corvallis, Oregon, 97331, U.S.A.
- 367 151: Centre for Research and Conservation, Royal Zoological Society of Antwerp, , , , ,
   368 Belgium
- 369 152: Department of Physical Geography, Stockholm University, SE-106 91 Stockholm,
- 370 Stockholm, 10691, Sweden
- 371
- 372 <sup>c</sup>: corresponding authors
- 373

#### 374 Abstract

- 375 The urgency for remote, reliable, and scalable biodiversity monitoring amidst mounting
- 376 human pressures on climate and ecosystems has sparked worldwide interest in Passive
- 377 Acoustic Monitoring (PAM), but there has been no comprehensive overview of its coverage

378 across realms. We present metadata from 358 datasets recorded since 1991 in and above 379 land and water constituting the first global synthesis of sampling coverage across spatial, 380 temporal, and ecological scales. We compiled summary statistics (sampling locations, 381 deployment schedules, focal taxa, and recording parameters) and used eleven case studies 382 to assess trends in biological, anthropogenic, and geophysical sounds. Terrestrial sampling 383 is spatially denser (42 sites/M·km<sup>2</sup>) than aquatic sampling (0.2 and 1.3 sites/M·km<sup>2</sup> in oceans and freshwater) with only one subterranean dataset. Although diel and lunar cycles 384 385 are well-covered in all realms, only marine datasets (65%) comprehensively sample all seasons. Across realms, biological sounds show contrasting diel activity, while declining with 386 distance from the equator and anthropogenic activity. PAM can thus inform phenology, 387 388 macroecology, and conservation studies, but representation can be improved by widening 389 terrestrial taxonomic breadth, expanding coverage in the high seas, and increasing spatiotemporal replication in freshwater habitats. Overall, PAM shows considerable promise to 390 391 support global biodiversity monitoring efforts.

392

#### 393 Main text

#### 394 Introduction

Sounds permeate all realms on Earth — terrestrial, freshwater, marine, and subterranean<sup>1</sup>. 395 396 Passive Acoustic Monitoring (PAM) captures soundscapes that document soniferous life ("biophony"), human activities ("anthropophony"), and some geophysical events 397 ("geophony")<sup>2-6</sup>. In ecoacoustics and soundscape ecology<sup>7,8</sup>, PAM can measure levels and 398 impacts of global change (e.g., climate change, urbanization, deep-sea mining)<sup>9–11</sup>, monitor 399 ecosystem health. recovery, and restoration<sup>12-14</sup>, assess human-environment interactions 400 (public health, cultural ecosystem services)<sup>15,16</sup> and guide conservation (protected area 401 management, landscape planning)<sup>17,18</sup>. 402 Despite the wide-ranging and increasing soundscape sampling effort, the data distribution 403 404 remains undescribed. Currently soundscape-recording communities are only networked

405 within realms and their methodologies differ. Previous reviews focused on single realms and

- 406 were either systematic<sup>19–22</sup> or qualitative<sup>3,23</sup>. Marine scientist networks using PAM exist<sup>24</sup>, but
- 407 the freshwater community is nascent, and the terrestrial community grows faster than it can
- 408 unite. Acoustic calibration and sound propagation modeling are advanced in aquatic
- 409 studies<sup>25</sup> but seldom considered in terrestrial ones (except <sup>26,27</sup>). Artificial intelligence can
- 410 identify increasing numbers of species on land<sup>28</sup> whereas aquatic sounds still challenge
- 411 identification<sup>29,30</sup>. Overall, there is much to gain from sharing data, experience, and methods
- 412 among PAM users.
- 413 Cross-realm PAM studies can yield new theoretical answers<sup>31</sup> and applied solutions:
- soundscapes track terrestrial and marine resilience to natural disasters<sup>32</sup>; sound and silence
- 415 durations in multiple realms follow universal distributions<sup>33</sup>. Transnational sampling could
- 416 form the basis for comprehensive soniferous biodiversity monitoring, just like community-
- 417 initiated telemetry databases<sup>34</sup>, collaborative camera trap surveys<sup>35</sup>, individual animal
- 418 observation networks<sup>36</sup>, and invasive species control syntheses<sup>37</sup> advanced entire research
- 419 fields. A global PAM network could establish historical biodiversity baselines, support
- systematic long-term and large-scale monitoring, and connect with the public through citizen
- science. Such information is critical to inform global biodiversity policies such as the
- 422 Kunming-Montreal Global Biodiversity Framework.

423 We present the "Worldwide Soundscapes" project, the first global PAM meta-database and 424 network. We use it to quantify the known state of PAM efforts, highlight apparent sampling 425 gaps and biases, illustrate the potential of cross-realm PAM syntheses for research, and 426 federate PAM users. The project currently holds 307 contributors who collated metadata 427 about 358 passively-recorded, replicated soundscape datasets. Metadata describe the exact 428 spatio-temporal coverage, sampled ecosystems (IUCN Global Ecosystem Typology: GET), 429 transmission medium (air, water, or soil), focal taxa (IUCN Red list), recording settings, and 430 data and publication availability. We inferred coverage within administrative (Global 431 Administrative Database: GADM; International Hydrographic Organisation: IHO) and 432 protected areas (World Database on Protected Areas: WDPA) from geographic locations. 433 We selected recordings referenced in the meta-database to quantify soundscape 434 components (biophony, anthropophony, geophony) across eleven ecosystems from all 435 realms. We showcase their relevance to macroecology, conservation biology, and phenology

436 research and identify opportunities to advance the global PAM network. The publicly-

437 accessible meta-database<sup>38,39</sup> continues to grow to enhance accessibility of data and
 438 remains open for metadata contributions, facilitating future syntheses.

#### 439 **Results**

440 Summary dataset statistics

To date, 358 validated soundscape meta-datasets (hereafter "datasets") have been
registered in our database from across the globe, dating back to 1991 (Fig. 1D). A dataset
gathers a team's metadata on a study or project. Metadata were validated by checking that

all fields were filled in and formatted correctly, and then cross-checked by their respective

445 contributors using site maps and recording timelines<sup>39</sup> on ecoSound-web<sup>40</sup>. Based on the

GET definition of four 'core' realms, our database includes 259, 80, 18, and 1 validated
 datasets from the terrestrial, marine, freshwater, and subterranean realms, respectively. The

448 transmission medium was air for terrestrial and subterranean datasets and mostly water for

- 449 aquatic datasets, as three datasets with aerial above-water recordings were included in the
- 450 freshwater and marine realms. The majority of datasets (84%) include both spatial and
- 451 temporal replicates (Fig. 1C). Few datasets have openly-accessible recordings (10-15%, Fig.
- 452 S1). Presently, few terrestrial and freshwater datasets (27% and 22% respectively) are
- 453 associated with DOI-referenced publications in contrast to marine datasets (44%) (Fig. S1).

#### 454 Spatial sampling coverage and density

The database contains 11 093 sampling sites, including 147 polar, 8 455 temperate, and 2
456 491 tropical sites (Fig 1C). On land, 10 387 sites are located within 79 (out of 263) GADM
457 level 0 areas (Fig. 2B), primarily in the Northern Hemisphere (Table S1). Most terrestrial

- 458 sites occur in Canada (28%), followed by the United States (18%), but a significant
- 459 proportion is widely distributed (23% do not belong to the top 10 GADM areas). Few
- 460 terrestrial sites (8%) are located in WDPA category Ia, Ib, or II areas. Our database currently
- 461 lacks data from vast areas in Russia, Greenland, the Antarctic, interior Australia, North
- Africa, and Central Asia. Site elevations range from sea level up to 3 420 m (Fig. 2A), but mountains above 4 000 m in the Northern Hemisphere, above 2 000 m in the Southern
- 464 Hemisphere, as well as the Transantarctic Mountains are currently not represented in the
- 465 data. At sea, 469 sites are located within 32 (out of 101) IHO sea areas. Most marine sites
- 466 occur in the North Pacific Ocean (22%), followed by Southeast Alaskan and British
- 467 Columbian coastal waters (17%), but a significant proportion is widespread (17% do not
- belong to the top 10 IHO areas). Many sites are situated in WDPA high-protection category
- 469 Ia and II areas (14%). Our database currently lacks datasets from Arctic waters off Eurasia,
- 470 the Southeast Pacific, and Southeast Asian coastal areas. Sampling sites span ocean
- 471 depths from sea water surface to depths of 10 090 m, but tropical bathypelagic and Southern
- benthic areas are poorly represented (Table S2). Few GADM areas (11) are represented in
- the freshwater datasets. Spain holds most freshwater sites (56%). Few freshwater sites (2%)
- 474 are in WDPA category II or Ib areas. Freshwater bodies are sampled at elevations from sea
- 475 level up to 950 m. Mountain freshwater bodies and those in Africa, Asia, and Oceania are
- 476 currently not represented in our database. The database contains seven subterranean sites
- situated in Brazil between 277 and 810 m.
- 478 Temporal sampling extent, coverage, and density
- 479 We compare sampling coverage (in sampled years summed over sites) across time windows
- 480 of the diel cycle (dawn, dusk, day, night), lunar phases (bright and dark), and the seasons

481 (spring, summer, autumn, winter - only for temperate sites) (Fig. 3A). Dawn and dusk diel 482 windows are shorter than day and night diel windows for most locations and less intensively sampled. The lunar phase cycle is evenly covered across realms and comprehensively 483 484 covered within datasets (Fig. S2). In the terrestrial realm, daytime coverage surpasses 485 nighttime coverage (611 vs. 398 years), while 75% of datasets sampled all diel time 486 windows. Terrestrial datasets mostly sampled spring (415 years, 32%) and summer (564 years, 44%) while 24% sampled all seasons. Temporal coverage per site is highest in Japan 487 488 (272 days) and Taiwan (250 days). In the marine realm, temporal coverage among diel time 489 windows is even and 88% of marine datasets sampled all diel time windows. Marine 490 datasets have high and similar coverage for winter and spring (117 and 122 years, combined 491 59% of seasonal coverage) and 65% cover the full seasonal cycle. In the freshwater realm, 492 temporal coverage among diel time windows is even and 76% of freshwater datasets 493 sampled all diel time windows. Similarly, 24% sampled all seasons. The subterranean 494 tropical sites primarily covered the nighttime, across all seasons.

#### 495 Sampling in ecosystems

496 Our database includes 76 of the 110 GET functional groups and all biomes except 497 anthropogenic shorelines and most subterranean biomes (Table S2). Sampling intensity 498 differed across ecosystem levels - realms, biomes, and functional groups, with transitional 499 realms representing the interface between core realms (Fig. 4A). The terrestrial realm has 500 the third-largest extent and the highest spatial sampling density among realms (42 sites per Mkm<sup>2</sup>), but temporal coverage is comparatively low (17% sampled out of mean extent per 501 site: 155 days). The most commonly sampled biome is temperate-boreal forests and 502 503 woodlands (59% of sites). The marine realm is the most extensive and spatial sampling 504 density is the lowest (0.2 sites per Mkm<sup>2</sup>), but temporal sampling extent and coverage are 505 the highest among all realms (69% out of 497 days sampled). The most commonly sampled 506 biomes are the marine shelf and pelagic ocean waters (43% and 42% of sites respectively). The freshwater realm has low spatial sampling densities (1.3 sites per Mkm<sup>2</sup>) and high 507 508 temporal sampling densities (30% out of 115 days sampled). Rivers and streams are most 509 commonly sampled (47% of sites). The terrestrial-freshwater realm, representing 81% of the 510 area of non-subterranean realms, has the third-highest spatial sampling density (7.9 sites 511 per Mkm<sup>2</sup>) and similar temporal sampling density to the terrestrial realm (16% days sampled 512 out of 230). The subterranean realm, though second-largest, includes seven tropical sites in 513 aerobic caves from one dataset.

#### 514 Target taxa and frequency ranges

515 Most marine datasets do not target specific taxa (70%) and use wide frequency ranges from

- 516 0.01 to 30 kHz (mean bounds of frequency ranges across datasets, Fig. 4B). Marine
- 517 datasets that focus on single taxa comprise cetaceans (8%, 0.006 7 kHz) and fish (8%,
- 518 0.003 29 kHz). Similarly, most freshwater datasets are taxonomically unspecific (66%) and
- 519 cover frequencies from 1 to 22 kHz. Some datasets (20%) focus on ray-finned fish, covering
- 520 frequencies from 0.001 to 23 kHz. In contrast, terrestrial datasets mostly target single taxa
- and have narrow frequency ranges. Bird-focused datasets are most common (44%),
- spanning frequencies from 0.06 to 21 kHz, while bat-focused datasets are next (12%) and
- range from 5 to 139 kHz. Taxonomically unspecific datasets account for 24% of datasets,
- 524 covering a broad range from 0.1 to 24 kHz. Generally, datasets targeting multiple taxa use
- 525 wider frequency ranges than those targeting single taxa.

#### 526 Soundscape case studies

527 We analysed 150 recordings from eleven different ecosystems representing the diversity of soundscapes on Earth, spanning latitudes from 69 degrees South to 67 degrees North 528 529 (Table S3, Fig. 5A). Biophony dominated with an average soundscape occupation of 30% across all ecosystems, notably: photic coral reefs (Okinawa, Japan) with snapping shrimps 530 and grunting fish choruses (75% soundscape occupancy)<sup>41</sup>; tropical lowland rainforests 531 532 (Jambi, Indonesia) with buzzing insects and echoing bird and primate songs (61%). Only 533 marine island slopes (off Sanriku, Japan) and polar outcrops (Antarctic) contained no or very 534 little (2%) biophony, respectively. Geophony was absent in most soundscape samples, with 535 the exception of high wind noise in polar outcrops (14%) and some wind in montane tropical 536 forests (5%). Anthropophony occupied on average 9% of the soundscapes. Cities (Jambi, 537 Indonesia; Montreal, Canada) exhibited the highest anthropophony (45%) with prevalent 538 engine noise and human voices, while deep-sea mining and vessel communication caused high anthropophony in marine island slopes (32%)<sup>42</sup>. Silence occupancy was highest in polar 539 outcrops (82%) and large lowland rivers (78%). 540

- 541 The selected soundscapes reveal greater biological activity closer to the equator, a negative
- 542 relationship between biophony and anthropophony, and variable phenology of soniferous
- 543 organisms over the diel cycle (Fig. 5). All Bayesian beta regression models for biophony
- 544 occupancy converged. We detected a negative correlation of biophony occupancy with
- 545 increasing distance from the equator (P<sub>negative</sub>=1) and with anthropophony occupancy
- 546 (P<sub>negative</sub>=1). The phenology model predicted biophony occupancy values for each diel time
- 547 window and realm (Fig. 5B), revealing similar phenology for the terrestrial and marine realm,
- and opposed freshwater and freshwater-marine realm phenology.

#### 549 Discussion

- 550 The "Worldwide Soundscapes" project has to our knowledge assembled the first global
- 551 meta-database of PAM datasets across realms. We analysed its current content to quantify
- sampling extent, coverage, and density across spatiotemporal and ecological scales. We
- annotated soundscapes from eleven ecosystems to investigate macroecological,
- conservation biology, and phenological trends. The database remains open for
- contributions<sup>39</sup> and can be openly accessed to source datasets and initiate collaborative
- 556 studies<sup>38</sup>. Next, we discuss the state and potential of PAM globally (Table 1).

557 Our results likely represent global PAM trends, even though spatial gaps reflect the 558 background of the project contributors. Our database still misses some national programs (e.g., Australian Acoustic Observatory<sup>43</sup>), but otherwise our terrestrial coverage is similar to a 559 recent systematic review<sup>21</sup>. The gaps in North Africa and Northeastern Europe correspond 560 with the paucity of bioacoustic datasets for these regions<sup>44</sup>. Our database comprises 469 561 marine sampling locations while 991 were found in a recent systematic review<sup>20</sup>, but most 562 563 overlap (Fig S2). Marine tropical waters that are under-represented in our database reflect gaps found in the International Quiet Ocean Experiment network coverage<sup>45</sup>. Our marine and 564 terrestrial database coverage is thus broadly comparable with published data. However, as 565 the database originates from an active network of researchers, it represents the current 566 567 availability of mostly as-yet unpublished data (Fig. S1). To our knowledge, no other spatially-568 explicit review of freshwater sampling exists for comparison, and no other work quantified 569 temporal coverage.

570 Geographic coverage strikingly differs between realms: marine coverage is sparse but 571 widespread; terrestrial coverage is comparatively intensive in the Americas and Western 572 Europe; freshwater coverage is scattered. This partly reflects funding priorities for where conservation and active management priorities lie, for instance in biodiversity hotspots and 573 574 densely-populated areas. Technical limits in extreme environments also drive geographic 575 patterns: high latitudes and elevations entail extremely cold temperatures that present challenges for operation and maintenance, some of which can be solved with robust power 576 577 setups (solar panels, freeze-resistant batteries). Marine deployments are generally even more constrained due to costly and demanding underwater work, but some deployments 578 579 reach the poles as water temperatures are buffered below the freezing point. Affordable underwater recorders<sup>46</sup> may help to intensify sampling of marine coastal areas and close 580 gaps in freshwater coverage. By contrast, terrestrial monitoring is generally straightforward. 581 582 Northern temperate areas outside of Northeastern Europe are comparatively better covered, 583 and the tropics outside of Africa better represented. It appears that gaps in North Africa, 584 Central Asia, and Northeastern Europe arise from differential research means and priorities 585 between countries. Taken together, these gaps help to correct spatial biases<sup>47</sup> and to identify high-priority, unique research areas that should be included in global assessments. 586

587 Currently, only marine studies achieve relatively even coverage of temporal cycles. Indeed, offshore deployments — especially in the deep sea — are expensive and limited duration 588 deployments are not cost-effective<sup>48</sup>. Marine soundscapes fluctuate stochastically<sup>49</sup>, but the 589 ocean buffers water temperatures so that animals retain a basal activity level year-round. 590 Alhough lunar phases affect marine life<sup>50–52</sup>, we did not consider lunar tides, which affect 591 592 some ecosystems. In the terrestrial and freshwater realms, most deployments cover the entire diel cycle but monitoring on land focuses either on diurnal birds or on nocturnal bats, 593 as found in the literature<sup>21</sup>. In contrast, although seasons drive activity cycles on land too<sup>53,54</sup>, 594 595 spring- and summertime monitoring is disproportionately common and we lack a thorough 596 understanding of seasonal dynamics. Terrestrial deployments in particular may be short for 597 logistic reasons: in the cold, batteries struggle and access is harder; recorders are at risk of 598 theft; and limited numbers may cycle between sites<sup>55</sup>. Lunar phases — probably evenly sampled by chance — also influence land animals<sup>56</sup> but should be explicitly considered. 599 Overall, we encourage longer-duration setups with regularly-spread sampling inside 600 601 temporal cycles to alleviate the higher expenses, energy consumption, storage, and tradedoff spatial coverage<sup>57</sup>. Global changes impact soundscapes in largely unpredictable ways 602 603 through changing species distributions and phenology, necessitating higher and unbiased 604 coverage across multiple time scales — including inter-annual ones — to successfully 605 monitor ongoing changes<sup>58</sup>.

606 Re-use of soundscape datasets is restricted by their taxonomic focus. Admittedly, 607 taxonomically untargeted, long, and regular deployments in oceans, coupled to large detection ranges, concurrently sample many taxa<sup>59</sup>. However, many soundscape recordings 608 609 sample particular frequencies, often in the human-audible range<sup>60</sup>, although biophony ranges from infrasound<sup>61</sup> to ultrasound<sup>62</sup>. For instance, studies of toothed whales or bats often use 610 611 triggers and high-pass filters to record purely ultrasonic recordings only when signals are 612 detected, resulting in spectrally-restricted and temporally-biased soundscape recordings. Less-studied taxa such as anurans and insects could effectively be co-sampled by adjusting 613 614 ongoing deployments, so we encourage terrestrial researchers to maximise frequency 615 ranges to enhance interdisciplinary collaboration. These collaborations can help to mutualise

resources for mitigating potentially prohibitive power, storage, transportation, and post-

- 617 processing costs<sup>63</sup>. Emerging embedded-AI audio detectors may offer an alternative<sup>64</sup>, but
- 618 soundscape recordings will remain essential for broader application.

619 In every realm, ecosystems await acoustic discovery. Except for one dataset from aerobic 620 caves, we lack data from all subterranean realms (anthropogenic voids, ground streams, sea 621 caves), while endolithic systems may be the only irrelevant ecosystem for biophony. Access 622 is usually challenging or restricted for non-specialists, but subterranean biodiversity shows high spatial turnover<sup>65</sup>. Freshwater datasets were less rare, but several ones with 623 624 unreplicated sampling could not be included. Temporary, dynamic water bodies (seasonal, episodic, and ephemeral ecosystems) are not yet well-studied<sup>66</sup> although they are accessible 625 626 from land. Notably, sounds can pass the boundary between recording media and be captured in so-called holo-soundscapes in freshwater and shallow coastal areas<sup>5,67,68</sup>. 627 628 Advances are imminent as the freshwater acoustic research community is growing 629 rapidly<sup>69,70</sup>. In the oceans, sound propagates far and multiple biomes can be sampled at once 630 (e.g., recorders on the seafloor sample pelagic waters) so that most ecosystems are 631 covered. Still, coverage gaps may exist in rhodolith/Maërl beds, upwelling zones, and 632 deepwater coastal inlets. On land, sampling is biased towards biodiverse forests, and our 633 database coverage suggests that the most challenging terrestrial ecosystems, such as arid 634 zones (sclerophyll hot deserts and semi-deserts, semi-desert steppes), rocky habitats 635 (young rocky pavements, lava flows and screes) but also some vegetated temperate 636 ecosystems (cool temperate heathlands, temperate pyric humid forests, temperate 637 subhumid grasslands) are poorly sampled. Within the IUCN GET framework, soil 638 soundscapes also belong to the terrestrial realm and to date no eligible datasets are in our

639 database, despite recent studies<sup>71,72</sup>.

640 Our database highlights well-known global sampling biases<sup>73</sup> which could be resolved with 641 collaboration to remove cultural and socioeconomic barriers<sup>74</sup>. Technological progress for 642 more affordable equipment renders PAM more accessible in lower-income countries. 643 However, high- and deep-sea work remains considerably more expensive, and tropical developing countries in particular often lack funding for marine programmes requiring large 644 vessels, underwater vehicles, or cabled stations on the seafloor<sup>48</sup>. Our network currently 645 646 consists of active, English-speaking members from 50 countries. Collaborative projects, shared sea missions, and equipment loans should promote the establishment of soundscape 647 648 research communities<sup>75</sup>. Increased international collaboration with scientists and local 649 stakeholders supporting citizen-science<sup>76</sup> in heavily underrepresented regions would improve 650 not only data coverage, but also representation and dialogue within the field.

Collaborative soundscape research relies on interoperable data. We harmonised metadata 651 with a bottom-up approach leading to our global inventory, but comprehensive standards for 652 653 PAM do not currently exist, even though initiatives for the marine realm are ongoing<sup>77,78</sup>. Few affordable solutions exist for sharing large audio data volumes<sup>40</sup>, underlining the need for 654 distributed soundscape recording repositories<sup>79</sup>. Marine oil and gas industry projects 655 656 routinely upload data as part of their efforts to mitigate noise impacts on marine animals<sup>80</sup>, but these recordings often focus on frequencies relevant to seismic prospecting and access 657 may be restricted<sup>81,82</sup>. Furthermore, recording equipment requires calibration, sound 658 detection spaces need to be measured<sup>26</sup>, and data privacy must be ensured on land<sup>83</sup>. In 659 parallel, species sound libraries<sup>44,84–86</sup> grow and continue to provide invaluable acoustic and 660 661 taxonomic references. International organisations such as GBIF will be key to roll-out

standards (e.g., Darwin Core) in a top-down manner. For the moment, we encourage early
planning of data archival. In the future, the Worldwide Soundscapes will interoperate with
other databases to close remaining coverage gaps.

A unified approach of ecology with PAM is now possible. More comprehensive coverage is 665 666 needed to decisively answer research, conservation, and management questions that PAM 667 can address, so we encourage prospective contributors to archive their metadata and join our inclusive project. We show that a large portion of the PAM community is willing to 668 669 collaborate across realms and form a global network. We advocate for a bolder PAM effort to inform the agenda of soundscape ecology<sup>87</sup>, reaching out to places where no sound has 670 been recorded before as well as to urban settings<sup>88</sup>. The research community may open new 671 avenues to study environmental effects on acoustic activity<sup>58</sup>, social species interactions<sup>89</sup>, 672 human-wildlife relationships<sup>41</sup>, function and phylogeny<sup>90</sup>, soundscape effects on human 673 health<sup>91</sup>, acoustic adaptation and niche hypotheses<sup>92,93</sup>, macroecological patterns across 674 675 ecosystems<sup>1</sup>, and initiate an integrated approach to noise impacts on wildlife.

676 PAM is now an established method that can be applied over large spatial and temporal

677 scales. Consistent, large-scale monitoring of the Earth's soundscapes is essential to

678 establish baselines for historical trends<sup>94</sup> and quantify rapid changes in biodiversity and

679 natural systems. International funding schemes should integrate PAM into biodiversity

680 monitoring platforms such as GBIF<sup>95</sup> and GEO BON<sup>96,97</sup>. Soundscapes are just starting to be

681 used in legislation as an ecosystem feature to be preserved<sup>98</sup>. Occupancy maps for

soniferous wildlife obtained from PAM would underpin the evaluation of progress towards

683 threat reduction and ecosystem service provision of the Kunming-Montreal Global

Biodiversity Framework<sup>99</sup>. By building collaborations around the knowledge frontiers

685 identified here, we can aim to comprehensively describe and understand the acoustic make-

686 up of the planet.

687

## 688 Methods

#### 689 Ethics & Inclusion statement

690 The present study has involved people who carried out PAM-based studies as primary 691 contributors. They could be corresponding authors for published studies, referred contacts for unpublished studies, or principal investigators, and were asked to identify further primary 692 693 and secondary contributors of their study. Primary contributors could become co-authors, 694 and secondary contributors are acknowledged here. Some primary contributors were invited 695 as co-leads to be responsible for particular realms or biomes and are listed in the first-tier 696 authors list. Primary contributors who additionally provided soundscape recordings are also 697 listed in the first-tier authors list. All primary contributors were asked to identify further contacts to reach a comprehensive coverage for the database. Given the nature of the study 698 699 (using passive acoustic monitoring methods), the research did not suffer from restrictions or 700 prohibitions in the setting of the researchers. Necessary permits from landowners or 701 environmental protection agencies, precautions to limit biological contaminations (e.g., 702 biofilm on marine recorders) or for animal welfare, and local ethics committee reviews were 703 the responsibility of the respective primary contributors. None of the PAM activities resulted 704 in personal risk to participants; neither did they involve health, safety, security or other risk to researchers. Local and regional research relevant to our study were taken into account in 705 706 citations throughout the main text.

#### 707 Database construction

708 The database construction started in August 2021 within the frame of the Worldwide Soundscapes project<sup>38</sup> using collaborative, peer-driven metadata collation. It represents the 709 current state of knowledge about publicly accessible meta-datasets for PAM within our 710 711 network. We started contacting contributors that we personally know, and co-lead authors 712 helped to contact potential contributors in the respective ecosystem types of their expertise (i.e. terrestrial, urban, freshwater, and marine). We conducted focal publication searches to 713 714 actively plug coverage gaps by inviting the respective corresponding authors. We posted the 715 call for contributors on specialised ecoacoustics platforms and social media, and will keep 716 the project open for any contributor owning suitable soundscape recordings beyond the 717 present publication. We communicated mostly in English but also in Spanish, French, 718 Portuguese, German, Russian, and Chinese to gather metadata. We ended up including metadata from larger groups such as the Silent Cities project, Ocean Networks Canada, the 719 720 Australian Acoustic Observatory, and Parks Canada. 721 Primary contributors provided the metadata that formed the basis for the database. Their 722 willingness to be informed through a mailing list, responsibility for their metadata, approval 723 for sharing the meta-data publicly, and willingness to participate in this study as co-authors 724 were explicitly stated in an online form-based collaboration agreement. Primary contributors

725 who became co-authors all fulfilled either data curation (e.g., as providers of structured

726 metadata) or project administration (e.g., as principal investigators designing the

corrresponding study) roles and additionally a manuscript revision role. Primary contributors

ross-validated their metadata using maps and graphical timelines visualising their input. As

a result, apart from basic coherence checks conducted by the co-leads and research

assistants, the responsibility of the database content is borne by their contributors. The

731 database information page is integrated in our online collaborative ecoacoustics platform

r32 ecoSound-web<sup>100</sup> that also hosts the soundscape recordings of the case study

733 (https://ecosound-web.de/ecosound\_web/collection/show/49).

734 Our network consists of people reachable through email contact. Out of 588 contacted 735 contributors potentially involved in PAM, 298 (49%) provided some metadata. More datasets 736 exist but 24% of those contacted have not yet responded. This may be due to limitations in sharing research data or, newcomers to PAM, or out-dated contact details. Older 737 738 soundscape datasets may be stored on analog media that are inaccessible over the internet, but these are more often attended recordings<sup>53</sup> — thus not fulfilling our inclusion criteria (see 739 below). The missing share of datasets could be estimated with a systematic literature 740 741 search, but we posit that our dataset search was exhaustive, and we were able to fill gaps 742 more effectively due to focused calls for missing datasets in our large group of contributors. 743 Potential soundscape recording datasets were required to meet four criteria: 1) stationary mobile recorders would have complex, constantly changing spatial assignments, thus we 744 745 excluded recordings from cars, transect walks, or towed deployments; 2) passive — 746 obtained from automated, unattended recorders, without human presence near the acoustic 747 sensor; 3) ambient — with no particular recording direction or temporal selection, as 748 obtained from omnidirectional microphones and with non-triggered recordings; 4) from 749 spatially or temporally replicated study designs (Fig. 1). Datasets with spatial and temporal replication are necessary to disentangle spatial and temporal effects from other soundscape 750 751 determinants. We considered datasets to have spatial replicates when several sites were 752 sampled simultaneously, and temporally replicated when one site was sampled over multiple 753 days at the same time of day. We chose sampling sites and days as the most elemental 754 units for defining replication in our unified analysis. However, we acknowledge that replicates 755 are defined differently in each study: for instance, sampling sites may only be spatial 756 replicates if they belong to the same category (i.e. habitat, management type). Temporal 757 replicates could also be defined at the scale of other solar and lunar cycles (e.g., multiple full 758 moons). Taken together, our requirements homogenise the dataset to enable statistical 759 analyses across datasets and future collaborative syntheses.

#### 760 Time and space

Soundscapes are fundamentally determined by their time and location. Wildlife and human 761 activities are broadly determined by solar and lunar cycles<sup>32,54,56,101</sup>, and geographical 762 positions on the planet relative to the poles or equator, or the land and water surface. For all 763 764 datasets, we determined their spatial coverage in terms of number of sites, and sampling 765 density as the number of sites within the realms' areal extent (as determined by IUCN GET maps). Although spatial extent could be defined as the area bounded by the sites of a 766 767 dataset, challenges with calculating extents on the world sphere (especially for datasets with very large extents spanning the globe), and unknown sampling areas covered in each site 768 led us to ignore spatial extents. Until sound detection spaces can be accurately measured, 769 770 our measure of spatial sampling density using points per area is thus provisional. Indeed, 771 acoustic sampling areas or volumes are extremely rarely measured in terrestrial sites and 772 seldom measured but sometimes simulated in marine environments<sup>102</sup>. They vary with sound 773 source intensity, frequency, directivity; recording medium temperature, currents, pressure, 774 humidity (for air); habitat structure such as topography and vegetation structure; ambient 775 sound level. Generally, detection ranges are greater in underwater environments due to the

higher density of the recording medium. For all datasets, we also determined their temporal

extent (i.e., the time range from the start of the first to the end of the last recording),

coverage (i.e., time sampled per site), and density (i.e., proportion of recorded time inside

the temporal extent).

780 We quantified the latitudinal and topographical coverage across realms by collecting latitude, 781 longitude and topography (above and below the sea level) data for each site. Contributors could provide self-measured topography values for sites on land and gaps were filled in 782 783 using General Bathymetric Chart of the Oceans surface elevation data. For underwater sites, depth values (below sea level for marine sites, below the surface for freshwater) were 784 785 provided by the contributors. We assigned sampling sites to administrative areas (GADM 786 divisions for freshwater and land, IHO for sea areas) and extracted their WDPA category. 787 Sites' climates were geographically classified into tropical (between -23.5° and 23.5° 788 latitude), polar (below -66.5° or above 6`.5° latitude), and temperate (between polar and 789 tropical regions).

790 Contributors were asked to specify the timing of their deployments using start and end dates 791 and times, operation modes (continuous, scheduled, periodical). For scheduled operation 792 schedules (daily start and end times or durations) were required, and duty cycles were 793 required for periodical operation. Duty cycles could additionally be indicated for scheduled 794 deployments. Deployments were assigned to single sampling sites. Subsequently added 795 sites and sampling repetitions were considered as additional deployments within datasets. A 796 temporal framework was used to quantify sampling coverage in three solar and lunar cycles. 797 Temporal information was inferred from the timing of sound recordings relative to time 798 events that structure life and meteorological events on Earth (Fig. 3). Seasonal cycles were 799 inferred only for temperate sites, by splitting the year cycle into four meteorological seasons 800 (winter: December-February, spring: March-May, summer: June-August, fall: September-801 November). The daily cycle was split into four windows delimiting dawn (from astronomical 802 dawn start at -18° solar altitude until 18° solar altitude), day, dusk (from 18° solar altitude to astronomical dusk end at -18° solar altitude), and night. The lunar illumination cycle was split 803 into two time windows centred on the full and new moon phases. It follows that the extrema 804 and ecotones in the temporal cycles define the relevant sampling time windows, noting that 805 806 in temperate zones, the equinoxes roughly correspond to thermal ecotones. Seasonal cycles 807 in tropical and polar regions arising from precipitation patterns were not considered in this 808 analysis.

#### 809 Ecological characterisation

810 We assigned individual sampling locations to ecosystem types following the IUCN GET

811 (<u>https://global-ecosystems.org</u>). Correspondiongly, sites were assigned hierarchically to

812 realms (core or transitional ones), biomes, and functional groups. We calculated the major

and minor occurrence areas of all functional groups based on ecosystem maps  $^{1,103,104}$ . We

used these data to quantify spatio-temporal extent, coverage, and sampling density within

realms and biomes, and to identify sampling gaps. To identify which taxa acoustic

816 deployments were designed for, deployments were linked to IUCN taxa (class, order, family,

or genus) when applicable — some datasets were collected without taxonomic focus. We

818 use these data to depict the acoustic frequency ranges depending on the target taxon.

#### 819 Acoustic frequency ranges

820 Sound recordings store a representation of the original soundscape, so we needed to 821 determine the spectral scope of the recording datasets. Microphones have variable 822 frequency responses, and for digital recorders the spectral scope of the recording is limited 823 by the sampling frequency. Contributors were asked to provide the audio parameters of their 824 deployments (sampling rate, high-pass filter) as well as auxiliary metadata about the 825 microphone and recorder model and brands. The frequency range is additionally determined 826 by microphone roll-off frequencies at the low end and in general, by their frequency 827 response, but we could not gather these detailed, often unpublished data for the high 828 number of equipment types used here.

#### 829 Soundscape case studies

830 To illustrate how the database can be used for macroecology, conservation biology, and 831 phenology analyses, we selected 121 recordings across a variety of topographical, 832 latitudinal, and anthropisation conditions — all fundamental gradients of assembly filters in both terrestrial and marine realms<sup>1</sup> — belonging to 10 functional groups. We aimed to select 833 834 datasets containing four spatial replicates within the same functional group, with 10-minute 835 recordings spanning all four diel time windows from the same date during the biologically 836 active season, but the available data did not always allow this (Table S2). We extracted 837 recordings starting at sunrise, solar noon, sunset, and solar midnight. Recordings covered 838 the audible frequency range with sampling frequencies of at least 44.1 kHz in single or dual 839 channel configuration. We acknowledge that this targeted, non-systematic selection is not 840 statistically representative of global patterns but rather illustrative of the database potential. 841 Each recording's spectrogram (i.e., visualisation of sound intensity along time and frequency

axes) was annotated with the three fundamental soundscape components: biophony, 842 anthropophony, and geophony. Soundscape recordings were uploaded to ecoSound-web 843 (https://ecosound-web.de/ecosound web/collection/show/49)<sup>40</sup> for annotation: KD listened to 844 845 them and visually inspected the spectrograms (Fast Fourier Transform window size of 1 024) 846 at a visual density of 1 116 pixels per 10 minutes to create annotations. Annotations were 847 rectangular tags on the spectrogram, encompassing only the annotated sound, with defined 848 coordinates in the time and frequency dimensions. Annotations of different soundscape 849 components could overlap if they were simultaneously visible or audible. Annotations of the same soundscape component were adjacent and non-overlapping to avoid double-counting. 850 851 Soundscape components occurring above 22.05 kHz were excluded from the analysis as we 852 focused on audible frequencies only, which were the frequencies targeted by most 853 recordings. Sounds caused by microphone or recorder self-noise were excluded. All 854 annotations were reviewed by the recording creators using the peer-review mode on ecoSound-web, and only accepted ones were used in the analysis. The annotations were 855 exported and acoustic space occupancy for each soundscape component in each recording 856 was calculated as the proportion of the spectro-temporal space<sup>60</sup> (i.e., duration multiplied by 857 858 frequency range, divided by total area of spectrogram; range: 0-1).

All Bayesian beta regression models (4 chains of 1000 sampling iterations with 1000
 warmup iterations) for biophony occupancy converged as determined by trace plots and R

861 hat values equaling 1. The models using latitude and anthropophony as predictors included

- the functional group as a random intercept. The phenology model used diel time windows
- and realms, as well as their interactions, as predictors.

864

# 865 Display items

866 Table 1: An agenda towards comprehensive coverage and a global PAM network

Aims	Opportunities
Increasing spatial and ecosystemic coverage	<ul> <li>Affordable underwater recorders</li> <li>Autonomous setups for extreme environments on land</li> <li>Deploy in subterranean realm</li> <li>Deploy in dynamic freshwater bodies</li> <li>Deploy at high latitude and elevation on land</li> </ul>
Increasing temporal and taxonomic coverage	<ul> <li>Longer deployments with duty cycles</li> <li>Cover all seasons in freshwater and on land</li> <li>Scale up to inter-annual cycles</li> <li>Higher sampling frequencies</li> <li>Disabling high-pass filters and triggers</li> </ul>
Increasing collaboration	<ul> <li>Work interdisciplinarily with speleologists, urban ecologists, soil and deep-sea benthic scientists</li> <li>Foster international missions to work at large scales</li> <li>Collaborate, invest, and fund work with under-represented countries</li> <li>Disseminate results in more languages</li> </ul>
Interoperability	<ul> <li>Calibrate equipment and consider detection ranges</li> <li>Build accessible and sustainable data repositories</li> <li>Design and adopt standards</li> <li>Integrate PAM into biodiversity and remote sensing databases</li> </ul>

867

868 Figure 1: Overview of Worldwide Soundscapes meta-database: A) Framework used to

869 define spatial and temporal replicates. B) Number of datasets in each core realm for the

870 different replication levels. C) Spatial extent and coverage, based on sampling sites, split by

871 core realm. Due to their higher representation and to avoid overlapping site clusters,

872 terrestrial site densities were plotted on a 3 degree resolution raster (Interactive map:

873 <u>https://ecosound-web.de/ecosound\_web/collection/index/106</u>). D) Temporal extent and

874 coverage, based on recorded days, split by core realm. An enlarged version of panel D

875 without terrestrial sites can be found in Fig S3. For panels C and D, Sites from transitional

876 realms were assigned to their parent core realm.

877

878 Figure 2: Spatial distribution of sampling sites. A) Latitudinal and topographic distribution of sampling sites across core realms. Due to their higher representation and to avoid 879 overlapping site clusters, terrestrial sites are shown with transparency. The minimum 880 (deepest seafloor) and maximum (highest elevation of land or sea level) topographical limits 881 882 (dark grey lines) are shown against latitude, based on General Bathymetric Chart of the Oceans data<sup>105</sup>. Minimum topography above the sea level and maximum topography under 883 884 the sea level were set to zero as the sea level represents the minimum and maximum in 885 these cases. B) Number of sampling sites within different administrative regions (GADM

level 0 and IHO sea areas), split by core realm, across WDPA categories (Ia: strict nature
reserve; Ib: wilderness area, II: national park). The areas that do not belong to the top 10 in
terms of datasets have been aggregated under "others". One subterranean site in Brazil is
not shown. Sites from transitional realms were assigned to their parent core realm.

890

Figure 3: Temporal sampling distribution. A) Temporal sampling coverage across solar 891 892 and lunar cycles for the three core realms. Cycles consist of solar (daily and seasonal) and 893 lunar time cycles (lunar phase), subdivided in time windows. Seasons were only analysed in 894 temperate regions. Sampling coverage is represented with sampling days in number labels. 895 B) Mean number of sampling days per site within different administrative regions (GADM 896 level 0, IHO areas, WDPA categories), split by core realm. WDPA categories (Ia: strict 897 nature reserve; lb: wilderness area, ll: national park) are shown separately. One 898 subterranean site in Brazil is not shown. Numbers to the right of bars indicate the number of 899 sites the means were calculated from. Sites from transitional realms were assigned to their 900 parent core realm.

901

Figure 4: Sampling distribution across ecological scales. A) Spatial extent of realms, 902 903 based on major areas according to IUCN GET (coloured disk area proportional to area); 904 spatial sampling density (in sites per Mkm<sup>2</sup>) and coverage (in number of sites); temporal 905 extent (mean range between first and last recording day), coverage (days sampled per site 906 and density (proportion of days sampled per extent). B) Frequency ranges of datasets 907 across realms (using Nyquist frequency i.e., actual recorded frequencies) for the main 908 studied taxa. The dots at the ends of colored lines represent means of the lowest and 909 highest recorded frequencies, and the range between the minimum and maximum of these 910 values are indicated with black error bars. The limits of human hearing are indicated with 911 dashed lines. Number of datasets indicated above lines - datasets can be counted several 912 times if they contain deployments targeting different taxa.

913

914 Figure 5: Soundscape components analysis. A) Mean acoustic space occupancy of

915 soundscape components (biophony, geophony, anthropophony) as calculated from

916 annotations for the selected ecosystems, measured in proportion of spectro-temporal space

917 used, across eleven ecosystems over 150 recordings covering the time windows of the diel

- 918 cycle. Annotated recordings are accessible at
- 919 <u>https://ecosound-web.de/ecosound\_web/collection/show/49</u>. Sample spectrograms are
- 920 shown in the background. B) Soundscape component occupancy data illustrate three
- 921 research questions linked to macroecology (i.e., biophony with distance from equator
- 922 relationship), conservation biology trade-offs (i.e., biophony with anthropophony
- 923 relationship); and phenological trends (i.e., mean biophony along diel time windows for each
- realm). Gray ribbons indicate 95% credible intervals and numbers indicate probabilities of
- 925 positive or negative relationships.

#### 926

#### 927 Data availability

928 • Database metadata at Zenodo (version 2.0.0)

929 • Demonstration collection

## 930 Acknowledgements

931 We are thankful to our colleagues who supported our work: Carolina Gonzaga, Ellen 932 Kenchington, Jinshan Xu, Abigail Seybert, Abram B. Fleishman, Adriana C. Acero-Murcia, 933 Adrien Charbonneau, Adrià López-Baucells, Aklavik, Alain Paquette, Albert García, 934 Alexander C. Lees, Alexandra Buitrago-Cardona, Alfonso Zúñiga, Alfred Wegener Institute 935 Helmholtz Centre for Polar and Marine Research, Allan G Oliveira, Alpheous, Ambroise N. Zongo, Ana Rainho, Ana Širović, Anamaria Dal Molin, Andros T Gianuca, Annalea Beard, 936 937 Anne Sourdril, Anthony Tan, Anushka Rege, Aran Mooney, Arne Wenzel, Astrid Brekke 938 Skrindo, Australian Institute of Marine Science, Base de Estudos do Pantanal - UFMS, Bastien Castagneyrol, Bea Maas, Bibiana Gómez-Valencia, Bob Dziak, Bobbi J. Estabrook, 939 940 Borja Milá, Brian Miller, Bridget Maher, Brittnie Spriel, C. Lisa Mahon, Carolina Ocampo-941 Ariza, Carolline Z Fieker, Catherine Potvin, Catrin Westphal, Charlotte Roemer, Chistophe Thébaud, Chong Chen, Christina leronymidou, Christine Cassin, Christine Erbe, Christopher 942 943 Clark, Cicero Simao, Claire Attridge, Claudia A. Medina-Uribe, Clément Lemarchand, Colin 944 Bates, Colin KC Wen, Conner Partaker, Cowichan Tribes Lulumexun department - Fisheries 945 and Marine projects staff, Craig A Radford, Curtin University, Cécile Albert, Dadang Dwi 946 Putra, Daisy Dent, Dan Warren, Daniel Mihai Toma, Danny Swainson, Dawit Yemane, 947 Deanna Clement, Dedi Rahman, Dennis Higgs, Dennis Kühnel, Dexter Hodder, Diego 948 Alejandro Gómez-Montes, Diego Balbuena, Diego Gil, Diego Pavón Jórdan, Diogo Provete, 949 Dorgival Diogenes, Dustin Whalen, Edho Walesa Prabowo, Eduardo Rodríguez Martinez, 950 Elizabeth Clingham, Eliziane Oliveira, Ellen Mc Arthur, Elma Kay, Eloy Revilla, Emanuel 951 Stefan Baltag, Emilia Sokolowska, Emilio Tan, En-Hao Liu, Enoc Martinez, Eric Parmentier, 952 Eric Rakotomalala, Erich Fischer, Erika Berenguer, Estância Mimosa Ecoturismo, Evan 953 Economo, Fabio De Leo Cabrera, Faisal Ali Awanrali Khan, Fang-Yee Lin, Fannie W. Shabangu, Filipe F de Deus, Flávio Rodrigues, Francis Juanes, Frederic Sinniger, Frode 954 955 Fossøy, Gabriel Leite, Gabriel leite, George Best, Gerard Bota, Germany, Giselle Mahung, 956 Greg and Lisa Morgan, Groupe Chiroptères de Guyane, Guillermo McPherson, Hailey 957 Davies, Hajar, Hannah Reyes, Hanneline Smit-Robinson, Harris Papadopoulos, Heriniaina 958 Randrianarison, Hervé Jourdan, Hila shamon, Hiromi Kayama Watanabe, Holger Kreft, Ian 959 Avery Bick, Ilias Karmiris, Irfan Fitriawan, Isabelle Côté, Italo A A Rondon, Jacques Keumo 960 Kuenbou, Jakob Tougaard, Jamie Ratliff, Jamieson Atkinson, Janice Ser Huay Lee, Jason Gedamke, Jean Pierre Castro Namuche, Jean-Yves Royer, Jeff Robinson, Jennifer Clark, 961 962 Jens-Georg Fischer, Jessica Deichmann, Jessica Qualley, Jinshan Xu, Joaquin del Rio, Johan Diepstraten, Johanna Järnegren, John Ewen, John Hildebrand, John Ryan, Jos 963 964 Barlow, Jose Leon, Jose Manuel Ochoa-Quintero, José Luis Mena, José Nilson Santos, 965 José Wagner, Juan Diego Tovar, Juliana Carolina Herran García, Julie Perrot, Julio 966 Baumgarten, Junior Tremblay, Just T. Bayle Sempere, Justine Magbanua, Jérémy Anso, 967 Jérémy Froidevaux, Jérémy Froideveaux, Jérôme Sueur, Karen H. Beard, Katie Huong, 968 Katie Innes, Kelsie Murchie, Ken Otter, Ken P. Findlay, Kenneth Dudley, Kevin Darras,

969 Kevin G. Borja-Acosta, Kieran Cox, Kinga Buda, Kris Harmon, Laela Sayigh, Laure Desutter-970 Grandcolas, Laurel Symes, Lauren Kuehne, Laurence H. De Clippele, Leeann Henry, Leila 971 Hatch, Lenka Brousset, Leonardo Trevelin, Liana Chesini Rossi, Linilson Padovese, Lisa Loseto, Louise Emmerson, Luca Iacobucci, Lucia Di Iorio, Luciana Nacimento, Luis P. da 972 973 Silva, Mao-Ning Tuanmuu, Marc Lammers, Marcia Maia, Marconi Campos, Marconi Campos Cergueira, Marcos Vaira, Marcus Rowcliffe, Marlize Muller, Martim Melo, María Jesús 974 975 García Bianco, Matias Carandell, Matthew J. Weldy, Matthew K Pine, Matthew Slater, 976 Mauricio Akmentins, Max Ritts, Michael Scherer-Lorenzen, Mike van der Schaar, Milton 977 Cezar Ribeiro, Mina Anders, Muhammad Justi Makmun Jusrin, Nadia Pieretti, Niaina Nirina Mahefa Andriamavosoloarisoa, Nicholas Brown, Nicholas Friedman, Nick Gardner, Nicolas 978 979 Farrugia, Nicolas Pajusco, Nikos Fakotakis, Noam Leader, Nuno Faria, Ocean Acoustics 980 Group, Ocean Networks Canada Society, Olaf Boebel, Omar Hiram Martinez Castillo, Pedro 981 B. Lopes, Peter Ellis, Peter Taylor, Pooja Choksi, Pousada Xaraés, Pshemek Zdroik, 982 Rainforest Connection (RFCx), Refúgio Ecológico Caiman, Refúgio da Ilha Ecolodge, Rex K. 983 Andrew, Richard Kinsey, Rob Rempel, Robert John Young, Robert McCauley, Robert 984 Spaan, Robert Young, Rouvah Andriafanomezantsoa, Saki Harii, Samuel Challéat, Samuel 985 Haché, Sandra Mueller, Sara Gonçalves, Sarab Sethi, Sarah Rowley, Sarika Khanwilkar, 986 Sean Martin, Shannon MacPhee, Shinsuke Kawagucci, Sierra Hunicutt, Sierra Jarriel, Sigal 987 Balshine, Silent cities consortium, Simon Childerhouse, Sina Weier, Sofie Van Parijs, Stan 988 Dosso, Stanislas Wroza, Stephanie Plön, Stephen Insley, Stuart Marsden, Sérgio Moreira, 989 Tatiana Atemasova, Tetsuya Miwa, The Hunters and Trappers Committees of Inuvik, The 990 Inuvialuit-Canada Fisheries Joint Management Committee, Thiago M Ventura, Thomas 991 Sattler, Todor Ganchev, Tomas Altamirano, Tomasz Stanislaw Osiejuk, Tomaz Melo, 992 Tomonari Akamatsu, Tristan Louth-Robins, Tómas Grétar Gunnarsson, Valentin Chevalier, 993 Valerie Linden, Valéria Tavares, Vijay Ramesh, Vu Dinh Thong, Vy Tram Nguyen, Wen-Ling 994 Tsai, Will Duguid, Yenifer Herrera-Varón, You-Fang Chen, Yuhang Song, Zehava Sigal, 995 Zuania Colón-Piñeiro, Zuzana Burivalova, and Tuktoyaktuk.

996 The use of trade or firm names in this publication is for reader information and does not 997 imply endorsement by the U.S. Government of any product or service. The findings and 998 conclusions in this publication are those of the authors and should not be construed to 999 represent any official U.S. Government determination or policy. We acknowledge the NFDI 1000 Consortium Earth System Sciences — NFDI4Earth, coordinated by TU Dresden, funded by 1001 the Deutsche Forschungsgemeinschaft (DFG, German Research Foundation) - project 1002 number: 460036893. BIOMON is funded by the European Union's Horizon Europe 1003 programme under grant agreement 101090273. Larissa Sayuri M. Sugai and Liiana Piatti 1004 acknowledge grant Fundect T.O.:95/2023; SIAFEM: 33112. This paper is NOAA-PMEL 1005 contribution number 5948. Songhai Li acknowledges the National Natural Science 1006 Foundation of China (Grant numbers 42225604). Anna Franziska Cord was supported by 1007 the Deutsche Forschungsgemeinschaft (DFG, German Research Foundation) under Germany's Excellence Strategy - EXC 2070 - 390732324. This research was also 1008 1009 funded by a Westlake University Startup Fund (Thomas C Wanger).

## 1010 Author contributions

1011 Kevin FA Darras, Rodney Rountree did the conceptualisation. Kevin FA Darras, Steven Van
1012 Wilgenburg, Frederik Pitz, Youfang Chen, Lijun Dong, Amandine Gasc, Tzu-Hao Lin, Patrick
1013 Mauritz Diaz, Shih-Hung Wu, Marcus Salton, Sarah Marley, Laura Schillé, Paul Jacobus

1014 Wensveen, Camille Desjonguères, Orlando Acevedo-Charry, Matyáš Adam, Michel André, 1015 Alexandre Antonelli, Leandro Aparecido Do Nascimento, Giulliana Appel, Christos Astaras, 1016 Andrey Atemasov, Luc Barbaro, Fritjof Basan, Carly Batist, Adriá López Baucells, Julio 1017 Ernesto Baumgarten, Just T Bayle Sempere, Kristen Bellisario, Asaf Ben David, Oded 1018 Berger-Tal, Matthew G Betts, Iqbal Bhalla, Thiago Bicudo, Marta Bolgan, Sara Bombaci, 1019 Martin Boullhesen, Tom Bradfer-Lawrence, Robert A Briers, Michal Budka, Katie Burchard, 1020 Alice Calvente, Maite Cerezo-Araujo, Gunnar Cerwén, Maria Chistopolova, Christopher W 1021 Clark, Benjamin Cretois, Chapin Czarnecki, Luis P da Silva, Wigna da Silva, Laurence H De 1022 Clippele, David de la Haye, Ana Silvia de Oliveira Tissiani, Devin de Zwaan, Ricardo Díaz-1023 Delgado, Pedro Diniz, Dorgival Diógenes Oliveira-Júnior, Thiago Dorigo, Saskia Dröge, 1024 Marina Duarte, Adam Duarte, Kerry Dunleavy, Robert Dziak, Simon Elise, Hiroto Enari, 1025 Haruka S Enari, Florence Erbs, Nina Ferrari, Luane Ferreira, Abram B Fleishman, Bárbara 1026 Freitas, Nick Friedman, Jérémy SP Froidevaux, Svetlana Gogoleva, Maria Isabel Gonçalves, 1027 Carolina Gonzaga, José Miguel González Correa, Eben Goodale, Benjamin Gottesman, 1028 Ingo Grass, Jack Greenhalgh, Jocelyn Gregoire, Jonas Hagge, William Halliday, Antonia 1029 Hammer, Tara Hanf-Dressler, Samara Haver, Daniel Hending, Jose Hernandez-Blanco, 1030 Thomas Hiller, Joe Chun-Chia Huang, Katie Lois Hutchinson, Janet Jackson, Alain Jacot, 1031 Olaf Jahn, Jasper Kanes, Ellen Kenchington, Sebastian Kepfer-Rojas, Tharaka Kusuminda, 1032 Yael Lehnardt, Paula Leitman, José Leon, Cicero Simão Lima-Santos, Kyle John Lloyd, 1033 Audrey Looby, David López-Bosch, Tatiana Maeda, Christos Mammides, Gabriel Marcacci, 1034 Matthias Markolf, Marinez Isaac Marques, Charles W Martin, Dominic A Martin, Kathy 1035 Martin, Logan JT McLeod, Oliver Metcalf, Christoph Meyer, Grzegorz Mikusinski, Larissa 1036 Sayuri Moreira Sugai, Dave Morris, Sandra Müller, Kelsie A Murchy, Maria Mas Navarro, 1037 Rym Nouioua, Julian D Olden, Steffen Oppel, Anna N Osiecka, Miles Parsons, Filipa Isabel 1038 Pereira Samarra, Cristian Pérez-Granados, Liliana Piatti, Mauro Pichorim, Thiago Pinheiro, 1039 Jean-Nicolas Pradervand, Craig Radford, Emiliano Ramalho, Laura K Reynolds, Klaus 1040 Riede, Talen Rimmer, Ricardo Rocha, Luciana Rocha, Samuel RP-J Ross, Carlos Salustio-1041 Gomes, Philip Samartzis, José Santos, Kevin Scharffenberg, Renée P Schoeman, Karl-1042 Ludwig Schuchmann, Esther Sebastián-González, Fannie Shabangu, Taylor Shaw, Xiaoli 1043 Shen, David Singer, Jenni Stanley, Karolin Thomisch, Laura Torrent, Juan Traba, Junior A 1044 Tremblay, Sunny Tseng, Mao-Ning Tuanmu, Marisol Valverde, Ben Vernasco, Raiane Vital 1045 da Paz, Matthew Ward, Matthew Weldy, Julia Wiel, Jacob Willie, Heather Wood, Renata 1046 Sousa-Lima contributed to data curation. Kevin FA Darras did the formal analysis. Kevin FA 1047 Darras, Anna F Cord, Anna F Cord, Thomas Cherico Wanger acquired funding. Kevin FA 1048 Darras, Rodney Rountree, Steven Van Wilgenburg, Frederik Pitz, Youfang Chen, Lijun 1049 Dong, Amandine Gasc, Songhai Li conducted the investigation. Kevin FA Darras designed 1050 the methodology. Kevin FA Darras, Rodney Rountree, Steven Van Wilgenburg, Lijun Dong, 1051 Amandine Gasc, Jacopo Aguzzi, Robert Dziak, Jose Hernandez-Blanco, Ellen Kenchington, 1052 Justin Kitzes, Matthew McKown, Carolyn Rosten, Songhai Li, Renata Sousa-Lima 1053 administered the project or sub-projects (i.e., collections). Kevin FA Darras provided 1054 resources. Kevin FA Darras provided software. Kevin FA Darras, Anna F Cord, Anna F 1055 Cord, Songhai Li, Renata Sousa-Lima, Thomas Cherico Wanger conducted supervision. 1056 Kevin FA Darras, Frederik Pitz, Youfang Chen, Tzu-Hao Lin, Patrick Mauritz Diaz, Shih-1057 Hung Wu, Marcus Salton, Laura Schillé carried out validation. Kevin FA Darras designed 1058 visualisations. Kevin FA Darras, Anna F Cord, Tom Bradfer-Lawrence, Miles Parsons, 1059 Samuel RP-J Ross, Anna F Cord wrote the original draft and Kevin FA Darras, Rodney 1060 Rountree, Steven Van Wilgenburg, Anna F Cord, Amandine Gasc, Tzu-Hao Lin, Patrick 1061 Mauritz Diaz, Shih-Hung Wu, Sarah Marley, Laura Schillé, Paul Jacobus Wensveen, Camille

1062 Desjonguères, Orlando Acevedo-Charry, Matyáš Adam, Jacopo Aguzzi, Michel André, 1063 Alexandre Antonelli, Leandro Aparecido Do Nascimento, Giulliana Appel, Christos Astaras, 1064 Andrey Atemasov, Luc Barbaro, Fritjof Basan, Carly Batist, Adriá López Baucells, Julio 1065 Ernesto Baumgarten, Just T Bayle Sempere, Kristen Bellisario, Asaf Ben David, Oded 1066 Berger-Tal, Matthew G Betts, Iqbal Bhalla, Thiago Bicudo, Marta Bolgan, Sara Bombaci, Martin Boullhesen, Tom Bradfer-Lawrence, Robert A Briers, Michal Budka, Katie Burchard, 1067 1068 Alice Calvente, Maite Cerezo-Araujo, Gunnar Cerwén, Maria Chistopolova, Christopher W 1069 Clark, Benjamin Cretois, Chapin Czarnecki, Luis P da Silva, Wigna da Silva, Laurence H De 1070 Clippele, David de la Haye, Ana Silvia de Oliveira Tissiani, Devin de Zwaan, Ricardo Díaz-1071 Delgado, Pedro Diniz, Dorgival Diógenes Oliveira-Júnior, Thiago Dorigo, Saskia Dröge, 1072 Marina Duarte, Adam Duarte, Kerry Dunleavy, Robert Dziak, Simon Elise, Hiroto Enari, 1073 Haruka S Enari, Florence Erbs, Nina Ferrari, Luane Ferreira, Abram B Fleishman, Bárbara 1074 Freitas, Nick Friedman, Jérémy SP Froidevaux, Svetlana Gogoleva, Maria Isabel Gonçalves, 1075 Carolina Gonzaga, José Miguel González Correa, Eben Goodale, Benjamin Gottesman, 1076 Ingo Grass, Jack Greenhalgh, Jocelyn Gregoire, Jonas Hagge, William Halliday, Antonia 1077 Hammer, Tara Hanf-Dressler, Samara Haver, Daniel Hending, Jose Hernandez-Blanco, 1078 Thomas Hiller, Joe Chun-Chia Huang, Katie Lois Hutchinson, Janet Jackson, Alain Jacot, 1079 Olaf Jahn, Jasper Kanes, Ellen Kenchington, Sebastian Kepfer-Rojas, Justin Kitzes, 1080 Tharaka Kusuminda, Yael Lehnardt, Paula Leitman, José Leon, Cicero Simão Lima-Santos, 1081 Kyle John Lloyd, Audrey Looby, David López-Bosch, Tatiana Maeda, Christos Mammides, 1082 Gabriel Marcacci, Matthias Markolf, Marinez Isaac Margues, Charles W Martin, Dominic A 1083 Martin, Kathy Martin, Matthew McKown, Logan JT McLeod, Oliver Metcalf, Christoph Meyer, 1084 Grzegorz Mikusinski, Larissa Sayuri Moreira Sugai, Dave Morris, Sandra Müller, Kelsie A 1085 Murchy, Maria Mas Navarro, Rym Nouioua, Julian D Olden, Steffen Oppel, Anna N Osiecka, Miles Parsons, Filipa Isabel Pereira Samarra, Cristian Pérez-Granados, Liliana Piatti, Mauro 1086 1087 Pichorim, Thiago Pinheiro, Jean-Nicolas Pradervand, Craig Radford, Emiliano Ramalho, 1088 Laura K Reynolds, Klaus Riede, Talen Rimmer, Ricardo Rocha, Luciana Rocha, Samuel 1089 RP-J Ross, Carolyn Rosten, Carlos Salustio-Gomes, Philip Samartzis, José Santos, Kevin 1090 Scharffenberg, Renée P Schoeman, Karl-Ludwig Schuchmann, Esther Sebastián-González, 1091 Fannie Shabangu, Taylor Shaw, Xiaoli Shen, David Singer, Jenni Stanley, Karolin Thomisch, 1092 Laura Torrent, Juan Traba, Junior A Tremblay, Sunny Tseng, Mao-Ning Tuanmu, Marisol 1093 Valverde, Ben Vernasco, Raiane Vital da Paz, Matthew Ward, Matthew Weldy, Julia Wiel, 1094 Jacob Willie, Heather Wood, Anna F Cord, Renata Sousa-Lima edited it.

# 1095 Competing interests

1096 The authors declare to have no competing interests. All authors have seen and approved the 1097 manuscript; it hasn't been accepted or published elsewhere.

1098

## 1099 References

- Keith, D. A. *et al.* A function-based typology for Earth's ecosystems. *Nature* 1–6 (2022)
   doi:10.1038/s41586-022-05318-4.
- 1102 2. Doohan, B., Fuller, S., Parsons, S. & Peterson, E. E. The sound of management:
- 1103 Acoustic monitoring for agricultural industries. *Ecol. Indic.* **96**, 739–746 (2019).
- 1104 3. Duarte, C. M. *et al.* The soundscape of the Anthropocene ocean. *Science* **371**, (2021).
- 1105 4. Pensieri, S. et al. Underwater Acoustic Measurements to Estimate Wind and Rainfall in
- 1106 the Mediterranean Sea. *Adv. Meteorol.* **2015**, e612512 (2015).
- 1107 5. Rountree, R. A., Juanes, F. & Bolgan, M. Temperate freshwater soundscapes: A
- 1108 cacophony of undescribed biological sounds now threatened by anthropogenic noise.
- 1109 PLOS ONE **15**, e0221842 (2020).
- 1110 6. Gibb, R., Browning, E., Glover-Kapfer, P. & Jones, K. E. Emerging opportunities and
- 1111 challenges for passive acoustics in ecological assessment and monitoring. *Methods*
- 1112 Ecol. Evol. **10**, 169–185 (2018).
- 1113 7. Pijanowski, B. C., Farina, A., Gage, S. H., Dumyahn, S. L. & Krause, B. L. What is
- soundscape ecology? An introduction and overview of an emerging new science.
- 1115 Landsc. Ecol. **26**, 1213–1232 (2011).
- 1116 8. Sueur, J. & Farina, A. Ecoacoustics: the Ecological Investigation and Interpretation of
  1117 Environmental Sound. *Biosemiotics* 8, 493–502 (2015).
- 1118 9. Kang, J. *et al.* Supportive soundscapes are crucial for sustainable environments. *Sci.*1119 *Total Environ.* 855, 158868 (2023).
- 1120 10. Sueur, J., Krause, B. & Farina, A. Climate Change Is Breaking Earth's Beat. *Trends*1121 *Ecol. Evol.* 34, 971–973 (2019).
- 1122 11. Williams, R. *et al.* Noise from deep-sea mining may span vast ocean areas. *Science*1123 **377**, 157–158 (2022).
- 1124 12. Müller, J. *et al.* Soundscapes and deep learning enable tracking biodiversity recovery in
  1125 tropical forests. *Nat. Commun.* 14, 6191 (2023).

- 1126 13. Ross, S. R. P.-J. et al. Divergent ecological responses to typhoon disturbance revealed
- 1127 via landscape-scale acoustic monitoring. *Glob. Change Biol.* **30**, e17067 (2024).
- 1128 14. Sethi, S. S. et al. Characterizing soundscapes across diverse ecosystems using a

1129 universal acoustic feature set. Proc. Natl. Acad. Sci. (2020)

- 1130 doi:10.1073/pnas.2004702117.
- 1131 15. Alvarsson, J. J., Wiens, S. & Nilsson, M. E. Stress Recovery during Exposure to Nature
- 1132 Sound and Environmental Noise. *Int. J. Environ. Res. Public. Health* **7**, 1036–1046
- 1133 (2010).
- 1134 16. Chen, Z., Hermes, J., Liu, J. & von Haaren, C. How to integrate the soundscape
- resource into landscape planning? A perspective from ecosystem services. *Ecol. Indic.*
- **1136 141**, 109156 (2022).
- 1137 17. Astaras, C. et al. Boots on the ground: the role of passive acoustic monitoring in
- evaluating anti-poaching patrols. *Environ. Conserv.* **47**, 213–216 (2020).
- 1139 18. Haver, S. M. *et al.* Comparing the Underwater Soundscapes of Four U.S. National
- 1140 Parks and Marine Sanctuaries. *Front. Mar. Sci.* **6**, 500 (2019).
- 1141 19. Greenhalgh, J. A., Genner, M. J., Jones, G. & Desjonquères, C. The role of freshwater
- bioacoustics in ecological research. *WIREs Water* **7**, e1416 (2020).
- 1143 20. Havlik, M.-N., Predragovic, M. & Duarte, C. M. State of Play in Marine Soundscape
- 1144 Assessments. *Front. Mar. Sci.* **9**, (2022).
- Sugai, L. S. M., Silva, T. S. F., Ribeiro, J. W. & Llusia, D. Terrestrial Passive Acoustic
  Monitoring: Review and Perspectives. *BioScience* 69, 15–25 (2019).
- 1147 22. Scarpelli, M. D. A., Ribeiro, M. C., Teixeira, F. Z., Young, R. J. & Teixeira, C. P. Gaps in
- 1148 terrestrial soundscape research: It's time to focus on tropical wildlife. *Sci. Total Environ.*
- **707**, 135403 (2020).
- 1150 23. Lindseth, A. V. & Lobel, P. S. Underwater Soundscape Monitoring and Fish

1151 Bioacoustics: A Review. *Fishes* **3**, 36 (2018).

- 1152 24. Boyd, I. *et al.* An International Quiet Ocean Experiment. *Oceanography* **24**, 174–181
- 1153 (2015).

1154 25. Wang, L. S. et al. Review of Underwater Acoustic Propagation Models.

1155 https://eprintspublications.npl.co.uk/6340/ (2014).

- 1156 26. Darras, K. F. A., Pütz, P., Fahrurrozi, Rembold, K. & Tscharntke, T. Measuring sound
- detection spaces for acoustic animal sampling and monitoring. *Biol. Conserv.* **201**, 29–
- 1158 37 (2016).
- 1159 27. Haupert, S., Sèbe, F. & Sueur, J. Physics-based model to predict the acoustic
- 1160 detection distance of terrestrial autonomous recording units over the diel cycle and
- across seasons: Insights from an Alpine and a Neotropical forest. *Methods Ecol. Evol.*
- 1162 **n/a**, (2022).
- 1163 28. Nieto-Mora, D. A., Rodríguez-Buritica, S., Rodríguez-Marín, P., Martínez-Vargaz, J. D.
- 1164 & Isaza-Narváez, C. Systematic review of machine learning methods applied to

ecoacoustics and soundscape monitoring. *Heliyon* **9**, e20275 (2023).

- 1166 29. Looby, A. *et al.* Global inventory of species categorized by known underwater sonifery.
  1167 Sci. Data **10**, 1–10 (2023).
- 1168 30. Parsons, M. J. G. et al. A Global Library of Underwater Biological Sounds (GLUBS): An
- 1169 Online Platform with Multiple Passive Acoustic Monitoring Applications. in *The Effects*
- 1170 of Noise on Aquatic Life: Principles and Practical Considerations (eds. Popper, A. N.,
- 1171 Sisneros, J., Hawkins, A. D. & Thomsen, F.) 1–25 (Springer International Publishing,
- 1172 Cham, 2023). doi:10.1007/978-3-031-10417-6\_123-1.

1173 31. Ross, S. R. P.-J. *et al.* Passive acoustic monitoring provides a fresh perspective on
1174 fundamental ecological questions. *Funct. Ecol.* **37**, 959–975 (2023).

1175 32. Gottesman, B. L. et al. What does resilience sound like? Coral reef and dry forest

- 1176 acoustic communities respond differently to Hurricane Maria. *Ecol. Indic.* 126, 1076351177 (2021).
- 1178 33. de Sousa, I. P. *et al.* Scale-free distribution of silences. *Phys. Rev. E* 105, 014107
  (2022).
- 1180 34. Kays, R. et al. The Movebank system for studying global animal movement and
- 1181 demography. *Methods Ecol. Evol.* **13**, 419–431 (2022).

- 1182 35. Kays, R. et al. SNAPSHOT USA 2020: A second coordinated national camera trap
- 1183 survey of the United States during the COVID-19 pandemic. Ecology **103**, e3775

1184 (2022).

- 1185 36. Culina, A. et al. Connecting the data landscape of long-term ecological studies: The
- 1186 SPI-Birds data hub. J. Anim. Ecol. 90, 2147–2160 (2021).
- 1187 37. Spatz, D. R. et al. The global contribution of invasive vertebrate eradication as a key
- 1188 island restoration tool. Sci. Rep. 12, 13391 (2022).
- 1189 38. Darras, K. F. A. et al. Worldwide Soundscapes project meta-data. Zenodo
- 1190 https://doi.org/10.5281/zenodo.10598949 (2024).
- 1191 Darras, K. F. Worldwide Soundscapes project. Worldwide Soundscapes project on 39.
- 1192 ecoSound-web https://ecosound-web.de/ecosound web/collection/index/106 (2024).
- 1193 40. Darras, K. F. A. et al. ecoSound-web: an open-source, online platform for ecoacoustics.
- 1194 F1000Research vol. 9 1224 Preprint at https://doi.org/10.12688/f1000research.26369.2 1195
- (2023).
- 1196 41. Lin, T.-H., Sinniger, F., Harii, S. & Akamatsu, T. Using Soundscapes to Assess
- 1197 Changes in Coral Reef Social-Ecological Systems. Oceanography (2023)
- 1198 doi:10.5670/oceanog.2023.s1.7.
- 1199 42. Chen, C., Lin, T.-H., Watanabe, H. K., Akamatsu, T. & Kawagucci, S. Baseline
- 1200 soundscapes of deep-sea habitats reveal heterogeneity among ecosystems and
- 1201 sensitivity to anthropogenic impacts. Limnol. Oceanogr. 66, 3714–3727 (2021).
- 1202 43. Roe, P. et al. The Australian Acoustic Observatory. Methods Ecol. Evol. 12, 1802–1808 1203 (2021).
- 1204 44. Xeno-canto Foundation. Xeno-Canto: Sharing Bird Sounds from around the World.
- 1205 (Xeno-canto Foundation Amsterdam, 2012).
- 1206 45. IQOE. Acoustic Capabilities of Existing Observing Systems.
- 1207 https://www.igoe.org/systems.
- 1208 46. Lamont, T. A. C. et al. HydroMoth: Testing a prototype low-cost acoustic recorder for
- 1209 aquatic environments. Remote Sens. Ecol. Conserv. 8, 362–378 (2022).

- 1210 47. Beck, J., Böller, M., Erhardt, A. & Schwanghart, W. Spatial bias in the GBIF database
- and its effect on modeling species' geographic distributions. *Ecol. Inform.* **19**, 10–15

1212 (2014).

- 1213 48. Rountree, R. et al. Towards an Optimal Design for Ecosystem-Level Ocean
- 1214 Observatories. in 79–106 (2020). doi:10.1201/9780429351495-2.
- 1215 49. Siddagangaiah, S., Chen, C.-F., Hu, W.-C. & Farina, A. The dynamical complexity of
- 1216 seasonal soundscapes is governed by fish chorusing. *Commun. Earth Environ.* **3**, 1–111217 (2022).
- 1218 50. Hernández-León, S. et al. Zooplankton abundance in subtropical waters: is there a

1219 lunar cycle? *Sci. Mar.* **65**, 59–64 (2001).

- 1220 51. Simonis, A. E. et al. Lunar cycles affect common dolphin Delphinus delphis foraging in
- the Southern California Bight. *Mar. Ecol. Prog. Ser.* 577, 221–235 (2017).
- 1222 52. Mougeot, F. & Bretagnolle, V. Predation risk and moonlight avoidance in nocturnal
  1223 seabirds. *J. Avian Biol.* **31**, 376–386 (2000).
- 1224 53. Krause, B., Gage, S. H. & Joo, W. Measuring and interpreting the temporal variability in
- 1225 the soundscape at four places in Sequoia National Park. *Landsc. Ecol.* **26**, 1247
- 1226 (2011).
- 1227 54. Grinfeder, E. *et al.* Soundscape dynamics of a cold protected forest: dominance of
  1228 aircraft noise. *Landsc. Ecol.* **37**, 567–582 (2022).
- 55. Sugai, L. S. M., Desjonquères, C., Silva, T. S. F. & Llusia, D. A roadmap for survey
  designs in terrestrial acoustic monitoring. *Remote Sens. Ecol. Conserv.* 6, 220–235
  (2020).
- 1232 56. Kronfeld-Schor, N. *et al.* Chronobiology by moonlight. *Proc. R. Soc. B Biol. Sci.* 280,
  1233 20123088 (2013).
- 1234 57. Wilgenburg, S. L. V. *et al.* Evaluating trade-offs in spatial versus temporal replication
- 1235 when estimating avian community composition and predicting species distributions.
- 1236 Avian Conserv. Ecol. **19**, (2024).

- 1237 58. Desjonguères, C. et al. Acoustic species distribution models (aSDMs): A framework to
- 1238 forecast shifts in calling behaviour under climate change. *Methods Ecol. Evol.* **13**,

1239 2275–2288 (2022).

- 1240 59. Lillis, I. V. & Boebel, O. Marine soundscape planning: Seeking acoustic niches for
- anthropogenic sound. J. Ecoacoustics **2**, 1–1 (2018).
- 1242 60. Luypaert, T. *et al.* A framework for quantifying soundscape diversity using Hill numbers.
- 1243 Methods Ecol. Evol. **13**, 2262–2274 (2022).
- 1244 61. Cummings, W. C. & Thompson, P. O. Underwater Sounds from the Blue Whale,
- 1245 Balaenoptera musculus. J. Acoust. Soc. Am. 50, 1193–1198 (1971).
- 1246 62. Moir, H. M., Jackson, J. C. & Windmill, J. F. C. Extremely high frequency sensitivity in a 1247 'simple' ear. *Biol. Lett.* **9**, 20130241 (2013).
- 1248 63. Sousa-Lima, R. A Review and Inventory of Fixed Autonomous Recorders for Passive
- 1249 Acoustic Monitoring of Marine Mammals. *Aquat. Mamm.* **39**, 23–53 (2013).
- 1250 64. Höchst, J. et al. Bird@Edge: Bird Species Recognition at the Edge. in Networked
- 1251 Systems: 10th International Conference, NETYS 2022, Virtual Event, May 17–19,
- 1252 2022, Proceedings 69–86 (Springer-Verlag, Berlin, Heidelberg, 2022). doi:10.1007/978-
- **1253 3-031-17436-0\_6**.
- 1254 65. Zagmajster, M., Malard, F., Eme, D. & Culver, D. C. Subterranean Biodiversity Patterns
- 1255 from Global to Regional Scales. in Cave Ecology (eds. Moldovan, O. T., Kováč, Ľ. &
- 1256 Halse, S.) 195–227 (Springer International Publishing, Cham, 2018). doi:10.1007/978-
- 1257 **3-319-98852-8\_9**.
- 1258 66. Messager, M. L. *et al.* Global prevalence of non-perennial rivers and streams. *Nature*1259 **594**, 391–397 (2021).
- 1260 67. Murchy, K.A., Rountree, R.A., & Juanes, F. The role of the soundscape in the
- behavioral ecology of stream-dwelling salmonids. in.
- 1262 68. Schoeman, R. P., Erbe, C. & Plön, S. Underwater Chatter for the Win: A First
- 1263 Assessment of Underwater Soundscapes in Two Bays along the Eastern Cape Coast

1264 of South Africa. J. Mar. Sci. Eng. **10**, 746 (2022).

- 1265 69. Hill, A. P., Prince, P., Snaddon, J. L., Doncaster, C. P. & Rogers, A. AudioMoth: A low-
- 1266 cost acoustic device for monitoring biodiversity and the environment. *HardwareX* **6**,

1267 e00073 (2019).

- 1268 70. Linke, S. *et al.* Freshwater ecoacoustics as a tool for continuous ecosystem monitoring.
- 1269 Front. Ecol. Environ. **16**, 231–238 (2018).
- 1270 71. Metcalf, O. C. et al. Listening to tropical forest soils. Ecol. Indic. 158, 111566 (2024).
- 1271 72. Maeder, M., Guo, X., Neff, F., Mathis, D. S. & Gossner, M. M. Temporal and spatial
- 1272 dynamics in soil acoustics and their relation to soil animal diversity. *PLOS ONE* **17**,
- 1273 e0263618 (2022).
- 1274 73. Hughes, A. C. *et al.* Sampling biases shape our view of the natural world. *Ecography*1275 44, 1259–1269 (2021).
- 1276 74. Amano, T., González-Varo, J. P. & Sutherland, W. J. Languages Are Still a Major
  1277 Barrier to Global Science. *PLOS Biol.* 14, e2000933 (2016).
- 1278 75. Reboredo Segovia, A. L., Romano, D. & Armsworth, P. R. Who studies where?
- 1279 Boosting tropical conservation research where it is most needed. *Front. Ecol. Environ.*
- **1280 18**, 159–166 (2020).
- 1281 76. Newson, S. E., Evans, H. E. & Gillings, S. A novel citizen science approach for large-
- scale standardised monitoring of bat activity and distribution, evaluated in eastern
- 1283 England. *Biol. Conserv.* **191**, 38–49 (2015).
- 1284 77. Wall, C. C. et al. The Next Wave of Passive Acoustic Data Management: How
- 1285 Centralized Access Can Enhance Science. *Front. Mar. Sci.* **8**, (2021).
- 1286 78. Roch, M. A. *et al.* Management of acoustic metadata for bioacoustics. *Ecol. Inform.* **31**,
  1287 122–136 (2016).
- 1288 79. Sugai, L. S. M. & Llusia, D. Bioacoustic time capsules: Using acoustic monitoring to
  1289 document biodiversity. *Ecol. Indic.* **99**, 149–152 (2019).
- 1290 80. Southall, B. L. et al. MARINE MAMMAL NOISE-EXPOSURE CRITERIA: INITIAL
- 1291 SCIENTIFIC RECOMMENDATIONS. *Bioacoustics* **17**, 273–275 (2008).

- 1292 81. Haver, S. M. et al. Monitoring long-term soundscape trends in U.S. Waters: The
- 1293 NOAA/NPS Ocean Noise Reference Station Network. *Mar. Policy* **90**, 6–13 (2018).
- 1294 82. Garibbo, S. et al. Low-frequency ocean acoustics measurements from the Lofoten-
- 1295 Vesterålen Ocean Observatory, Norway. Proc. Meet. Acoust. 40, 040001 (2020).
- 1296 83. Cretois, B., Rosten, C. M. & Sethi, S. S. Voice activity detection in eco-acoustic data
- 1297 enables privacy protection and is a proxy for human disturbance. *Methods Ecol. Evol.*
- **12**98 **13**, 2865–2874 (2022).
- 1299 84. Görföl, T. *et al.* ChiroVox: a public library of bat calls. *PeerJ* **10**, e12445 (2022).
- 1300 85. Parsons, M. J. G. *et al.* Sounding the Call for a Global Library of Underwater Biological
- 1301 Sounds. *Front. Ecol. Evol.* **10**, (2022).
- 1302 86. Looby, A. et al. FishSounds version 1.0: A website for the compilation of fish sound
- 1303 production information and recordings. *Ecol. Inform.* 101953 (2022)
- 1304 doi:10.1016/j.ecoinf.2022.101953.
- 1305 87. Pijanowski, B. C. *et al.* Soundscape Ecology: The Science of Sound in the Landscape.
  1306 *BioScience* 61, 203–216 (2011).
- 1307 88. Hao, Z. et al. Can urban forests provide acoustic refuges for birds? Investigating the
- 1308 influence of vegetation structure and anthropogenic noise on bird sound diversity. J.
- 1309 For. Res. **35**, 33 (2024).
- 1310 89. Briefer, E. F. et al. The power of sound: unravelling how acoustic communication
- 1311 shapes group dynamics. *Philos. Trans. R. Soc. B Biol. Sci.* **379**, 20230182 (2024).
- 1312 90. Gasc, A. et al. Assessing biodiversity with sound: Do acoustic diversity indices reflect
- phylogenetic and functional diversities of bird communities? *Ecol. Indic.* 25, 279–287
  (2013).
- 1315 91. Buxton, R. T., Pearson, A. L., Allou, C., Fristrup, K. & Wittemyer, G. A synthesis of
- 1316 health benefits of natural sounds and their distribution in national parks. *Proc. Natl.*
- 1317 *Acad. Sci.* **118**, (2021).
- 1318 92. Hart, P. J. *et al.* Timing Is Everything: Acoustic Niche Partitioning in Two Tropical Wet
- 1319 Forest Bird Communities. *Front. Ecol. Evol.* **9**, (2021).

- 1320 93. EY, E. & FISCHER, J. The "Acoustic Adaptation Hypothesis"—a Review of the
- 1321 Evidence from Birds, Anurans and Mammals. *Bioacoustics* **19**, 21–48 (2009).
- 1322 94. Pilotto, F. et al. Meta-analysis of multidecadal biodiversity trends in Europe. Nat.


1323 *Commun.* **11**, 3486 (2020).

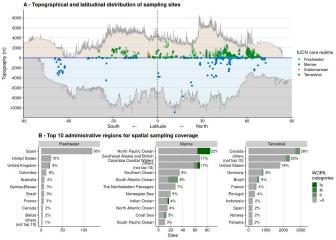
- 1324 95. Global Biodiversity Information Facility (2024). Free and Open Access to Biodiversity
- 1325 Data. What is GBIF? https://www.gbif.org/what-is-gbif (2024).
- 1326 96. Gonzalez, A. et al. A global biodiversity observing system to unite monitoring and guide
- 1327 action. *Nat. Ecol. Evol.* 1–5 (2023) doi:10.1038/s41559-023-02171-0.
- 1328 97. Towards a Transnational Acoustic Biodiversity Monitoring Network (TABMON).
- 1329 https://www.nina.no/english/TABMON.
- 1330 98. Leiper, A. What does the consultancy industry need from academia? A soundscape
- and planning perspective. in *ACOUSTICS 2020* (Institute of Acoustics, Virtual, 2020).
- doi:10.25144/13347.
- 1333 99. Batist, C. & Campos-Cerqueira, M. Harnessing the Power of Sound and AI to Track
  1334 Global Biodiversity Framework (GBF) Targets. (2023).
- 1335 100. Darras, K. F. A., Pérez, N., -, M. & Hanf-Dressler, T. BioSounds: an open-source,
- 1336 online platform for ecoacoustics. *F1000Research* **9**, 1224 (2020).
- 1337 101. Frey, S., Fisher, J. T., Burton, A. C. & Volpe, J. P. Investigating animal activity patterns
- and temporal niche partitioning using camera-trap data: challenges and opportunities.
- 1339 *Remote Sens. Ecol. Conserv.* **3**, 123–132 (2017).
- 1340 102. *Exploring Animal Behavior Through Sound: Volume 1: Methods*. (Springer International
  1341 Publishing, Cham, 2022). doi:10.1007/978-3-030-97540-1.
- 1342 103. Keith, D. A. *et al.* Indicative distribution maps for Ecosystem Functional Groups Level
- 1343 3 of IUCN Global Ecosystem Typology. Zenodo
- 1344 https://doi.org/10.5281/zenodo.4018314 (2020).
- 1345 104. Keith, D. A., Ferrer-Paris, J. R., Nicholson, E. & Kingsford, R. T. The IUCN Global
- 1346 Ecosystem Typology 2.0: Descriptive Profiles for Biomes and Ecosystem Functional
- 1347 *Groups*. (IUCN, Gland, Switzerland, 2020).

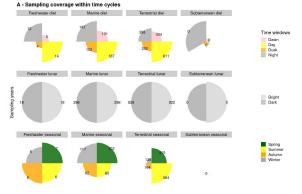
- 1348 105. GEBCO. Gridded bathymetry data (General Bathymetric Chart of the Oceans). GEBCO
- 1349 https://www.gebco.net/data\_and\_products/gridded\_bathymetry\_data/.




C - Spatial extent and coverage of sampling sites








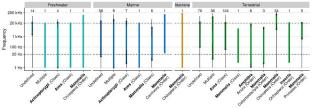






#### A - Sampling intensity across realms

#### B - Frequency range and target taxa in core realms (dataset level)



#### A - Case study soundscapes











**Riverine estuaries** 

Bathypelagic ocean waters

1.00

0.75

0.50


0.25

0.00












Soundscape component: anthropophony biophony geophony





Realms: • Freshwater • Freshwater-Marine • Marine • Subterranean • Terrestrial