

The tolerance of a keystone ecosystem engineer to extreme heat stress is hampered by microplastic leachates

Marine Uguen, Sylvie Gaudron, Katy Nicastro, Gerardo Zardi, Nicolas Spilmont, Solène Henry, Laurent Seuront

▶ To cite this version:

Marine Uguen, Sylvie Gaudron, Katy Nicastro, Gerardo Zardi, Nicolas Spilmont, et al.. The tolerance of a keystone ecosystem engineer to extreme heat stress is hampered by microplastic leachates. Biology Letters, 2024, 20 (3), pp.20230457. 10.1098/rsbl.2023.0457. hal-04804435

HAL Id: hal-04804435 https://hal.science/hal-04804435v1

Submitted on 26 Nov 2024

HAL is a multi-disciplinary open access archive for the deposit and dissemination of scientific research documents, whether they are published or not. The documents may come from teaching and research institutions in France or abroad, or from public or private research centers. L'archive ouverte pluridisciplinaire **HAL**, est destinée au dépôt et à la diffusion de documents scientifiques de niveau recherche, publiés ou non, émanant des établissements d'enseignement et de recherche français ou étrangers, des laboratoires publics ou privés.

The tolerance of a keystone ecosystem engineer to extreme heat

2

3

4

stress is hampered by microplastic leachates

Marine Uguen^{1,*}, Sylvie M Gaudron^{1,2}, Katy R Nicastro^{1,3,4}, Gerardo I Zardi^{3,5}, Nicolas Spilmont¹, Solène Henry¹, Laurent Seuront^{1,3,6}

- (1) Univ. Lille, CNRS, Univ. Littoral Côte d'Opale, IRD, UMR 8187, LOG, Laboratoire d'Océanologie et de Géosciences, Station marine de Wimereux, F-59000 Lille, France.
- (2) Sorbonne Université, UFR 927, F-75005 Paris, France.
- (3) Department of Zoology and Entomology, Rhodes University, Grahamstown, 6140 South Africa
- (4) CCMAR-Centro de Ciencias do Mar, CIMAR Laboratório Associado, Universidade do Algarve, Campus de Gambelas, Faro, 8005-139 Portugal
 - (5) Laboratoire de Biologie des Organismes et Ecosystèmes Aquatiques (BOREA), Université de Caen-Normandie, MNHN, SU, UA, CNRS, IRD, Esplanade de la paix, 14032 Caen Cedex, France
- (6) Department of Marine Resources and Energy, Tokyo University of Marine Science and Technology, 4-5-7 Konan, Minato-ku, Tokyo, 108-8477 Japan
- * Corresponding author: marine.uguen@univ-lille.fr

$\begin{array}{c} 11\\ 12\\ 13\\ 14\\ 15\\ 16\\ 17\\ 18\\ 19\\ 20\\ \end{array}$ **ORCID IDs**

- 21 MU: 0000-0001-5547-608X
- SMG: 0000-0001-6189-3824
- KRN: 0000-0002-7071-141X
- 22 23 24 25 GIZ: 0000-0001-8798-5794
- NS: 0000-0002-2380-1113 26
- SH: 0000-0002-6309-7159 27
- 28

LS:0000-0002-0051-5202

29 Abstract

30 Plastic pollution and ongoing climatic changes exert considerable pressure on coastal 31 ecosystems. Unravelling the combined effects of these two threats is essential to management 32 and conservation actions to reduce the overall environmental risks. We assessed the capacity of 33 a coastal ecosystem engineer, the blue mussel *Mytilus edulis*, to cope with various levels of 34 aerial heat stress (20, 25, 30 and 35°C) after an exposure to substances leached from beached 35 and virgin low-density polyethylene pellets. Our results revealed a significant interaction between temperature and plastic leachates on mussel survival rates. Specifically, microplastic 36 37 leachates had no effect on mussel survival at 20, 25 and 30°C. In turn, mussel survival rates 38 significantly decreased at 35°C, and this decrease was even more significant following an 39 exposure to leachates from beached pellets; these pellets had higher concentration of additives 40 compared to the virgin ones, potentially causing a bioenergetic imbalance. Our results stress 41 the importance of adopting integrated approaches combining the effects of multiple 42 environmental threats on key marine species to understand and mitigate their potential 43 synergistic effects on ecosystem dynamics and resilience in the face of the changing 44 environment.

45 Keywords

46 warm, global change, contaminant, emersion, keystone species

47

48 **1. Introduction**

49 Plastics and their associated chemicals have become a global concern from both scientific and 50 societal perspectives. The ever-increasing plastic production and poor waste management has 51 led to a permanent contamination of the biosphere by plastic items [1-3]. Coastal systems are 52 some of the most heavily plastic-polluted ecosystems [4,5]. Plastics may pose a serious threat 53 to organisms not only through physical damages [6,7], but also through the far less studied 54 consequences of their chemical content [8,9]. Plastic debris may noticeably act as vectors for 55 numerous chemical compounds that can be hazardous depending on the nature of the chemicals 56 and their concentrations [10,11], which can vary during plastic lifetime. Virgin plastics are 57 essentially composed of plastic polymers to which a range of additives are incorporated during 58 their manufacture in order to improve their performances [12], with e.g. phthalates making up 59 10 to 60% of the PVC weight [13]. Then, when released in the environment, a range of 60 environmental contaminants, potentially more toxic than additives (e.g. heavy metals, pesticides), may be adsorbed on plastic particle surface and accumulate [14,15], at 61 62 concentrations up to 6 orders of magnitude higher than in the environment [16] and then be 63 desorbed [8]. These sorption/desorption phenomena noticeably increases as particle size 64 decreases [17]. As such, plastics in general and microplastics in particular (*i.e.* particles smaller

than 5 mm) may act both as a sink and a source of contaminants, exposing organisms to complex
and potentially toxic cocktails of chemical compounds [8,9,18].

67 As climate change progresses, the effects of extreme weather conditions, including the increased frequency, intensity, and duration of heat stress, are expected to become more 68 69 pronounced [19-21]. In intertidal ecosystems, these events are particularly stressful, *e.g.* the 70 body temperature variation experienced by mussel specimens between emersion and immersion 71 can exceed 20°C (e.g. [22,23]), and can cause damages and mass mortality episodes, especially 72 in marine invertebrates such as mussels [22,24–26]. Noticeably, the temperature tolerance of 73 organisms is dependent on their health status, which can further be compromised by the 74 presence of contaminants in seawater [27–29]. Even though plastic pollution and heat stress de 75 *facto* frequently coincide, only a handful of studies have explored their combined repercussions. 76 These essentially include adverse effects on survival, physiological processes, and cellular 77 functions [30–33] though exceptions exist [34–36]. Despite the plethora of studies that assessed 78 the effects of microplastic leachates on various aspects of the biology and ecology of marine 79 organisms [8], to the best of our knowledge the combined impact of plastic leachates and heat 80 stress has not been addressed. Given the potentially high impact of these two stressors on 81 intertidal ecosystems, the objective of this study was to assess the impact of microplastic 82 leachates on the ability of a key intertidal ecosystem engineer [37], the blue mussel Mytilus 83 *edulis*, to survive to aerial heat stress. Leachate solutions were consistently prepared from low-84 density polyethylene pellets that were either virgin (*i.e.* raw commercially available pellets) or 85 found stranded on the beach, and aerial heat stress was simulated at 4 different temperatures 86 (*i.e.* 20, 25, 30 or 35°C). We hypothesised that plastic leachate exposure alters the mussel ability 87 to withstand an aerial heat stress event and that leachates from beached pellets will have a more 88 deleterious impact than virgin ones because they have the potential to accumulate additional 89 toxicants when dispersed in the environment.

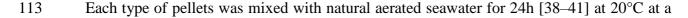
91 2. Material and Methods

92 a) Study organisms

A total of 720 specimens of the blue mussel *Mytilus edulis* (3 to 4 cm in shell length) were collected in September 2022 from the intertidal rocky shore at Pointe aux Oies (Wimereux, France; 50°47'08.3"N, 1°36'03.9"E) along the French coast of the eastern English Channel. Prior to the experiments, mussels were acclimated in the laboratory for 24 h in 85 L tanks filled with oxygen saturated natural seawater [38] representative of *in situ* conditions (T = 20°C; S = 33).

99 b) Microplastics and leachate solution preparation

100 Microplastic leachate solutions (MPL) were prepared from either (i) commercially available 101 (Materialix Ltd., London, United Kingdom) low-density spheroidal polyethylene pellets (with 102 typical longest and shortest axes respectively 4.14 ± 0.21 mm and 1.89 ± 0.10 mm in length; 103 V-MPL treatment) or (ii) cylindrical beached pellets (typically 4.04 ± 0.56 mm in width and 104 3.03 ± 0.82 mm in height; B-MPL treatment) collected from the high-tide mark sediment 105 surface of the nearby beach (Ambleteuse, France; 50°80'61.9"N 1°60'31.34"E). Beached pellets 106 were consistently identified as low-density polyethylene using Fourier transform infrared 107 (FTIR) analysis with an Aldrich FTIR database search set at 97.5% correlation setting. GC-108 HRMS analyses showed that virgin pellets were composed of 5 additives, including 4 109 plasticisers and 1 antioxidant. In contrast, beached pellets contained 7 additives, 4 plasticisers 110 and 3 antioxidants and in a quantity typically 2 to 4-fold higher than in virgin pellets. For more 111 details about the polymer and chemical content identification and the method used, see 112 Supplementary Material, S1.



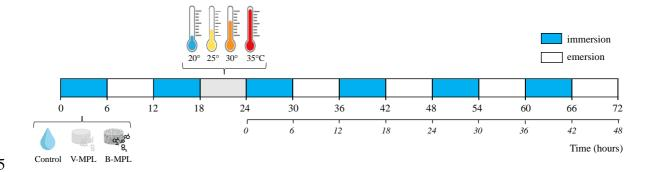
114 concentration of 10 g of pellets per litre (*ca.* 400 pellets per litre, or equivalently 20 mL of 115 pellets per litre; [39]). After 24 h, the experiment was performed using the solution alone (*i.e.* 116 without any pellets). A control solution (Control) was prepared by incubating aerated seawater 117 for 24 h at 20°C. Consistent oxygen saturation and seawater renewal were ensured for each 118 treatment during every immersion cycle.

119 c) Experimental design

120 The experiment was designed to mimic the temperature experienced by M. edulis during a 121 typical tidal cycle at the sampling site (*i.e.* 6 h immersion/emersion with a sea surface and air 122 temperature of 20°C; see SOMLIT 2022 data for Wimereux in September; 123 https://www.somlit.fr/visualisation-des-donnees/), with a one-off emersion heat stress event 124 representative of observed air temperature at the study site during the summer 2022 (25, 30 and 125 35°C; air temperature record = 39.6°C [42]). A previous study conducted at our study site, using 126 robomussels, revealed that mussel body temperatures occasionally exceeded 35°C, reaching a 127 maximum recorded temperature of 41.7°C, while the seawater temperature remained around 128 15°C, resulting in a delta temperature of over 20°C [22].

Specifically, the 72-hour experiment consisted of 6 successive immersion-emersion cycles that were conducted (i) under naturally occurring seawater and air temperatures at our study site in September (*i.e.* 20°C) as a control, and (ii) under a 6-hour aerial heat stress event of 25, 30 or 35°C after one immersion-emersion-immersion cycle at 20°C and followed by 4 immersion-emersion recovery events at 20°C (Fig. 1).

134



135

Figure 1: Schematic diagram of the immersion-emersion experiments. Mussels were immerged (blue rectangles) during 6 hours in Control, Virgin microplastic leachate (V-MPL) or Beached microplastic leachate (B-MPL) solutions and emerged (white rectangles) during 6 hours consistently at an aerial temperature of 20°C (control temperature) except during the second emersion (grey rectangle) where the mussels were exposed to a low (25°C), moderate (30°C) or high (35°C) aerial heat stress event. The numbers indicate the time in hours after the beginning of the microplastic leachate stress (normal font) or after the thermal stress (italic font).

143 For each experimental treatment (Temperature \times Solution), 20 mussels were used in triplicates (*i.e.* N = 60 mussels for each of the 12 experimental trials). During the immersion 144 phase, the mussels were incubated in a 1.5 L glass jar containing 1 L of Control, V-MPL, or B-145 MPL solutions. Immersions lasted for 6 hours at a temperature of 20 °C (Fig. 1). The emersion 146 consisted in placing the mussels on natural seawater saturated paper towels in sealed 1.5 L glass 147 148 jars to maintain around 95% relative humidity to avoid desiccation or evaporation [22]. For the 149 aerial heat stress, the jars were placed in incubators (MIR-154, Panasonic, Japan; temperature 150 resolution ± 0.3 °C) heated either at 20, 25, 30 or 35°C for 6 h (Fig. 1). Relative humidity and 151 air temperature experienced by mussels inside the jars were monitored using Hygro Buttons 23 (Proges-Plus, resolution 0.5°C and 1%) at 5 min interval (Supplementary Materials, S2). 152

153

154 d) Endpoint and Statistical analyses

155 After each immersion and emersion, the status of each mussel was visually checked. Opened 156 mussels that did not respond to foot probing, *i.e.* no valve closure, were discarded and recorded 157 as dead [22,43–45].

To study the effects of the factors 'Temperature', 'Solution' and their interaction 'Temperature × Solution', data were analysed using a 2-way ANOVA with Solution (Control, V-MPL, B-MPL) and Temperature (20°C, 25°C, 30°C, 35°C) as fixed factors and percentage of survived mussels at the end of the experiment as the dependent factor. Significant effects were examined using Tukey-HSD post-hoc test. The data met the assumption required for the ANOVAs; homogeneity of variances and dispersion of the residuals were checked using the package 'DHARMa' (see Supplementary Materials, S3; [46]).

165 Lethal times at 50% of mortality (LT50; in hours) and their lower and upper fiducial confidence limits (CL) for each solutions at 35°C — the only temperature where a significant 166 167 mortality was recorded — were estimated using a binomial generalised linear model with a 168 probit link function using the package 'ecotox' [47–50]. The data met the assumption required 169 for the generalised linear model; homogeneity of variances and dispersion of the residuals were 170 checked using the package 'DHARMa' (see Supplementary Materials, S4; [46]). To determine 171 the existence of differences between the LT50 at 35°C of each treatment, a ratio test was used 172 [49]. Exact *p* values are given in Supplementary Materials S5, S6 and S8. All statistical analyses 173 were performed using the R Core Team software (2022).

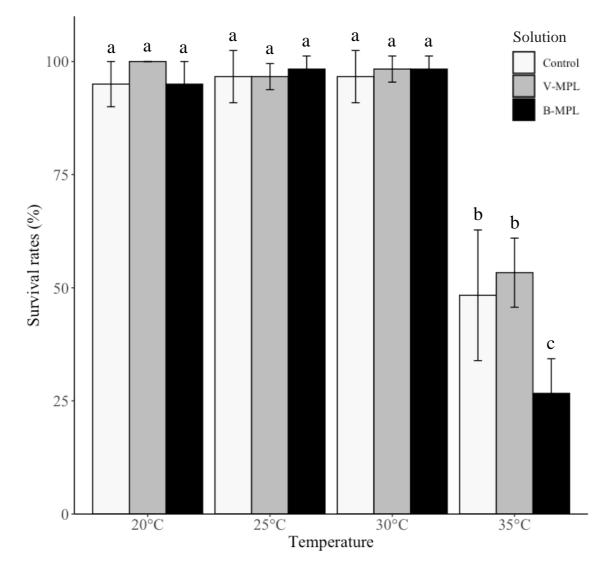
174

175 **3. Results**

176 a) Survival rates

Survival rates (mean \pm SD) significantly decreased only after an aerial heat stress exposure at 35°C for all solutions, *i.e.* Control (48.3 \pm 14.4%), V-MPL (53.3 \pm 7.6%) and B-MPL (26.7 \pm 7.6%); Temperature × Solution, p < 0.01; Tukey test: p < 0.001; S5, S6; Fig. 2). Specifically, at 35°C, significantly more mussels —5 on average— died when exposed to B-MPL compared to those exposed to V-MPL and Control seawater (Temperature × Solution, p < 0.01; S6, Tukey

182test: p < 0.01 and p < 0.05, respectively; Fig. 2). No significant differences in mussel mortality183were found between V-MPL and Control seawater treatments at any of the aerial heat stress184temperature tested (Temperature × Solution, p < 0.01; S6; Tukey's test: p > 0.05; Fig. 2).





187Figure 2: Survival rates (%; mean \pm Standard Deviation) of *Mytilus edulis* at the end of the 72 h experiment after188an exposure to control seawater (light grey), virgin (grey) and beached (black) microplastic leachate solutions189combined with an aerial heat stress event at different temperatures. Letters depict significant differences among190Temperature × Solution treatments (p < 0.05; Two-way ANOVA, Tukey post-hoc comparison). For details about191the exact *p-values*, please refer to the Supplementary Materials S5, S6.

- 192
- 193

194 b) Lethal time after a 35°C aerial heat stress

When exposed to a 35°C aerial heat stress, the LT50 (CL) of mussels exposed to control seawater, *i.e.* 69.5 h (64.4 – 78.0 h), was not significantly different from the LT50 recorded following exposure to V-MPL, *i.e.* 71.1 h (67.3 – 77.0 h; ratio test: p > 0.05, S7, S8). In contrast, mussels exposed to B-MPL were less resistant to a 35°C aerial heat stress, as LT50 was reached in significantly less time, *i.e.* 59.4 h (57.2 – 62.0 h), than the other two treatments (ratio test: p< 0.001, S7, S8).

4. Discussion

202 We provide the first evidence of the combined effect of temperature and plastic leachates on 203 the survival rate of the keystone ecosystem engineer, *Mytilus edulis*. At temperatures ranging 204 from 20 to 30°C, the presence of leachates, either from virgin or beached microplastics, did not 205 affect the mortality rates of *M. edulis*. In sharp contrast, under conditions of high thermal stress 206 (35°C), and in agreement with previous studies [22,51], there was a significant decline in 207 survival rates for all treatments, especially when mussels were exposed to leachates from 208 beached microplastics. These results raise concern, given that thermal events with mussel body 209 temperature reaching more than 35°C during summer emersion at the study site occurred *ca*. 210 11 times over their 84-day time series [22], a scenario expected to intensify under future climate 211 projections [20]. Sub-lethal synergistic effect of temperature and contaminant, e.g. [52–56], 212 including plastics, e.g. [31,57-59], have previously been documented in mussels under 213 conditions of immersion. This present work, however, provides the first evidence of an 214 enhanced thermal mortality through an exposure to microplastic leachates.

The adverse synergistic effect observed here is likely due to a bioenergetic imbalance, *i.e.* the energy costs exceed the available energy supply. Leachates originating from various plastics such as car tire rubber, polypropylene, polyethylene terephthalate, polystyrene, polyvinyl chloride, and noticeably even bioplastics are capable of harming mussel cells by interfering with processes like lysosomal function, neurotransmission, oxidative stress and antioxidant defences; see [60,61] for details on leachates composition. Under low and moderate thermal stress conditions, the detoxification and repair cost may be low enough to supply basal maintenance [29,62]. In turn, at high temperatures, the mussel heat shock response cost and cell damages caused by aerial heat stress [63] are added to those of plastic leachates. In this context, our results suggest that the processes used to counteract the cellular damage caused by these combined stressors may become too costly and create a bioenergetic deficit, leading to high mortality [29,62].

227 Noticeably, M. edulis survival rates following a 35°C aerial heat stress varied depending on 228 the pellet's history, with beached microplastic leachates (from pellets collected in the 229 environment and used at a locally realistic concentration [64]) being significantly more harmful 230 than virgin microplastic leachates (from commercially available pellets). The more severe 231 effect of B-MPL compared to V-MPL has previously been shown in Perna perna mussel 232 embryo [41] and also in a wide range of other species, e.g. in sea urchins (Paracentrotus lividus 233 [65,66]), jellyfish [65], gastropods [64] and even in dune plants [67], although exceptions exist 234 such as in zebrafish [65], copepods and another sea urchin (Lytechinus variegatus [68,69]).

235 The strongest effect observed for beached microplastic leachates compared to virgin ones 236 after the high aerial heat stress is likely related to the pellet chemical content. Indeed, virgin 237 pellets contained less additives, which were 2- to 4-fold less concentrated than in beached ones. 238 The additives characterised were mainly phthalate plasticisers (*i.e.* Dimethyl phthalate, DMP; Diethyl phthalate, DEP; Di-n-butyl phthalate, DBP and Diisobutyl phthalate, DIBP) and 239 240 Bisphenol S antioxidant, which are known to have various detrimental effects on marine 241 invertebrates, for reviews see [70–72]. In addition, due to their permanence in the natural 242 environment, beached pellets are also likely to be loaded with a harmful cocktail of 243 environmental contaminants such as Persistent Organic Pollutants and heavy metals [73,74]. 244 This is in sharp contrast with virgin pellets which are essentially composed of functional

additives (*e.g.* flame retardants, plasticisers, colorants [75]). Although mussel survival rates
were noticeably not affected at low temperatures when combined with either type of plastic
leachates, this does not rule out the existence of sublethal effects such as behaviour, growth and
reproduction which are likely to have longer term detrimental effects on the biology, ecology
and ultimately survival [62]. The resolution of these specific issues lies beyond the scope of the
present work, but warrants the need for further studies.

251

252 **5. Conclusion**

253 Thermal stress and plastic pollution are prominent challenges in the Anthropocene. In the 254 context of the anticipated rise in frequency, severity, and duration of extreme heat events [20], 255 coupled with the growing production of plastic and the subsequent accumulation of plastic 256 waste in the environment [76], our results raise concerns and highlight the critical need for 257 multi-stress studies to fully comprehend the impacts of these stressors on organisms. In turn, 258 increase in temperature has been shown to enhance the leaching of plastic associated chemical 259 compounds [77–79], and hence their potential toxicity, highlighting the need for further studies 260 to understand the fate of plastic-associated chemicals in warming ecosystems. Considering the 261 engineering role of the species used in this study, the combined impact of environmentally 262 realistic temperature [22], as well as the type and concentration of plastic pellet [64], could 263 pose a significant threat not only to the species itself but also to the overall ecosystem that relies 264 on these species for sustenance.

265

266

268 Under French regulations, the present work did not require ethical approval from a human269 subject or animal welfare committee.

²⁶⁷ Ethics

271 Data accessibility

272 The data and scripts that support the findings of this study are available from the Dryad Digital

- 273 Repository: <u>https://doi.org/10.5061/dryad.gtht76hst</u>.
- 274 Supplementary material is available online.
- 275

276 **Declaration of competing interest**

The authors declare that they have no known competing financial interests or personal relationships that could have appeared to influence the work reported in this paper.

279

280 Author contributions

281 Marine Uguen: Conceptualisation, Methodology, Investigation, Data curation, Formal 282 Analysis, Writing - Original Draft, Editing. Sylvie M Gaudron: Supervision, Resources, 283 Methodology, Investigation, Writing - Review & Editing. Katy R Nicastro: Supervision, 284 Methodology, Investigation, Writing - Review & Editing. Gerardo I Zardi: Methodology, Investigation, Writing - Review & Editing. Nicolas Spilmont: Methodology, Investigation, 285 Writing - Review & Editing. Solène Henry: Investigation, Writing - Review & Editing. 286 287 Laurent Seuront: Supervision, Resources, Methodology, Investigation, Writing - Review & 288 Editing, Funding acquisition.

289

290 Acknowledgements

The authors are grateful to Sébastien Lefebvre for his assistance in statistics and to Kévin
Robache for his graphic design assistance. This study was supported by the EMIMA technical
platform of the University of Lille.

294

295 Funding

296

297 de-France. S. Henry is funded by a PhD fellowship from the University of Lille and the ANR 298 Project ECUME. This research was also financially supported by a grant (ANR-22-CE06-0029 299 ECUME) overseen by the French National Research Agency (ANR), both the European 300 Maritime and Fisheries Fund (FEAMP) and France Filière Pêche through the research project 301 SOLACE ("Resilience of the mussel *Mytilus edulis* to anthropogenic and climatic stressors"), 302 by the Fundação para a Ciência e a Tecnologia (FCT - MEC, Portugal, grant number: 303 UID/Multi/04326/2021 and EXPL/BIA-BMA/0682/2021) and by a Pierre Hubert Curien 304 PESSOA grant 2022-2023. This work has been partially financially supported by the European 305 Union (ERDF), the French Government, the Région Hauts-de-France and IFREMER, in the 306 framework of the project CPER IDEAL 2021-2027. Gerardo I. Zardi is a laureate of the 307 WINNING Normandy Program supported by the Normandy Region. This project has received 308 funding from the European Union's Horizon 2020 research and innovation program under the 309 Marie Skłodowska-Curie grant agreement No 101034329.

M. Uguen is funded by a PhD fellowship from the University of Lille and the Region-Hauts-

310

311 **References**

- 312 1. Barnes DKA, Galgani F, Thompson RC, Barlaz M. 2009 Accumulation and
- fragmentation of plastic debris in global environments. *Philos. Trans. R. Soc. B Biol. Sci.* 364,
 1985–1998. (doi:10.1098/rstb.2008.0205)
- 315 2. Geyer R, Jambeck JR, Law KL. 2017 Production, use, and fate of all plastics ever
 316 made. *Sci. Adv.* **3**, e1700782. (doi:10.1126/sciadv.1700782)
- 317 3. Patil SM, Rane NR, Bankole PO, Krishnaiah P, Ahn Y, Park Y-K, Yadav KK, Amin 318 MA, Jeon B-H. 2022 An assessment of micro-and nanoplastics in the biosphere: A review of 319 detection, monitoring, and remediation technology. *Chem. Eng. J.* **430**, 132913.
- 4. Serra-Gonçalves C, Lavers JL, Bond AL. 2019 Global Review of Beach Debris
 Monitoring and Future Recommendations. *Environ. Sci. Technol.* 53, 12158–12167.
- 322 (doi:10.1021/acs.est.9b01424)
- Wu P, Zhang H, Singh N, Tang Y, Cai Z. 2022 Intertidal zone effects on Occurrence,
 fate and potential risks of microplastics with perspectives under COVID-19 pandemic. *Chem. Eng. J.* 429, 132351. (doi:10.1016/j.cej.2021.132351)
- 326 6. Derraik JGB. 2002 The pollution of the marine environment by plastic debris: a 327 review. *Mar. Pollut. Bull.* **44**, 842–852. (doi:10.1016/S0025-326X(02)00220-5)

330 8. Delaeter C, Spilmont N, Bouchet VMP, Seuront L. 2022 Plastic leachates: Bridging 331 the gap between a conspicuous pollution and its pernicious effects on marine life. Sci. Total Environ. 826, 154091. (doi:10.1016/j.scitotenv.2022.154091) 332 333 Seuront L, Zardi GI, Uguen M, Bouchet VMP, Delaeter C, Henry S, Spilmont N, 9. 334 Nicastro KR. 2022 A whale of a plastic tale: A plea for interdisciplinary studies to tackle 335 micro- and nanoplastic pollution in the marine realm. Sci. Total Environ. 846, 157187. 336 (doi:10.1016/j.scitotenv.2022.157187) 337 Koelmans AA, Bakir A, Burton GA, Janssen CR. 2016 Microplastic as a Vector for 10. 338 Chemicals in the Aquatic Environment: Critical Review and Model-Supported 339 Reinterpretation of Empirical Studies. Environ. Sci. Technol. 50, 3315–3326. 340 (doi:10.1021/acs.est.5b06069) 341 Diepens NJ, Koelmans AA. 2018 Accumulation of Plastic Debris and Associated 11. 342 Contaminants in Aquatic Food Webs. Environ. Sci. Technol. 52, 8510-8520. 343 (doi:10.1021/acs.est.8b02515) 12. 344 Thompson RC, Moore CJ, vom Saal FS, Swan SH. 2009 Plastics, the environment and 345 human health: current consensus and future trends. Philos. Trans. R. Soc. B Biol. Sci. 364, 346 2153-2166. (doi:10.1098/rstb.2009.0053) 347 Net S, Sempéré R, Delmont A, Paluselli A, Ouddane B. 2015 Occurrence, Fate, 13. 348 Behavior and Ecotoxicological State of Phthalates in Different Environmental Matrices. 349 Environ. Sci. Technol. 49, 4019–4035. (doi:10.1021/es505233b) 350 Rochman CM. 2015 The complex mixture, fate and toxicity of chemicals associated 14. 351 with plastic debris in the marine environment. See https://lillocat.univ-lille.fr. 352 15. Thevenon F, Carroll C, Sousa J, editors. 2015 Plastic debris in the ocean: the 353 characterization of marine plastics and their environmental impacts, situation analysis 354 *report*. International Union for Conservation of Nature. (doi:10.2305/IUCN.CH.2014.03.en) 355 16. Mato Y, Isobe T, Takada H, Kanehiro H, Ohtake C, Kaminuma T. 2001 Plastic Resin Pellets as a Transport Medium for Toxic Chemicals in the Marine Environment. Environ. Sci. 356

Gall SC, Thompson RC. 2015 The impact of debris on marine life. Mar. Pollut. Bull.

357 *Technol.* **35**, 318–324. (doi:10.1021/es0010498)

92, 170–179. (doi:10.1016/j.marpolbul.2014.12.041)

328

329

7.

- 358 17. Mattsson K, Hansson L-A, Cedervall T. 2015 Nano-plastics in the aquatic
- 359 environment. *Environ. Sci. Process. Impacts* **17**, 1712–1721. (doi:10.1039/C5EM00227C)
- 360 18. Lynch JM, Knauer K, Shaw KR. 2022 Plastic Additives in the Ocean. In Plastics and
- 361 *the Ocean*, pp. 43–76. John Wiley & Sons, Ltd. (doi:10.1002/9781119768432.ch2)
- 362 19. Della-Marta PM, Haylock MR, Luterbacher J, Wanner H. 2007 Doubled length of
- western European summer heat waves since 1880. J. Geophys. Res. Atmospheres 112.
 (doi:10.1029/2007JD008510)
- 365 20. IPCC. 2022 IPCC, 2022: Climate Change 2022: Impacts, Adaptation, and
- 366 Vulnerability. Contribution of Working Group II to the Sixth Assessment Report of the
- 367 Intergovernmental Panel on Climate Change [H.-O. Pörtner, D.C. Roberts, M. Tignor, E.S.
- Poloczanska, K. Mintenbeck, A. Alegría, M. Craig, S. Langsdorf, S. Löschke, V. Möller, A.
 Okem, B. Rama (eds.)]. Cambridge University Press. In Press.
- Sun Q, Miao C, Hanel M, Borthwick AGL, Duan Q, Ji D, Li H. 2019 Global heat
 stress on health, wildfires, and agricultural crops under different levels of climate warming. *Environ. Int.* 128, 125–136. (doi:10.1016/j.envint.2019.04.025)
- 373 22. Seuront L, Nicastro KR, Zardi GI, Goberville E. 2019 Decreased thermal tolerance
- 374 under recurrent heat stress conditions explains summer mass mortality of the blue mussel
- 375 Mytilus edulis. *Sci. Rep.* **9**, 17498. (doi:10.1038/s41598-019-53580-w)
- 376 23. Tsuchiya M. 1983 Mass mortality in a population of the mussel Mytilus edulis L.
- 377 Caused by high temperature on rocky shores. J. Exp. Mar. Biol. Ecol. 66, 101–111.

- 378 (doi:10.1016/0022-0981(83)90032-1)
- 379 24. Galil BS, Mienis HK, Mendelson M, Gayer K, Goren M. 2022 Here today, gone
 380 tomorrow-the Levantine population of the Brown mussel Perna perna obliterated by
- 381 unprecedented heatwave. *Aquat. Invasions* **17**.

Raymond WW *et al.* 2022 Assessment of the impacts of an unprecedented heatwave
on intertidal shellfish of the Salish Sea. *Ecology* 103.

384 26. Zippay ML, Helmuth B. 2012 Effects of temperature change on mussel, Mytilus.

385 Integr. Zool. 7, 312–327. (doi:10.1111/j.1749-4877.2012.00310.x)

- 386 27. Lavergne E, Pedron N, Calves I, Claireaux G, Mazurais D, Zambonino-Infante J, Le
- 387 Bayon N, Cahu C, Laroche J. 2015 Does the chronic chemical contamination of a European
- 388 flounder population decrease its thermal tolerance? *Mar. Pollut. Bull.* **95**, 658–664.
- 389 (doi:10.1016/j.marpolbul.2015.01.006)
- 39028.Patra RW, Chapman JC, Lim RP, Gehrke PC. 2007 The effects of three organic
- chemicals on the upper thermal tolerances of four freshwater fishes. *Environ. Toxicol. Chem.*26, 1454–1459. (doi:10.1897/06-156R1.1)
- 393 29. Sokolova IM, Lannig G. 2008 Interactive effects of metal pollution and temperature 394 on metabolism in aquatic ectotherms: implications of global climate change. *Clim. Res.* **37**,
- 395 181–201. (doi:10.3354/cr00764)
- 396 30. Fonte E, Ferreira P, Guilhermino L. 2016 Temperature rise and microplastics interact
 397 with the toxicity of the antibiotic cefalexin to juveniles of the common goby (Pomatoschistus)
- microps): Post-exposure predatory behaviour, acetylcholinesterase activity and lipid
 peroxidation. *Aquat. Toxicol.* 180, 173–185. (doi:10.1016/j.aquatox.2016.09.015)
- 400 31. Gomez A, Gonzales S, Francia-Quiroz J-C. 2021 Effect of temperature and
- 400 31. Gomez A, Gonzales S, Francia-Quiroz J-C. 2021 Effect of temperature and
 401 microplastic concentration on the filtration rate of the mussel Semimytilus algosus (Myiloida:
 402 Microplastic Concentration on the filtration rate of the mussel Semimytilus algosus (Myiloida:
- 402 Mytilidae). *Rev. Biol. Trop.* **69**, 1242–1251. (doi:10.15517/rbt.v69i4.45426)
- 403 32. Kratina P, Watts TJ, Green DS, Kordas RL, O'Gorman EJ. 2019 Interactive effects of
 404 warming and microplastics on metabolism but not feeding rates of a key freshwater
 405 detritivore. *Environ. Pollut.* 255, 113259. (doi:10.1016/j.envpol.2019.113259)
- 406 33. Wen B, Zhang N, Jin S-R, Chen Z-Z, Gao J-Z, Liu Y, Liu H-P, Xu Z. 2018
- 407 Microplastics have a more profound impact than elevated temperatures on the predatory

408 performance, digestion and energy metabolism of an Amazonian cichlid. *Aquat. Toxicol.* 195,
409 67–76. (doi:10.1016/j.aquatox.2017.12.010)

- 410 34. Ferreira P, Fonte E, Soares ME, Carvalho F, Guilhermino L. 2016 Effects of multi-
- 411 stressors on juveniles of the marine fish Pomatoschistus microps: Gold nanoparticles,
- 412 microplastics and temperature. *Aquat. Toxicol.* **170**, 89–103.
- 413 (doi:10.1016/j.aquatox.2015.11.011)
- 414 35. Hoffschröer N, Grassl N, Steinmetz A, Sziegoleit L, Koch M, Zeis B. 2021
- 415 Microplastic burden in Daphnia is aggravated by elevated temperatures. *Zoology* **144**,
- 416 125881. (doi:10.1016/j.zool.2020.125881)
- 417 36. Plafcan MM, Stallings CD. 2022 Microplastics do not affect bleaching of Acropora
- 418 cervicornis at ambient or elevated temperatures. *PeerJ* **10**, e13578. (doi:10.7717/peerj.13578)
- 419 37. Buschbaum C, Dittmann S, Hong J-S, Hwang I-S, Strasser M, Thiel M, Valdivia N,
- 420 Yoon S-P, Reise K. 2009 Mytilid mussels: global habitat engineers in coastal sediments.
- 421 *Helgol. Mar. Res.* **63**, 47–58. (doi:10.1007/s10152-008-0139-2)
- 422 38. Uguen M, Nicastro KR, Zardi GI, Gaudron SM, Spilmont N, Akoueson F, Duflos G,
- 423 Seuront L. 2022 Microplastic leachates disrupt the chemotactic and chemokinetic behaviours
- 424 of an ecosystem engineer (Mytilus edulis). *Chemosphere* **306**, 135425.
- 425 (doi:10.1016/j.chemosphere.2022.135425)
- 426 39. Uguen M, Gaudron SM, Nicastro KR, Zardi GI, Spilmont N, Seuront L. 2023 Size-
- 427 dependent response of the mussel collective behaviour to plastic leachates and predator cues.

- 428 *Sci. Total Environ.* **888**, 164037. (doi:10.1016/j.scitotenv.2023.164037)
- 429 40. Seuront L, Nicastro KR, McQuaid CD, Zardi GI. 2021 Microplastic leachates induce
- 430 species-specific trait strengthening in intertidal mussels. *Ecol. Appl.* **31**, e02222.
- 431 (doi:10.1002/eap.2222)
- 432 41. Gandara e Silva PP, Nobre CR, Resaffe P, Pereira CDS, Gusmão F. 2016 Leachate
- 433 from microplastics impairs larval development in brown mussels. *Water Res.* **106**, 364–370.
- 434 (doi:10.1016/j.watres.2016.10.016)
- 435 42. Sorel M, Mittelberger S, Kreitz M. 2022 Un été 2022 extrêmement chaud. *La*
- 436 *Météorologie* **2022**, 99–106.
- 437 43. Martin MD, Mackie GL, Baker MA. 1993 Acute toxicity tests and pulsed-dose
- delayed mortality at 12 and 22°C in the zebra mussel (Dreissena polymorpha). *Arch. Environ. Contam. Toxicol.* 24, 389–398. (doi:10.1007/BF01128739)
- 440 44. Waller DL, Rach JJ, Cope WG, Miller GA. 1995 Effects of Handling and Aerial
- 441 Exposure on the Survival of Unionid Mussels. J. Freshw. Ecol. 10, 199–207.
- 442 (doi:10.1080/02705060.1995.9663439)
- 443 45. Wildridge PJ, Werner RG, Doherty FG, Neuhauser EF. 1998 Acute Toxicity of
- 444 Potassium to the Adult Zebra Mussel Dreissena polymorpha. *Arch. Environ. Contam. Toxicol.*445 **34**, 265–270. (doi:10.1007/s002449900316)
- 446 46. Hartig F. 2022 DHARMa: residual diagnostics for hierarchical (multi-level / mixed)
 447 regression models. R package version 0.4.6.
- 448 47. Finney DJ. 1971 Probit Analysis. Cambridge, England.
- 449 48. Robertson JL, Savin NE, Russell RM, Preisler HK. 2007 Bioassays with arthropods.
- 450 49. Wheeler MW, Park RM, Bailer AJ. 2006 Comparing median lethal concentration
- values using confidence interval overlap or ratio tests. *Environ. Toxicol. Chem.* 25, 1441–
 1444. (doi:10.1897/05-320R.1)
- 453 50. Hlina BL. 2021 Package 'ecotox'. Analysis of Ecotoxicology.
- 454 51. Jones SJ, Mieszkowska N, Wethey DS. 2009 Linking Thermal Tolerances and
- 455 Biogeography: Mytilus edulis (L.) at its Southern Limit on the East Coast of the United
- 456 States. *Biol. Bull.* **217**, 73–85. (doi:10.1086/BBLv217n1p73)
- 457 52. Andrade M, Soares AMVM, Solé M, Pereira E, Freitas R. 2022 Do climate change 458 related factors modify the response of Mytilus galloprovincialis to lanthanum? The case of
- 459 temperature rise. *Chemosphere* **307**, 135577. (doi:10.1016/j.chemosphere.2022.135577)
- 460 53. Bordalo D, Cuccaro A, Meucci V, De Marchi L, Soares AMVM, Pretti C, Freitas R.
- 461 2023 Will warmer summers increase the impact of UV filters on marine bivalves? *Sci. Total*
- 462 *Environ.* **872**, 162108. (doi:10.1016/j.scitotenv.2023.162108)
- 463 54. Leite C et al. 2020 Toxic impacts of rutile titanium dioxide in Mytilus
- 464 galloprovincialis exposed to warming conditions. *Chemosphere* **252**, 126563.
- 465 (doi:10.1016/j.chemosphere.2020.126563)
- 466 55. Lopes J, Coppola F, Soares AMVM, Meucci V, Pretti C, Polese G, Freitas R. 2022
 467 How temperature rise will influence the toxic impacts of 17 α-ethinylestradiol in Mytilus
- 468 galloprovincialis? *Environ. Res.* **204**, 112279. (doi:10.1016/j.envres.2021.112279)
- 469 56. Moleiro P, Morais T, Leite C, Coppola F, Henriques B, Pinto J, Soares AMVM,
- 470 Pereira E, Freitas R. 2022 The effect of ocean warming on accumulation and cellular
- 471 responsiveness to cobalt in Mytilus galloprovincialis. *Mar. Pollut. Bull.* **182**, 113944.
- 472 (doi:10.1016/j.marpolbul.2022.113944)
- 473 57. Lenz M. 2016 GAME XIV: Auswirkungen von Wärmestress und Mikroplastik auf474 marine Muscheln.
- 475 58. Pittura L *et al.* 2022 Cellular disturbance and thermal stress response in mussels
 476 exposed to synthetic and natural microfibers. *Front. Mar. Sci.* 9.
- 477 59. Weber A, Jeckel N, Wagner M. 2020 Combined effects of polystyrene microplastics

- 478 and thermal stress on the freshwater mussel Dreissena polymorpha. *Sci. Total Environ.* **718**, 127252 (1): 10.1016/j. iv. 2020.127252)
- 479 137253. (doi:10.1016/j.scitotenv.2020.137253)
- 480 60. Capolupo M, Gunaalan K, Booth AM, Sørensen L, Valbonesi P, Fabbri E. 2021 The 481 sub-lethal impact of plastic and tire rubber leachates on the Mediterranean mussel Mytilus
- 482 galloprovincialis. *Environ. Pollut.* **283**, 117081. (doi:10.1016/j.envpol.2021.117081)
- 483 61. Capolupo M, Rafiq A, Coralli I, Alessandro T, Valbonesi P, Fabbri D, Fabbri E. 2023
- 484 Bioplastic leachates characterization and impacts on early larval stages and adult mussel
- 485 cellular, biochemical and physiological responses. *Environ. Pollut.* **319**, 120951.
- 486 (doi:10.1016/j.envpol.2022.120951)
- 487 62. Sokolova IM. 2013 Energy-Limited Tolerance to Stress as a Conceptual Framework to
- 488 Integrate the Effects of Multiple Stressors. *Integr. Comp. Biol.* **53**, 597–608.
- 489 (doi:10.1093/icb/ict028)
- 490 63. Nicastro KR, Pearson GA, Ramos X, Pearson V, McQuaid CD, Zardi GI. 2023
- 491 Transcriptome wide analyses reveal intraspecific diversity in thermal stress responses of a
- 492 dominant habitat-forming species. *Sci. Rep.* **13**, 5645. (doi:10.1038/s41598-023-32654-w)
- 493 64. Seuront L. 2018 Microplastic leachates impair behavioural vigilance and predator
- 494 avoidance in a temperate intertidal gastropod. *Biol. Lett.* **14**, 20180453.
- 495 (doi:10.1098/rsbl.2018.0453)
- 496 65. Cormier B et al. 2021 Chemicals sorbed to environmental microplastics are toxic to
- 497 early life stages of aquatic organisms. *Ecotoxicol. Environ. Saf.* **208**, 111665.
- 498 (doi:10.1016/j.ecoenv.2020.111665)
- 499 66. Rendell-Bhatti F, Paganos P, Pouch A, Mitchell C, D'Aniello S, Godley BJ, Pazdro K,
 500 Arnone MI, Jimenez-Guri E. 2021 Developmental toxicity of plastic leachates on the sea
- 501 urchin Paracentrotus lividus. *Environ. Pollut.* **269**, 115744.
- 502 (doi:10.1016/j.envpol.2020.115744)
- 503 67. Menicagli V, Balestri E, Biale G, Corti A, La Nasa J, Modugno F, Castelvetro V,
- 504 Lardicci C. 2022 Leached degradation products from beached microplastics: A potential
- 505 threat to coastal dune plants. *Chemosphere* **303**, 135287.
- 506 (doi:10.1016/j.chemosphere.2022.135287)
- 507 68. Nobre CR, Santana MFM, Maluf A, Cortez FS, Cesar A, Pereira CDS, Turra A. 2015
 508 Assessment of microplastic toxicity to embryonic development of the sea urchin Lytechinus
- 509 variegatus (Echinodermata: Echinoidea). Mar. Pollut. Bull. 92, 99–104.
- 510 (doi:10.1016/j.marpolbul.2014.12.050)
- 511 69. Nobre CR, Moreno BBMB, Alves AV, Abessa DM de S, Cesar A, Choueri RB,
- 512 Choueri PKG, Pereira CDS. 2022 Can leachates of environmentally relevant concentrations
- 513 of microplastics in marine sediments affect the reproduction of an epibenthic copepod?
- 514 *Ecotoxicol. Environ. Contam.* **17**, 106–113. (doi:10.5132/eec.2022.01.10)
- 515 70. Burgos-Aceves MA, Abo-Al-Ela HG, Faggio C. 2021 Impact of phthalates and
- 516 bisphenols plasticizers on haemocyte immune function of aquatic invertebrates: A review on
- 517 physiological, biochemical, and genomic aspects. J. Hazard. Mater. 419, 126426.
- 518 (doi:10.1016/j.jhazmat.2021.126426)
- 519 71. Liu J, Zhang L, Lu G, Jiang R, Yan Z, Li Y. 2021 Occurrence, toxicity and ecological
- risk of Bisphenol A analogues in aquatic environment A review. *Ecotoxicol. Environ. Saf.* **208**, 111481. (doi:10.1016/j.ecoenv.2020.111481)
- 522 72. Oehlmann J et al. 2009 A critical analysis of the biological impacts of plasticizers on
- 523 wildlife. *Philos. Trans. R. Soc. B Biol. Sci.* **364**, 2047–2062. (doi:10.1098/rstb.2008.0242)
- 524 73. Khalid A, Zalouk-Vergnoux A, Benali S, Mincheva R, Raquez J-M, Bertrand S,
- 525 Poirier L. 2021 Are bio-based and biodegradable microplastics impacting for blue mussel
- 526 (Mytilus edulis). Mar. Pollut. Bull. 167, 112295. (doi:10.1016/j.marpolbul.2021.112295)
- 527 74. Rodrigues JP, Duarte AC, Santos-Echeandía J, Rocha-Santos T. 2019 Significance of

- interactions between microplastics and POPs in the marine environment: A critical overview.
 TrAC Trends Anal. Chem. 111, 252–260. (doi:10.1016/j.trac.2018.11.038)
- 530 75. Hermabessiere L, Dehaut A, Paul-Pont I, Lacroix C, Jezequel R, Soudant P, Duflos G.
- 531 2017 Occurrence and effects of plastic additives on marine environments and organisms: A
- 532 review. *Chemosphere* **182**, 781–793. (doi:10.1016/j.chemosphere.2017.05.096)
- 533 76. Geyer R. 2020 Chapter 2 Production, use, and fate of synthetic polymers. In *Plastic*534 *Waste and Recycling* (ed TM Letcher), pp. 13–32. Academic Press. (doi:10.1016/B978-0-12535 817880-5.00002-5)
- 536 77. Dhavamani J, Beck AJ, Gledhill M, El-Shahawi MS, Kadi MW, Ismail IMI,
- Achterberg EP. 2022 The effects of salinity, temperature, and UV irradiation on leaching and adsorption of phthalate esters from polyethylene in seawater. *Sci. Total Environ.* **838**, 155461.
- 539 (doi:10.1016/j.scitotenv.2022.155461)
- 540 78. Kida M, Ziembowicz S, Pochwat K, Koszelnik P. 2022 Experimental and
- 541 computational hazard prediction associated with reuse of recycled car tire material. *J. Hazard.* 542 *Mater.* 438, 129489. (doi:10.1016/j.jhazmat.2022.129489)
- 543 79. Kida M, Koszelnik P. 2021 Investigation of the Presence and Possible Migration from
- 544 Microplastics of Phthalic Acid Esters and Polycyclic Aromatic Hydrocarbons. J. Polym.
 545 Environ. 29, 599–611. (doi:10.1007/s10924-020-01899-1)
- 546 80. Li C, Tang KHD. 2023 Effects of pH and Temperature on the Leaching of Di(2-
- 547 Ethylhexyl) Phthalate and Di-n-butyl Phthalate from Microplastics in Simulated Marine
- 548 Environment. Biointerface Res. Appl. Chem. 13, 269. (doi:10.33263/BRIAC133.269)
- 549 81. Ye X, Wang P, Wu Y, Zhou Y, Sheng Y, Lao K. 2020 Microplastic acts as a vector
- 550 for contaminants: the release behavior of dibutyl phthalate from polyvinyl chloride pipe
- 551 fragments in water phase. *Environ. Sci. Pollut. Res.* **27**, 42082–42091. (doi:10.1007/s11356-552 020-10136-0)
- 553 82. Zhang Y, Yuan Y, Tan W. 2022 Influences of humic acid on the release of
- 554 polybrominated diphenyl ethers from plastic waste in landfills under different environmental
- 555 conditions. *Ecotoxicol. Environ. Saf.* **230**, 113122. (doi:10.1016/j.ecoenv.2021.113122)
- 556 83. Godoy V, Martín-Lara MA, Calero M, Blázquez G. 2020 The relevance of interaction
- 557 of chemicals/pollutants and microplastic samples as route for transporting contaminants.
- 558 Process Saf. Environ. Prot. 138, 312–323. (doi:10.1016/j.psep.2020.03.033)
- 559