

Enhancing Organic Solar Cell Efficiency Through Metalloporphyrin Encapsulation: Charge Transfer and Fermi level shift in Single Walled Carbon Nanotubes

Anass El Fatimy, Mourad Boutahir, Abdelali Rahmani, Konstantinos

Termentzidis

▶ To cite this version:

Anass El Fatimy, Mourad Boutahir, Abdelali Rahmani, Konstantinos Termentzidis. Enhancing Organic Solar Cell Efficiency Through Metalloporphyrin Encapsulation: Charge Transfer and Fermi level shift in Single Walled Carbon Nanotubes. MesoSchool 2024: 2D materials, superconductivity and superconducting circuits, quantum transport and hybrid systems. Theory and experiments, Oct 2024, Cargèse (Corse), France. hal-04787952

HAL Id: hal-04787952 https://hal.science/hal-04787952v1

Submitted on 18 Nov 2024

HAL is a multi-disciplinary open access archive for the deposit and dissemination of scientific research documents, whether they are published or not. The documents may come from teaching and research institutions in France or abroad, or from public or private research centers. L'archive ouverte pluridisciplinaire **HAL**, est destinée au dépôt et à la diffusion de documents scientifiques de niveau recherche, publiés ou non, émanant des établissements d'enseignement et de recherche français ou étrangers, des laboratoires publics ou privés.

Enhancing organic solar cell efficiency through metalloporphyrin encapsulation

Anass EL FATIMY^{1,2}, Mourad BOUTAHIR¹, Abdelali RAHMANI¹, and Konstantinos TERMENTZIDIS²

¹ Laboratoire d'Etude des Matériaux Avancés et Applications (LEM2A), Université Moulay Ismail, FSM-ESTM, BP 11201, Zitoune, 50000 Meknes, Morocco ² Laboratoire CETHIL UMR 5008, CNRS, INSA of Lyon, Un. Claude-Bernard Lyon 1, INSA de LYON 9 Rue de la Physique 69100, FRANCE

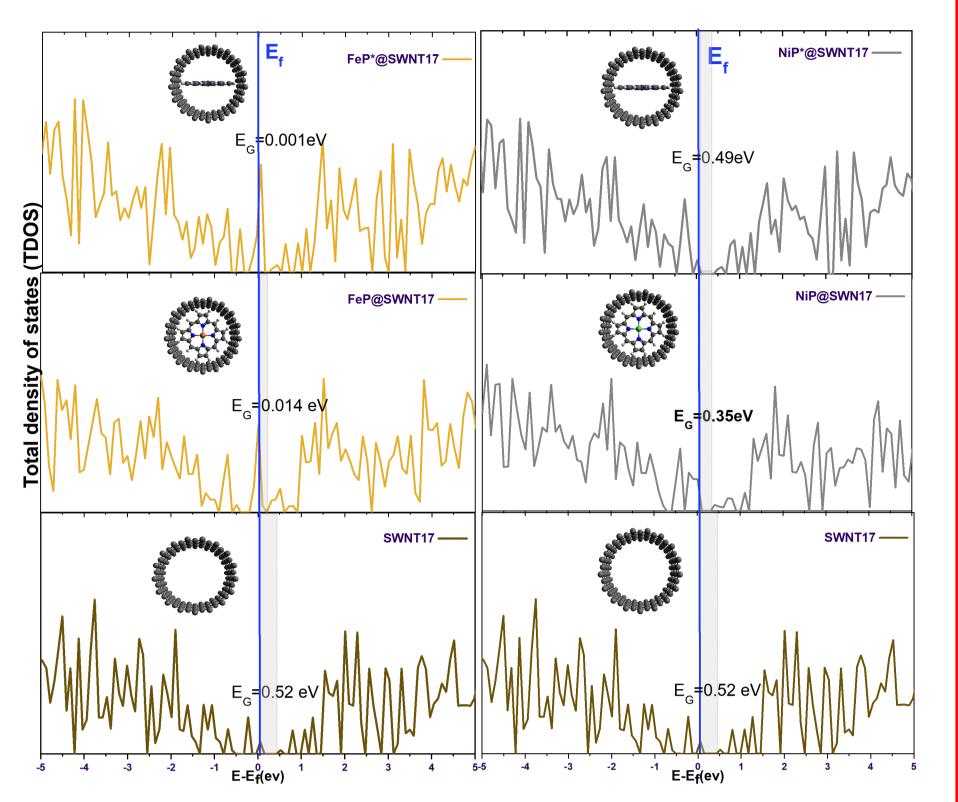
Introduction

- Solar cells have evolved through three key generations. First-generation ulletsilicon photovoltaic (PV) cells^{1,2}, with efficiencies up to 25%, are the most widely used but are expensive. **Second-generation** thin-film PV cells offer lower costs and flexibility, though their efficiency remains limited.
- **Third-generation** organic solar cells (OSCs) are attractive due to their ulletlow production costs and flexibility. However, their performance is constrained by poor absorption in the solar spectrum, limited optoelectronic tunability, low charge mobility, and thermal instability^{3,4}.

Computational physical properties of encapsulated metalloporphyrin molecule within carbone nanotube/ P@SWNT17; NiP@SWNT17; FeP@SWNT17.

Electronic properties

• Bandgap reduction occurs after encapsulating the molecule inside the carbon nanotube. • Indicates charge

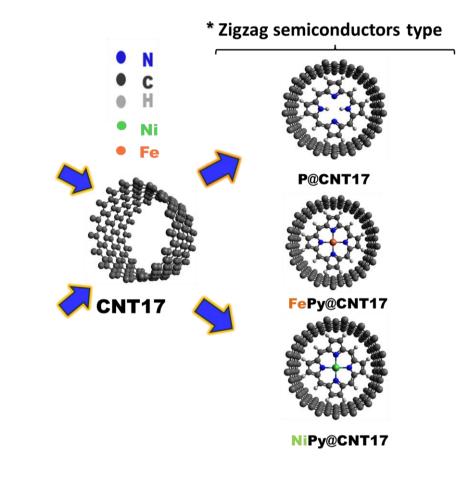


How can we overcome this issue

Methods

Results

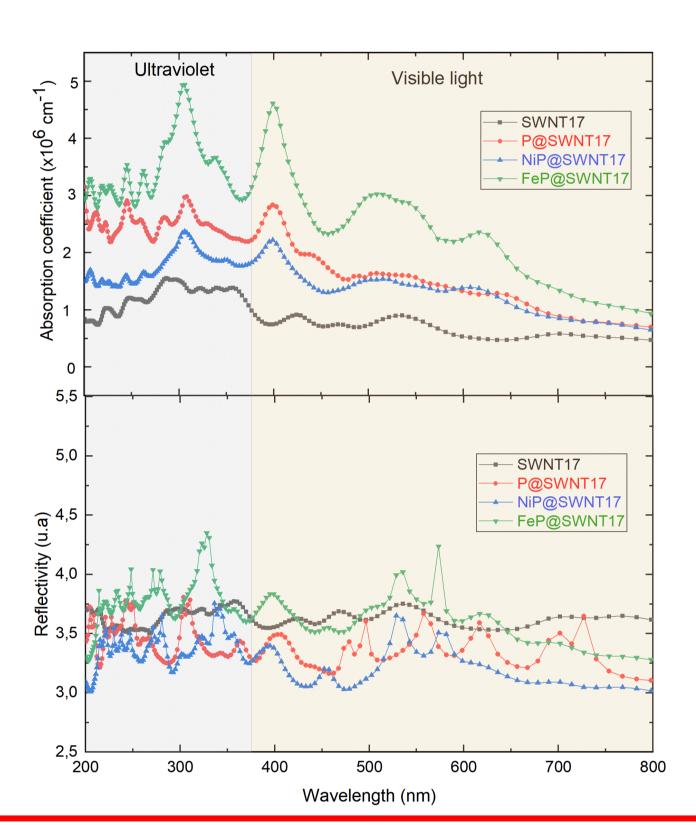
- First-principles density functional \bullet theory (DFT) calculations were performed using the Vienna Ab initio Simulation Package (VASP).
- Generalized Gradient Approximation • (GGA) and HSE06 functionals were applied to investigate the systems...
- This system was studied across different lacksquareconfigurations, with the frontal plane of the molecules aligned vertically in relation to the nanotube's axis.



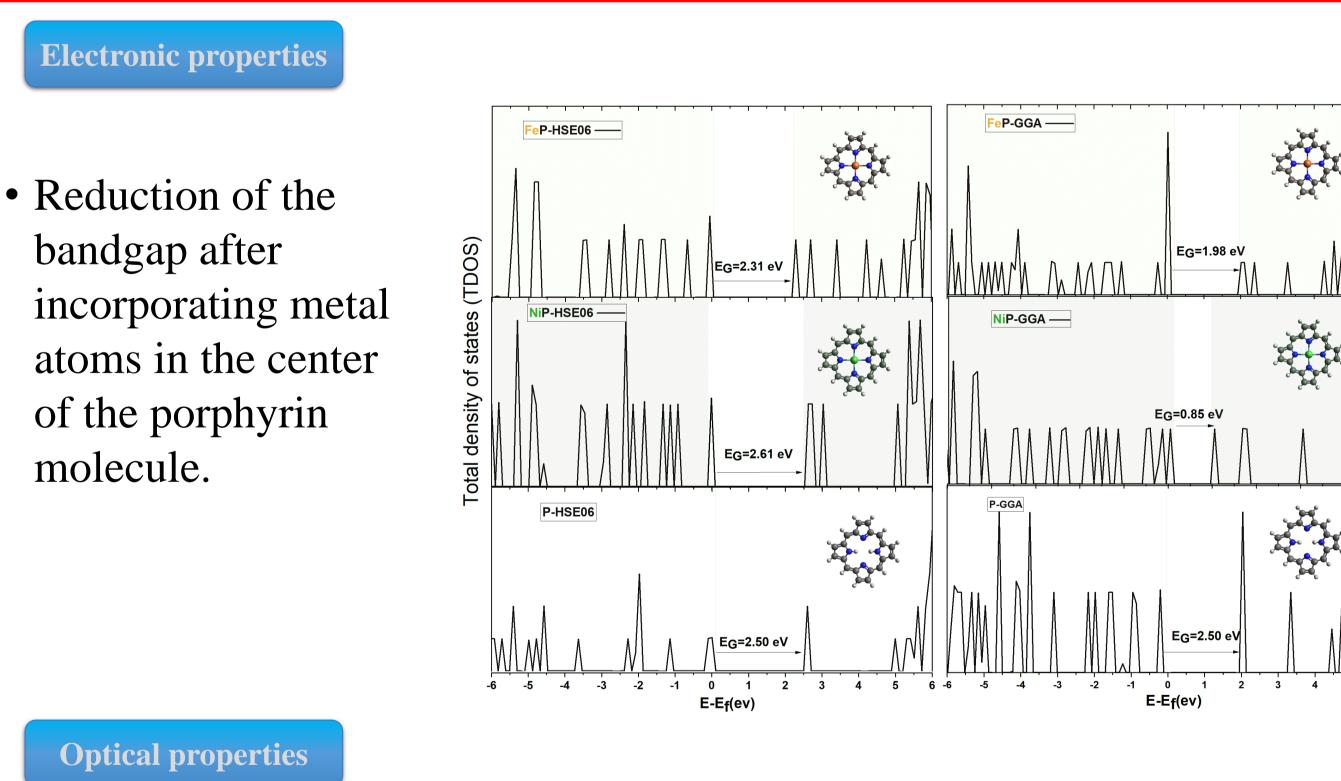
transfer from FeP or NiP to SWNT17

Optical properties

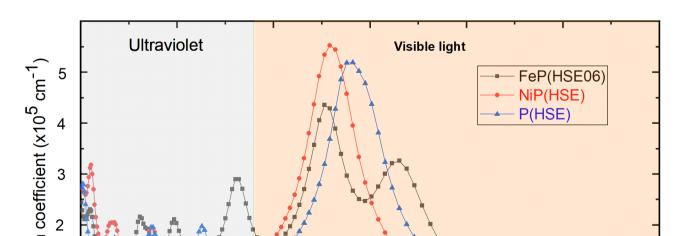
- The optical absorption edges of the encapsulated systems are slightly shifted to higher energy levels compared to the isolated **SWNT17**.
- The stability of the hybrids under the UV-visible spectrum.



Computational physical properties of metalloporphyrin molecule/ P; NiP; FeP.



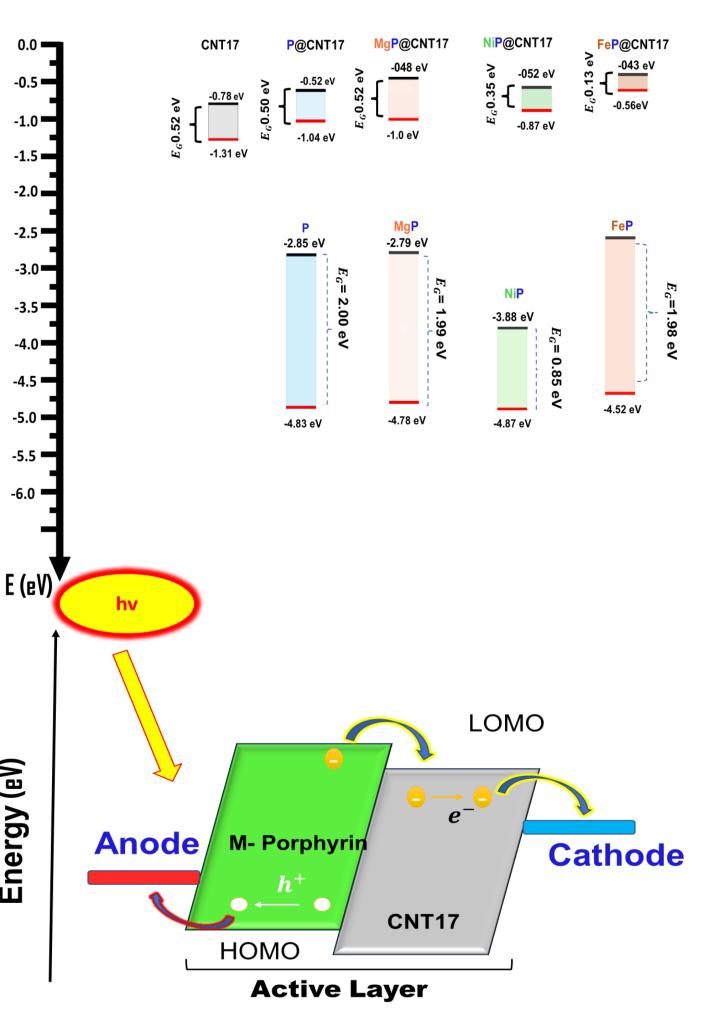
- Metalloporphyrin molecules lacksquareshow weak absorption in the ultraviolet (UV) region.



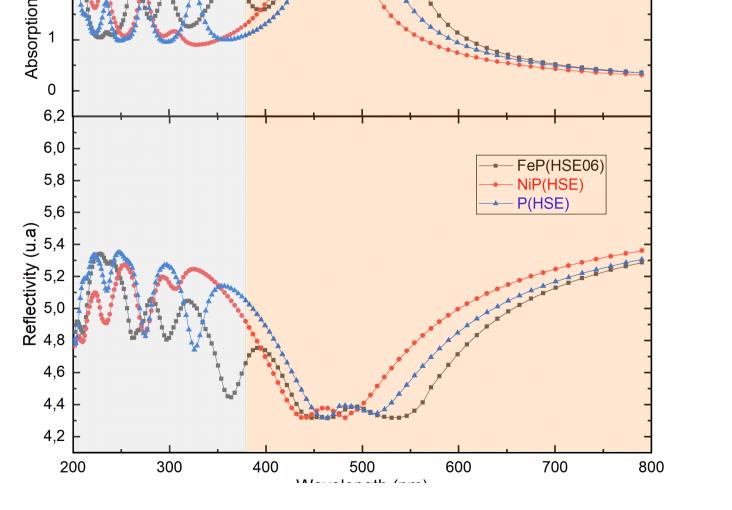
Conclusion

- **Bandgap Reduction**: Encapsulation of NiP, FeP and other Metalloporphyrin in SWNT17 reduces the bandgap, promoting effective charge separation in OSCs.
- Charge Transfer: Encapsulation enhances charge transfer from NiP and FeP to SWNT17, crucial for improving device efficiency.
- **Optical Absorption**: NiP and FeP molecules exhibit strong optical
- sorption in the view Ideal for OSC active layers. Light Trapping: Hybrid structures show i and reflectance, improving light COMINT17 having higher reflectance in the visible region.

Perspectives



- Strong absorption is observed in the visible light region for Metalloporphyrin molecules.
- the UV reflectance of metalloporphyrin curves is significantly higher than that of visible-light.



Computation of the PCE. ۲



explore the encapsulation of other molecules, beyond porphyrins, within \bullet carbon nanotube.

Acknowledgment

This research was funded by Moulay Ismail University Research Support (13-16) in Morocco and the French National Center for Scientific Research (CNRS).

Refrences

[1] Gao, Pingqi, et al. Advanced science 5.3 (2018): 1700547.

[2] Park, Jong Min, et al. Coordination Chemistry Reviews 407 (2020): 213157 [3] Shuixing Li, et al. Advanced Materials 2018, 30 (6), 1705208.

UNIVERSITÉ DE LYON

[4] N Thovhogi, et al. Proceedings 2015, 2 (7), 4053–4059. [5] Georg Kresse, et al. Physical review B 1996,54 (16), 11169.





