

Polyethersulfones upcycling to luminescent materials by aminolysis

Johan Liotier, Leila Issoufou Alfari, Benoît Mahler, Thomas Niehaus, Christophe Dujardin, Simon Guelen, Vincent Schanen, Véronique Dufaud, Jean Raynaud, Vincent Monteil

▶ To cite this version:

Johan Liotier, Leila Issoufou Alfari, Benoît Mahler, Thomas Niehaus, Christophe Dujardin, et al.. Polyethersulfones upcycling to luminescent materials by aminolysis. 2024. hal-04780266

HAL Id: hal-04780266 https://hal.science/hal-04780266v1

Preprint submitted on 13 Nov 2024

HAL is a multi-disciplinary open access archive for the deposit and dissemination of scientific research documents, whether they are published or not. The documents may come from teaching and research institutions in France or abroad, or from public or private research centers. L'archive ouverte pluridisciplinaire **HAL**, est destinée au dépôt et à la diffusion de documents scientifiques de niveau recherche, publiés ou non, émanant des établissements d'enseignement et de recherche français ou étrangers, des laboratoires publics ou privés.



Distributed under a Creative Commons Attribution - NonCommercial 4.0 International License

Polyethersulfones upcycling to luminescent materials by aminolysis

Johan Liotier^a, Leila Issoufou Alfari^b, Benoit Mahler^b, Thomas Niehaus^b, Christophe Dujardin^b, Simon Guelen^c, Vincent Schanen^c, Véronique Dufaud^{a,*}, Jean Raynaud^{a,*} and Vincent Monteil^{a,*}

Upcycling of polyethersulfone (**PES**), a high-performance polymer based on an aromatic-rich aryl-ether-based backbone, can advantageously yield both starting Bisphenol S (**BPS**) comonomer and valuable OLED derivatives, providing complete atom valorisation strategy for **PES** waste. Deprotonated selected amines proved particularly efficient at depolymerizing **PES** at moderate temperatures (~ 120 °C). The recycled monomer yields validate the back-to-monomer chemical recycling method for industrial compliance. The OLED derivatives afforded by the same simple process can easily be isolated and promote an innovative upcycling strategy using polymer-to-valuable chemicals, a very relevant approach to help tackle the ever-growing plastic waste remediation.

1. Introduction

Polymer waste, often commonly called plastic waste, is a major problem for nowadays world. The disposal of polymers, including thermoplastics, using obsolete landfilling or incineration methods creates many pollution issues. In this sense, recycling "plastics" is becoming a necessity to address ever-growing wastes and reduce the quantity released leaking into the environment. One way of recycling polymers is mechanical recycling. It consists in reprocessing the polymers by melting it, using for instance optimized extrusion processes.¹ This process is industry-compliant but usually yields downgraded materials.² Indeed, thermoplastics are reprocessed in the melt at high temperature and are thus prone to partial chain degradation (reduction in molar masses, functionalities and thus mechanical and chemical properties).^{3,4} To tackle this issue, the chemical transformation of this waste into useful intermediates or small molecules and even monomers where possible, a.k.a chemical recycling, has risen. Chemical cleavage of the polymer chain can be used in a circular strategy to come back to the monomer and eventually return to the virgin polymer without any loss of intrinsic properties.^{5,6} Another strategy is to cleave the polymer to obtain functional molecules or intermediates that are useful in a different industrial loop.7-9 If the properties of the new product are substantial, one can end up upcycling the polymer waste.¹⁰ It is the era of waste to chemicals rather than crude oil to chemicals.^{2,11,12} This strategy is also investigated for the valorisation of lignin to obtain functional aromatic rings from a renewable bio-based polymer waste and abundant resource.13-15 For industrial polymers, this strategy could be used to recycle/upcycle polymer wastes from the production chain or even post-consumer wastes at the end of their life cycle. This strategy is even more valuable and for the moment economically viable for high-value polymers, such as polyarylethers.^{16,17} In this vein, the aminolysis of polyethersulfone (PES) (Figure 1) has been investigated with ethylenediamine.¹⁸ This aminolysis provided a waste-to-functionalised oligomers and/or small molecules strategy, with amine and phenol products useful for the synthesis of other polycondensates, albeit with a hampered

control of functionality, or more likely for new platform industrial molecules.¹⁹ Herein, we develop an upcycling strategy that goes beyond back-to-monomer chemical recycling, additionally providing useful luminescent moieties from **PES** waste and selected amines as depolymerizing reagents.

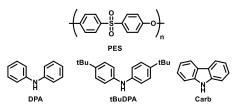


Figure 1: Structure of **PES** and selected amines.

Indeed, the repeating unit of **PES** has an interest for the synthesis of luminescent materials presenting Thermally Activated Delayed Fluorescence (TADF).^{20,21} This kind of materials has already been reported and have valuable properties.^{22–24} These materials include aryl-amine motifs that could be harnessed through the use of parent anilines (or corresponding bases) for the aminolysis of the polymer. The three selected amines for the depolymerisation are diphenylamine (**DPA**), bis(4-(tert-butyl)phenyl)amine (**tBuDPA**) and carbazole (**Carb**). There structures are presented in Figure 1. The targeted class of luminescent materials are very useful for the fabrication of OLEDS with high External Quantum Efficiency (EQE).^{25–27}

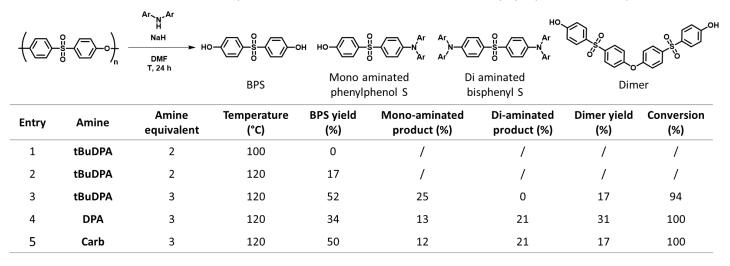
^{a.} Universite Claude Bernard Lyon 1, Catalyse Polymerization Processes Materials (CP2M), UMR 5128, CNRS, 69616 Villeurbanne, France

^{b.} Universite Claude Bernard Lyon 1, Institut Lumiere Matière (iLM), UMR 5306, CNRS, 69622 Villeurbanne, France

^{c.} Specialty Operations France (member of SYENSQO group), Research and

Innovation Center Lyon, 85 Avenue des Frères Perret, 69190 Saint-Fons, France Electronic Supplementary Information (ESI) available: general procedure for aminolysis; absorption and emission spectra; DFT modelling; photoluminescence decay.

Table 1: Results of the aminolysis with different reaction conditions and amines; displayed yields are isolated yields.



Here, we report a new process of complete depolymerisation of **PES** using aryl amines to cleave the aryl ether bonds to obtain readily high-value fluorescent compounds that could be easily isolated as well as the return to the **BPS** comonomer, thus validating the back-to-monomer chemical recycling and additionally the upcycling to OLEDs strategy.

Firstly, bis(4-(tert-butyl)phenyl)amine (**tBuDPA**) was used as amine for the optimisation of the depolymerisation process. The temperature and number of amine equivalents were optimised as presented in Table 1. The synthetic and purification protocols as well as the detailed characterizations of isolated products are displayed in the Supporting Information for each entry of Table 1. The ¹H NMR spectra of the filtered solids resulting from the optimisation are presented in Figure 2 alongside with the native **PES** and **BPS** spectra for comparison.

2. Material and methods

All reactants and solvents were purchased from Sigma Aldrich. The polyethersulfone (**PES**) Veradel® product with a $M_n \approx 45\,000$ Da was provided by SYENSQO. The absorption spectra were recorded with a UV-Vis spectrometer Evolution 220 from Thermo Scientific. The fluorescence spectra were recorded with an Edinburgh Instrument FS5 fluorimeter (equipped with an integration sphere for quantum efficiency measurements). LC-MS was performed at the CCSM (Mass Spectrometry Center at Villeurbanne) using a U3000 UPLC from Thermo Fisher Scientific and an Impact II mass spectrometer from Brucker.

3. Results and discussion

3.1. Aminolysis of PES

In order to depolymerise the **PES** chains by aminolysis, we decided to use the deprotonated forms, amides, to increase the intrinsic reactivity of the amines. Selected aromatic amines were reacted with NaH in DMF as previously described.²³ The use of DMF had another interest since **PES** is soluble in this solvent. As a result, **PES** could be added directly into the amide solution once preformed. After the reaction time, the reaction mixture was poured into iced water and acidified using 2 M HCl. Once acidified, some products crashed out and were filtrated. This solid mixture contained luminescent materials alongside oligomer products. The filtrate was then extracted by ethyl acetate to obtain pure monomer Bisphenol S (**BPS**).

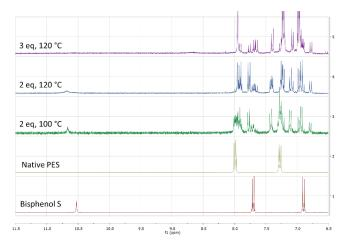


Figure 2: ¹H NMR of the depolymerisation process obtained with **tBuDPA** at 100 °C and 120 °C with 2 and 3 equivalents of amine alongside with the ¹H NMR of the native **PES** and commercial **BPS**.

Firstly, all presented reactions have resulted in the degradation or depolymerization of the native **PES**. Indeed, the signals corresponding to the starting polymer do not appear anymore in the filtered products rather suggesting the formation of diverse products (see also ESI, with NMR spectroscopy and liquid chromatography corresponding analyses). With two equivalents of amine at 100 and 120 °C, a complex signal appears at 7.85 and 8.05 ppm corresponding to **PES oligomers**. These signals diminish from 100 °C to 120 °C and this decrease corresponds to the diminution of the number of signals obtained by Liquid Chromatography (LC) (See ESI, Figures S2 and S6). With three equivalents at 120 °C, excess of amine is present in large

Table 2: Optical characteristics of **DiDPA**, **DPA-OH**, **tBuDPA-OH**, **DiCarb** and **Carb-OH**. (Absorption: 2.10⁻⁵ M in DCM; Emission: dilution to obtain an optical density of 0.1 in DCM, Excitation at the λ_{max} absorption)

Product	λ _{max} absorption (nm)	ε (L.mol⁻¹.cm⁻¹)	Optical Band Gap (eV)	λ _{max} emission (nm)	QY (%)	FWMH _{em} (nm)	Brightness B (L.mol ⁻¹ .cm ⁻¹)
Didpa	350	31 800	3.21	435	85	77	26 900
DPA-OH	330	20 700	3.23	440	83	79	17 300
tBuDPA-OH	335	21 100	3.14	470	61	91	12 800
DiCarb	340	27 800	3.36	420	70	75	19 500
Carb-OH	337	12 400	3.42	420	49	76	6 100

quantity but the signal corresponding to the oligomer product appears as better-resolved doublets likely belonging to a single product (see also ESI, part 1). The extracted BPS obtained from these reactions could thus be quantified since it matched our reference BPS monomer. At 100 °C, no BPS was obtained (Table 1, entry 1). However, at 120 °C, a 17 % yield of BPS (calculated in comparison to the repeating unit) with 2 equivalents of amine and a 52 % yield with 3 equivalents. More equivalents of amines were then needed to push the reaction to completion. This increase leads to the apparition of the aminated/nitrogen-containing compounds but also increases the formation of BPS. This surprising effect could be attributed to the strong basic behaviour of the amide tempering its nucleophilicity or more likely by the fact that these amines/amides are also excellent departing/leaving groups. If the non-aromatic intermediates (Meisenheimer complexes) are stable enough, some -OH groups could be formed during the HCl quenching of the reaction. This effect could explain why the product distribution does not follow a statistical behaviour. This also suggest that the added arylamine moiety influences the addition of the second functionality. After purification of the solid product, we could evidence that with these last conditions, the longest oligomer product obtained is a BPSdimer, therefore validating a nearly complete conversion of the native PES to small molecules.

The influence of other amines with varied steric hindrance and electronic properties on the depolymerisation extent and selectivity was then investigated under the optimized conditions (120 °C and 3 equivalents of amine) and the results are included in Table 1.

Once again, full depolymerisation of **PES** was achieved with a 34 % and 50 % yield in **BPS** monomer for respectively diphenylamine (**DPA**) and carbazole (**Carb**).

This filtered product from the complete depolymerisation could be purified by silica gel column chromatography and three products were isolated: Di-aminated bisphenyl S, Mono aminated phenylphenol S and BPS-dimer. These products were obtained in different ratio depending of the selected amine. Interestingly, the diaminated product is not obtained with the **tBuDPA**. Only the monoaminated product (**tBuDPA-OH**) is obtained with a 25 % yield. This could be explained by the steric hinderance of the *tert*-butyl unit and the low angle between the phenyl units of bisphenyl S (Figures S24 to S26).

In the case of the depolymerisation with the **DPA** and **Carb**, it is interesting to note that the yields of the mono and di-aminated products are very close. The mono-aminated product is obtained in a 13 % and 12 % yield respectively and the di-aminated product is obtained in a 21 % in both cases.

For each experiment, **BPS** and **BPS**-Dimer are obtained in large quantities. Interestingly, the yield of these products obtained with **tBuDPA** and **Carb** are very close (around 50 % of **BPS** was obtained for each amines and 17 % of the **BPS**-dimer). In the case of the reaction with **DPA**, both products are obtained in a similar yield (around 30 %). These products hold a great industrial potential because they can be used as starting materials to readily obtain recycled **PES**, since they represent one of the two complementary comonomers of the AA/BB type polycondensation reaction to produce **PES**.

3.2. Characterisation of the luminescent materials

Five luminescent products could be obtained from the aminolysis of PES and are referred to as **DiDPA**, **DPA-OH**, **tBuDPA-OH**, **DiCarb** and **Carb-OH** (Figure 3). The absorption of the materials was recorded in DCM (2.10⁻⁵ M) and their luminescent properties were analysed with an excitation beam set at the maximum of absorption of the analysed solution (solution diluted to obtain an optical density of 0.1). The optical characteristics are presented in Table 2 and the absorption and emission spectra are presented in Figure 4a, Figure 4b and SI section 2.

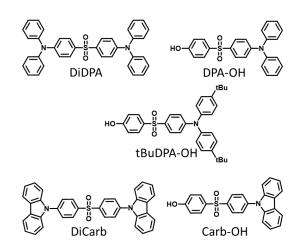


Figure 3: Structures of the five luminescent materials obtained by aminolysis of **PES**.

The comparison between the molecule **DiDPA** and **DiCarb** with their mono-aminated homologues **DPA-OH** and **Carb-OH** shows that the presence of two donating unit implies a higher molar extinction coefficient ϵ than their mono-aminated counterparts going from 31 800 L.mol⁻¹.cm⁻¹ to 20 700 L.mol⁻¹.cm⁻¹ for the **DPA** products and

from 27 800 L.mol⁻¹.cm⁻¹ to 12 400 L.mol⁻¹cm⁻¹ for the **Carb** products. In addition, we observe a small hypsochromic shift between the absorption maximum of the di-aminated and mono-aminated products going from 350 nm to 330 nm for the DPA products and from 340 nm to 337 nm for the Carb. The fact that the absorption of the compounds bearing Carb is lower than the ones bearing the DPA could be explained by DFT (Figures S24 and S25). In fact, the HOMO-LUMO overlap is lower in the case of the Carb compared to DPA. This could facilitate the π - π ^{*} transition in the case of **DPA** explaining the lower absorption intensity of the Carb family.²⁸ In the case of the tBuDPA-OH, the absorption maximum is located at 335 nm, which corresponds to a 5 nm bathochromic shift of the absorption band compared to DPA-OH. This is due to the addition of the tert-butyl units making the DPA unit slightly more donating. The ε of tBuDPA-OH is 21 100 L.mol⁻¹.cm⁻¹, which is very close to the one of DPA-OH since the conjugated part is not modified.

For the emission, DiCarb and Carb-OH both have a maximum of emission at 420 nm with a similar full width at half maximum (FWHM_{em}) of 75 and 76 nm. The quantum yields (QY) of the two molecules differ and are equal to 75 % for DiCarb and 49 % for Carb-OH. As a result, the brightness of DiCarb (19 500 L.mol⁻¹.cm⁻¹) is higher than the one of Carb-OH (6 100 L.mol⁻¹.cm⁻¹). DiDPA and DPA-OH have a maximum of emission at 435 and 440 nm respectively with FWHM_{em} of 77 and 79 nm. The QY and brightness of the DPA family are 85 % and 26 900 L.mol⁻¹.cm⁻¹ and 83 % and 17 300 L.mol⁻¹.cm⁻¹ respectively. In the case of tBuDPA-OH, the maximum of emission is at 470 nm with a FWHM_{em} of 91 nm. Its QY is 61 % and its brightness is 12 800 L.mol⁻¹cm⁻¹. We can see an interesting shift of the emission band with the increase of the donating strength of the amine. We observe that we go from 420 nm for the Carb, the least donating unit, to 470 nm for the tBuDPA, the most donating unit. The FWMH_{em} of the compounds DiDPA, DPA-OH, DiCarb and Carb-OH are around 75 nm but the $FWMH_{em}$ of tBuDPA-OH is 91 nm. This is visible to the naked eye as the emitted light of this compound is whiter. The xy coordinates could be calculated from the emission spectra and are presented in Figure 4c. Only tBuDPA-OH seems to stand out from the group by being closer to the white neutral colour.

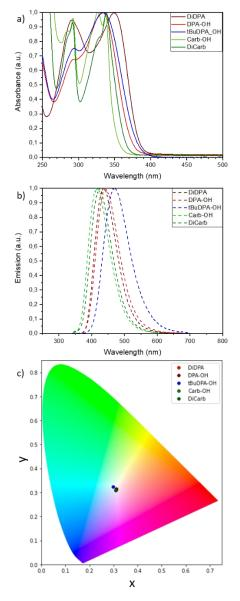


Figure 4: a) Absorption spectra of DiDPA, DPA-OH, tBuDPA-OH, Carb-OH and DiCarb (2.10⁻⁵ M in DCM); b) Emission spectra of DiDPA, DPA-OH, tBuDPA-OH, Carb-OH and DiCarb (dilution to obtain an optical density of 0.1 in DCM, Excitation at the λ_{max} absorption); c) xy colour coordinates obtained for the emission of each molecules placed on the 1931 chromaticity diagram (calculated with Python)²⁹

The photoluminescence (PL) decay was measured for **DiDPA** as it has the most intense luminescence. The results are presented in ESI (Figure S27). As already described in the literature,²³ the PL decay follows a bi-exponential behaviour as follows:

Eq1:
$$A = A_1 e^{-\frac{t}{t_1}} + A_2 e^{-\frac{t}{t_2}} + B$$

The first exponential component corresponds to a normal fluorescence behaviour with a decay time t_1 of 5.1 ns. The second exponential corresponds to thermally activated delayed fluorescence with a decay time of 79.2 ns. These properties corresponds to literature,²³ which confirms that our methods of upcycling can yield the same product with similar properties as a classical synthesis.

Conclusions

We provide a new strategy to recycle/upcycle PES in a single operation. We developed an aminolysis process achieving complete conversion of PES to useful separable small molecules. On the one hand, this reaction allows to recover ~50 % of BPS monomer and some dimer which could be used as starting materials for the repolymerisation of PES - with Cl- or F-based comonomers - by providing the OH-containing necessary comonomer of the polycondensate. On the other hand, by carefully selecting the amine structural features, we obtained five luminescent materials, which could be fully characterised. To push the formation of these materials, one could think to work on the quenching methodology to avoid the formation of the -OH substituted compounds. However, harnessing PES depolymerization, we could for instance derive the straightforward synthesis of **DiDPA** compound yielding an 85 % quantum yield with a $\mathsf{FWMH}_{\mathsf{em}}$ of 77 nm and similar PL properties from an industrial waste material. We will continue on developing the waste-to-chemicals strategy to valorise other high-value polymer waste.

Author Contributions

Conceptualization: JL, VD, JR, VM Methodology: JL, VD, VM, JR Resources: SG, VS OLED characterization: JL, LIA, BM, TN, CD Project administration, Supervision: SG, VM, VD, JR, VM Writing – original draft, review & editing: JL, VD, VM and JR with participation of all authors

Conflicts of interest

There are no conflict of interest to declare.

Acknowledgements

Dr. B. Guerdener and S. Bouveyron are thanked for the preliminary experiments realized on PES aminolysis. CCSM lab is thanked for the LC and LC-MS measurements.

Dr. J. Liotier also thanks the CNRS/Solvay research fund for his fellowship. The authors also acknowledge fruitful discussions with F. Batt, P. Marion, K. Jouvin & S. Mastroianni from SYENSQO.

Notes and references

 Coates, G. W.; Getzler, Y. D. Y. L. Chemical Recycling to Monomer for an Ideal, Circular Polymer Economy. *Nat Rev Mater* 2020, 5 (7), 501–516. https://doi.org/10.1038/s41578-020-0190-4.

- (2) Rahimi, A.; García, J. M. Chemical Recycling of Waste Plastics for New Materials Production. *Nat Rev Chem* **2017**, *1* (6), 0046. https://doi.org/10.1038/s41570-017-0046.
- (3) Vollmer, I.; Jenks, M. J. F.; Roelands, M. C. P.; White, R. J.; Van Harmelen, T.; De Wild, P.; Van Der Laan, G. P.; Meirer, F.; Keurentjes, J. T. F.; Weckhuysen, B. M. Beyond Mechanical Recycling: Giving New Life to Plastic Waste. Angew Chem Int

Ed **2020**, *59* (36), 15402–15423.

https://doi.org/10.1002/anie.201915651.

- Schyns, Z. O. G.; Shaver, M. P. Mechanical Recycling of Packaging Plastics: A Review. *Macromol. Rapid Commun.* 2021, 42 (3), 2000415. https://doi.org/10.1002/marc.202000415.
- (5) Wang, N.; Strong, G.; DaSilva, V.; Gao, L.; Huacuja, R.; Konstantinov, I.; Rosen, M.; Nett, A.; Ewart, S.; Geyer, R.; Scott, S.; Guironnet, D. *Chemical Recycling of Polyethylene by Tandem Catalytic Monomerization to Propylene*; preprint; Chemistry, 2022. https://doi.org/10.26434/chemrxiv-2022dsl6c.
- (6) Conk, R. J.; Hanna, S.; Shi, J. X.; Yang, J.; Ciccia, N. R.; Qi, L.; Bloomer, B. J.; Heuvel, S.; Wills, T.; Su, J.; Bell, A. T.; Hartwig, J. F. Catalytic Deconstruction of Waste Polyethylene with Ethylene to Form Propylene. *Science* 2022, *377* (6614), 1561– 1566. https://doi.org/10.1126/science.add1088.
- (7) Ahrens, A.; Bonde, A.; Sun, H.; Wittig, N. K.; Hammershøj, H. C. D.; Batista, G. M. F.; Sommerfeldt, A.; Frølich, S.; Birkedal, H.; Skrydstrup, T. Catalytic Disconnection of C–O Bonds in Epoxy Resins and Composites. *Nature* **2023**, *617* (7962), 730–737. https://doi.org/10.1038/s41586-023-05944-6.
- (8) Xu, Z.; Munyaneza, N. E.; Zhang, Q.; Sun, M.; Posada, C.; Venturo, P.; Rorrer, N. A.; Miscall, J.; Sumpter, B. G.; Liu, G. Chemical Upcycling of Polyethylene, Polypropylene, and Mixtures to High-Value Surfactants. *Science* 2023, *381* (6658), 666–671. https://doi.org/10.1126/science.adh0993.
- (9) Sullivan, K. P.; Werner, A. Z.; Ramirez, K. J.; Ellis, L. D.; Bussard, J. R.; Black, B. A.; Brandner, D. G.; Bratti, F.; Buss, B. L.; Dong, X.; Haugen, S. J.; Ingraham, M. A.; Konev, M. O.; Michener, W. E.; Miscall, J.; Pardo, I.; Woodworth, S. P.; Guss, A. M.; Román-Leshkov, Y.; Stahl, S. S.; Beckham, G. T. Mixed Plastics Waste Valorization through Tandem Chemical Oxidation and Biological Funneling. *Science* **2022**, *378* (6616), 207–211. https://doi.org/10.1126/science.abo4626.
- (10) Shi, J. X.; Ciccia, N. R.; Pal, S.; Kim, D. D.; Brunn, J. N.; Lizandara-Pueyo, C.; Ernst, M.; Haydl, A. M.; Messersmith, P. B.; Helms, B. A.; Hartwig, J. F. Chemical Modification of Oxidized Polyethylene Enables Access to Functional Polyethylenes with Greater Reuse. J. Am. Chem. Soc. 2023, 145 (39), 21527–21537. https://doi.org/10.1021/jacs.3c07186.
- (11) Li, H.; Wu, J.; Jiang, Z.; Ma, J.; Zavala, V. M.; Landis, C. R.; Mavrikakis, M.; Huber, G. W. Hydroformylation of Pyrolysis Oils to Aldehydes and Alcohols from Polyolefin Waste. *Science* **2023**, *381* (6658), 660–666. https://doi.org/10.1126/science.adh1853.
- (12) Zhang, W.; Kim, S.; Wahl, L.; Khare, R.; Hale, L.; Hu, J.; Camaioni, D. M.; Gutiérrez, O. Y.; Liu, Y.; Lercher, J. A. Low-Temperature Upcycling of Polyolefins into Liquid Alkanes via Tandem Cracking-Alkylation. *Science* **2023**, *379* (6634), 807– 811. https://doi.org/10.1126/science.ade7485.
- (13) Rinaldi, R.; Jastrzebski, R.; Clough, M. T.; Ralph, J.; Kennema, M.; Bruijnincx, P. C. A.; Weckhuysen, B. M. Paving the Way for Lignin Valorisation: Recent Advances in Bioengineering, Biorefining and Catalysis. *Angewandte Chemie International Edition* 2016, *55* (29), 8164–8215. https://doi.org/10.1002/anie.201510351.
- (14) de Wild, P.; Van der Laan, R.; Kloekhorst, A.; Heeres, E. Lignin Valorisation for Chemicals and (Transportation) Fuels via (Catalytic) Pyrolysis and Hydrodeoxygenation. *Environmental Progress & Sustainable Energy* **2009**, *28* (3), 461–469. https://doi.org/10.1002/ep.10391.

- (15) Singhania, R. R.; Patel, A. K.; Raj, T.; Chen, C.-W.; Ponnusamy, V. K.; Tahir, N.; Kim, S.-H.; Dong, C.-D. Lignin Valorisation via Enzymes: A Sustainable Approach. *Fuel* **2022**, *311*, 122608. https://doi.org/10.1016/j.fuel.2021.122608.
- (16) Minami, Y.; Matsuyama, N.; Takeichi, Y.; Watanabe, R.; Mathew, S.; Nakajima, Y. Depolymerization of Robust Polyetheretherketone to Regenerate Monomer Units Using Sulfur Reagents. *Commun Chem* **2023**, *6* (1), 14. https://doi.org/10.1038/s42004-023-00814-8.
- (17) Minami, Y.; Inagaki, Y.; Tsuyuki, T.; Sato, K.; Nakajima, Y. Hydroxylation-Depolymerization of Oxyphenylene-Based Super Engineering Plastics To Regenerate Arenols. *JACS Au* 2023, 3 (8), 2323–2332. https://doi.org/10.1021/jacsau.3c00357.
- (18) Wang, L.; Cui, Y.; Wang, N.; Zhang, H.; Zhu, B.; Zhu, L.; Xu, Y. Aminolytic Depolymerization of Polyarylsulfones. *Polymer Degradation and Stability* **2014**, *103*, 69–74. https://doi.org/10.1016/j.polymdegradstab.2014.03.013.
- (19) Ciccia, N. R.; Shi, J. X.; Pal, S.; Hua, M.; Malollari, K. G.; Lizandara-Pueyo, C.; Risto, E.; Ernst, M.; Helms, B. A.; Messersmith, P. B.; Hartwig, J. F. Diverse Functional Polyethylenes by Catalytic Amination. *Science* 2023, *381* (6665), 1433–1440. https://doi.org/10.1126/science.adg6093.
- (20) Teng, J.-M.; Wang, Y.-F.; Chen, C.-F. Recent Progress of Narrowband TADF Emitters and Their Applications in OLEDs. J. Mater. Chem. C 2020, 8 (33), 11340–11353. https://doi.org/10.1039/D0TC02682D.
- (21) Wex, B.; Kaafarani, B. R. Perspective on Carbazole-Based Organic Compounds as Emitters and Hosts in TADF Applications. J. Mater. Chem. C **2017**, 5 (34), 8622–8653. https://doi.org/10.1039/C7TC02156A.
- (22) Yu, J.; Qiu, S.; Zhang, K.; Zhou, T.; Ban, X.; Duan, Y.; Jia, D.; Zhu, Q.; Zhang, T. A Novel Thermally-Activated Delayed Fluorescent Probe Based on Hydroxyl as Identify Group for Detection of Iron Ions. *Journal of Molecular Structure* **2022**, *1251*, 132074. https://doi.org/10.1016/j.molstruc.2021.132074.
- (23) Zhang, Q.; Li, J.; Shizu, K.; Huang, S.; Hirata, S.; Miyazaki, H.; Adachi, C. Design of Efficient Thermally Activated Delayed Fluorescence Materials for Pure Blue Organic Light Emitting Diodes. J. Am. Chem. Soc. 2012, 134 (36), 14706–14709. https://doi.org/10.1021/ja306538w.
- (24) Zhou, X.; Huang, M.; Zeng, X.; Zhong, C.; Xie, G.; Gong, S.; Cao, X.; Yang, C. Sky-Blue Thermally Activated Delayed Fluorescence Polymers with π-Interrupted Polymer Mainchain via Friedel-Crafts Polycondensation. *Polymer* **2020**, *204*, 122722. https://doi.org/10.1016/j.polymer.2020.122722.
- (25) Chen, J.-X.; Tao, W.-W.; Chen, W.-C.; Xiao, Y.-F.; Wang, K.; Cao, C.; Yu, J.; Li, S.; Geng, F.-X.; Adachi, C.; Lee, C.-S.; Zhang, X.-H. Red/Near-Infrared Thermally Activated Delayed Fluorescence OLEDs with Near 100 % Internal Quantum Efficiency. *Angewandte Chemie International Edition* **2019**, *58* (41), 14660–14665. https://doi.org/10.1002/anie.201906575.
- (26) Huang, T.; Jiang, W.; Duan, L. Recent Progress in Solution Processable TADF Materials for Organic Light-Emitting Diodes. J. Mater. Chem. C 2018, 6 (21), 5577–5596. https://doi.org/10.1039/C8TC01139G.
- (27) Lee, J.-H.; Chen, C.-H.; Lee, P.-H.; Lin, H.-Y.; Leung, M.; Chiu, T.-L.; Lin, C.-F. Blue Organic Light-Emitting Diodes: Current Status, Challenges, and Future Outlook. J. Mater. Chem. C 2019, 7 (20), 5874–5888. https://doi.org/10.1039/C9TC00204A.
- (28) Venkatraman, R.; Panneer, S. V. K.; Varathan, E.; Subramanian, V. Aromaticity–Photovoltaic Property Relationship of

Triphenylamine-Based D-π-A Dyes: Leads from DFT Calculations. *J. Phys. Chem. A* **2020**, *124* (17), 3374–3385. https://doi.org/10.1021/acs.jpca.9b10245.

(29) Mansencal, T.; Mauderer, M.; Parsons, M.; Shaw, N.; Wheatley, K.; Cooper, S.; Vandenberg, J. D.; Canavan, L.; Crowson, K.; Lev, O.; Leinweber, K.; Sharma, S.; Sobotka, T. J.; Moritz, D.; Pppp, M.; Rane, C.; Eswaramoorthy, P.; Mertic, J.; Pearlstine, B.; Leonhardt, M.; Niemitalo, O.; Szymanski, M.; Schambach, M.; Huang, S.; Wei, M.; Joywardhan, N.; Wagih, O.; Redman, P.; Goldstone, J.; Hill, S.; Smith, J.; Savoir, F.; Saxena, G.; Chopra, S.; Sibiryakov, I.; Gates, T.; Pal, G.; Tessore, N.; Pierre, A.; Thomas, F.-X.; Srinivasan, S.; Downs, T. Colour 0.4.2, 2022. https://doi.org/10.5281/zenodo.7367239.

