



Visible light Mediated Iron-Catalyzed Addition of Oxamic Acids to Imines

Margaux Badufle, Frédéric Robert, Yannick Landais

► To cite this version:

Margaux Badufle, Frédéric Robert, Yannick Landais. Visible light Mediated Iron-Catalyzed Addition of Oxamic Acids to Imines. RSC Advances, 2024, 14 (18), pp.12528-12532. <10.1039/d4ra02258k>. <hal-04769944>

HAL Id: hal-04769944

<https://hal.science/hal-04769944v1>

Submitted on 6 Nov 2024

HAL is a multi-disciplinary open access archive for the deposit and dissemination of scientific research documents, whether they are published or not. The documents may come from teaching and research institutions in France or abroad, or from public or private research centers.

L'archive ouverte pluridisciplinaire **HAL**, est destinée au dépôt et à la diffusion de documents scientifiques de niveau recherche, publiés ou non, émanant des établissements d'enseignement et de recherche français ou étrangers, des laboratoires publics ou privés.



HAL Authorization

Visible light Mediated Iron-Catalyzed Addition of Oxamic Acids to Imines

Margaux Badufle, Frédéric Robert, and Yannick Landais*

Univ. Bordeaux, CNRS, Bordeaux INP, ISM, UMR 5255, F-33400 Talence, France.

E-mail: yannick.landais@u-bordeaux.fr

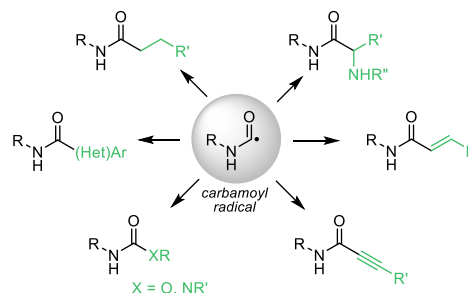
Oxamic acids were shown to add to imines, providing a broad range of α -aminoacid amides in generally good yields. The process is efficient on pre-formed imines but may also be conducted using a 3-component strategy by simply mixing aldehydes, amines and oxamic acids in the presence of ferrocene, acting both as a photocatalyst under visible light and as a Lewis acid. The reaction proceeds through the addition onto the imine of a carbamoyl radical intermediate generated through a charge transfer from the carboxylate ligand to a Fe(III) species (LMCT).

Carbamoyl radicals add efficiently to a wide range of unsaturated systems, including alkenes,¹ alkynes,² arenes³ and heteroarenes (Minisci reaction),⁴ allowing the straightforward incorporation of the amide functional group onto carbon skeletons (Figure 1A). The generation and use of this class of radicals has recently undergone a major boom.⁵ Carbamoyl radicals can be generated from a fairly wide variety of precursors, including formamides, oxamic acids and their corresponding potassium salts or activated esters, 4-substituted-1,4-dihydropyridines (DHPs) esters and carbamoyl chlorides.⁵ Photo-induced and photocatalyzed processes have profoundly modified recently the way to generate carbamoyl radicals and extended their scope of application.^{5b,c} Amongst the above precursors, formamides appear as relatively ideal and their conversion into carbamoyl radicals has been carried out through hydrogen-atom transfer process using either Fenton-type methods⁶ or direct or indirect HAT using TBADT or alkoxy radicals.⁷ Although quite efficient, this approach suffers from the potential concurrent C-H abstraction at CHO and α to nitrogen. In turn, carbamoyl chlorides have the disadvantage of being accessible using particularly toxic phosgene derivatives,⁸ while DHP ester derivatives suffer from their low attractiveness in terms of atom-economy.⁹ In contrast, oxamic acids are readily available by combination of amines with oxalic acid derivatives^{5b} and only produce CO₂ as by-product upon oxidation, explaining their attractiveness as precursors of carbamoyl radicals.^{1k,3,4c,5b}

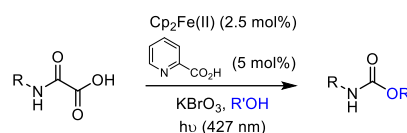
In this context, we recently reported several methods to generate carbamoyl radicals from simple oxamic acids, using photoredox conditions (including visible and NIR light) and electrochemistry.^{4b,10} More recently, our laboratory developed a new oxamic acid decarboxylation procedure using Cp₂Fe as a catalyst and KBrO₃ as an oxidant, which relied on a photocatalyzed LMCT process (Figure 1B).¹¹ This modified procedure has the advantage to be practically simple, does not require strict anhydrous and deaerated conditions and uses cheap iron catalysts and oxidant. We report here an application of this visible-light mediated LMCT process to the addition of oxamic acids onto imines (Figure 1C). The addition of the carbamoyl motif to imines has been very little developed to date,^{12,13} even though it gives access to the α -aminoacid amide fragment, the polypeptides basic unit. This iron-based procedure enables the carbamoylation of imines in generally good yields under mild conditions. A three-component

process, through the simple mixing of oxamic acids, anilines and aldehydes under standard catalytic conditions was also developed, which showed broad scope and robustness.

A. Carbamoyl radical addition to unsaturated systems.



B. Cp₂Fe-catalyzed synthesis of urethanes from oxamic acids.¹¹



C. Cp₂Fe-catalyzed synthesis of α -aminoacid amides from oxamic acids (This work)

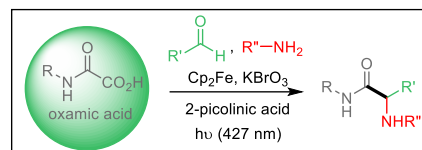
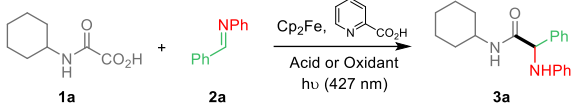


Figure 1 Generation of carbamoyl radicals from oxamic acids and their additions to unsaturated systems.

Reaction conditions were first optimized with the preparation of α -aminoacid amide **3a**, as summarized in Table 1, using pre-formed imine **2a** and oxamic acid **1a** as models. Cp₂Fe (2.5 mol%) was used as the iron catalyst in the presence of 2-picolinic acid as the ligand in DCE. Without any acid or oxidant additives, the coupling led to only 2% of the desired amide **3a** (Table 1, entry 1). Acids such as trifluoroacetic acid and BF₃-Et₂O were then added to activate the imine function, which led to improved yields of **3a** as shown in entries 2 and 3, in good agreement with studies of Jacobi von Wangelin *et al.*^{12b} This result thus shows that the catalytic cycle is operative in the absence of a terminal oxidant (*vide infra*). However, all our efforts to further improve the conversion under these “acidic conditions” met with failure. We then turned our attention to the use of KBrO₃, which proved to be the best terminal oxidant in our previous studies.¹¹ This modification led to much improved yield (entry 4). Solvents were also varied, indicating that DCE is superior (entries 5 and 6). Various amount of KBrO₃ was then tested, showing that optimal yield could be reached using only 0.5 eq. of oxidant (entries 8 and 9). Varying the amount of oxamic acid (entry 10) or imine (11) slightly improved the yield. However, we also observed that under these conditions, the excess of **1a** or **2a** made the final purification of **3a** more tedious. The amount of ligand was also varied (entries 12 and 13) as well as that of the iron catalyst (entry 14), which did not modify the yield to a large extent. Control

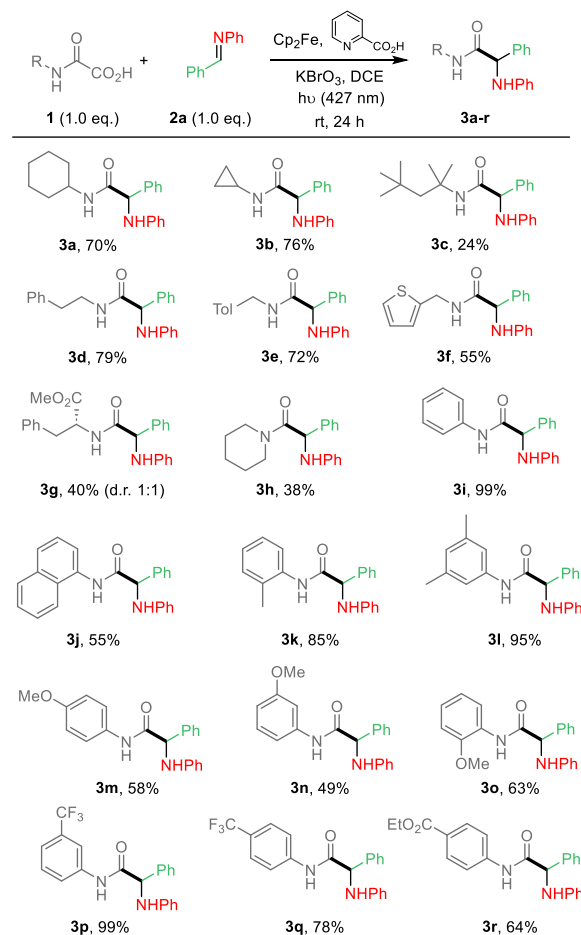
experiments were performed, showing that, Cp_2Fe and light were both essential for the process to occur (entries 15 and 16), while the absence of ligand had a minor effect on the conversion (entry 17). Finally, the process was repeated using air and O_2 atmosphere as oxidants (entries 18 and 19). Air led to a moderate yield, while pure oxygen provided **3a** in trace amount.

Table 1 Addition of oxamic acid **1a** to imine **2a**.

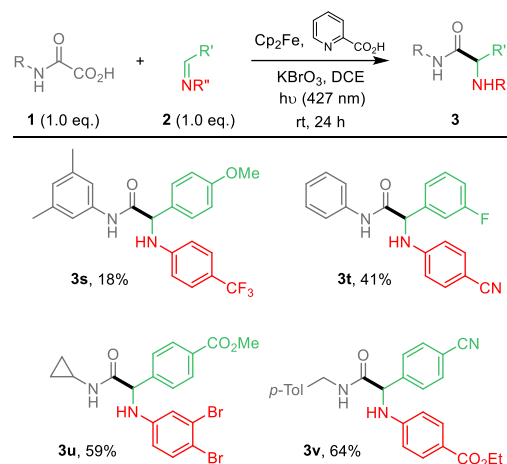
		1a		2a		3a	
entry ^a	Oxamic Acid (eq.)	Imine (eq.)	Acid or Oxidant (eq.)	Fe cat. (mol%)	Ligand (mol%)	Solvent	Yield (%) ^b
1	1.0	1.0	—	2.5	5.0	DCE	2
2	1.0	1.0	TFA (1.0)	2.5	5.0	DCE	48
3	1.0	1.0	$\text{BF}_3\text{-Et}_2\text{O}$ (1.0)	2.5	5.0	DCE	20
4	1.0	1.0	KBrO_3 (1.0)	2.5	5.0	DCE	71
5	1.0	1.0	KBrO_3 (1.0)	2.5	5.0	MeCN	45
6	1.0	1.0	KBrO_3 (1.0)	2.5	5.0	PhCl	25
7	1.0	1.0	KBrO_3 (0.5)	2.5	5.0	DCE	70
8	1.0	1.0	KBrO_3 (0.2)	2.5	5.0	DCE	60
9	1.0	1.0	KBrO_3 (2.0)	2.5	5.0	DCE	71
10	1.3	1.0	KBrO_3 (0.5)	2.5	5.0	DCE	77
11	1.0	1.3	KBrO_3 (0.5)	2.5	5.0	DCE	75
12	1.3	1.0	KBrO_3 (0.5)	2.5	2.5	DCE	59
13	1.3	1.0	KBrO_3 (0.5)	2.5	7.5	DCE	76
14	1.3	1.0	KBrO_3 (0.5)	5.0	10	DCE	70
15 ^c	1.3	1.0	KBrO_3 (0.5)	2.5	5.0	DCE	NA
16 ^d	1.3	1.0	KBrO_3 (0.5)	—	5.0	DCE	NA
17 ^e	1.3	1.0	KBrO_3 (0.5)	2.5	—	DCE	69
18 ^f	1.3	1.0	Air	2.5	5.0	DCE	45
19 ^f	1.3	1.0	O_2	2.5	5.0	DCE	5

^a Unless otherwise mentioned, all reactions were performed with Cp_2Fe (2.5 mol%) and ligand (5 mol%) in the indicated solvent (0.1 M), in a sealed tube. ^b Isolated yields of **3a**. ^c Absence of blue LED. ^d Absence of Cp_2Fe . ^e Absence of ligand. ^f Yields of **3a** determined by ^1H NMR with 1,3,5-trimethylbenzene as an external standard.

From these results (Table 1, entry 7), the substrate scope was extended, varying the nature of oxamic acids **1** using pre-formed imines **2a** (Scheme 1). The mild reaction conditions allowed the formation of various α -aminoacid amides **3a-r** in moderate to high yields. Reaction conditions are compatible with the presence on the oxamic acid structure of electron-rich arenes such as thiophene (**3f**) or alkoxyarenes as in **3m-o**, and electron-poor arenes (**3p-r**). Substrates having benzylic hydrogens as in **3d-e**, **3k** or **3l** led to high isolated yields, suggesting that competitive 1,5-HAT from a putative aminyl radical does not operate. Ortho-substituted aryloxamic acids were converted into amides **3k** and **3o** in satisfying yields. Oxamic acids issued from α -aminoacid^{4b} led to the desired product (**3g**) in moderate yield as a mixture of two diastereomers in a 1:1 ratio. Surprisingly, secondary oxamic acid provided the desired product **3h** albeit in modest yield, while the same precursor was shown to fail to deliver the desired isocyanate under similar conditions.¹¹ *N*-Acetylphenylhydrazone, known for its high reactivity toward C-centered radicals also failed to react under our conditions (ESI).¹⁴ The scope of the methodology was further extended varying the nature of all partners as summarized in Scheme 2.



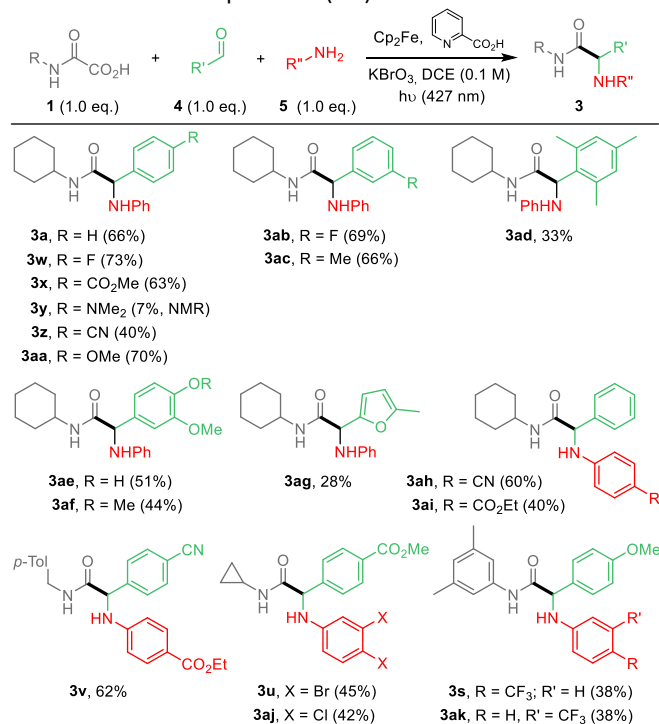
Scheme 1 Photocatalyzed Cp_2Fe -mediated addition of oxamic acids onto imines. Oxamic acid scope.



Scheme 2 Photocatalyzed Cp_2Fe -mediated addition of oxamic acids onto imines. 2-component strategy.

We then decided to implement the methodology by developing a more practical 3-component approach to extend the scope of application and potentially enable future automation of this reaction. Optimization of the process was carried out, using oxamic acid **1a**, benzaldehyde **4a** and aniline **5a** to afford α -aminoacid amide **3a** (ESI). The best yield was obtained using a 1.0:1.3:1.3 ratio of **1a/4a/5a** (Table S1, ESI). However, due to purification issues, conditions using 1.0/1.0/1.0 ratio were finally retained and applied to the 3-component process as summarized in Scheme 3. Compounds **3** were thus generally accessible in moderate to good yields. The 3-component approach compares well with the 2-component

version in terms of yields (Scheme 2 vs 3). As above, reaction conditions are compatible with various substituents and functional groups on arene moieties, including free OH, halogens, esters, nitriles and fluorine-containing substituents. **3y** having an amino substituent on the aldehyde fragment was observed in ^1H NMR but could not be isolated pure. Finally aliphatic aldehydes and aliphatic or benzylamines as well as sulfonylamines (not shown) were tested and did not provide the desired addition products (ESI).



Scheme 3 Photocatalyzed Cp_2Fe -mediated addition of oxamic acids onto imines. 3-component strategy.

Several control experiments were finally carried out to get mechanistic insights (ESI). For instance, reaction between **1a** and **2a** under standard conditions, but in the presence of TEMPO, did not provide **3a**, suggesting that the process follows a radical pathway. Finally, addition of 1,1-diphenylethylene to **1a** and **2a** under conditions above, led to a mixture in which the product resulting from the carbamoyl addition onto the olefin was isolated in 33% yield, indicating that a carbamoyl radical was generated during the process. On the basis of the above results and previous reports,^{11,12b} a tentative mechanism is finally proposed in Figure 2. Cp_2Fe and 2-picolinic acid likely provides mixed Cp_2Fe -picolinate complexes, which upon oxidation with KBrO_3 generate the catalytically active species, i.e. Fe(III)Ln .¹⁵ The latter then combines with oxamic acid **1** to afford the iron-carboxylate **I**, which suffers a photoactivated Ligand to Metal Charge Transfer (LMCT) leading to carboxyl radical **II** and Fe(II)Ln .¹⁶⁻¹⁸ Decarboxylation of **II** then forms the carbamoyl radical **III**, which can add to the imine **IV**, activated by a Brønsted (TFA, picolinic acid, oxamic acid) or a Lewis acid (BF_3 or Fe(III)Ln) to provide the cation-radical **V**. The latter may finally be reduced by Fe(II)Ln (path a), to give upon protonation the final α -aminoacid amide **3**, regenerating Fe(III)Ln .¹⁹ Oxidation potentials of +0.44 V (vs SCE)²⁰ and in the range +0.6V to +0.9 V (vs SCE)²¹ in CH_3CN respectively for $\text{Cp}_2\text{Fe}/\text{Cp}_2\text{Fe}^+$ and $\text{ArNH}_2^+/\text{ArNH}_2$ indicate that **V** may effectively be reduced to provide **3** and regenerate Fe(III)Ln . However the very close potential values may also explain the

recourse to an external source of oxidant to maintain the catalytic cycle. It is worth mentioning that additional experiments using Cp_2Fe^+ as a catalyst for the reaction between **1a** and **2a**, in the absence of KBrO_3 , led to **3a** in 52% yield, further supporting the catalytic cycle proposed in Figure 2. In the absence of a Brønsted acid, Fe(III)Ln and Fe(II)Ln species likely play a dual role in the catalytic cycle, the former as an oxidant of the oxamate **I** and both as Lewis acids, to activate the imine partner,¹⁴ which does not react in the absence of acid activation (*vide supra*).¹² The need for 0.5 eq. of KBrO_3 to reoxidize Fe(II)Ln into Fe(III)Ln may also be required as to maintain sufficient Fe(III) in the catalytic cycle (path b), as Fe(III) is known to bind strongly to nitrogen,¹⁴ preventing the restoration of the catalytic cycle. Further studies are ongoing in our laboratory to clarify this point.

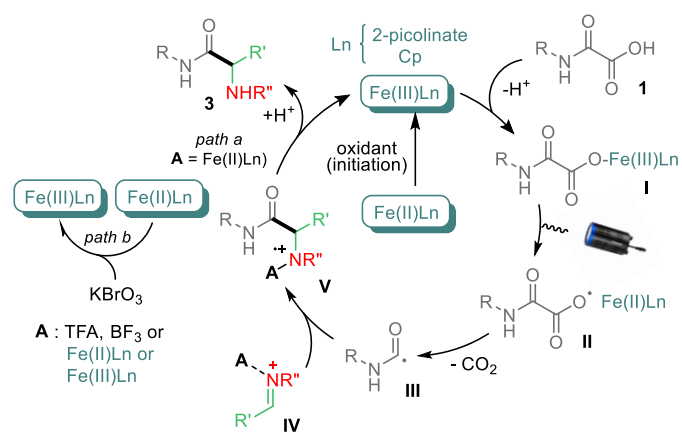


Figure 2 Mechanism of the photocatalyzed Cp_2Fe -mediated addition of oxamic acids onto imines.

In summary, we reported a straightforward photoactivated ferrocene-mediated addition of oxamic acids onto imines, which provides a broad range of α -aminoacid amides in good yields. The process may be carried out on pre-formed imines or by simply mixing aldehydes, amines and oxamic acids, in the presence of the iron-complex catalyst. The reaction proceeds through the formation of a nucleophilic carbamoyl radical species generated through a LMCT from an oxamate- Fe(III) intermediate. Iron complexes are believed to play a dual role, both as oxidant of the oxamic acid and as Lewis acid to activate the imine partner. The methodology, which uses readily available starting materials, catalyst and oxidant proceeds under mild conditions and should thus find useful for synthetic applications.

Notes and references

- (a) L. Friedman and H. Shechter, *Tetrahedron Lett.*, 1961, **2**, 238; (b) D. Elad and J. Rokach, *J. Org. Chem.*, 1964, **29**, 1855; (c) W.-P. Mai, G.-C. Sun, J.-T. Wang, G. Song, P. Mao, L.-R. Yang, J.-W. Yuan, Y.-M. Xiao and L.-B. Qu, *J. Org. Chem.*, 2014, **79**, 8094; (d) Q. Jiang, J. Jia, B. Xu, A. Zhao and C.-C. Guo, *J. Org. Chem.*, 2015, **80**, 3586; (e) S. Fujiwara, Y. Shimizu, T. Shin-ike and N. Kambe, *Org. Lett.*, 2001, **3**, 2085; (f) H. Wang, L.-N. Guo, S. Wang and X.-H. Duan, *Org. Lett.*, 2001, **17**, 3054; (g) S. B. Herzon and A. G. Myers, *J. Am. Chem. Soc.*, 2005, **127**, 5342; (h) A. F. Bella, L. V. Jackson and J. C. Walton, *Org. Biomol. Chem.*, 2004, **2**, 421; (i) R. S. Grainger, M. Betou, L. Male, M. B. Pitak and S. J. Coles, *Org. Lett.*, 2012, **14**, 2234; (j) R. S. Grainger and E. J. Welsh, *Angew. Chem. Int. Ed.*, 2007, **46**, 5377; (k) M. Betou, L. Male, J. W. Steed

- and R. S. Grainger, *Chem.-Eur. J.*, 2014, **20**, 6505; (l) A. Millan-Ortiz, G. Lopez-Valdez, F. Cortez-Guzman and L. D. Miranda, *Chem. Commun.*, 2015, **51**, 8345; (m) D. M. Kitcatt, K. A. Scott, E. Rongione, S. Nicolle and A.-L. Lee, *Chem. Sci.*, 2023, **14**, 9806.
- 2 J.-J. Wu, Y. Li, H.-Y. Zhou, A.-H. Wen, C.-C. Lun, S.-Y. Yao, Z. Ke and B.-H. Ye, *ACS Catal.*, 2016, **6**, 1263.
 - 3 (a) M. Yuan, L. Chen, J. Wang, S. Chen, K. Wang, Y. Xue, G. Yao, Z. Luo and Y. Zhang, *Org. Lett.*, 2015, **17**, 346; (b) W. F. Petersen, R. J. K. Taylor and J. R. Donald, *Org. Biomol. Chem.*, 2017, **15**, 5831; (c) S. Maiti, S. Roy, P. Ghosh, A. Kasera and D. Maiti, *Angew. Chem. Int. Ed.* 2022, **61**, e202207472; (d) V. Hutskalova, F. Bou Hamdan and C. Sparr, *Org. Lett.*, 2024, **26**, 2768; (e) D. Duan and L. Song, *Org. Chem. Front.*, 2024, **11**, 47.
 - 4 (a) F. Minisci, A. Citterio, E. Vismara and C. Giordano, *Tetrahedron*, 1985, **41**, 4157; (b) A. Hussain Jatoi, G. G. Pawar, F. Robert and Y. Landais, *Chem. Commun.*, 2019, **55**, 466; (c) D. T. Mooney, P. R. Moore and A.-L. Lee, *Org. Lett.* 2022, **24**, 8008.
 - 5 (a) C. Chatgililoglu, D. Crich, M. Komatsu and I. Ryu, *Chem. Rev.* 1999, **99**, 1991; (b) M. Ogbu, G. Kurtay, F. Robert and Y. Landais, *Chem. Commun.*, 2022, **58**, 7593; (c) B. T. Matsuo, P. H. R. Oliveira, E. F. Pissinati, K. B. Vega, I. S. de Jesus, J. T. M. Correia and M. Paixao, *Chem. Commun.*, 2022, **58**, 8322 and references therein.
 - 6 (a) V. G. Correia, J. C. Abreu, C. A. E. Barata and L. H. Andrade, *Org. Lett.*, 2017, **19**, 1060; (b) M. N. Sanabria, M. M. Hornink, V. G. Correia and L. H. Andrade, *Org. Process Res. Dev.*, 2020, **24**, 2288.
 - 7 (a) M. C. Quattrini, S. Fujii, K. Yamada, T. Fukuyama, D. Ravelli, M. Fagnoni and I. Ryu, *Chem. Commun.*, 2017, **53**, 2335; (b) I. Kim, G. Kang, K. Lee, B. Park, D. Kang, H. Jung, Y.-T. He, M.-H. Baik and S. Hong, *J. Am. Chem. Soc.*, 2019, **141**, 9239.
 - 8 E. P. Beato, D. Mazzarella, M. Balletti and P. Melchiorre, *Chem. Sci.*, 2020, **11**, 6312.
 - 9 (a) N. Alandini, L. Buzzetti, G. Favi, T. Schulte, L. Candish, K. Collins and P. Melchiorre, *Angew. Chem., Int. Ed.*, 2020, **59**, 5248; (b) L. Cardinale, M. O. Konev and A. Jacobi Von Wangelin, *Chem.-Eur. J.*, 2020, **26**, 8239.
 - 10 (a) G. G. Pawar, F. Robert, E. Grau, H. Cramail and Y. Landais, *Chem. Commun.*, 2018, **54**, 9337; (b) M. Ogbu, D. M. Bassani, F. Robert and Y. Landais, *Chem. Commun.*, 2022, **58**, 8802; (c) I. M. Ogbu, J. Lusseau, G. Kurtay, F. Robert and Y. Landais, *Chem. Commun.* 2020, **56**, 12226.
 - 11 G. Kurtay, J. Lusseau, F. Robert and Y. Landais, *Synlett*, 2024, **35**, 342.
 - 12 (a) N. Pastori, C. Greco, A. Clerici, C. Punta and O. Porta, *Org. Lett.*, 2010, **12**, 3898; (b) L. Cardinale, M.-O. W. S. Schmotz, M. O. Konev and A. Jacobi von Wangelin, *Org. Lett.*, 2022, **24**, 506 and references cited therein.
 - 13 (a) J. Chen and R. F. Cunico, *Tetrahedron Lett.*, 2003, **44**, 8025; (b) J. T. Reeves, Z. Tan, M. A. Herbage, Z. S. Han, M. A. Marsini, Z. Li, G. Li, Y. Xu, K. R. Fandrick, N. C. Gonnella, S. Campbell, S. Ma, N. Grinberg, H. Lee, B. Z. Lu and C. H. Senanayake, *J. Am. Chem. Soc.*, 2013, **135**, 5565.
 - 14 R. Tang, Z. Shao, J. Wang, Z. Liu, Y.-M. Li and Y. Shen, *J. Org. Chem.* 2019, **84**, 8177–8184 and references cited therein.
 - 15 (a) G. Balavoine, D. H. R. Barton, I. Boivin and A. Gref, *Tetrahedron Lett.* 1990, **31**, 659; (b) S. Tanaka, Y. Kon, A. Ogawa, Y. Uesaka, M. Tamura and K. Sato, *ChemCatChem*, 2016, **8**, 2930.
 - 16 (a) A. Sugimori and T. Yamada, *Bull. Chem. Soc. Jpn.*, 1986, **59**, 3911; (b) Z. Li, X. Wang, S. Xia and J. Jin, *Org. Lett.*, 2019, **21**, 4259; (c) G. Feng, X. Wang and J. Jin, *Eur. J. Org. Chem.*, 2019, 6728; (d) Y.-C.; Lu and J. G. West, *Angew. Chem. Int. Ed.*, 2023, **62**, e2022130; (e) G. A. Lutovsky, S. N. Gockel, M. W. Bundesmann, S. W. Bagley and T. P. Yoon, *Chem*, 2023, **9**, 1610; (f) S.-C. Kao, K.-J. Bian, X.-W. Chen, Y. Chen, A. A. Marti and J. G. West, *Chem. Catal.*, 2023, **3**, 100603. (g) M. Ding, S. Zhou, S. Yao, C. Zhu, W. Li and J. Xie, *Chin. J. Chem.*, 2024, **42**, 351-355. (h) S. Wang, T. Li, C. Gu, J. Han, C.-G. Zhao, C. Zhu, H. Tan and J. Xie, *Nat. Comm.*, 2022, **13**, 2432-2442.
 - 17 (a) J. K. Kochi, *J. Am. Chem. Soc.*, 1962, **84**, 2121–2127. (b) M. Treacy and T. Rovis, *J. Am. Chem. Soc.*, 2021, **143**, 2729–2735. (c) F. Julia, *ChemCatChem*, 2022, **14**, e2022009S.
 - 18 J. Chen and W. R. Browne, *Coord. Chem. Rev.*, 2018, **374**, 15-35.
 - 19 L. Zhu, P. Xiong, Z.-Y. Mao, Y.-H. Wang, X. Yan, X. Lu and H.-C. Xu, *Angew. Chem. Int. Ed.* 2016, **55**, 2226-2229.
 - 20 (a) D. Bao, B. Millare, W. Xia, B. G. Steyer, A. A. Gerasimenko, A. Ferreira, A. Contreras, and V. I. Vullev, *J. Phys. Chem. A* 2009, **113**, 1259–1267. (b) V. V. Pavlishchuk and A. W. Addison, *Inorg. Chim. Acta*, 2000, **298**, 97-102.
 - 21 A. K. V. Mruthunjaya and A. A. J. Torriero, *Molecules* 2023, **28**, 471