

Towards optimal spatio-temporal decomposition of control-related sum-of-squares programs

Vít Cibulka, Milan Korda, Tomas Hanis

▶ To cite this version:

Vít Cibulka, Milan Korda, Tomas Hanis. Towards optimal spatio-temporal decomposition of control-related sum-of-squares programs. International Journal of Robust and Nonlinear Control, 2024, 34 (18), pp.11847-11867. 10.1002/rnc.7596. hal-04737856

HAL Id: hal-04737856 https://hal.science/hal-04737856v1

Submitted on 17 Dec 2024

HAL is a multi-disciplinary open access archive for the deposit and dissemination of scientific research documents, whether they are published or not. The documents may come from teaching and research institutions in France or abroad, or from public or private research centers. L'archive ouverte pluridisciplinaire **HAL**, est destinée au dépôt et à la diffusion de documents scientifiques de niveau recherche, publiés ou non, émanant des établissements d'enseignement et de recherche français ou étrangers, des laboratoires publics ou privés.

RESEARCH ARTICLE



WILEY

Towards optimal spatio-temporal decomposition of control-related sum-of-squares programs

Vít Cibulka^{1,2} | Milan Korda^{1,2} | Tomáš Haniš¹

¹Department of Control Engineering, Faculty of Electrical Engineering, Czech Technical University in Prague, Prague, Czech Republic

²CNRS, Laboratory for Analysis and Architecture of Systems, Toulouse, France

Correspondence

Vít Cibulka, Department of Control Engineering, Faculty of Electrical Engineering, Czech Technical University in Prague, Prague, The Czech Republic. Email: cibulka.vitek@gmail.com

Funding information

Czech Science Foundation (GACR), Grant/Award Numbers: GA19-18424S, GA20-11626Y; National Research Foundation, Prime Minister's Office, Singapore under its Campus for Research Excellence and Technological Enterprise (CREATE) programme.; European Union, project ROBOPROX, Grant/Award Number: CZ.02.01.01/00/22_008/0004590; Grant Agency of the Czech Technical University in Prague, Grant/Award Number: SGS19/174/OHK3/3T/13

Abstract

This paper presents a method for calculating the Region of Attraction (ROA) of nonlinear dynamical systems, both with and without control. The ROA is determined by solving a hierarchy of semidefinite programs (SDPs) defined on a splitting of the time and state space. Previous works demonstrated that this splitting could significantly enhance approximation accuracy, although the improvement was highly dependent on the ad-hoc selection of split locations. In this work, we eliminate the need for this ad-hoc selection by introducing an optimization-based method that performs the splits through conic differentiation of the underlying semidefinite programming problem. We provide the differentiability conditions for the split ROA problem, prove the absence of a duality gap, and demonstrate the effectiveness of our method through numerical examples.

KEYWORDS

conic differentiation, polynomial control systems, polynomial optimization, region of attraction, sum-of-squares optimization

INTRODUCTION 1

This work addresses stability and reachability analysis on controlled nonlinear dynamical systems. The method used in this paper assesses these properties by calculating the Region of Attraction (ROA) of a given target set. The reachable set is obtained by reversing the time.

The majority of the currently used methods deal with autonomous systems, where the approximation of ROA is obtained from level sets of Lyapunov functions (see, e.g., Reference 1). In the case of polynomial systems, one can obtain the Lyapunov functions by solving a series of semidefinite programs (SDPs), similar to our method. However, these approaches do not consider control systems and are limited to the equilibria of the considered systems.

Abbreviations: LP, linear program; ROA, region of attraction; SDP, semi-definite program; SOS, sum of squares.

This is an open access article under the terms of the Creative Commons Attribution License, which permits use, distribution and reproduction in any medium, provided the

© 2024 The Author(s). International Journal of Robust and Nonlinear Control published by John Wiley & Sons Ltd.

This paper uses the works from References 2 and 3, which provide converging outer approximations of the ROA for controlled polynomial systems with respect to a given target set, not necessarily an equilibrium. The original version of this method, introduced in Reference 2, calculates the ROA by transforming the problem into an infinite-dimensional Linear Program (LP) on measures, whose dual is then relaxed into a problem on sum-of-squares polynomials of a given degree which can be equivalently written as an SDP.

The unsolved challenge of that approach was the rapid growth rate of the size of the SDP with respect to the degree of the used polynomials. The work³ provided a remedy for this issue in the form of spatio-temporal decomposition of the problem and its variables. The new problem was obtained by splitting the time and state space into several smaller subsets resulting in multiple smaller, interconnected SDPs of lower complexity. The work provided significant improvement in terms of time and memory demands, but left one question unanswered: How to split the time and state space?

This work is a step toward answering this question by proposing an optimization-based method for finding the split configuration. We use the recent work on conic differentiation⁴ to obtain a gradient of the related sum-of-squares problem with respect to the parametrization of the splits (e.g., the split positions). The parameters are then optimized by a first-order method. We provide the conditions for differentiability of the split problem and show the effectiveness of the method on the examples used in Reference 3.

This work can be seen as complementary to sparsity-based approaches for complexity reduction of the SDP-based methods ^{5–7} and could be combined with them. The same philosophy of splitting the state space can be applied to other problem classes amenable to these methods such as the invariant set ⁸ or invariant measure computation, ⁹ extreme values ¹⁰ or partial differential equations. ¹¹

Structure of the paper: Section 2 defines the Region of Attraction (ROA) and motivates this work. Section 3 presents the split ROA problem and the conditions for strong duality. The differentiation is described in Section 4 along with the proof of differentiability. The numerical results are in Section 5 and we conclude in Section 6.

Notation: The set of consecutive integers from 1 to n is denoted by \mathbb{Z}_n . The Lebesgue measure (the volume) of a set A is denoted by $\lambda(A)$.

2 | PROBLEM STATEMENT

We shall focus on the problem of calculating the region of attraction (ROA) of a controlled nonlinear dynamical system

$$\dot{x}(t) = f(t, x(t), u(t)), \quad t \in [0, T], \tag{1}$$

where $x(t) \in \mathbb{R}^n$ is the state vector, $u(t) \in \mathbb{R}^m$ is the control input vector, t is time, t > 0 is the final time and t = 0 is the vector field, which is assumed to be polynomial in variables t = 0 and t = 0. The state and control inputs are constrained to lie in basic semialgebraic sets

$$u(t) \in U := \{ u \in \mathbb{R}^m : g_j^U(u) \ge 0, j \in \mathbb{Z}_{n_U} \}, t \in [0, T],$$

$$x(t) \in X := \{ x \in \mathbb{R}^n : g_j^X(x) \ge 0, j \in \mathbb{Z}_{n_X} \}, t \in [0, T],$$

$$x(T) \in X_T := \{ x \in \mathbb{R}^n : g_j^{X_T}(x) \ge 0, j \in \mathbb{Z}_{N_{X_T}} \},$$

$$(2)$$

where $g_i^U(u)$, $g_i^X(x)$, and $g_i^{X_T}(x)$ are polynomials. The Region of Attraction (ROA) is then defined as

$$X_{0} = \{x_{0} \in X : \exists u(\cdot) \in L([0, T]; U)$$
s.t. $\dot{x} = f(t, x(t), u(t))$ a.e. on $[0, T]$,
$$x(0) = x_{0}, x(t) \in X \ \forall \ t \in [0, T], \ x(T) \in X_{T} \},$$

$$(3)$$

where "a.e." stands for "almost everywhere" with respect to the Lebesgue measure and L([0, T]; U) denotes the space of measurable functions from [0, T] to U.

The work² introduced an algorithm for calculating an outer approximation of the ROA, based on relaxing a polynomial optimization problem into a semidefinite program based on the sum-of-squares (SOS) techniques. In Reference 3, we improved the accuracy of the SOS relaxation by discretizing (or splitting) the time and state space thus allowing for tighter

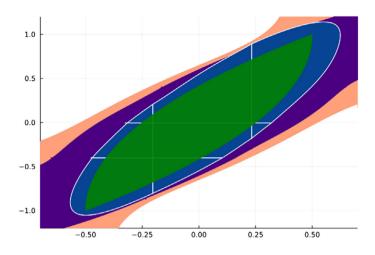


FIGURE 1 ROA approximations of the double integrator. The salmon approximation was obtained with degree 4 polynomials and no splits, the purple approximation with degree 4 polynomials and 4 equidistantly-placed splits, and the blue approximation with degree 4 polynomials and 4 splits with optimized positions. The green set is the ground truth. The memory demands for blue and purple are exactly the same.

approximations with favorable scaling properties. It was, however, unclear how to perform this splitting to obtain optimal results, which is the focus of this paper.

We build upon the algorithm from Reference 3, which increased the accuracy by splitting the sets X and [0, T] into multiple subsets, and consider the positions of splits as parameters that are then optimized using gradient descent. The following example shows the advantage of splitting the problem and then optimizing the splits.

2.1 | Motivation example

Let us motivate the idea of optimizing the split positions. Consider a simple double integrator system

$$\dot{x}_1 = x_2
\dot{x}_2 = u$$
(4)

with $X = [-0.7, 0.7] \times [-1.2, 1.2]$ and U = [-1, 1]. Figure 1 shows the difference between the original approach from Reference 2 (salmon), the improved version from Reference 3 (purple), and the version provided in this paper (blue). The real ROA is depicted in green. We can see that each version provides a significant improvement in accuracy. The most notable detail about the ROA calculated by the proposed algorithm (blue) is that it has exactly the same memory demands as the ROA calculated via the method³ (purple), which provides substantially worse estimation.

3 | DISCRETIZING TIME AND STATE SPACE

Although this work is mainly concerned with the SDP formulation of the ROA problem, we will first introduce the polynomial problem in order to give meaning to the parameters, which will be optimized through the SDP formulation.

We discretize the time axis as

$$[0,T] = \bigcup_{k=1}^{K-1} [T_k, T_{k+1}], \text{ where } T_1 = 0, T_K = T$$
(5)

and the state space as

$$X = \bigcup_{i=1}^{I} X_i, \tag{6}$$

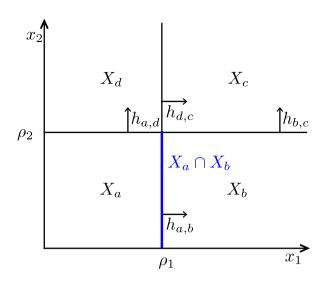


FIGURE 2 Illustration of the split sets X_i , the set boundaries $x_{a,b}$, their normal vectors $h_{a,b}$, and the parameter set θ_X , for which we get $\theta_X = \{\rho_1, \rho_2\}$ in this example.

where $K \ge 2$ is the number of time splits (including the boundaries) and I is the number of closed subsets X_i . In this work, we assume that the subsets X_i are created by splitting the state space into axis-aligned boxes. Therefore, the interiors of the sets X_i do not intersect but the sets can share a zero-volume boundary. Therefore the boundary between two neighboring cells X_a and X_b is $X_a \cap X_b$. The time-splits are the scalars T_k , excluding the fixed boundary terms; we denote this set as

$$\theta_T = \{T_2, \dots, T_{K-1}\}. \tag{7}$$

We define the set of all neighboring subsets X_i as

$$N_X := \{(a,b) : X_a \cap X_b \neq \emptyset\}. \tag{8}$$

The set of state-space parameters is denoted as θ_X and depends on the chosen parametrization of the splits. In this work, the state space is divided by hyperplanes which are formed by splitting the axes into intervals; this restricts the X_i 's to axis-aligned boxes as mentioned earlier. The locations of the splits are the parameters in θ_X . An illustration is provided in the Figure 2.

We shall now describe the steps required to turn the problem of finding the ROA into a semidefinite program (SDP). We will describe the polynomial formulation, then relax it via SOS, and then reformulate it as an SDP.

3.1 | Polynomial formulation

The outer approximation of the ROA X_0 can be obtained as a super-level set $\overline{X}_0 := \{x : v(0, x) \ge 0\}$ of a piece-wise polynomial

$$v(t,x) = \begin{cases} v_{1,1}(t_1, x_1) & \text{for } t \in [T_1, T_2], x \in X_1 \\ \dots \\ v_{i,k}(t_k, x_i) & \text{for } t \in [T_k, T_{k+1}], x \in X_i \\ \dots \\ v_{I,K-1}(t_{K-1}, x_I) & \text{for } t \in [T_{K-1}, T_K], x \in X_I \end{cases}$$

$$(9)$$

which is a solution to the problem

$$d_{s}^{\star} = \inf \sum_{i} \int_{X_{i}} w_{i}(x) d\lambda(x)$$
s.t. for all $i \in \mathbb{Z}_{I}, k \in \mathbb{Z}_{K-1}$ and
$$(a,b) \in N_{X}, x_{a,b} \in X_{a} \cap X_{b}$$

$$(\mathcal{L}v_{i,k})(t,x,u) \leq 0 \quad \forall (t,x,u) \in [T_{k}, T_{k+1}] \times X_{i} \times U$$

$$w_{i}(x) \geq v_{i,1}(0,x) + 1 \qquad \forall x \in X_{i}$$

$$v_{i,K-1}(T,x) \geq 0 \qquad \forall x \in X_{T}$$

$$w_{i}(x) \geq 0 \qquad \forall x \in X_{i}$$

$$v_{i,k}(T_{k+1},x) \geq v_{i,k+1}(T_{k+1},x) \qquad \forall x \in X_{i}$$

$$(v_{a,k}(t,x_{a,b}) - v_{b,k}(t,x_{a,b})) \cdot h_{a,b}^{\top} \qquad f(t,x_{a,b},u) \geq 0,$$

$$(10)$$

where the polynomials w_i and $v_{i,k}$ are the problem variables and $h_{a,b}$ is the normal vector of the boundary $X_a \cap X_b$, which is assumed to be element-wise positive. For more insight, we refer the reader to Reference 3.

The problem is parametrized by the time splits θ_T and the state splits θ_X (which define the boundaries $X_a \cap X_b$). Let us define the vector of the parameters as

$$\theta = \theta_T \cup \theta_X. \tag{11}$$

3.2 | Sum-of-squares relaxation

The SOS approximation of (10) reads

$$\inf \sum_{i} \mathbf{w}_{i}^{\mathsf{T}} l_{i}$$

s.t. for all
$$i \in \mathbb{Z}_{I}$$
, $k \in \mathbb{Z}_{K-1}$ and $(a,b) \in N_{X}$

$$- (\mathcal{L}v_{i,k})(z) = q_{i,k}(z) + \mathbf{s}_{i,k}^{\tau}(z)^{\mathsf{T}} \mathbf{g}_{k}^{\tau}(t) + \mathbf{s}_{i,k}^{X}(z)^{\mathsf{T}} \mathbf{g}_{i,k}^{X}(x) + \mathbf{s}_{i,k}^{U}(z)^{\mathsf{T}} \mathbf{g}^{U}(u)$$

$$w_{i}(x) - v_{i,k}(0,x) - 1 = q_{0_{i,k}}(x) + \mathbf{s}_{i,k}^{0}(x)^{\mathsf{T}} \mathbf{g}_{i}^{X}(x)$$

$$v_{i,K}(T,x) = q_{i}^{T}(x) + \mathbf{s}_{i}^{X_{T}}(x)^{\mathsf{T}} \mathbf{g}_{i}^{X_{T}}(x)$$

$$w_{i}(x) = q_{i}^{w}(x) + \mathbf{s}_{i}^{w}(x)^{\mathsf{T}} \mathbf{g}_{i}^{X}(x)$$

$$v_{i,k}(T_{k+1},x) - v_{i,k+1}(T_{k+1},x) = q_{i,k}^{\tau}(x) + \mathbf{s}_{i,k}^{t}(x)^{\mathsf{T}} \mathbf{g}_{i}^{X}(x)$$

$$(v_{a,k}(t,x_{a,b}) - v_{b,k}(t,x_{a,b})) = q_{k,a,b}^{1}(z) + \sum_{j=1}^{n_{X}} s_{j,k,a,b}^{1}(z) h_{a,b}^{\mathsf{T}} f_{j}(t,x_{a,b},u) + s_{k,a,b}^{a_{1}}(z) \mathbf{g}_{k,a,b}^{a_{1}}(z)$$

$$(v_{b,k}(t,x_{a,b}) - v_{a,k}(t,x_{a,b})) = q_{k,a,b}^{2}(z) - \sum_{i=1}^{n_{X}} s_{j,k,a,b}^{2}(z) h_{a,b}^{\mathsf{T}} f_{j}(t,x_{a,b},u) + s_{k,a,b}^{a_{2}}(z) \mathbf{g}_{k,a,b}^{a_{2}}(z),$$

where $z = [t, x, u]^T$, $w_i(x)$ and $v_{i,k}(t, x)$ are polynomials, \mathbf{w}_i is a vector of coefficients of $w_i(x)$ and l_i is a vector of Lebesgue measure moments indexed with respect to the same basis as the coefficients of w_i . The decision variables in the problem are the polynomials $v_{i,k}$ and w_i as well as sum-of-squares multipliers q, s and s. The symbols \mathbf{g}_i^X , $\mathbf{g}_i^{X_T}$, \mathbf{g}_i^U and \mathbf{g}_k^τ denote the column vectors of polynomials describing the sets $X_i, X_T \cap X_i$, U and $[T_k, T_{k+1}]$ in that order. The degrees of all polynomial decision variables are chosen such that the degrees of all polynomials appearing in (12) do not exceed a given relaxation order d. This is a design parameter controlling the accuracy of the approximation.

The outer approximation of the ROA of degree d is defined by the piece-wise polynomial v^d as

$$X_d = \{x | v^d(0, x) \ge 0\}. \tag{13}$$

It is worth mentioning that if some splits coincide and create a "degenerate" subset X_d , the subset will simply lose dimensions; in the most extreme case it will become a point, which is still a valid semi-algebraic set and no special treatment is necessary.

3.3 | Strong duality

We shall now show that the splitting does not break the strong duality property of the original, non-split ROA problem. The infinite-dimensional setting is addressed later in Theorem 1. Here we focus on the strong duality of the relaxed problem (12), for which we use the general proof from Reference 12. To use the results from Reference 12, we need to show that our problem can be written as the augmented version of the generalized moment problem (GMP)

$$p_{\text{GMP}}^{\star} = \sup \int \mathbf{cd} \boldsymbol{\mu}$$
s.t.
$$\int \mathbf{\Phi}_{\alpha} d\boldsymbol{\mu} = a_{\alpha} \quad \alpha \in \mathbb{A}$$

$$\int \mathbf{\Psi}_{\beta} d\boldsymbol{\mu} \leq b_{\beta} \quad \beta \in \mathbb{B}$$

$$\boldsymbol{\mu} \in \mathcal{M}(\mathbf{K}_{1})_{+} \times \cdots \times \mathcal{M}(\mathbf{K}_{N})_{+},$$
(14)

where $\mathcal{M}(\mathbf{K}_i)_+$ is a set of positive measures supported on a set \mathbf{K}_i , \mathbb{A} and \mathbb{B} are index sets, a_{α} and b_{β} are scalars, $\mathbf{\Phi}_{\alpha} = \begin{bmatrix} \Phi_{\alpha_1} & \cdots & \Phi_{\alpha_N} \end{bmatrix}^{\mathsf{T}}$ is a vector of polynomials and similarly for $\mathbf{\Psi}_{\beta}$ and \mathbf{c} . The vector notation is to be understood as

$$\int \mathbf{\Phi}_{\alpha} d\mathbf{\mu} = \sum_{p=1}^{N} \int \Phi_{\alpha_{p}} d\mu_{p}$$
 (15)

The primal of (10) reads

$$p_{s}^{\star} = \sup \sum_{i} \int_{X_{i}} 1 d\mu_{T_{1}}^{i}$$
s.t. $\mu_{T_{1}}^{i} + \hat{\mu}_{0}^{i} = \lambda$

$$- \mathcal{L}' \mu_{k}^{i} + (\mu_{T_{k+1}}^{i} \otimes \delta_{i=T_{k+1}}) - (\mu_{T_{k}}^{i} \otimes \delta_{t=T_{k}})$$

$$+ \sum_{b \in N_{X_{i}}^{\text{out}}} (h_{i,b}^{\mathsf{T}} f)' \mu_{k}^{i \cap b} - \sum_{a \in N_{X_{i}}^{\text{in}}} (h_{a,i}^{\mathsf{T}} f)' \mu_{k}^{a \cap i} = 0$$

$$\forall (t, x, u) \in [T_{k}, T_{k+1}] \times X_{i} \times U$$

$$\mu_{k}^{i} \in \mathcal{M}([T_{k}, T_{k+1}] \times X_{i} \times U)_{+} \qquad \forall (i, k) \in \mathbb{Z}_{I} \times \mathbb{Z}_{K-1}$$

$$\mu_{T_{k}}^{i} \in \mathcal{M}(X_{i})_{+} \qquad \forall i \in \mathbb{Z}_{I}$$

$$\mu_{T_{K-1}}^{i} \in \mathcal{M}(X_{i})_{+} \qquad \forall i \in \mathbb{Z}_{I}$$

$$\mu_{k}^{a \cap b} \in \mathcal{M}([T_{k}, T_{k+1}] \times (X_{a} \cap X_{b}) \times U)_{+}$$

$$\forall (k, (a, b)) \in \mathbb{Z}_{K-1} \times N_{X},$$

$$(16)$$

with decision variables $\mu_{T_k}^i$, $\hat{\mu}_0^i$, μ_k^i , and $\mu_k^{a \cap b}$. The normal vector $h_{a,b}$ of the boundary $X_a \cap X_b$ is element-wise positive. The set $N_{X_i}^{in}$ contains indices of neighbours of X_i , such that the normal of their common boundary $h_{\cdot,i}$ points to X_i . Similarly for $N_{X_i}^{out}$ in the opposite direction. For our specific case of splits along the axes and element-wise positive normal vectors, we can write

$$N_{X_{i}}^{\text{in}} = \{ a \in \mathbb{Z}_{I} : X_{i} \cap X_{a} \neq 0, h_{a,i}^{\top}(x_{i} - x_{a}) \geq 0 \}$$

$$N_{X_{i}}^{\text{out}} = \{ b \in \mathbb{Z}_{I} : X_{i} \cap X_{b} \neq 0, h_{i,b}^{\top}(x_{i} - x_{b}) \leq 0 \}.$$
(17)

Considering polynomial test functions $\Psi_1 = \Psi_1(x)$ and $\Psi_2 = \Psi_2(t,x)$, we can write the equality constraints of (16) as

$$\int \Psi_1 \mathrm{d}\mu_{T_1}^i + \int \Psi_1 \mathrm{d}\hat{\mu}_0^i = \int \Psi_1 \mathrm{d}\lambda \tag{18}$$

and

$$\int \mathcal{L}\Psi_{2} d\mu_{k}^{i} + \int \Psi_{2}(T_{k+1}, \cdot) d\mu_{T_{k+1}}^{i} - \int \Psi_{2}(T_{k}, \cdot) d\mu_{T_{k}}^{i} + \sum_{b \in N_{X_{i}}^{\text{out}}} \int h_{i,b}^{\mathsf{T}} f \Psi_{2} d\mu_{k}^{i \cap b} - \sum_{a \in N_{X_{i}}^{\text{in}}} \int h_{a,i}^{\mathsf{T}} f \Psi_{2} d\mu_{k}^{a \cap i} = 0.$$
(19)

Since $\int \Psi_1 d\lambda$ is a constant and f is assumed to be polynomial, we can see that (16) fits the general description (14). To use the results from Reference 12 for showing strong duality of the relaxation (12), we must satisfy the following two assumptions.

Assumption 1. The description of the sets \mathbf{K}_i in (14) contains the ball constraint $g_{B_i}(x) = R_B^2 - ||x||^2$, such that $\mathbf{K}_i \subset \{x : g_{B_i}(x) \ge 0\}$.

Although the problem (10) does not contain the ball constraints in the presented form, they can be easily added without changing the optimal value to ensure the strong duality of the problem.

Note that if the subset K_i is a hypercube, it is usually described by $g_{K_i,p}(x) = R_p^2 - ||x_p||^2$ for all $p = 1 \dots n$; in this case, the redundant ball constraint is not needed.

Assumption 2. All $h_a^{\top} f$ are nonzero on the boundary $X_a \cap X_b$ for all $(a, b) \in N_X$ and $u \in U$.

Lemma 1. If Assumption 2 is satisfied, the set X is connected, and $h_{a,b}^{\top}f$ is nonzero on the splits, then the feasible set of (16) is bounded, that is, there exists a constant C > 0 such that $\int 1 d\mu < C$ for all measures μ appearing in (16).

Proof. To prove that all masses are bounded, we first sum the equations of (16) over time and space, which eliminates the additional boundary measures introduced by the time and space splits respectively. This will give us a similar situation as in the original work² and simplify the proof for the boundary measures. We shall denote $\int 1 d\mu$ as mass(μ).

The first constraint $\mu_{T_1}^i + \hat{\mu}_0^i = \lambda$ implies that p_s^* is bounded and $\mu_{T_1}^i$ and $\hat{\mu}_0^i$ are bounded.

By summing the second constraint over all i and k we obtain

$$\sum_{i} \mu_{T_{K-1}}^{i} \otimes \delta_{t=T_{K-1}} = \sum_{i,k} \mathcal{L}' \mu_{k}^{i} + \sum_{i} \mu_{T_{1}}^{i} \otimes \delta_{t=0}$$
 (20)

A test function $\Psi(t, x) = 1$ then gives us

$$\sum_{i} \text{mass}(\mu_{T_{K-1}}^{i}) = \sum_{i} \text{mass}(\mu_{T_{1}}^{i}), \tag{21}$$

meaning that $\mu^i_{T_{K-1}}$ are bounded.

0991239, 2024, 18, Downloaded from https://onlinelibrary.wiley.com/doi/10.1002/rnc.7596 by Cochrane France, Wiley Online Library on [17/12/2024]. See the Terms and Conditions (https://onlinelibrary.wiley.com/

on Wiley Online Library for rules of use; OA articles are governed by the applicable Creative Commons License

With a test function $\Psi(t, x) = t$ we obtain

$$T\sum_{i} \text{mass}(\mu_{T_{K-1}}^{i}) = \sum_{i,k} \text{mass}(\mu_{k}^{i})$$
(22)

which shows that μ_k^i are bounded.

Let us sum the second constraint over all *i* for some time k = s

$$-\sum_{i} \mathcal{L}' \mu_{s}^{i} + \sum_{i} (\mu_{T_{s+1}}^{i} \otimes \delta_{t=T_{s+1}}) - \sum_{i} (\mu_{T_{s}}^{i} \otimes \delta_{t=T_{s}}) = 0,$$
(23)

with a test function $\Psi(t, x) = 1$ we obtain

$$\sum_{i} \operatorname{mass}(\mu_{T_s}^i) = \sum_{i} \operatorname{mass}(\mu_{T_{s+1}}^i). \tag{24}$$

Since $\mu_{T_1}^i$ are bounded, $\mu_{T_2}^i$ are bounded as well; by induction all $\mu_{T_s}^i$ are bounded.

To show the boundedness of the remaining measures $\mu_k^{a \cap b}$ let us first introduce the following sets of indices:

$$\mathcal{P}(h,i) := \{ p \in \mathbb{Z}_I | \forall x_i \in X_i \quad \exists x_p \in X_p : h^{\mathsf{T}} x_p \le h^{\mathsf{T}} x_i \}, \tag{25}$$

$$\mathcal{E}(h,i) := \{ p \in \mathbb{Z}_I | \forall x_i \in X_i \quad \exists x_p \in X_p : h^{\mathsf{T}} x_p = h^{\mathsf{T}} x_i \}.$$
 (26)

By summing the second constraint over the indices $\mathcal{P}(h,i)$, we will be left only with the boundary measures μ_k^{ro} : corresponding to the normal vectors in the direction of h, their indices are characterized by the set $\mathcal{E}(h,i)$. For convenience, we also define the set of tuples

$$\mathcal{E}_{\mathbf{n}}(h,i) := \{ (i,j) \in \mathbb{Z}_{r}^{2} | \forall i \in \mathcal{E}(h,i) \quad \exists X_{j} : h_{i,j} = h \}, \tag{27}$$

which contains the set indices $\mathcal{E}(h, i)$ and indices of their connecting neighbours in the direction h. See Figure 3 for graphical representation.

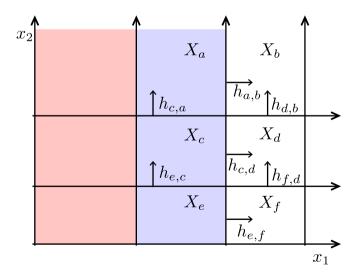


FIGURE 3 Example of split state-space. For the set X_d it holds $N_{X_d}^{\text{in}} = \{c, f\}$, $N_{X_d}^{\text{out}} = \{b\}$. The blue area is the set $X_{\text{blue}} = \bigcup_{i \in \mathcal{E}(h_{a,b},a)} X_i$ and both the red and blue areas together are the set $X_{\text{red}} \cup X_{\text{blue}} = \bigcup_{i \in \mathcal{P}(h_{a,b},a)} X_i$. The set $\mathcal{E}_n(h_{a,b},a)$ is equal to $\{(a,b),(c,d),(e,f)\}$. Note that $\mathcal{P}(h_{a,b},a) = \mathcal{P}(h_{c,d},c) = \mathcal{P}(h_{e,f},e)$, similarly for $\mathcal{E}(\cdot,\cdot)$ and $\mathcal{E}_n(\cdot,\cdot)$.

Let us fix time as k = s and focus only on space. We shall show the boundedness of a measure $\mu_s^{a \cap b}$ which corresponds to the normal vector $h_{a,b}$. Let us sum the equations corresponding to time s and the space indices $\mathcal{P}(h_{a,b},a)$, with a test function $\Psi(t,x) = 1$ we obtain

$$0 + \sum_{i \in \mathcal{P}(h_{a,b},a)} \left(\operatorname{mass}(\mu_{T_{s+1}^i}) - \operatorname{mass}(\mu_{T_s^i}) \right)$$

$$+ \sum_{(i,j) \in \mathcal{E}_n(h_{a,b},a)} \int h_{i,j}^{\mathsf{T}} f d\mu_s^{i \cap j} = 0,$$

$$(28)$$

where all the normal vectors have the same direction, i.e. $h_{i,j} = h_{a,b}$. The normal vectors with directions different from $h_{a,b}$ have been summed out since they all appear in $\mathcal{P}(h_{a,b},a)$ exactly twice with opposite signs (once as incoming and once as outgoing vector). We can rewrite the Equation (28) as

$$0 + \sum_{i \in \mathcal{P}(h_{a,b},a)} \left(\operatorname{mass}(\mu_{T_{s+1}^i}) - \operatorname{mass}(\mu_{T_s^i}) \right)$$

$$+ \int h_{a,b}^{\top} f d\mu_s^{\mathcal{E}} = 0,$$

$$(29)$$

where

$$\mu_s^{\mathcal{E}} = \sum_{(i,j)\in\mathcal{E}_n(h_{\sigma,b},a)} \mu_s^{i\cap j}.$$
 (30)

Since the top part of (29) is bounded, the integral $\int h_{a,b}^{\mathsf{T}} f d\mu_s^{\mathcal{E}}$ is also bounded. The measure $\mu_s^{\mathcal{E}}$ is supported on a intersection of X and a hyperplane with normal vector $h_{a,b}$. Using the assumptions on connected X and that $h_{a,b}^{\mathsf{T}} f$ is nonzero on the support of $\mu_s^{\mathcal{E}}$, we can conclude that $\mu_s^{\mathcal{E}}$ is bounded.

This implies boundedness of all the measures $\mu_s^{i\cap j}$ from (30), since they all have the same sign. Due to the construction of the set $\mathcal{E}(h_{a,b},a)$, the measure $\mu_s^{a\cap b}$ is trivially one of the measures $\mu_s^{i\cap j}$ and is therefore bounded.

This procedure can be done for all the measures $\mu_k^{a \cap b}$.

We can now conclude that under the assumption of

$$(h_{a,b}^{\mathsf{T}}f)(t,x,u) \neq 0 \quad \text{on } [0,T] \times X_{a,b} \times U \quad \forall (a,b) \in N_X,$$

$$\tag{31}$$

the feasible set of (16) is bounded.

Theorem 1. If Assumption 2 holds then there is no duality gap between (10) and (16), that is, $d_s^* = p_s^*$.

Proof. The proof is based on classical infinite-dimensional LP duality theory result, ¹³ theorem 3.10, following the same arguments as in Reference 2, theorem 2. The key ingredients to these arguments are the boundedness of masses established in Lemma 1 and the continuity of the operators \mathcal{L}' appearing in (16) that holds trivially.

Lemma 2. The SOS relaxation (12) of (10) and its dual, the moment relaxation (not presented) of (16), have zero duality gap if Assumptions 1 and 2 hold.

Proof. The proof follows directly from Reference 12, proposition 6, where the only missing part is boundedness of the masses of the relaxed problem, which follows from boundedness of masses of (16) since the proof of the boundedness of the masses of (16) in Lemma 1 uses only constant or linear test functions.

4 | SDP DIFFERENTIATION

We will consider the SDP in the form of a primal-dual pair, parametrized by θ . To stay consistent with the usual notation, we shall abuse ours and use x as a vector of decision variables in the context of semidefinite programming.

$$p^{\star}(\theta) = \min c(\theta)^{\mathsf{T}} x \quad d^{\star}(\theta) = \min b(\theta)^{\mathsf{T}} y$$
s.t. $A(\theta)x + s = b(\theta)$ s.t. $A^{\mathsf{T}}(\theta)y + c = 0$

$$s \in \mathcal{K} \qquad y \in \mathcal{K}^{\star},$$
(32)

with variables $x \in \mathbb{R}^n$, $y \in \mathbb{R}^m$, and $s \in \mathbb{R}^m$ with data $A \in \mathbb{R}^{m \times n}$, $b \in \mathbb{R}^m$, and $c \in \mathbb{R}^n$. We can assume strong duality due to the Lemma 2 and therefore $p^* = -d^*$. The KKT conditions are

$$Ax + s = b, A^{\mathsf{T}} v + c = 0, s^{\mathsf{T}} v = 0, s \in \mathcal{K}, v \in \mathcal{K}^{\star}. \tag{33}$$

Notice that the conic constraints do not depend on θ , this reflects the fact that neither the number of the split regions X_i nor the number of the time splits T_k changes.

We can describe the (primal) SDP concisely as a function of θ as

$$p^{\star}(\theta) = S(A(\theta), b(\theta), c(\theta)) = S(\mathcal{D}(\theta)), \tag{34}$$

where $\mathcal{D}(\theta)$ is a shorthand for all the program data depending on θ . The goal of this paper is to find a (sub)optimal set of parameters θ^* such that

$$\theta^* = \underset{\theta}{\operatorname{argmin}} S(\theta). \tag{35}$$

Note that we are dealing with multiple meanings for the optimal value p^* ; let us clarify that $p^*(\theta)$ is the minimal objective value of (32) for *some* parameters θ , while $p^*(\theta^*)$ is the minimal objective value for the optimal parameters θ^* which is what we are after. In the context of ROA, $p^*(\theta^*)$ corresponds to the ROA with optimal splits.

We shall tackle (35) by assuming differentiability of S which will be rigorously proven later, in Lemma 3. Assuming an existing gradient, we can search for θ^* via a first-order method, which iteratively updates the parameters θ by using the gradient of s as

$$\theta_{k+1} = \theta_k - \gamma \nabla S(\mathcal{D}(\theta)) \tag{36}$$

for some initial guess θ_0 (e.g., obtained from the recommendations in Reference 3) and a stepsize γ . The stepsize can be a function of k and/or some internal variables of the concrete gradient descent algorithm. The following section will present two ways of calculating $\nabla S(\mathcal{D}(\theta))$.

The parameter θ is considered to be a column vector of size n_{θ} . The perturbation of the vector θ in direction k is

$$\theta + \epsilon_{\theta} e_{k} = \begin{bmatrix} \theta_{1} \\ \vdots \\ \theta_{k} + \epsilon_{k} \\ \vdots \\ \theta_{n_{\theta}} \end{bmatrix}$$

$$(37)$$

where e_k is the kth vector of standard base, containing 1 at kth coordinate and 0 everywhere else. The scalar ϵ_k is the perturbation size.

The object $\mathcal{D}(\theta)$ is to be understood as a vector of all the SDP data, for example

$$D = [A_{1,1}, \dots, A_{m,n}, b_1, \dots, b_m, c_1, \dots, c_n]^{\mathsf{T}}, \tag{38}$$

where we dropped the dependence on θ to lighten up the notation.

Methods for finding the derivative 4.1

Finite differences 4.1.1

The estimate of the derivatite of (34) at the point θ in the direction e_k is

$$\frac{\text{deltaS}}{\text{delta}\theta_k} = \frac{S(D(\theta + \epsilon_f e_k)) - S(D(\theta))}{\epsilon_f},\tag{39}$$

where the step ϵ_f is a free parameter. The gradient is then estimated as

$$deltaS = \begin{bmatrix} \frac{deltap^{\star}}{delta\theta_{1}} & \cdots & \frac{deltap^{\star}}{delta\theta_{n_{\theta}}} \end{bmatrix}$$
(40)

4.1.2 Analytical derivative

The gradient of S can be written as

$$\nabla S(\mathcal{D}(\theta)) = \frac{\mathrm{d}S(\mathcal{D})}{\mathrm{d}\theta} = \frac{\mathrm{d}S}{\mathrm{d}\mathcal{D}} \frac{\mathrm{d}\mathcal{D}}{\mathrm{d}\theta}.\tag{41}$$

The first fraction $\frac{\mathrm{d}S}{\mathrm{d}D}$ signifies how the problem solution changes with respect to the input data. This problem has been tackled in Reference 4 for general conic programs; here we shall address some specific issues tied to SOS-based SDPs.

The second fraction $\frac{\mathrm{d}D}{\mathrm{d}\theta}$ shows how the problem data changes with the parameters θ . Modern tools (YALMIP, ^{14,15}) GloptiPoly, ¹⁶ The sum of Squares Programming for Julia, ^{17,18}) allows the user to write directly the polynomial problem (10) or its SOS representation, alleviating the need for constructing the problem data (A, b, c) directly. Despite the undeniable advantages this abstraction brings, it makes it more difficult to work on the problem data directly, since these parsers are usually not created to be autodifferentiable. For this reason, we shall estimate the derivatives dD numerically, striking a tradeoff between convenience and accuracy.

For example, sensitivity to θ_k is obtained as

$$\frac{\partial \mathcal{D}}{\partial \theta_k} = \frac{1}{|P_{\epsilon}|} \sum_{\epsilon \in P_{\epsilon}^k} \frac{\mathcal{D}(\theta + \epsilon e_k) - \mathcal{D}(\theta)}{\epsilon},\tag{42}$$

where $P_{\epsilon}^k = \{-\epsilon_d, \dots, \epsilon_d\}$ is a set of perturbation steps sizes of the parameter θ in the direction k. Each evaluation of \mathcal{D} is to be understood as a call to one of the aforementioned programming tools which constructs (32) from (10).

The following subsection will explain how to obtain the derivative $\frac{ds}{dR}$

\mid Obtaining $\frac{dS}{dD}$ 4.1.3

This subsection summarizes the approach listed in References 4 and 19, while focusing on the specific case of the SOS-based SDPs. The generic approach presented in Reference 4 is not immediately usable for our concrete problem, therefore we shall provide some remedies in the following subsections.

We shall first quickly review the generic approach in Reference 4. In the following text, Π_A shall denote a projection onto the set \mathcal{A} and Π a projection onto $\mathbb{R}^n \times \mathcal{K}^* \times \mathbb{R}_+$. We shall also drop the dependence on θ to lighten up the notation. Lastly, we abuse our notation again and use v and w to denote vectors corresponding to the primal-dual solution of (32) in the context of semidefinite programs.

The derivative of the solution can be written as

$$d(S) = d(c^{\mathsf{T}}x) = dc^{\mathsf{T}} + c^{\mathsf{T}}dx = db^{\mathsf{T}}y + bdy, \tag{43}$$

099 1239, 2024, 18, Downloaded from https://onlinelibrary.wiley.com/doi/10.1002/rnc.7596 by Cochrane France, Wiley Online Library on [17/1/21024]. See the Terms and Conditions (https://onlinelibrary.wiley.com/terms-and-conditions) on Wiley Online Library for rules of use; OA articles are governed by the applicable Creative Commons. License and Conditions (https://onlinelibrary.wiley.com/terms-and-conditions) on Wiley Online Library for rules of use; OA articles are governed by the applicable Creative Commons. License are governed by the applicable Creative Commons.

where the primal-dual derivatives are obtained as

$$\begin{bmatrix} dx \\ dy \end{bmatrix} = \begin{bmatrix} du - x^{\mathsf{T}} dw \\ d\Pi_{\mathcal{K}^{\star}}(v)^{\mathsf{T}} dv - y^{\mathsf{T}} dw \end{bmatrix}, \tag{44}$$

where the variables u, v, and w are related to the solution by

$$z = \begin{bmatrix} x \\ y - s \\ 1 \end{bmatrix} = \begin{bmatrix} u \\ v \\ w \end{bmatrix}. \tag{45}$$

Note that is w a normalization parameter which is in our case always equal to 1, and thus not necessary; we only keep it to stay consistent with Reference 4. The meaning and other possible values of w are explained in Reference 19. The derivative of z is obtained as the solution to

$$M \cdot dz = g, (46)$$

where $M = ((Q - I)d\Pi(z) + I)/w$ and $g = dQ \cdot \Pi(z/|w|)$. Note that the matrix M depends only on the current solution, not the perturbations; we shall exploit it later in this section. The matrices Q and dQ are defined as

$$Q = \begin{bmatrix} 0 & A^{\top} & c \\ -A & 0 & b \\ -c^{\top} & -b^{\top} & 0 \end{bmatrix}, dQ = \begin{bmatrix} 0 & dA^{\top} & dc \\ -dA & 0 & db \\ -dc^{\top} & -db^{\top} & 0 \end{bmatrix}.$$
(47)

Let us now write relevant cone projections and their derivatives:

$$\Pi_{\mathbb{R}^n}(x) = x \quad \forall x \in \mathbb{R},\tag{48}$$

$$d\Pi_{\mathbb{R}^n}(x) = 1 \quad \forall x \in \mathbb{R},\tag{49}$$

$$\Pi_{\{0\}}(x) = 0 \quad \forall x \in \mathbb{R},\tag{50}$$

$$d\Pi_{\{0\}}(x) = 0 \quad \forall x \in \mathbb{R},\tag{51}$$

$$\Pi_{\mathbb{R}_{\perp}}(x) = \max(x, 0) \quad \forall x \in \mathbb{R}, \tag{52}$$

$$d\Pi_{\mathbb{R}_{+}}(x) = \frac{1}{2}(\operatorname{sign}(x) + 1) \quad \forall x \in \mathbb{R} \setminus \{0\},$$
(53)

$$\Pi_{\mathbb{S}_{\perp}}(X) = U\Lambda_{+}U^{\top} \quad \forall X \in \mathbb{S}^{r \times r}, \tag{54}$$

where $X = U\Lambda U^{\mathsf{T}}$ is the eigenvalue decomposition of X, that is, Λ is a diagonal matrix of the eigenvalues of X and U an orthonormal matrix. The matrix Λ_+ is obtained as $\max(\Lambda, 0)$, element-wise.

Finally, the derivative of $\Pi_{\mathbb{S}_+}$ at a non-singular point X in the direction $\tilde{X} \in \mathbb{R}^{r \times r}$ is

$$d\Pi_{\mathbb{S}_{\cdot}}(X)(\tilde{X}) = U(B \circ (U^{\mathsf{T}} \tilde{X} U)) U^{\mathsf{T}}, \tag{55}$$

where o is element-wise product and

$$B_{i,j} = \begin{cases} 0 & \text{for } i \le k, j \le k \\ \frac{|\lambda_i|}{|\lambda_i| + |\lambda_j|} & \text{for } i > k, j \le k \\ \frac{|\lambda_j|}{|\lambda_i| + |\lambda_j|} & \text{for } i \le k, j > k \\ 1 & \text{for } i > k, j > k, \end{cases}$$

$$(56)$$

where k is the number of negative eigenvalues of X, and U is chosen such that the eigenvalues λ_i in the diagonal matrix Λ in the decomposition $X = U\Lambda U^{\mathsf{T}}$ are sorted in increasing order, meaning that the first k eigenvalues are negative.

4.1.4 | Exploiting problem structure

The most demanding task in this approach is solving

$$M \cdot dz = g \tag{57}$$

for dz. The paper⁴ suggests the use of LSQR²⁰ instead of direct solve via factorization when the matrix M is too large to be stored in dense form.

Luckily, we can also factorize the matrix M in its sparse form, via free packages such as SuiteSparse²¹ (the default factorization backend in MATLAB²² and Julia²³), Intel MKL Pardiso,²⁴ and MUMPS.^{25,26} Moreover, recall that we have n_{θ} parameters and have to solve (57) in n_{θ} directions resulting in

$$M \cdot dz = [g_1, g_2, \dots, g_{n\theta}]. \tag{58}$$

Since the matrix M does not depend on the perturbed data, we need to factorize it only once to solve (57) for all n_{θ} directions of θ .

In this paper, we factorize M by the QR factorization, 27,28 as

$$M = OR. (59)$$

where Q is orthonormal and R is upper triangular. The Equation (57) then becomes

$$QR \cdot dz = g$$

$$R \cdot dz = Q^{\mathsf{T}}g,$$
(60)

which is solved by backward substitution due to *R* being a triangular matrix.

All the aforementioned methods (Finite differences, LSQR, and QR) are compared in Section 4.3.

4.2 | Conditions of differentiability

As was mentioned above, the analytical approach for obtaining the derivative is preferable to the finite differences. However, the analytical approach also assumes differentiability of the ROA problem with respect to the split positions, which is proved in the following Lemma. We use the notion of genericity from Reference 29, definition 19. We call a property P of an SDP *generic* if it holds for Lebesgue almost all parameters (A, b, c) of the SDP. In other words, the property fails to hold on a set of zero Lebesgue measure. Concretely, we will use the genericity of uniqueness, ²⁹ theorems 7, 10, and 14, and strict complementarity, ²⁹ theorem 15 of the primal-dual solutions to (32).

0991239, 2024, 18, Downloaded from https://onlinelibrary.wiley.com/doi/10.1002/rnc.7596 by Cochrane France, Wiley Online Library on [17/12/2024]. See the Terms and Conditions (https://onlinelibrary.wiley.com/doi/10.1002/rnc.7596 by Cochrane France, Wiley Online Library on [17/12/2024]. See the Terms and Conditions (https://onlinelibrary.wiley.com/doi/10.1002/rnc.7596 by Cochrane France, Wiley Online Library on [17/12/2024]. See the Terms and Conditions (https://onlinelibrary.wiley.com/doi/10.1002/rnc.7596 by Cochrane France, Wiley Online Library on [17/12/2024]. See the Terms and Conditions (https://onlinelibrary.wiley.com/doi/10.1002/rnc.7596 by Cochrane France, Wiley Online Library on [17/12/2024]. See the Terms and Conditions (https://onlinelibrary.wiley.com/doi/10.1002/rnc.7596 by Cochrane France, Wiley Online Library on [17/12/2024]. See the Terms and Conditions (https://onlinelibrary.wiley.com/doi/10.1002/rnc.7596 by Cochrane France, Wiley Online Library on [17/12/2024]. See the Terms and Conditions (https://onlinelibrary.wiley.com/doi/10.1002/rnc.7596 by Cochrane France, Wiley Online Library on [17/12/2024]. See the Terms and Conditions (https://onlinelibrary.wiley.com/doi/10.1002/rnc.7596 by Cochrane France, Wiley Online Library on [17/12/2024]. See the Terms and Conditions (https://onlinelibrary.wiley.com/doi/10.1002/rnc.7596 by Cochrane France, Wiley Online Library on [17/12/2024]. See the Terms and Conditions (https://onlinelibrary.wiley.com/doi/10.1002/rnc.7596 by Cochrane France, Wiley Online Library on [17/12/2024]. See the Terms and Conditions (https://onlinelibrary.wiley.com/doi/10.1002/rnc.7596 by Cochrane France, Wiley Online Library on [17/12/2024]. See the Terms and Conditions (https://onlinelibrary.wiley.com/doi/10.1002/rnc.7596 by Cochrane France, Wiley Online Library on [17/12/2024]. See the Terms and Conditions (https://onlinelibrary.wiley.com/doi/10.1002/rnc.7596 by Cochrane France, Wiley Online Library on [17/12/2024]. See the Terms (https://onlinelibrary.wiley.com/doi/10.1002/rnc.7596

and-conditions) on Wiley Online Library for rules of use; OA articles are governed by the applicable Creative Commons License

Lemma 3. The mapping from the split positions to the infimum of the SOS-relaxation (10) is differentiable at a point θ if Assumptions 1 and 2 hold, and the primal-dual solution of (32) is unique and strictly complementary for the problem data $\mathcal{D}(\theta)$.

Proof. The conditions of differentiability according to Reference 4 are uniqueness of the solution and differentiability of the projection Π of the vector z, needed for construction of (46). Since the uniqueness is assumed, only the projection Π needs to be investigated.

Assuming (x, y, s) to be the optimal primal-dual solution, the projection $\Pi(z)$ can be written as

$$\Pi(z) = \begin{bmatrix} \Pi_{\mathbb{R}^n}(x) \\ \Pi_{\mathcal{K}^*}(y - s) \\ \Pi_{\mathbb{R}_+}(w) \end{bmatrix},$$
(61)

where $\Pi_{\mathbb{R}^n}$ is differentiable everywhere and $\Pi_{\mathbb{R}_+}$ is also differentiable since we are at the solution with w=1. The only cause for concern is $\Pi_{\mathcal{K}^*}$, where \mathcal{K}^* is a product of the positive semidefinite cone \mathbb{S}_+ and the free/zero cone. Therefore $\Pi_{\mathcal{K}^*}$ is differentiable if and only if $\Pi_{\mathbb{S}_+}$ is differentiable.

Let us denote the semidefinite parts of y and s as matrices Y and S respectively. The matrices Y and S commute, since YS = SY = 0. They also share a common set of eigenvectors Q such that $Q^TQ = I$, making them simultaneously diagonalizable as

$$Y = Q\Lambda_Y Q^{\mathsf{T}} \tag{62}$$

$$S = Q\Lambda_S Q^{\mathsf{T}},\tag{63}$$

where Λ_Y and Λ_S are diagonal matrices with eigenvalues on the diagonal. The product YS can be then written as

$$YS = Q\Lambda_Y Q^{\mathsf{T}} Q\Lambda_S Q^{\mathsf{T}} = Q\Lambda_Y \Lambda_S Q^{\mathsf{T}}, \tag{64}$$

and for i^{th} eigenvalue we get the condition

$$\lambda_s^i \lambda_v^i = 0. ag{65}$$

Strict complementarity of the SDP solution means that the ranks of *Y* and *S* sum up to full rank. Taking the sum, we can write

$$Y + S = Q(\Lambda_Y + \Lambda_S)Q^{\mathsf{T}} \tag{66}$$

and since Λ_Y and Λ_S are diagonal, we can claim that

$$\lambda_{\rm s}^i + \lambda_{\rm v}^i \neq 0,\tag{67}$$

otherwise the rank of Y + S would decrease.

By putting (65) and (67) together, we conclude that for i^{th} eigenvalues λ_s^i and λ_y^i , one has to be zero and the other nonzero. This implies that the matrix Y - S will not be singular and thus the projection $\Pi_{\mathbb{S}_+}(Y - S)$ is differentiable, and therefore the whole SDP (32) is differentiable.

4.3 | Comparison of differentiation approaches

The Figure 4 shows scaling of the proposed methods with an increasing number of parameters and the Figure 5 investigates their scaling with the degree of approximation.

FIGURE 4 Computation time needed to obtain derivatives for degree 6 double integrator with respect to the number of parameters. The LSQR method always reached the maximum number of iterations, which was set to 1000. The times for LSQR and QR include the cost of obtaining the matrices *M* and *g* in (46).

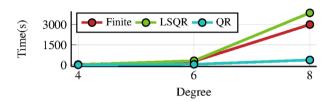


FIGURE 5 Computation time needed to obtain derivatives for double integrator with six parameters and increasing degree. The LSQR method always reached the maximum number of iterations, which was set to 1000. The times for LSQR and QR include the cost of obtaining the matrices *M* and *g* in (46).

We see that using QR factorization to solve (46) clearly outperforms both LSQR, suggested in Reference 4, and Finite differences in Section 4.1.1. We see that QR is preferable, since the factorization is done only once for all parameters whereas LSQR needs to solve (58) n_{θ} -times, similarly for Finite differences which solves the ROA for each parameter individually.

The concrete software packages used are Krylov.jl³⁰ for LSQR and SuiteSparse²¹ for QR factorization, both used through their interfaces to the programming language Julia.²³

5 | NUMERICAL EXAMPLES

This section presents the optimization results on Double integrator and Brockett integrator, the optimization results are presented in Section 5.1. The section is divided into optimization of *low degree* and *high degree* problems, the degree is to be understood as the degree of the polynomial variables in (10).

All of the examples use ADAM³¹ as the first-order method for the optimization; the stepsize of ADAM was 0.05 and the decay rates 0.8 and 0.9. The results were obtained on a computer with 3.7GHz CPU and 256GB RAM.

To simplify the following, let us define θ_d as the parameter path obtained by optimizing degree d problems, that is, θ_d contains the split locations of each iteration of the optimization algorithm. Similarly, $p_d^{\star}(\theta)$ will denote the vector of optimal values for degree d approximation calculated along θ . For example, $p_6^{\star}(\theta_4)$ denotes a vector of optimal values of degree 6 approximation, evaluated on parameters obtained from optimizing the split locations of a degree 4 approximation.

5.1 | Low degree

5.1.1 | Double integrator

First, we consider the double integrator example from Reference 2, 9.3, which is defined as

$$\dot{x}_1 = x_2, \ \dot{x}_2 = u$$

10991239, 2024, 18, Downloaded from https://onlinelibrary.wiley.com/doi/10.1002/rnc.7596 by Cochrane France, Wiley Online Library on [17/12/2024]. See the Terms and Conditional Condition

) on Wiley Online Library for rules of use; OA articles are governed by the applicable Creative Commons License

with $X = [-0.7 \times 0.7] \times [-1.2 \times 1.2], X_T = \{0\}$ and T = 1. Figure 6 shows the results for optimization of the split locations with degree 4 polynomials. The initial conditions were equidistantly placed split positions. The dotted black line shows the estimated global optimum, which was attained by sampling the parameter space on a grid of square cells with sizes of 0.1. A total of 25,116 unique split positions were evaluated in 23 h.

The optimizer attained by the proposed method was $\theta^* = \begin{bmatrix} -0.059 & 0.070 & -0.015 \end{bmatrix}$ while the global estimate was at $\theta_g^* = \begin{bmatrix} 0 & 0.2 & -0.4 & 0 \end{bmatrix}$.

The obtained optimum improves the initial guess by 58% with respect to the global optimum estimate, and it was found in 2 min whereas the global estimate took 23 h.

The Figure 7 shows one-dimensional line segment parametrized by $r \in [0, 2]$, connecting the attained solution θ^* (t=0) to the global estimate $\theta_{\rm g}^{\star}$ (t=1). We see that in this particular direction, the optimum is quite sharp, which makes it difficult to find precisely using gridding.

Brockett integrator 5.1.2

The Brockett integrator is defined according to Reference 32 as

$$\dot{x}_1 = u_1
\dot{x}_2 = u_2
\dot{x}_3 = u_1 x_2 - u_2 x_1,$$
(68)

where $X = \{x \in \mathbb{R}^3 : ||x||_{\infty} \le 1\}, X_T = \{0\}, U = \{u \in \mathbb{R}^2 : ||u||_2 \le 1\}, \text{ and } T = 1.$ This system usually serves as a benchmark for nonholonomic control strategies, because it is one of the simplest systems for which there exists no continuous control law which would make the origin asymptotically stable.³²

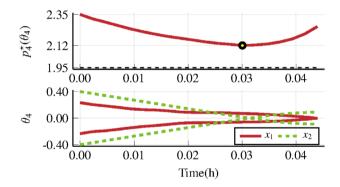
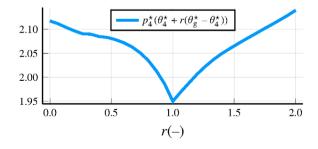


FIGURE 6 Double integrator: degree 4 polynomials and 4 splits. The optimal values of the SDP relaxation of the ROA are shown in the top plot. The bottom plot shows how the split positions evolved during the optimization process. There were two splits for each state variable. The black-and-yellow dot represents the attained minimum. The estimated global optimum is shown by a black dotted line.



Double integrator: Double integrator: degree 4 polynomials and 4 splits. Slice of the value function between the attained optimum (r = 0) and the estimated global optimum (r = 1).

Figure 8 shows the optimization results for degree 4 approximation. The estimate of the global optimum was attained by sampling the parameter space on a grid with cell size 0.1. Furthermore, we assumed that the splits are symmetrical along all three axes, making the search space three-dimensional. The computation time of the sampling was 16 h over 1000 unique split positions. Without the symmetry assumption, the computation would be intractable as the full search space has six dimensions. The optimizer attained by our method was

$$\theta^* = [0.011, -0.011, 0.011, -0.011, 0.004, -0.004]^{\mathsf{T}},$$

while the global estimate was

$$\theta_{g}^{\star} = [0, 0, 0, 0, 0, 0]^{T}.$$

Both minimizers are quite close in this case. The found optimum improves the initial guess by 62% with respect to the global optimum estimate, and it was found in 30 min whereas the global estimate with symmetry assumption took 16 h. A brute-force search in the whole parameter space would take roughly 12 years on the same computational setup.

The Figure 9 shows a one-dimensional line segment parametrized by $r \in [0, 2]$, connecting the attained solution θ^* (r = 0) to the global estimate θ_g^* (r = 1). Note that the x-axis has a very small scale, concretely $||\theta^* - \theta_g^*|| = 0.02$ while the system is bounded between ± 1 .

5.2 | High degree

This section contains optimization results for the same systems but at a higher degree of the SOS approximation. We do not provide the estimates of global minima, because they would take very long to compute. The high-degree systems had numerical difficulties and their optimization was more demanding than the low-degree case.

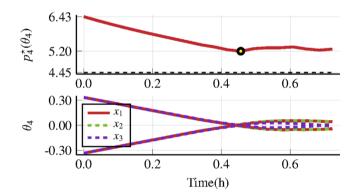


FIGURE 8 Brockett integrator: degree 4 polynomials and 6 splits. The volume of the ROA approximation is shown in the top plot. The bottom plot shows how the split positions evolved during the optimization process. There were 3 splits for each state variable. The black-and-yellow dot represents the attained minimum. We see that all the splits were close to the origin at the minimum.

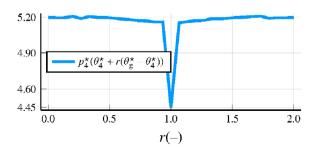


FIGURE 9 Brockett integrator: degree 4 polynomials and 6 splits. Slice of the value function between the attained optimum (r = 0) and the estimated global optimum (r = 1).

We provide two plots for each system, the first one being the application of the same method directly on the high-degree system. The second shall plot objective values of the high-degree system, for the parameter paths obtained from the *low*-degree optimization; the low-degree problems were optimized first and the high-degree system was simply evaluated along their parameter paths. Given the positive results, this technique could be a possible measure to circumvent the inherently bad numerical conditioning of high-degree SOS problems.

5.2.1 | Double integrator

Figure 10 shows the results for the Double integrator with degree 8 polynomials. We see that the path of the objective values is not as smooth as in the low-degree case.

Figure 11 shows the objective values with degree 8 polynomials while using parameter path obtained with degree 4 and 6 polynomials. We see that we can obtain almost the same optimal values much faster (120 times for the degree 4 path and 24 times for the degree 6 path).

5.2.2 | Brockett integrator

Figure 12 shows the results for the Brockett integrator with degree 6 polynomials. Again, we see that the objective path is not as smooth as in the low-degree case.

Figure 13 shows the results from using the split parameter path obtained with degree 4 polynomials. We see that in this case, the found minimum was improved by approximately 55% compared to the initial guess.

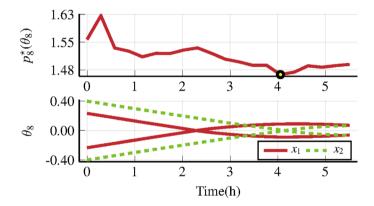


FIGURE 10 Double integrator: degree 8 and 4 splits. The volume of the ROA approximation is shown in the top plot. The bottom plot shows how the split positions evolved during the optimization process. There were two splits for each state variable. The black-and-yellow dot represents the attained minimum.

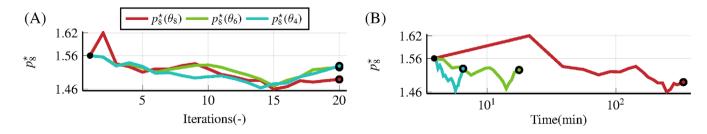


FIGURE 11 Double integrator: degree 8 polynomials and 4 splits, split parameters computed with lower degree polynomials. The computation times per iteration were 7.91, 41.6, and 990.5 s for degrees 4, 6, and 8 in this order. We can see that all the trajectories reach similar optimal values, while the lower-degree ones were calculated significantly faster.

FIGURE 12 Brockett integrator: degree 6 polynomials and 6 splits. The volume of the ROA approximation is shown in the top plot. The bottom plot shows how the split positions evolved during the optimization process. There were 3 splits for each state variable. The black-and-yellow dot represents the attained minimum.

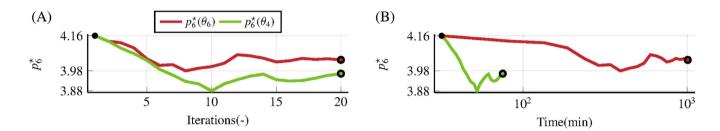


FIGURE 13 Brockett integrator with degree 6 polynomials and 6 splits with split-parameter paths obtained from degree 4 (green) and degree 6 (red) approximations. We see that the ROA approximations for parameters optimized with degree 4 polynomials are better than those obtained by optimizing the parameters with degree 6 polynomials. This may be caused by numerical instability present in high-order sum-of-squares approximations.

6 | CONCLUSION

We have presented a method for optimizing the split locations for ROA computation via conic differentiation of the underlying SDP problem and first-order methods. We have adopted a differentiation method for multi-parametric SDPs and improved its scaling by a considerable margin as can be seen in Figures 4 and 5. In Section 5, we demonstrated the viability of the method by optimizing the split ROA problem with an off-the-shelf first-order method without any problem-specific tuning. We have managed to improve the objective values by 60% improvement across the presented examples, where 100% would mean attaining the (estimated) global optimum.

Finally, we have discussed the possibility of saving time and avoiding numerical issues of high-degree approximations by using optimal solutions from low-degree approximations as starting points.

Possible generalizations of the presented method include using non-axis aligned splits or, more generally, a suitably parametrized semialgebraic partition of the constraint set. Another avenue for future research is merging the proposed approach with sparsity exploiting methods of References 5–7, which are complementary means of reducing the computational complexity of the moment-sum-of-squares approaches for dynamical systems.

ACKNOWLEDGMENTS

The authors would like to thank Antonio Bellon for fruitful discussions about the generic properties of SDPs. This research was supported by the Czech Science Foundation (GACR) under contracts no. GA19-18424S, GA20-11626Y, and by the Grant Agency of the Czech Technical University in Prague, grant no. SGS19/174/OHK3/3T/13. This work has also been supported by the European Union's Horizon 2020 research and innovation program under the Marie Sklodowska-Curie Actions, European Union, project ROBOPROX CZ.02.01.01/00/22_008/0004590 by the AI Interdisciplinary Institute National Research Foundation, Prime Minister's Office, Singapore under its Campus for Research Excellence and

Technological Enterprise (CREATE) programme funding, through the French "Investing for the Future PIA3" program. Open access publishing facilitated by Ceske vysoke uceni technicke v Praze, as part of the Wiley - CzechELib agreement.

CONFLICT OF INTEREST STATEMENT

The authors declare no conflicts of interest.

DATA AVAILABILITY STATEMENT

The data that support the findings of this study are available from the corresponding author upon reasonable request.

ORCID

Vit Cibulka https://orcid.org/0000-0001-8547-9759

REFERENCES

- 1. Chesi G. Domain of Attraction: Analysis and Control Via SOS Programming. Vol 415. Springer Science & Business Media; 2011.
- 2. Henrion D, Korda M. Convex computation of the region of attraction of polynomial control systems. *IEEE Trans Automat Contr.* 2014;59(2):297-312.
- 3. Cibulka V, Korda M, Hanis T. Spatio-temporal decomposition of sum-of-squares programs for the region of attraction and reachability. *IEEE Control Syst Lett.* 2022;6:812-817. doi:10.1109/lcsys.2021.3086585
- 4. Agrawal A, Barratt S, Boyd S, Busseti E, Moursi WM. Differentiating through a cone program. *J Appl Numer Optim*. 2019;2019(2):107-115. doi:10.23952/jano.1.2019.2.02
- 5. Wang J, Schlosser C, Korda M, Magron V. Exploiting term sparsity in moment-sos hierarchy for dynamical systems. *IEEE Trans Automat Contr.* 2023;68(12):8232-8237.
- 6. Tacchi M, Cardozo C, Henrion D, Lasserre JB. Approximating regions of attraction of a sparse polynomial differential system. *IFAC-PapersOnLine*. 2020;53(2):3266-3271.
- Schlosser C, Korda M. Sparse moment-sum-of-squares relaxations for nonlinear dynamical systems with guaranteed convergence. arXiv preprint arXiv:2012.05572. 2020.
- 8. Korda M, Henrion D, Jones CN. Convex computation of the maximum controlled invariant set for polynomial control systems. *SIAM J Control Optim*. 2014;52(5):2944-2969.
- 9. Korda M, Henrion D, Mezić I. Convex computation of extremal invariant measures of nonlinear dynamical systems and Markov processes. J Nonlinear Sci. 2021;31:1-26.
- 10. Fantuzzi G, Goluskin D. Bounding extreme events in nonlinear dynamics using convex optimization. SIAM J Appl Dyn Syst. 2020;19(3):1823-1864.
- 11. Korda M, Henrion D, Lasserre JB. Moments and convex optimization for analysis and control of nonlinear PDEs. *Handbook of Numerical Analysis*. Vol 23. Elsevier; 2022:339-366.
- 12. Tacchi M. Convergence of Lasserre's hierarchy: the general case. Optim Lett. 2021;16(3):1015-1033. doi:10.1007/s11590-021-01757-6
- 13. Nash P, Anderson EJ. Linear programming in infinite-dimensional spaces: theory and applications. (No Title). 1987.
- 14. Löfberg J. YALMIP: a toolbox for modeling and optimization in MATLAB. https://yalmip.github.io/. 2004.
- 15. Löfberg J. Pre- and post-processing sum-of-squares programs in practice. *IEEE Trans Automat Contr.* 2009;54(5):1007-1011. doi:10.1109/tac.2009.2017144
- 16. Henrion D, Lasserre JB, Lofberg J. GloptiPoly 3: moments, optimization and semidefinite programming. 2007.
- 17. Weisser T, Legat B, Coey C, Kapelevich L, Vielma JP. Polynomial and moment optimization in Julia and JuMP. JuliaCon Test. 2019.
- 18. Legat B, Coey C, Deits R, Huchette J, Perry A. Sum-of-squares optimization in Julia. The First Annual JuMP-Dev Workshop Test. 2017.
- 19. Busseti E, Moursi W, Boyd S. Solution Refinement at Regular Points of Conic Problems. 2018.
- 20. Paige CC, Saunders MA. LSQR: an algorithm for sparse linear equations and sparse least squares. *ACM Trans Math Softw.* 1982;8(1):43-71. doi:10.1145/355984.355989
- 21. Davis T. SuiteSparse. https://people.engr.tamu.edu/davis/suitesparse.html
- 22. TM Inc. MATLAB version: 9.13.0 (R2022b). https://www.mathworks.com. 2022.
- 23. Bezanson J, Edelman A, Karpinski S, Shah VB. Julia: a fresh approach to numerical computing. SIAM Rev. 2017;59(1):65-98.
- 24. Intel. Intel MKL Pardiso. https://www.intel.com/content/www/us/en/developer/tools/oneapi/onemkl.html
- 25. Amestoy P, Duff IS, Koster J, L'Excellent JY. A fully asynchronous multifrontal solver using distributed dynamic scheduling. *SIAM J Matrix Anal Appl.* 2001;23(1):15-41.
- 26. Amestoy P, Buttari A, L'Excellent JY, Mary T. Performance and scalability of the block low-rank multifrontal factorization on multicore architectures. ACM Trans Math Softw. 2019;45:2:1-2:26.
- 27. Francis JGF. The QR transformation a unitary analogue to the LR transformation–part 1. *Comput J.* 1961;4(3):265-271. doi:10.1093/comjnl/4.3.265
- 28. Kublanovskaya V. On some algorithms for the solution of the complete eigenvalue problem. USSR Comput Math Math Phys. 1962;1(3):637-657. doi:10.1016/0041-5553(63)90168-x

- 29. Alizadeh F, Haeberly JPA, Overton ML. Complementarity and nondegeneracy in semidefinite programming. *Math Program*. 1997;77(1):111-128. doi:10.1007/bf02614432
- 30. Montoison A, Orban D, Krylov JL. A Julia Basket of Hand-Picked Krylov Methods. https://github.com/JuliaSmoothOptimizers/Krylov.jl. 2020.
- 31. Kingma DP, Adam BJ. A Method for Stochastic Optimization. 2014.
- 32. Brockett RW. Asymptotic stability and feedback stabilization. Differential Geometric Control Theory Test. Birkhauser; 1983:181-191.

How to cite this article: Cibulka V, Korda M, Haniš T. Towards optimal spatio-temporal decomposition of control-related sum-of-squares programs. *Int J Robust Nonlinear Control*. 2024;34(18):11847-11867. doi: 10.1002/rnc.7596