

# Bridging auditory perception and natural language processing with semantically informed deep neural networks

Michele Esposito, Giancarlo Valente, Yenisel Plasencia-Calaña, Michel Dumontier, Bruno L Giordano, Elia Formisano

# ▶ To cite this version:

Michele Esposito, Giancarlo Valente, Yenisel Plasencia-Calaña, Michel Dumontier, Bruno L Giordano, et al.. Bridging auditory perception and natural language processing with semantically informed deep neural networks. Scientific Reports, 2024, 14 (1), pp.20994. 10.1038/s41598-024-71693-9. hal-04732755

# HAL Id: hal-04732755 https://hal.science/hal-04732755v1

Submitted on 11 Oct 2024

**HAL** is a multi-disciplinary open access archive for the deposit and dissemination of scientific research documents, whether they are published or not. The documents may come from teaching and research institutions in France or abroad, or from public or private research centers. L'archive ouverte pluridisciplinaire **HAL**, est destinée au dépôt et à la diffusion de documents scientifiques de niveau recherche, publiés ou non, émanant des établissements d'enseignement et de recherche français ou étrangers, des laboratoires publics ou privés.



# scientific reports



# **OPEN**

# Bridging auditory perception and natural language processing with semantically informed deep neural networks

Michele Esposito<sup>1⊠</sup>, Giancarlo Valente<sup>1</sup>, Yenisel Plasencia-Calaña<sup>3</sup>, Michel Dumontier<sup>4</sup>, Bruno L. Giordano<sup>2</sup> & Elia Formisano<sup>1,3™</sup>

Sound recognition is effortless for humans but poses a significant challenge for artificial hearing systems. Deep neural networks (DNNs), especially convolutional neural networks (CNNs), have recently surpassed traditional machine learning in sound classification. However, current DNNs map sounds to labels using binary categorical variables, neglecting the semantic relations between labels. Cognitive neuroscience research suggests that human listeners exploit such semantic information besides acoustic cues. Hence, our hypothesis is that incorporating semantic information improves DNN's sound recognition performance, emulating human behaviour. In our approach, sound recognition is framed as a regression problem, with CNNs trained to map spectrograms to continuous semantic representations from NLP models (Word2Vec, BERT, and CLAP text encoder). Two DNN types were trained: semDNN with continuous embeddings and catDNN with categorical labels, both with a dataset extracted from a collection of 388,211 sounds enriched with semantic descriptions. Evaluations across four external datasets, confirmed the superiority of semantic labeling from semDNN compared to catDNN, preserving higher-level relations. Importantly, an analysis of human similarity ratings for natural sounds, showed that semDNN approximated human listener behaviour better than catDNN, other DNNs, and NLP models. Our work contributes to understanding the role of semantics in sound recognition, bridging the gap between artificial systems and human auditory perception.

**Keywords** Sound recognition, Deep neural networks, Semantic embeddings, Natural language processing, Cognitive neuroscience, Auditory perception, Acoustic-to-semantic transformation

Recognizing sounds involves the conversion of acoustic waveforms into meaningful descriptions of the sound-producing sources and events. Automatic and effortless in humans, sound recognition poses a considerable challenge for artificial hearing. Various machine learning (ML) algorithms have been proposed that treat sound recognition as a classification problem. Typically, these algorithms entail the initial extraction of diverse features from the acoustic waveform, which are further analyzed and assigned to predefined classes<sup>1</sup>. In recent developments, deep neural networks (DNNs) have emerged as superior to traditional ML algorithms in sound recognition tasks. Following parallel advancements observed in visual object recognition research<sup>2</sup>, convolutional neural networks (CNNs) have been used for sound classification tasks<sup>3–5</sup> (here, referred to as sound-to-event CNNs). Trained on a large-scale dataset of human-labeled sounds (Audioset<sup>6</sup>), Google's VGGish and Yamnet yield remarkable performance. These networks receive spectrogram representations as input and can classify sounds into a large number of classes (527 and 521 classes, for VGGish and Yamnet, respectively). Since their publication, VGGish and Yamnet (and related networks<sup>5</sup>) have been fine-tuned for applications in several specialized acoustic domains, from neonatal heartbeat and lung sound quality assessment<sup>7</sup> to aircraft detection system<sup>8</sup> and speech-emotion recognition<sup>9</sup>.

<sup>1</sup>Department of Cognitive Neuroscience, Faculty of Psychology and Neuroscience, Maastricht University, Maastricht, The Netherlands. <sup>2</sup>Institut des Neurosciences de La Timone, CNRS UMR 7289-Université Aix-Marseille, Marseille, France. <sup>3</sup>BISS Institute, Faculty of Science and Engineering, Maastricht University, Maastricht, The Netherlands. <sup>△</sup>Institute of Data Science, Maastricht University, Maastricht, The Netherlands. <sup>△</sup>email: m.esposito@ maastrichtuniversity.nl; e.formisano@maastrichtuniversity.nl

In addition to the basic set of labels, Audioset<sup>6</sup> introduced a taxonomy specifying an additional set of superordinate labels and their (hierarchical) relations to the basic set. While DNN models frequently employ the Audioset basic labels (or subsets of them) for training purposes<sup>10</sup>, the taxonomic information is generally not utilized (see<sup>11</sup> for an exception). This is because labels are commonly encoded as binary categorical variables using one-hot or multi-hot (in case of simultaneous multiple labels) encoding as depicted in Fig. 1. DNNs trained with this approach in fact map sounds to a set of orthogonal labels.

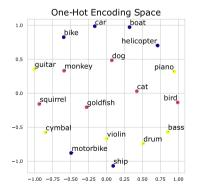
Research in cognitive psychology<sup>12</sup> and cognitive neuroscience<sup>13</sup> suggests that human listeners, when engaged in listening to and in comparing real-world sounds, exploit higher-level semantic information about sources in addition to acoustic cues. In a recent study by Giordano et al. <sup>13</sup>, behavioural data involving perceived sound (dis) similarities, assessed through a hierarchical sorting task<sup>14</sup>, were analyzed to investigate the explanatory power of sound-to-event DNNs, such as VGGish and Yamnet, and other models related to acoustic, auditory perception, and lexical-semantic (natural language processing, NLP). The results demonstrated that sound-to-event DNNs surpassed all other models in predicting human judgments of sound dissimilarity, indicating that sound-to-event DNNs provide, at present, the best approximation of human behaviour for sound (dis)similarity judgments. In addition, the results highlighted the ability of NLP models, specifically Word2Vec<sup>15</sup> to capture variance in behavioural data that couldn't be accounted for by sound-to-event DNNs trained with categorical labels.

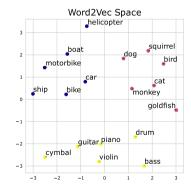
Motivated by these findings, the present study sought to develop DNNs that—mimicking human behaviour—incorporate lexical semantic information in the recognition of sounds. To this aim, we formulated sound recognition as a regression problem, training a convolutional DNN to learn the mapping of spectrograms to continuous and distributed semantic representations. In particular, we obtained these representations as the embeddings from NLP models. We considered word-level, pre-trained embeddings:  $Word2Vec^{15}$ , and context-dependent embeddings: Bidirectional Encoder Representations from Transformers (BERT)<sup>16</sup>. Additionally, we considered the semantic embeddings obtained from the Contrastive Language-Audio Pretraining (CLAP) text encoder, a contrastive-learning model that brings audio and BERT embeddings into a joint multimodal space<sup>17</sup>.

To evaluate the impact of semantics on sound recognition, we trained two types of DNNs: semDNN, utilizing one of the described continuous semantic embeddings, and catDNN, employing categorical, one-hot encoded labels. To ensure a fair comparison, we trained the DNNs from scratch using a curated dataset of 388,211 sounds from the Super Hard Drive Combo<sup>18</sup>. In this dataset, a rich semantic description of each sound can be derived from the associated metadata. We expected that, compared with a homologous network trained with categorical labels, semDNN would produce semantically more accurate labeling in sound recognition tasks and that sem-DNN embeddings would preserve higher-level lexical semantic relations between sound sources. Furthermore, we expected that semDNNs would better approximate human behaviour in auditory cognitive tasks compared to catDNNs due to the preservation of semantic relations in NLP embeddings. Our approach differs from previous studies that combined sound-to-event DNNs with language embeddings<sup>17,19</sup>, as we specifically focus on evaluating the effects of semantic representation types and predicting human perceptions. In summary, our work aims to bridge the gap between artificial sound recognition systems and human auditory perception by incorporating semantic information into DNNs<sup>20</sup>.

# Methods

In this section, we outline the methods used in our study (see also Fig. 2). We begin with the extraction of raw sound descriptors from a large database. These descriptors are then refined into meaningful sound-describing words with a natural language processing pipeline. Subsequently, these words are transformed into numerical





(a) Categorical representation

(b) Semantic representation

**Fig. 1.** Categorical vs semantic label encoding. Comparison of t-stochastic nearest embedding (t-SNE)<sup>21</sup> visualizations between one-hot encoding (a) and Word2Vec (b) spaces: Embeddings were made by a one-hot encoding transformation of the words (a), or through the use of the GoogleNews-300D Word2Vec model<sup>15</sup> (b). In (a), words are equidistant from one another, and the proximity of words with semantic relationships follows the order in which the words are listed. However, in (b), words that are semantically related are closer to each other, demonstrating a more meaningful representation.

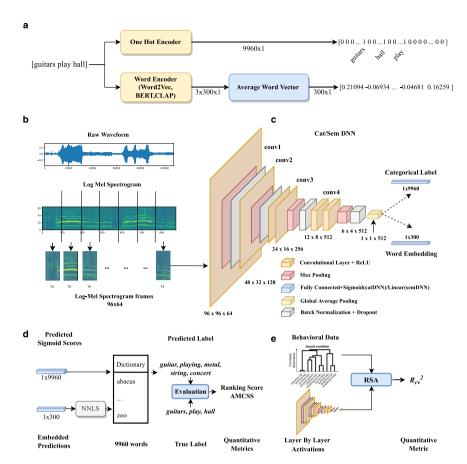


Fig. 2. Proposed framework: from preprocessing to evaluation. (a) Label encoding strategy: transition from lexical units to either orthogonal (one-hot encoder) representations or continuous representations (word encoder). (b) Audio Preprocessing: conversion of waveforms to 1 s patched spectrograms. (c) Model Architecture: Note the variation in the final dense layer. (d) Evaluation Phase: transition from embeddings to word-level predictions, with the computation of quantitative metrics to gauge model performance. (e) Model Comparison: Representational Similarity Analysis (RSA) is adopted to compare the ability of models to predict human behavioural data.

representations, involving both categorical (one-hot encoding), and continuous encoding formats through language models as Word2Vec, BERT, and CLAP. One-hot encoding is applied using a binary vector format where each label is represented as a distinct dimension (see Fig. 2a).

Raw audio waveforms are then segmented into 1-s patched spectrograms. This step prepares the audio data for neural network analysis by capturing essential sound features, shown in Fig. 2b. Next, we designed our model architecture as a CNN, incorporating variations in the final dense layer to differentiate between the classification task, for categorical labelling, and the regression task for continuous labelling, (see Fig. 2c).

In the evaluation phase, we then transition from neural network embeddings to word-level predictions. At this step, we employ various quantitative metrics to assess the model's performance, and the alignment with expected sound categorizations (see Fig. 2d). Finally, we use Representational Similarity Analysis (RSA) to evaluate the ability of our models to predict human behavioural data (see Fig. 2e).

# Semantic models

We employed three language models for label transformation: GoogleNews Word2Vec-300D<sup>15</sup>, BERT-768D<sup>16</sup>, and CLAP-1024D text encoder<sup>17</sup>.

Word2Vec is a word-based encoder trained on large corpora to learn distributed representations that capture semantic similarities and relationships between words.

BERT, Bidirectional Encoder Representations from Transformers, is a pre-trained language model that learns to capture deep relationships and context between words in sentences.

Contrastive Language-Audio Pretraining (CLAP) is a transformer-based architecture that is fine-tuned for the audio-to-text task using a large dataset of paired audio and text descriptions encoded with BERT. The text encoder is trained jointly with the audio encoder using a contrastive loss function, which encourages the audio and text representations to be similar in the joint multimodal space. Specifically, the contrastive loss function aims to maximize the similarity between the representations of a given audio-text pair while minimizing the similarity between the representations of different pairs.

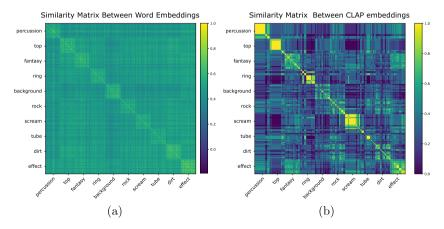
# Label encoding strategies

To extract semantic embeddings from the sound descriptions we performed the label transformation depicted in Fig. 2a. For CatDNN, we used one-hot encoding. Each label was represented as a binary vector of 9960 dimensions, as the number of entities contained in the dictionary (see section "Training dataset"), with a value of 1 indicating the presence of the label in the description.

To obtain a single embedding describing the sound semantics in SemDNN, we directly used the single-word labels as input to word-based encoders. Specifically, we computed the Word2Vec, BERT or CLAP embeddings for each word present in the label and then averaged these word embeddings. This resulted in a single embedding that captured the overall semantic information of the sound (sound-level embedding). This process was straightforward for Word2Vec, as it produces a single, context-independent embedding for each word. However, for BERT and CLAP, we needed to make some preliminary adjustments before applying the same method.

BERT and CLAP embeddings BERT is a context-dependent language model, which means that the embedding of a single word changes depending on its position in the sentence, the surrounding words, and the sentence length. To obtain word-level BERT embeddings, we first considered all the sentences contained in the SoundIdeas dataset (see section "Training dataset"). From these sentences, we generated an initial dictionary consisting of the words present in the sentences. This dictionary was specifically designed for BERT representation and associated each word with two elements: its single-word embedding within a particular sentence and the corresponding sentence itself. This approach was taken in order to capture the variations in single-word BERT embeddings across different sentences where the word appears. The computation of these sentence-dependent word-level BERT embeddings required careful handling of tokenization. For this, we utilized the bert-base-uncased model and its built-in tokenizer. It is worth noting that, when calculating the BERT embeddings for single words, we focused on the word-specific token representation. This strategy differs from using the [CLS] token, which represents the entire sentence's embedding. The reason behind this decision was to ensure a more granular representation of individual words. In contrast, the [CLS] token, although it represents the overall semantic content of the sentence<sup>16</sup>, does not provide a focused representation of each unique word within the sentence. We then averaged the embeddings associated with each word across different sentences to obtain a final wordlevel BERT embedding. This averaging was motivated from the fact that sentence-dependent word-level BERT embeddings are more similar among them compared to embeddings of different words. This is illustrated in Fig. 3a for 10 sampled words from the dictionary. For these words, we calculated the cosine similarity between pairs of vectors reflecting context-sensitive word embeddings. This resulted in a similarity matrix, which is visualized as a heatmap, where brighter squares indicate higher similarity and darker squares indicate lower similarity. It can be observed that sentence-dependent BERT embeddings exhibit contextual variations, but are still more similar among them than to the other words. Thus, averaging across sentences allowed us to obtain contextually robust word-level embedding for each word and reduce the BERT dictionary to the same dictionary we used for Word2Vec.

Unlike BERT, CLAP is fine-tuned to reduce dissimilarity between audio and text pairs in a multimodal setting. As part of this process, CLAP aligns audio and text representations to occupy a joint multimodal space<sup>17</sup>. This alignment ensures that similar audio and text pairs are closer together, while dissimilar pairs are farther apart. During the fine-tuning process, the model weights, including those used to generate embeddings, are updated to minimize the loss on the specific task, which is a symmetric cross-entropy loss function. Furthermore, CLAP generates a single embedding per sentence or word because it is a fine-tuned version of BERT, with an additional Dense layer at the end of its architecture. As a result, CLAP embeddings exhibit less variation compared to BERT embeddings. This can be observed in Fig. 3b. Given these reasons, there is no need to compute multiple-word embeddings per word across different sentences. Therefore, we constructed a dictionary where



**Fig. 3. BERT and CLAP normalized similarity matrices.** Comparing BERT and CLAP embeddings across 100 different sentences reveals interesting patterns. While BERT embeddings exhibit noticeable variation for each word, implying some degree of divergence, CLAP embeddings display, in most cases, remarkable consistency and reduced variation.

each word contained in the Super Hard Drive Combo's labels is associated with its word embedding generated by the CLAP-text encoder.

BERT and CLAP embeddings have a dimensionality of 768 and 1024, respectively, whereas Word2vec embeddings have 300 dimensions. Thus, as a final step for calculating, we reduced the dimensionality of BERT and CLAP embeddings using an autoencoder (see supplementary material). This reduction brought the embeddings to the same dimensionality as the Word2Vec model (300), while resulting in a negligible information loss (autoencoder reconstruction loss was 0.89% for BERT and 0.005% for CLAP, see suppl. material). We then substitute the original length embeddings of the preliminary BERT and CLAP dictionaries with theses reduced ones.

Thus, by calculating word-level embeddings and aligning the dimensions of all the models, we ensured a fair and meaningful comparison across the different semantic models. All the dictionaries have the same 9960 entities, extracted from the SoundIdeas sound labels, and an associated word representative 300-dimensional embedding. Sound-level embeddings are then obtained as the average of all word-level embeddings in the sound description.

#### Network architecture

We developed two different neural network configurations for sound recognition task: semDNN and catDNN (Fig. 2c). Both networks resemble the VGGish<sup>3</sup> architecture and share similar components, such as four main convolutional blocks with 64, 128, 256, and 512 filters. Compared to VGGish<sup>3</sup>, we added a dropout layer (rate  $= 0.2^{22}$ ) and a batch normalization layer<sup>23</sup> after each down-sampling operation, and after the fully connected layers to improve the model's generalization ability, prevent overfitting, and facilitate more stable and efficient training in comparison to VGGish. We also applied global average pooling after the last convolutional block to summarize the feature maps into a fixed-length vector. However, they differ in the output layer. Whereas VGGish has a 128-unit dense layer, SemDNN has a 300-unit layer with linear activation, and catDNN has a 9960-unit dense layer with a sigmoid activation function. We used a different loss function for each of these architectures. For semDNN, we used an angular distance loss function, due to the nature of the regression task that aims to minimize the angle between the true word embedding and the word embedding predicted during training. This loss function is suitable for semantic embeddings, as it encourages the network to learn the continuous representation of words within the fitting domain 15,24-26. On the other hand, catDNN uses a binary cross-entropy loss function, which is suitable for the multi-label classification task<sup>27</sup>. This loss function measures the difference between the predicted probabilities and the true labels and encourages the network to learn a discrete representation of words that can be used for classification.

SemDNN and its variant We employed different strategies to train SemDNN. Specifically, we trained SemDNN using the Word2Vec, BERT, and CLAP representations as labels. Furthermore, as a purely acoustic approach, we trained a Convolutional Auto Encoder (CAE) with the architecture depicted in Fig. 2c for the encoder, and a reversed architecture for the decoder. The CAE was trained using only acoustic inputs, without involving a categorical/semantic label. The Mean Square Error was employed as the loss function for the CAE. To provide an additional control network, we also considered SemDNN with random Normal-HE initialization<sup>28</sup>, without training it. A summary of the variants is depicted in Table 1. Additionally, to assess the efficacy of semantically balanced training, we trained SemDNN using a randomly chosen dataset of the same length as the training set that was generated from hierarchical clustering (see section "Training dataset").

**Preprocessing and input features** The input audio clips were preprocessed as follows: first, we resampled signals to a standard 16 kHz sampling rate format and converted them to mono. Then, we split the clips into non-overlapping segments of 960 ms. For each segment, we computed a short-time Fourier transform on 25 ms Hanning-windowed frames with a step size of 10 ms. This allowed us to break down the signal into its constituent frequencies at each moment in time and perform a detailed analysis of the audio data. Next, we aggregated the resulting power spectrogram into 64 mel bands covering the range of 125–7500 Hz.

Finally, we generated a stabilized spectrogram consisting of 96-time windows per 64 log mel bins. To obtain the log mel spectrogram, we took the logarithm of the mel spectrogram values. Additionally, we applied a stabilization technique to prevent numerical instability during this step. The stabilization involved adding a small offset of 0.01 to the mel-spectrum before taking the logarithm. This offset ensures that the logarithm operation does not encounter zero values, which could lead to undefined or erroneous results. The resulting stabilized spectrogram was then utilized as the input for training and evaluation of the deep neural networks (DNNs) and it is the same procedure applied in 3. Each 1 s sound frame inherited the same label.

Network	Key aspects
SemDNN	Utilized Word2Vec <sup>15</sup> representation as labels
SemDNN <sub>BERT</sub>	Utilized BERT <sup>16</sup> representation as labels
SemDNN <sub>CLAP</sub>	Utilized CLAP <sup>17</sup> representation as labels
SemDNN <sub>unbal</sub>	Trained with randomly chosen training dataset
SemDNN <sub>noTrain</sub>	No training, random Normal-HE <sup>28</sup> initialization
CAE	Mirrored encoder architecture of SemDNN, see Fig. 2c

Table 1. Summary of SemDNN variant networks.

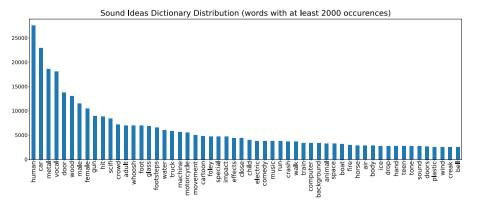
Filename	True label	SemDNN	CatDNN	SemDNN_BERT	SemDNN_CLAP
Chain-Large-Over-Alumin- ium-Ladder-ShortGEN- HD2-28782.wav	Chain aluminum ladder	Metal door cart roll drawer	Foley foot glass gun metal	Metronome metal paper hammer polish	Door cart metal ladder chain
Auctioneer-MaleAuction- One-Hundred-Dol- larVKT16489.wav	Human vocal auctioneer male	Vocal human female male adult	Auctioneer female human male vocal	Human vocal male female adult	Male vocal auctioneer human female adult
Gun-Machine-Gun- 45-Caliber-Tommy-Gun- MILIT391.wav	Gun machine caliber	Gun machine guns rifle weapon	Caliber footsteps gun guns metal	Guns gun caliber walker cannon	Machine gun gun caliber rifle
Radio-Interference-Heavy- Clicking-Distortion- COMM-1253.wav	Radio interference clicking distortion	Car buick grand drives machine	Buzz electricity hum machine power	Electric airlock cycle swal- lowed bopper	Distortion clicking radio interference
TriangleMedSpins1ME1001.	Triangle spins	Triangle bell orchestra tone ring	Bell church music mystical ring	Bell telephone blast beater gauge	Spins triangle bell tone orchestra
CoolerPlastic9003768.wav	Cooler plastic	Wood door drop construction drums	Drop gun machine metal switch	Latch nitrogen rushing exhibit shelf	Plastic cooler door wood drop
WoodDoor9011291.wav	Wood door	Door doors wood metal kitchen	Door doors gun metal wood	Door doors footsteps cabinet feet	Door wood doors metal kitchen
Sirens-Motorcycle-Yelper- StB01-07173.wav	Sirens motorcycle yelp	Sirens wail police car yelp	Police siren sirens wail yelp	Sirens wail yelp motorcycle police	Motorcycle sirens yelp wail police
HarrierLandoff- LongPE213501.wav	Jet land off	Car jet airplane aircraft bus	Car machine pass tone wind	Car industry discovery pink import	Car truck train wind machine
DogsWolvesCoyotes- Wolves-85B05-03165.wav	Dogs wolves coyotes	Wolves dogs coyotes doors vehicle	Foot hall indoor metal skateboard	Dogs coyotes wolves barking footsteps	Dogs dog coyotes wolves footsteps
Paper-Movemen- tRustleTurni5B06B-02345. wav	Paper movement rustle	Paper movement rustle wrapping foley	Feet foley footsteps guns paper	Paper wrapping movement boots footsteps	Paper movement sweeping footsteps wrap

**Table 2. Top 5 predictions.** Top-5 word predicted from NNLS (for SemDNN and its variants) and sigmoid activations (for CatDNN). Note also the results of the NLP pipeline to retrieve labels from the sounds' filename.

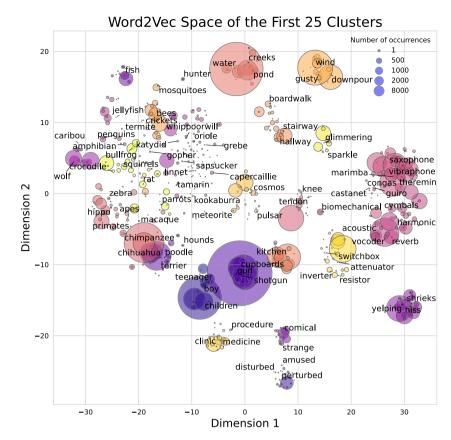
# Training dataset

The networks have been trained using sounds and labels from SuperHard Drive Combo (SHDC) by Sound Ideas<sup>18</sup>, a collection of 388,199 variable-length sounds (2584 h) covering a wide range of sound sources and events. SHDC contains 7 different natural sound databases that can be considered as independent datasets: DigiEffects<sup>29</sup>, General Hard Drive Combo<sup>30</sup>, Hollywood Edge<sup>31</sup>, Mike McDonough Speciality<sup>32</sup>, Serafine<sup>33</sup>, SoundStorm<sup>34</sup>, and Ultimate<sup>35</sup>.

We employed a natural language processing (NLP) pipeline to extract a dictionary of sound-descriptive words from the SHDC metadata. The initial step involved eliminating all non-informative tokens from the filename metadata. This included numbers, serial IDs, stop-words, and all non-English words that were not included in the GoogleNews300D-Word2Vec<sup>36</sup> model dictionary. In the majority of cases, these filenames contained information about the sound sources and events occurring in the sounds. For instance, "ManSneezesWhugeLoCRT026004.wav" was reduced to "man\_sneezes", and "Rhythmic — Percussion — Variation — Short — Version — 21PET10 — 088.wav "was transformed into "rhytmic\_ percussion\_variation". Our next step was to replace nouns that were either



**Fig. 4. Labels distributions.** The most frequent word in the dataset is "car", followed by "door" and "metal". To avoid over-representation of the most frequent classes, we developed and applied a method for creating a semantically-balanced dataset.



**Fig. 5. t-SNE visualization of the top 25 semantically related word clusters.** Spatial arrangement of words in the embedding space, where each point represents a semantically related word. Color-coded clusters highlight the organization of words in the reduced-dimensional space, providing insight into the ideal relationships between spectrograms and their associated semantic representations.

too specific (subordinate categories) or too general (super-ordinate categories) with basic-level descriptors. For example, in first case, specific car models like "Subaru Impreza" or "Audi TT" were replaced with the more general term "car", and specific dog breeds like "labrador" or "pincher" were replaced with "dog". In the rare case of super-ordinate categories, expressions that were excessively vague such as "animals" were replaced with basic-level descriptors that provided more specific information. For instance, for the file that was called "AnimalVarious\_DIGIMEGADISC-60.wav", we replaced "animal\_various", after listening to the sound with "lion\_ growls\_bats\_swarm", thus preserving the semantic integrity of the sound while avoiding excessive generality. This process was initially automated using the NLP pipeline. To ensure accuracy, the results were manually reviewed and corrected as necessary, as demonstrated in the example mentioned above. The decision to standardize descriptors to a basic level was driven by the need to balance specificity and generality, maintaining meaningful semantic information without overloading the model with excessive detail. This approach allows for a more manageable and semantically consistent representation of heterogeneous natural sounds, enhancing the model's ability to learn and generalize from the sound-descriptive words in the SHDC metadata<sup>37</sup>. The resulting output of the aforementioned NLP pipeline was sound labels extracted from the filenames of the sounds and an entitiesdictionary of 9960 units. The first two columns of Table 2 show some examples, note in the last row how the transformation in the base-level category occurs, from Harrier to jet.

An initial analysis of the word-frequency distribution in the database (Fig. 4) revealed that sound labels were highly skewed towards words such as "car", "door", "metal", and "engine" from a prominent portion of the database dedicated to vehicle sounds. To rectify this imbalance, we implemented a semantics balancing procedure relying on a hierarchical clustering analysis of the Word2Vec embeddings of the sound-descriptors dictionary. We initially computed the Word2Vec embedding of each word and generated a normalized pairwise cosine similarity matrix. This matrix was subsequently input to a hierarchical clustering algorithm (ward-linkage<sup>38</sup>). Different cluster counts (100, 200, 300, 400, 500) were tested to assess the impact of clustering granularity on the performance, which was measured using the evaluation procedure described in the section "Semantic-learning accuracy". Our results indicated that the optimal performance was obtained with 300 clusters (see Fig. S1 in the Supplementary Material). Finally, we randomly selected up to 20 words from each cluster, matching the average number of words per cluster. We also chose 300 sounds for each of the selected words, leading to a more balanced dataset. The resulting balanced dataset included 273,940 sounds (training set = 90% = 246,546 sounds; 1,366,848 frames; validation set 5%; internal evaluation set = 5%).

In the next phase, we conducted a quality check to evaluate the spatial arrangement of the words within clusters in the embedding space. Specifically, we ranked the clusters based on their inter-cluster cosine similarity, from highest to lowest. Utilizing t-Stochastic Nearest Embedding (tSNE)<sup>21</sup>, we visualized the top 25 clusters, ensuring the words within each cluster were semantically related (see Fig. 5). The figure results in a visual representation of the semantic space. Each point in the plot corresponds to a semantically related word contained in a specific color-coded cluster. The top 25 clusters are highlighted, showcasing the arrangement of words in the reduced-dimensional space.

### **Evaluation datasets**

We evaluated the performance of our proposed approach with four publicly-available natural sound datasets: FSD50k<sup>10</sup>, consisting of 10,231 44.1 kHz mono audio files and 200 labels; Environmental Sound Classification-50 (ESC-50)<sup>39</sup>, made up of 2000 5-s, 44.1 kHz mono, sounds and 50 label-classes; Urban Sound 8K<sup>40</sup>, comprising 8732 sounds with lengths of up to 4 s, 44.1 kHz mono, and 10 class labels; and Making Sense Of Sounds<sup>41</sup>, which includes 500 5-s, 44.1 kHz mono, sounds divided into two level categories, 5 macro-classes, and 91 subclasses. In addition, we used a 5% subset of the SoundIdeas dataset consisting of 13,697 sounds (not used for training our models) to evaluate the performance of our models (internal evaluation).

# Semantic-learning accuracy

We compared semDNN and catDNN using two prediction-accuracy metrics: Ranking score and Average Max Cosine Similarity (AMCSS). For the different variants of semDNN, which produce semantic embeddings as predictions, we employed Non-Negative Least Squares (NNLS) regression<sup>42</sup> to convert the embeddings back into word predictions. The models' training involved generating embeddings using Word2Vec, BERT, and CLAP for individual labels in the sound descriptions. However, in the evaluation phase (see section "Semantic-learning accuracy") these embeddings were averaged to create one single representative semantic embedding for each sound. To retrieve the constituent single-word embeddings from the predicted mixture, we used a NNLS<sup>42</sup> approach. The NNLS regression projected the predicted semantic embeddings onto the single-word embedding space, considering the entire dictionary as the design matrix of dimension 9960x300. By applying a nonnegativity constraint in the NNLS, the coefficients of the linear combination remained non-negative, preserving the original averaging process.

**Ranking Score** To evaluate the prediction accuracy of the NNLS regression coefficients, known as  $\beta$ -values (for semDNN, in all its variants) and the sigmoid output probabilities (for catDNN), we employed a ranking-based metric called the "ranking score." This metric allows us to compare the models' predictive abilities while considering the relative positions of the true labels within the sorted predictions. First, we obtained the NNLS  $\beta$ -values, which represent the coefficients assigned to the different words of the dictionary (9960  $\beta$ -values). The obtained  $\beta$ -values were sorted in descending order based on their magnitudes.

Similarly, we obtained sigmoid output probabilities from CatDNN and we sorted with the same criteria. These probabilities represent the model's confidence scores for each possible class or label. To calculate the ranking score, we utilized the sorted predictions. The ranking score is defined as follows:

$$m = 1 - \frac{\operatorname{rank} - 1}{N - 1} \tag{1}$$

Here, *m* represents the ranking score, *N* represents the length of the dictionary, and rank is the position in the dictionary of the predicted label corresponding to the true label. We computed the ranking score individually for each word in multi-word labels and then averaged the scores.

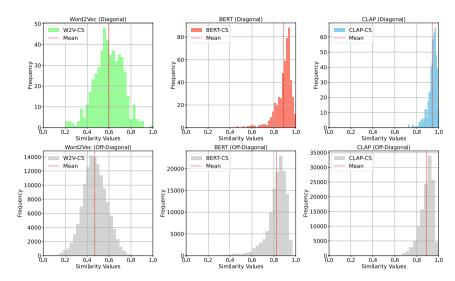
The ranking score penalizes predictions that deviate significantly from the true labels, resulting in a lower score for predictions ranked further away from the true label. Conversely, a higher score indicates a closer alignment between the predicted label and the ground truth. The ranking score is threshold-independent, allowing a comprehensive comparison of all words in the dictionary (9960 words) with their respective true labels.

**Average Maximum Cosine Similarity Score (AMCSS)** To compare the performance of the different networks we used a novel metric, the Average Maximum Cosine Similarity Score (AMCSS). The AMCSS (Average Maximum Cosine Similarity Score) is computed by considering the predicted labels and true labels. The true labels are extracted from a fixed dictionary, which is described in section "Label encoding strategies". The AMCSS is defined as:

$$AMCSS = \frac{1}{|S|} \sum_{s \in S} \max_{p \in P_N} \frac{X(s) \cdot Y(p)}{\|X(s)\| \|Y(p)\|}$$
(2)

where |S| represents the number of true sound labels, S represents the set of true sound labels, P represents the set of predicted labels,  $P_N$  represents the top N=10 words obtained from the predicted labels, X(s) represents the word embeddings of the true sound label S, Y(p) represents the word embeddings of the predicted label P and the operation in fraction calculates the cosine similarity between the word embeddings X(s) and Y(p).

To calculate the AMCSS, we compare the word embeddings of the true labels and the top 10 words obtained from the NNLS (for Word2Vec, BERT, and CLAP) or sigmoid output (for catDNN) generated from the model predictions. We calculate the cosine similarity between each word embedding in the true labels and the top 10 words. The maximum cosine similarity value among all the comparisons is taken as the AMCSS. The AMCSS is computed as the average of the maximum cosine similarity scores for each word, ensuring more robustness as compared to using only the top word from NNLS (or sigmoid). The AMCSS reflects the network's ability to



**Fig. 6.** Distribution of cosine similarities between true and predicted embeddings for different SemDNN variants. Cosine Similarity (CS) distributions between true embeddings and predictions of 500 random sounds from the SoundIdeas<sup>43</sup> test set. The upper row represents the cosine similarity between the sound embedding and its prediction, measuring the network's accuracy in predicting embeddings for the same sound (diagonal values of the similarity matrix). The lower row shows the cosine similarities between the prediction of a sound embedding, and the true embeddings of different sounds (off-diagonal values of the similarity matrix), reflecting the network's performance in comparing a reference sound to different sounds.

identify relevant words and concepts associated with the true label, even if the exact label is not among the top predictions.

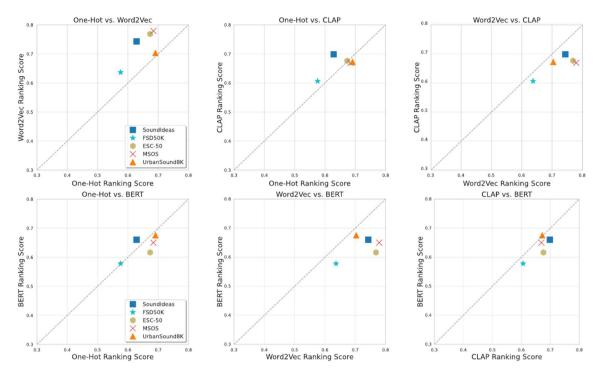
However, such a metric is influenced by the geometry of the manifold where the embeddings lie, and it is therefore misleading to directly compare the AMCSS obtained with Word2Vec with the one obtained, for instance, with BERT. We illustrate this problem more in detail in Fig. 6, where we considered 500 randomly chosen sounds from the internal test set and computed the cosine similarity matrix between the predicted and true embeddings of all the sounds. The upper row represents the values on the main diagonal of the similarity matrix, i.e. the cosine similarity between the sound embedding and its prediction, for each sound. The lower row displays instead the values outside the main diagonal, thus the cosine similarities between the prediction of a sound embedding, and the true embeddings of different sounds. A model that discriminates well a correct predictions would result in high values for the diagonal elements (top row), and lower values for the off-diagonal elements (lower row). Notably, BERT and CLAP exhibit high cosine similarity values both on the diagonal and off-diagonal, resulting in a right-skewed and lower variance distribution. In addition, the difference between the mean values of the diagonal and off-diagonal is considerably smaller for BERT and CLAP. On the other hand, Word2Vec, despite having lower overall similarity values, demonstrates higher selectivity, showing greater differences between the mean values of diagonal and off-diagonal elements. Based on these findings, we computed AMCSS using the same dictionary for all language models and decided to use Word2Vec as a reference, ensuring a more discriminative metric to compare models.

# Behaviour prediction accuracy

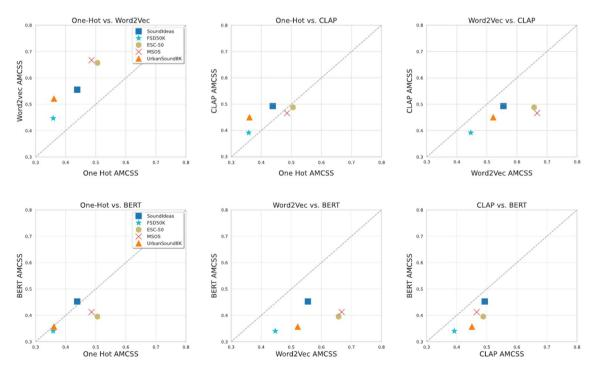
We evaluated to what extent layer-by-layer embeddings of semDNN and its variants and catDNN, and of several control networks, including the CAE, predicted perceived dissimilarity judgments obtained with humans.

### Behavioural data


In Giordano et al.'s study (Experiment 2<sup>14</sup>), data were collected from two groups, each with 20 participants. Random assignment placed participants in either the sound dissimilarity or word dissimilarity condition. In the sound dissimilarity condition, participants estimated the dissimilarity between 80 natural sounds. In the word dissimilarity condition, participants assessed the dissimilarity of sentences describing the source of each sound (e.g., "meowing cat"). For the behavioural datasets, name plus verb sound descriptors were derived from the results of a preliminary verbal identification experiment (<sup>14</sup>, Experiment 1), during which 20 individuals, who did not take part in Experiment 2, were asked to identify the sound-generating events using one verb and one or two nouns. In particular, for each of the sound stimuli, the name plus verb sound descriptors considered for the analyses in this study, and evaluated by participants in the word condition, were the modal verbs and nouns (that is, the most frequent verbs and nouns) across the 20 participants in the verbal identification experiment. Each condition involved evaluating two sets of 40 stimuli categorized as living or non-living objects. The stimuli had a median duration of 5.1 s. Sessions were conducted separately for each stimulus set, with the presentation order balanced across participants. Participants performed a hierarchical sorting task. Initially, they grouped similar sounds or verbal descriptors into 15 groups using onscreen icons. Clicking on the icons activated the



**Fig. 7.** Pairwise comparison of ranking scores among models. Averaged ranking scores of CatDNN, SemDNN with Word2Vec, SemDNN with CLAP, and SemDNN with BERT embeddings. Points below the equality line indicate better performance of the model on the x-axis for the corresponding dataset, and vice versa.



**Fig. 8. Pairwise comparison of AMCSS among models**. Average AMCSS (Average Maximum Cosine Similarity Score) for CatDNN, SemDNN with Word2Vec, SemDNN with CLAP, and SemDNN with BERT embeddings. Points below the equality line indicate superior performance of the model on the x-axis for the corresponding dataset, and vice versa.



**Fig. 9.** Bar plot summary comparison of Ranking Scores and AMCSS. The bar plot on the left represents the average Ranking Scores for CatDNN, SemDNN with Word2Vec, SemDNN with CLAP, and the BERT-trained model. The bar plot on the right represents the average AMCSS for the same models. SemDNN trained with Word2Vec consistently outperforms the other models.

corresponding stimuli. Participants then iteratively merged the two most similar groups until all stimuli were consolidated into one group. The dissimilarity between stimuli was determined based on the merging step at which they were grouped, with dissimilar sounds or words being merged at a later stage of the procedure than similar sounds or words. The resulting output is a dissimilarity matrix.

# Cross-validated representation similarity analysis

We employed a cross-validated computational modeling framework, similar to Giordano et al. 13, to predict behavioural dissimilarities using model distances derived from the network representations. To this purpose, we initially computed cosine the distance between stimuli within each layer of a specific network (encoder-only for CAE). For each network separately, we then used layer-specific distances to predict group-averaged behavioural dissimilarities within a cross-validated linear regression framework. More specifically, we adopted a repeated 10-fold cross-validation split-half approach to estimate the behaviour variance  $(R_{CV}^2)$  predicted by each network (100 random splits of participants into training and test groups, with independent standardization of groupaveraged training and test dissimilarities).  $R_{CV}^2$  was estimated as  $1 - \frac{SSE_{test}}{SST_{test}}$ , where  $SSE_{test}$  is the sum of squared prediction errors for the test set, and SST<sub>test</sub> is the total sum of squares for the test set. We performed 10,000 row per column permutations for each split, ensuring that the same object permutations were maintained across the splits. We also estimated the noise ceiling, representing the maximum predictable variance, to determine the need for model or data improvements<sup>13</sup>. This approach provided a robust framework to validate the predictive performance of our computational model against behavioural data. As additional comparison models, we considered four NLP embeddings (Word2Vec<sup>15</sup>, BERT<sup>16</sup> and CLAP<sup>17</sup> with no dimensionality reduction applied) to compare semantic learning in our audio-based semDNN with text-based learning. For Word2Vec, we computed a single semantic embedding for each sound by taking the average of the semantic embeddings for the name and verb sound descriptors. However, for BERT and CLAP, we directly obtained a single semantic embedding for each sound by estimating the semantic embedding for the name plus verb sentence. We also considered four pre-published categorical sound-to-event CNNs (Yamnet<sup>3</sup>, VGGish<sup>3</sup>, Kell<sup>44</sup>, and CNN-14 from PANNs models<sup>45</sup>) along with variants of the semDNN network (SemDNNBERT,SemDNNCLAP,SemDNNUnbal, SemDNNNoTrain).

# Results

In this section, we present the results of our experiments evaluating the performance of models in predicting semantic relations between sounds and matching human behaviour in an auditory cognitive task.

The semantic predictivity of the networks was evaluated considering both the internal SuperHardDrive Combo dataset (used for training the networks), and also considering the external datasets (FSD50k, US8k, ESC-50, and MSOS) which were not used for the training or potential subsequent fine-tuning. Figure 7 shows the pairwise comparisons of the averaged Ranking Score across all evaluation sounds from the internal and external datasets for the four tested models: CatDNN, SemDNN with Word2Vec, SemDNN with CLAP, and the model trained with BERT. Additionally, Fig. 8 showcases the AMCSS comparison between the models. The graph depicts the average AMCSS or Ranking score on the two axes, with the intersection representing the corresponding metrics for each model. In the graph, points below the line of equality indicate that the model on the x-axis performs better on that dataset, and vice versa. SemDNN trained with Word2Vec emerges as having the best performance across all the comparisons, outperforming competing models in terms of both AMCSS and Ranking scores (see Fig. 9, for bar plots of average performance metrics across all datasets).

Table 2 shows some examples of the top 5 predicted words retrieved from the NNLS, for SemDNN and its variants, and from the sigmoid activations, for catDNN. To show the results of our NLP pipeline (see section "Training dataset") in order to get labels from the SoundIdeas<sup>43</sup> dataset, we present in the first column the name of the filenames. Note in the last row how we moved from *Harrier*, which is a type of fighter jet, to its base-level category.

Our hypothesis was that SemDNN embeddings would outperform CatDNN in predicting higher-order semantic relations between sounds. To test this, we evaluated the MSOS dataset (see "Evaluation datasets"), where sounds are grouped into five macro-classes: sound effects, human, music, nature, and urban. For both SemDNN and CatDNN models, we computed pairwise normalized cosine distances between sound embeddings in the last intermediate layer (Fig. 2, arrow). In Fig. 10, the upper left panel illustrates an idealization, which synthetically reflects the original macro-class organization constructed in the left panel. In this synthetic

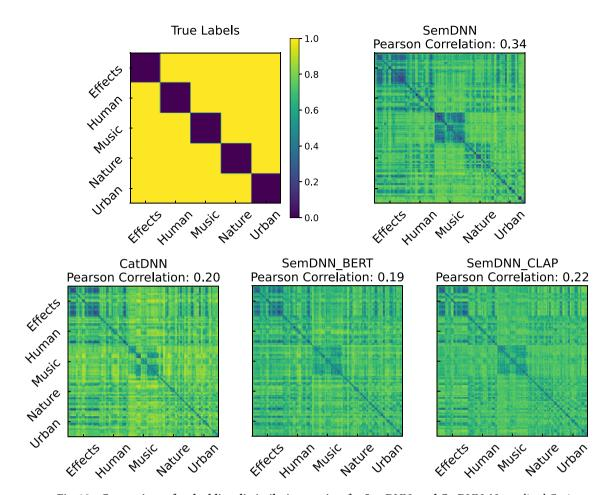


Fig. 10. Comparison of embedding dissimilarity matrices for SemDNNs and CatDNN. Normalized Cosine distances between MSOS sound embeddings of the intermediate layer 512-D of CatDNN and SemDNN trained with Word2Vec, BERT, and CLAP representations (arrow in Fig. 2). The matrix on the upper left reflects the true macro-classes, where the color scale represents the minimum (blue) and maximum (yellow) normalized distances, specifically within-category distance = 0; between-category distance = 1. The SemDNN trained with Word2Vec embedding matrix demonstrates a stronger reflection of the macro-class organization compared to the CatDNN embedding matrix and the other two SemDNN variants, as indicated by higher Pearson correlation coefficients with the true categorical model: 0.340 for SemDNN with Word2Vec, 0.194 for SemDNN with BERT, 0.224 for SemDNN with CLAP and 0.193 for CatDNN.

construction, we assigned a within-category distance of 0 and a between-category distance of 1, allowing for a clear distinction between categories.

To compare the performance of different SemDNN variants and CatDNN, we calculated normalized cosine distances and Pearson correlation coefficients between the synthetic matrix and the computed dissimilarities. The matrix in the upper right panel represents the SemDNN trained with Word2Vec embeddings dissimilarities, while the matrix in the lower left panel represents the CatDNN embeddings. The left two panels are the dissimilarities of SemDNN trained with BERT and CLAP, respectively. The color scale in all the matrices represents the normalized distances, ranging from minimum (blue) to maximum (yellow).

Among the SemDNN variants, the SemDNN model trained with Word2Vec embeddings demonstrated a stronger correlation with the true categorical model, with a Pearson correlation coefficient of 0.340. Comparatively, the SemDNN models trained with BERT and CLAP embeddings exhibited lower correlation coefficients of 0.194 and 0.224, respectively. The CatDNN embedding displayed a correlation coefficient of 0.202. Therefore, the SemDNN trained with BERT representations exhibited the weakest correlation with the true categorical model.

Figure 11 shows the ability of the various models to predict behavioural, sound, and word, dissimilarities using the cross-validated R-squared statistic. Models are grouped in four classes: semantics (blue), acoustics(light blue), CatDNNs(green), and SemDNNs (red). The noise ceiling represents the upper bound or best possible performance given data limitations or experimental constraints.

Table 3 presents a summary of the two RSA results, highlighting, on the left column, SemDNN's superior predictivity of perceived sound dissimilarity (highest  $R_{CV}^2$  value) than CatDNN and other models (see also Fig. 11). Importantly, SemDNN outperformed all the competing networks trained with categorical labels (VGGish, PANNs CNN-14, Yamnet, and Kell). CLAP was instead the most predictive of the semantic models. These results confirm our hypothesis that a network that learns continuous semantic representations from acoustics better

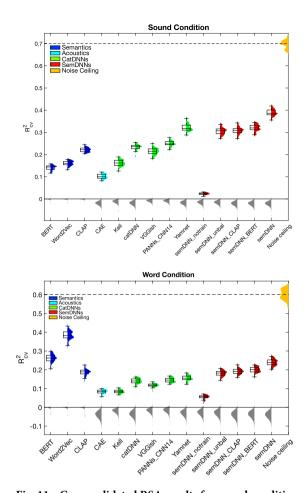


Fig. 11. Cross-validated RSA results for sound condition and word condition. The color distributions correspond to the plug-in distribution of  $R_{CV}^2$  across CV folds, represented by the box plots. The center of the box plot represents the median, while the lower and upper box limits indicate the 1st and 3rd quartiles, respectively. The bottom and top whiskers depict the data within 1.5 interquartile ranges from the 1st and 3rd quartiles, respectively. The dark gray color represents the cross-CV fold median of the permutation results. The orange color indicates the noise ceiling, with the dashed line representing the median noise ceiling across CV folds. The upper graph shows the performance of the evaluated models in predicting perceived sound dissimilarity (SemDNN outperforms all other models). The lower graph shows the performance of the evaluated models in perceived word dissimilarity, notably, Word2Vec outperforms all the other models.

Model	Sound condition R <sup>2</sup> <sub>CV</sub>	Word condition R <sup>2</sup> <sub>CV</sub>	
BERT	0.1655	0.2627	
Word2Vec	0.2112	0.3826	
CLAP	0.2201	0.1890	
CAE	0.0903	0.0849	
Kell	0.1790	0.0844	
CatDNN	0.2097	0.1403	
VGGish	0.2262	0.1177	
PANNsCNN-14	0.2627	0.1451	
Yamnet	0.3015	0.1552	
SemDNNnoTrain	0.0337	0.0570	
SemDNNunbal	0.2651	0.1824	
SemDNNCLAP	0.2786	0.1912	
SemDNNBERT	0.2831	0.2014	
SemDNN	0.3713	0.2393	

**Table 3.**  $R_{CV}^2$  obtained from the cross-validated RSA. Bold values indicate the highest Rsquare scores within each model category, highlighting the best-performing models under each condition.

approximates human behaviour compared to models considering only acoustic information, relying solely on semantic information, or learning categorical semantic representations from acoustics. SemDNN trained with Word2Vec representations outperformed SemDNN trained with CLAP or BERT representations. Additionally, training SemDNN on a semantically balanced dataset yielded better results compared to training on a randomly chosen dataset (semDNN<sub>unbal</sub>), highlighting the importance of a balanced dataset<sup>37</sup>. We also evaluated the performance of an untrained network (semDNN<sub>notrain</sub>) initialized with random values, serving as a baseline. The right column of Table 3 focuses on the prediction of word perceived dissimilarity of the considered models measured by their respective  $R_{CV}^2$  values. Notably, Word2Vec emerges as the most successful semantic model in this task. This outcome is in line with our expectations, considering the nature of our labels, which are keywords, and not actual sentences, representing the semantic content of the sounds. Among the DNN models, SemDNN stands out as the top performer in predicting word-perceived dissimilarity. This can be attributed to the fact that SemDNN is trained using Word2Vec representations, which aligns well with our keyword-based labels. The inherent strength of Word2Vec in capturing semantic relationships and similarities enables SemDNN to leverage this knowledge effectively, resulting in superior performance compared to other DNN models.

#### Discussion

We conducted a systematic exploration of the impact of employing continuous semantic embeddings (*Word2Vec, BERT, and CLAP*) in training DNNs for sound recognition, contrasting them with categorical labels (*one-hot encoding*).

Through our experiments and analyses, we gained significant perspectives into how the choice of semantic representations influences the performance of artificial hearing algorithms.

We compared the different models and the categorical model by using averaged Ranking Scores and AMCSSs (Figs. 7 and 8) on various datasets (FSD50k, US8k, ESC-50, MSOS, and the internal SuperHardDrive Combo dataset). The results consistently demonstrated that SemDNN trained with Word2Vec outperformed CatDNN and SemDNNs trained with CLAP and BERT. These findings imply that training DNNs to map sounds into a dense space preserving semantic relationships between sound sources enhances the network's ability to recognize and comprehend individual sound events. The superiority of semDNN trained with Word2Vec over those using BERT and CLAP suggests that the complexity of the optimal semantic space lies between a categorical representation, lacking semantic relations, and a context-dependent natural language space, which may involve excessively fine-grained information. Our study employed keyword labels instead of full sentences, potentially limiting models' contextual learning. While Word2Vec performs well with keywords, BERT and CLAP are both optimized for sentence-level context and might have faced limitations in this keyword-based setup. Moreover it is worth to clarify, as that we are not using context vectors (CLS) for CLAP or BERT (see section "Label encoding strategies"). Instead, we are averaging the word embeddings of each word in the label, which dilutes the contextual information. These factors may have limited the effectiveness of BERT and CLAP in our current evaluation framework. It may be interesting, in future work, to conduct similar analyses with sounds described with fully-formed sentences, such as those used in automated-captioning challenges<sup>46</sup>, and especially focusing on words for which the BERT/CLAP embeddings show sufficient variability (see e.g. "rock" in Fig. 3). Nonetheless, Word2Vec outperformed these models, suggesting that natural sound semantics may not require complex contextual information for comprehension. This finding challenges the traditional view of natural sound perception's semantic complexity, often examined through the lens of language semantics<sup>47</sup>. It suggests that the inherent characteristics of natural sounds, well-captured by Word2Vec's relatively simple semantic mapping, may not necessitate the contextual information demanded by language semantics.

Our hypothesis was that DNNs that are trained to recognize sounds and simultaneously learn the semantic relation between the sources would mimic human behaviour better than other existing networks. We assessed this hypothesis in two steps: First, we examined the ability of the DNNs to form higher-order semantic classes; second, we assessed their ability to approximate human behaviour in auditory cognitive tasks.

In the first step, we focused on the MSOS dataset, which organizes sounds into five macro-classes (effects, human, music, nature, and urban). We computed the pairwise cosine distances between sound embeddings in the last intermediate layer of SemDNN and CatDNN (Fig. 10). The results indicated that the SemDNN embedding better reflected the macro-class organization compared to the CatDNN embedding. The Pearson correlation coefficient with the true categorical model of the five macro-classes was higher for SemDNN (0.330) compared to CatDNN (0.202). Notably, semDNN (and the other networks) were not explicitly trained to group individual sounds into macro-classes. The superiority of semDNN over catDNN underscores that semDNNs leverage the semantic relation between sound sources in addition to the acoustic similarity of specific sounds.

To address the second question, we conducted a cross-validated RSA (Representational Similarity Analysis) and assessed the performance of different models in explaining perceived sound and word dissimilarity ratings (Fig. 11). The results, summarized in Table 3, demonstrated that for the sound condition, SemDNN achieved the highest  $R_{CV}^2$  value among all the models, indicating its superior ability to emulate human behavioural data. It outperformed not only CatDNN and other DNNs trained with categorical labels but also purely semantic models such as Word2Vec, BERT, and CLAP. Interestingly, SemDNN trained with Word2Vec representations exhibited better performance than SemDNN trained with CLAP or BERT representations. Moreover, we trained SemDNN with Word2Vec on a random choice dataset (SemDNNunbal) to compare the performance with a semantically balanced dataset. The results showed that SemDNN still outperformed SemDNNunbal, highlighting the importance of a semantically balanced dataset in training the model. Additionally, we included a baseline model (SemDNN<sub>notrain</sub>) that was untrained and solely initialized with random weights. For the word condition, the results are summarised in Table 3 and depicted in the lower graph of Fig. 11. Word2Vec outperforms other semantic models in predicting word dissimilarity, as expected. Since our labels are keywords rather than

complete sentences, Word2Vec effectively captures the semantic content of the sounds. None of the CatDNNs stand out among the others showing the limitations of this network to perform a simple linguistic task. On the other hand, Word2Vec's ability to capture semantic relationships and similarities enables SemDNN to leverage this knowledge effectively, leading to superior performance compared to other DNN models. Yet, for SemDNN (and the other DNNs), the behavioural data are predicted using all layers and thus DNN-based predictions include contributions from both early-mid layers (acoustics) and late layers (semantics), which may explain the lower performance of SemDNN in the word task compared to the language models.

Overall, these results provide strong evidence for the effectiveness of SemDNN in capturing both acoustic and semantic information and approximate human behaviour in auditory cognitive tasks. Integrating acoustic and semantic features proved more successful than considering acoustic information alone (CatDNN) or relying solely on pure semantic models. It's worth noting that SemDNNs were trained with over 1 million examples, while 1 billion examples were considered to train VGGish and Yamnet<sup>6</sup>, supporting the idea that—when the goal is to approximate human behaviour—ecological, balanced datasets may be more relevant than large amounts of unbalanced training data<sup>37</sup>.

# **Conclusions**

In this study, we investigated the performance of various models in performing sound recognition tasks and in their ability to approximate human behaviour in auditory cognitive tasks (sound dissimilarity ratings). Our findings provide an important understanding of the role of semantic information in these two aspects. The key conclusions drawn from our analysis are as follows:

- 1. SemDNN, combining both acoustic and semantic information, consistently outperformed CatDNNs in both sound recognition performance and approximating human behavioural data. This suggests that our approach of mapping sounds to a continuous space is a valid and advantageous alternative to the conventional method of training sound-to-event DNNs for discrete sound categories.
- SemDNN models trained with Word2Vec representations exhibited superior performance compared to other semantic representations like BERT or CLAP. This underscores the effectiveness of Word2Vec embeddings in basic sound recognition tasks. Future work should explore the generalizability of these findings, especially when using datasets with complex linguistic descriptions of sounds.
- 3. Training SemDNN models on a semantically balanced dataset improved the prediction of human behavioural data compared to training on a randomly chosen dataset. It outperformed many other models trained on a larger number of sounds, emphasizing the importance of dataset curation and the use of ecologically valid datasets, particularly when aiming to approximate human behaviour.

In summary, our study advances our understanding of the interplay between acoustics and semantics in both sound-to-event DNNs and human listeners. This paves the way for future research to optimize models and enhance their alignment with human perceptual judgments.

# Data availability

The data that support the findings of this study are available from SoundIdeas Inc.<sup>43</sup> but restrictions apply to the availability of these data, which were used under Royalty free license<sup>48</sup> for the current study, and so are not publicly available.

Received: 21 December 2023; Accepted: 30 August 2024 Published online: 09 September 2024

# References

- Bansal, A. & Garg, N. K. Environmental sound classification: A descriptive review of the literature. *Intell. Syst. Appl.* 16, 200115 (2022).
- Fukushima, K. & Miyake, S. Neocognitron: A self-organizing neural network model for a mechanism of visual pattern recognition. In Competition and Cooperation in Neural Nets 267–285 (Springer, 1982).
- 3. Hershey, S., Chaudhuri, S., Ellis, D. P. W., Gemmeke, J. F. et al. CNN architectures for large-scale audio classification. In *Proc. ICASSP 2017*, pp. 131–135 (2017).
- 4. Huang, J. J. & Leanos, J. J. A. AcINET: Efficient end-to-end audio classification CNN. arXiv preprint arXiv:1811.06669 (2018).
- 5. Kong, Q. et al. PANNs: Large-scale pretrained audio neural networks for audio pattern recognition. IEEE/ACM Trans. Audio Speech Lang. Process. 28(1), 2880–2894. https://doi.org/10.1109/TASLP.2020.3030497 (2020) arXiv:1912.10211.
- Gemmeke, J. F., Ellis, D. P. W., Freedman, D., Jansen, A., Lawrence, W., Moore, R. C., Plakal, M. & Ritter, M. Audio set: An ontology and human-labeled dataset for audio events. In *Proc. IEEE ICASSP 2017*, New Orleans (2017).
- 7. Grooby, E. et al. Real-time multi-level neonatal heart and lung sound quality assessment for telehealth applications. *IEEE Access* 10, 10934–10948 (2022).
- 8. Mariscal-Harana, J. et al. Audio-based aircraft detection system for safe RPAS BVLOS operations. Electronics 9(12), 2076 (2020).
- Scheidwasser-Clow, N., Kegler, M., Beckmann, P. & Cernak, M. SERAB: A multi-lingual benchmark for speech emotion recognition. In ICASSP 2022–2022 IEEE International Conference on Acoustics, Speech and Signal Processing (ICASSP) 7697–7701 (IEEE, 2022).
- Fonseca, E., Favory, X., Pons, J., Font, F. & Serra, X. FSD50K: An open dataset of human-labeled sound events. IEEE/ACM Trans. Audio Speech Lang. Process. 30, 829–852. https://doi.org/10.1109/TASLP.2021.3133208. arXiv:2010.00475 (2022).
- 11. Jimenez, A., Elizalde, B. & Raj, B. Sound event classification using ontology-based neural networks. In *Proceedings of the Annual Conference on Neural Information Processing Systems*, vol. 9 (2018).
- Gregg, M. K. & Samuel, A. G. The importance of semantics in auditory representations. Atten. Percept. Psychophys. 71, 607–619 (2009).

- 13. Giordano, B. L., Esposito, M., Valente, G. & Formisano, E. Intermediate acoustic-to-semantic representations link behavioral and neural responses to natural sounds. *Nat. Neurosci.* 26, 664–672 (2023).
- 14. Giordano, B. L., McDonnell, J. & McAdams, S. Hearing living symbols and nonliving icons: Category-specificities in the cognitive processing of environmental sounds. *Brain Cogn.* 73, 7–19 (2010).
- 15. Mikolov, T., Chen, K., Corrado, G. & Dean, J. Efficient estimation of word representations in vector space. arXiv:1301.3781 (2013).
- Devlin, J., Chang, M.-W., Lee, K. & Toutanova, K. Bert: Pre-training of deep bidirectional transformers for language understanding. arXiv preprint arXiv:1810.04805 (2018).
- 17. Elizalde, B., Deshmukh, S., Ismail, M. A. & Wang, H. Clap: Learning audio concepts from natural language supervision. arXiv preprint arXiv:2206.04769 (2022).
- 18. SoundIdeasInc. SuperHardDriveCombo. https://www.sound-ideas.com/Product/28/Super-Hard-Drive-Combo [Online]
- Xie, H., Räsänen, O. & Virtanen, T. Zero-shot audio classification with factored linear and nonlinear acoustic-semantic projections. arXiv. https://doi.org/10.48550/ARXIV.2011.12657. https://arxiv.org/abs/2011.12657 (2020).
- 20. Heller, L. M., Elizalde, B., Raj, B. & Deshmukh, S. Synergy between human and machine approaches to sound/scene recognition and processing: An overview of ICASSP special session (2023).
- 21. van der Maaten, L. & Hinton, G. Visualizing data using T-SNE. J. Mach. Learn. Res. 9(86), 2579-2605 (2008).
- 22. Srivastava, N., Hinton, G., Krizhevsky, A., Sutskever, I. & Salakhutdinov, R. Dropout: A simple way to prevent neural networks from overfitting. *J. Mach. Learn. Res.* 15, 1929–1958 (2014).
- 23. Ioffe, S. & Szegedy, C. Batch normalization: Accelerating deep network training by reducing internal covariate shift. In *International Conference on Machine Learning* 448–456 (PMLR, 2015).
- 24. Wang, J., Zhou, F., Wen, S., Liu, X., & Lin, Y. Deep Metric Learning with Angular Loss (2017).
- 25. Pennington, J., Socher, R. & Manning, C. D. Glove: Global vectors for word representation. In *Proceedings of the 2014 Conference on Empirical Methods in Natural Language Processing (EMNLP)*, pp. 1532–1543 (2014).
- Bojanowski, P., Grave, E., Joulin, A. & Mikolov, T. Enriching word vectors with subword information. Trans. Assoc. Comput. Linguist. 5, 135–146 (2017).
- 27. Géron, A. Hands-on Machine Learning with Scikit-Learn, Keras, and TensorFlow (O'Reilly Media Inc., 2022).
- 28. He, K., Zhang, X., Ren, S. & Sun, J. Deep Residual Learning for Image Recognition (2015).
- 29. Inc., S. DigiEffects-dataset. https://www.sound-ideas.com/Product/130/Digiffects-Sound-Effects-Library [Online].
- 30. SoundIdeasInc. GenHD-dataset. https://www.sound-ideas.com/Product/27/The-General-HD-Sound-Effects-Collection [Online].
- 31. SoundIdeasInc. Holliwood-dataset. https://www.sound-ideas.com/Collection/3/2/0/The-Hollywood-Edge-Sound-Effects-Libraries [Online].
- 32. SoundIdeasInc. Mike-McDonough. https://www.sound-ideas.com/Product/919/Mike-McDonough-SFX-Collection-on-Hard-Drive [Online].
- 33. SoundIdeasInc. Seraphine. https://www.sound-ideas.com/Product/735/Frank-Serafine-Sound-Effects-Hard-Drive [Online].
- 34. SoundIdeasInc. SoundStorm-dataset. https://www.sound-ideas.com/Product/376/Soundstorm-Sound-Effects-Library [Online].
- 35. SoundIdeasInc. Ultimate-dataset. https://www.sound-ideas.com/Product/508/Sound-Ideas-Ultimate-Sound-Effects-Collection [Online].
- 36. Google: GoogleNewsPretrainedModel. https://code.google.com/archive/p/word2vec/ [Online] (2013).
- 37. Mehrer, J., Spoerer, C. J., Jones, E. C., Kriegeskorte, N. & Kietzmann, T. C. An ecologically motivated image dataset for deep learning yields better models of human vision. *Proc. Natl. Acad. Sci. USA* 118(8), 1–9. https://doi.org/10.1073/pnas.2011417118 (2021).
- 38. Murtagh, F. & Legendre, P. Ward's hierarchical agglomerative clustering method: Which algorithms implement ward's criterion?. *J. Classif.* 31, 274–295 (2014).
- 39. Piczak, K. J. Esc: Dataset for environmental sound classification. In *Proceedings of the 23rd ACM International Conference on Multimedia*, pp. 1015–1018 (2015).
- Salamon, J., Jacoby, C. & Bello, J. P. A dataset and taxonomy for urban sound research. MM 2014—Proceedings of the 2014 ACM Conference on Multimedia (3), pp. 1041–1044. https://doi.org/10.1145/2647868.2655045 (2014).
- 41. CVSSP: MSOS-dataset. https://cvssp.org/projects/makingsenseofsounds/site/challenge/ [Online] (2013).
- 42. Lawson, C. L. & Hanson, R. J. Solving Least Squares Problems (SIAM, 1995).
- 43. Inc., S. Super Hard Drive Combo. https://www.sound-ideas.com/Product/28/Super-Hard-Drive-Combo/ [Online] (2022).
- 44. Kell, A. J. E., Yamins, D. L. K., Shook, E. N., Norman-Haignere, S. V. & McDermott, J. H. A task-optimized neural network replicates human auditory behavior, predicts brain responses, and reveals a cortical processing hierarchy. *Neuron* 98, 630–64416 (2018).
- 45. Kong, Q., Cao, Y., Iqbal, T., Wang, Y., Wang, W. & Plumbley, M. D. PANNs: Large-Scale Pretrained Audio Neural Networks for Audio Pattern Recognition (2020).
- Drossos, K., Lipping, S. & Virtanen, T. Clotho: An audio captioning dataset. In ICASSP 2020-2020 IEEE International Conference on Acoustics, Speech and Signal Processing (ICASSP), pp. 736–740 (IEEE, 2020).
- 47. Giordano, B. L., de Miranda Azevedo, R., Plasencia-Calaña, Y., Formisano, E. & Dumontier, M. What do we mean with sound semantics, exactly? A survey of taxonomies and ontologies of everyday sounds. *Front. Psychol.* 13, 964209 (2022).
- 48. Inc., S. SoundIdeasLicense. https://www.sound-ideas.com/Page/Sound-Ideas-End-User-License [Online] (2022).
- 49. Ladjal, S., Newson, A. & Pham, C.-H. A PCA-like Autoencoder (2019).
- Pham, C.-H., Ladjal, S. & Newson, A. PCA-AE: Principal component analysis autoencoder for organising the latent space of generative networks. J. Math. Imaging Vis. 64(5), 569–585 (2022).

# Acknowledgements

This work was supported by the Dutch Research Council (NWO 406.20.GO.030 to EF), the French National Research Agency (ANR-21-CE37-0027-01 to BLG; ANR-16-CONV-0002—ILCB; ANR11-LABX-0036—BLRI), Data Science Research Infrastructure (DSRI; Maastricht University) and the Dutch Province of Limburg.

# **Author contributions**

M.E. and E.F. conceptualized the study. M.E., B.L.G, Y.P.C., E.F. developed the methodology. M.E., B.L.G. and E.F. wrote the software. M.E., G.V. and E.F. validated the results. M.E., B.L.G. and E.F. conducted the formal analysis and investigation. M.E. B.L.G. and E.F. provided resources. M.E. curated the data. M.E. and E.F. wrote the original draft of the manuscript. M.E. B.L.G. and E.F. wrote, and all authors reviewed and edited the manuscript. B.L.G. and E.F. visualized, supervised and administered the project and acquired funding.

# Competing interests

The authors declare no competing interests.

# Additional information

**Supplementary Information** The online version contains supplementary material available at https://doi.org/10.1038/s41598-024-71693-9.

**Correspondence** and requests for materials should be addressed to M.E. or E.F.

Reprints and permissions information is available at www.nature.com/reprints.

**Publisher's note** Springer Nature remains neutral with regard to jurisdictional claims in published maps and institutional affiliations.

**Open Access** This article is licensed under a Creative Commons Attribution-NonCommercial-NoDerivatives 4.0 International License, which permits any non-commercial use, sharing, distribution and reproduction in any medium or format, as long as you give appropriate credit to the original author(s) and the source, provide a link to the Creative Commons licence, and indicate if you modified the licensed material. You do not have permission under this licence to share adapted material derived from this article or parts of it. The images or other third party material in this article are included in the article's Creative Commons licence, unless indicated otherwise in a credit line to the material. If material is not included in the article's Creative Commons licence and your intended use is not permitted by statutory regulation or exceeds the permitted use, you will need to obtain permission directly from the copyright holder. To view a copy of this licence, visit <a href="http://creativecommons.org/licenses/by-nc-nd/4.0/">http://creativecommons.org/licenses/by-nc-nd/4.0/</a>.

© The Author(s) 2024