## Post Memory Corruption Memory Analysis



jonathan@ toucan-system.com

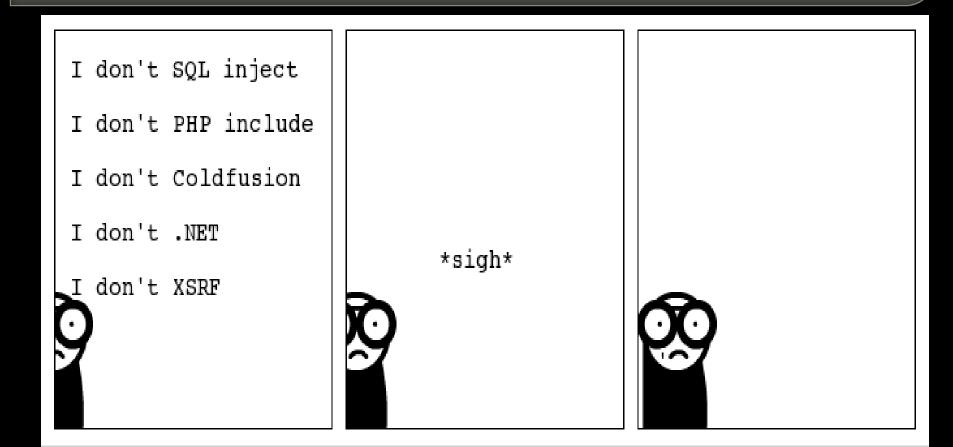
#### Jonathan Brossard CEO – Toucan System



## Who am I?

- Security Research Engineer at Toucan System
- Speaker at Blackhat, Defcon, HITB, H2HC, Kiwicon, Ruxcon.
- Organiser of the Hackito Ergo Sum conference (Paris).
- I'm the guy who comes to CCC with 90+ slides...

## I don't reverse plain text



## Agenda

A few basics

Being environment aware

**PMCMA** Design

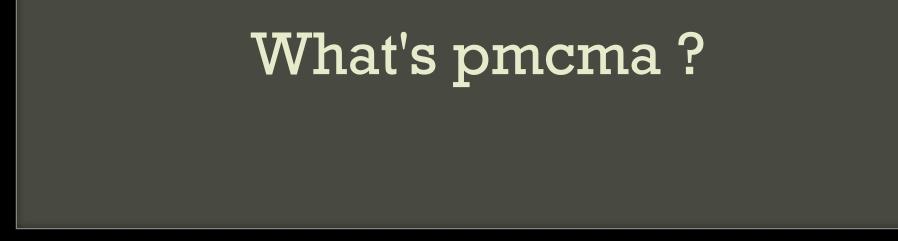
Extending Pmcma

Stack desynchronization

#### Tool available at http://www.pmcma.org

## We got 10k downloads+ in 2 less than months...

... and every email we get is questioning exploitation of remote stack overflows instead of invalid memory writes...;(



- It's a debugger, for Linux (maybe one day \*NIX) ptrace() based.
- Pmcma allows to find and test exploitation scenarios.
- Pmcma's output is a roadmap to exploitation, not exploit code.
- Tells you if a given bug triggering an invalid memory access is a vulnerability, if it is exploitable with the state of the art, and how to exploit it.

## What's pmcma ?



## Coz you asked for it...

#### NX/SSP (stack cookies)/ASLR/PIE/STATIC GOT/Ascii Armoring...

=> No problem, easy cheesy : can be done with static analysis (of the libc/binary) only.

SSP : cookies can be bruteforced remotely (cf Ben Hawks @ Ruxcon 2006).

#### FORTIFY :

- Doesn't apply all the time.
- Fails silently (this is bad !!)
- Is consistent under Linux (but not Apple...)

#### PIE :

- The bug new thing (every deamon compiled with PIE under ubuntu 10.10)
- No public exploits (untill today ;)
- We can bruteforce the saved EIP, then get back to ret2plt or ROP.



## Now, let's move to the real thing...

### **A FEW BASICS**

## Seriously, can we skip this section ?

## How do applications crash ?

- \* Stack corruptions -> stack overflows, usually now detected because of SSP | studied a LOT
- \* Signal 6 -> assert(),abort(): unexpected execution paths (assert() in particular), heap corruptions
- \* Segfault (Signal 11) -> Invalid memory access

## How do applications crash ?

- \* Stack corruptions -> stack overflows, usually now detected because of SSP | studied a LOT
- \* Signal 6 -> assert(),abort(): unexpected execution paths (assert() in particular), heap corruptions
- \* Segfault (Signal 11) -> Invalid memory access

## Invalid memory access

- trying to read a page not readable. often not mapped at all.
- trying to write to a page not writable. often not mapped at all.
- trying to execute a page not executable. often not mapped at all.

## Why do they happen?

Because of any kind of miscomputation, really :

- integer overflows in loop counters or destination registers when copying/initializing data, casting errors when extending registers or
- uninitialised memory, dangling pointers
- variable misuse
- heap overflows (when inadvertently overwriting a function ptr)
- missing format strings
- overflows in heap, .data, .bss, or any other writable section (including shared libraries).
- stack overflows when no stack cookies are present...

## Exploiting invalid exec

#### Trivial, really. Eg :

#### call eax

#### with eax fully user controled

#### cmp BYTE PTR [ebx+0x8],0x9

#### CVE-2011-0761 (Perl)

Eg:

## Invalid memory reads (1/2)

## Invalid memory reads (2/2)

#### Eg :

#### CVE-2011-0764 (t1lib)

#### fld QWORD PTR [eax+0x8]

# Exploiting invalid memory reads ?

- usually plain not exploitable
- won't allow us to modify the memory of the mapping directly
- in theory : we could perform a user controled read, to trigger a second (better) bug.

## Invalid memory writes

#### Eg:

#### CVE-2011-1824 (Opera)

#### mov DWORD PTR [ebx+edx\*1],eax

### How to...

#### To exploit invalid writes, we need to find ways to transform an arbitray write into an arbitrary exec.

The most obvious targets are function pointers.

## Exploiting invalid memory writes : scenario

- Target a known function pointer (typically : .dtors, GOT entry...).
  Can be prevented at compile time : no .dtors, static GOT...
- Target function pointers in the whole binary ?
- Overwrite a given location to trigger an other bug (eg : stack overflow)

## **Being environment aware**

## Problems to take into account

- Kernel : ASLR ? NX ?
- Compilation/linking : RELRO (partial/full) ? no .dtors section ? SSP ? FORTIFY\_SOURCE ?
- => Pmcma needs to mesure/detect those features



## Major problem when chosing an exploitation strategy.

## ASLR : not perfect

- Prelinking (default on Fedora) breaks ASLR
- All kernels don't have the same randomization strength.
- Non PIE binaries

=> Truth is : we need better tools to test it !

## **Testing ASLR**

-Run a binary X times (say X=100)
-Stop execution after loading
-Record mappings.

=> Compare mappings, deduce randomization

#### DEMO : being environment aware

### **PMCMA DESIGN**

## GOALS

- We want to test overwriting different memory locations inside a process and see if they have an influence over the flow of execution
- We want to scale to big applications (web browsers, network deamons...)
- We want a decent execution time

#### mk\_fork()

#### The idea :

- We start analysing after a SEGFAULT
   We make the process fork() (many many times)
- -Inside each offspring, we overwrite a different memory location

#### mk\_fork() : benefits

Mapping looks « just like » it will when actually exploiting a binary

No ASLR/mapping replication problem

Exhaustive and hopefully fast

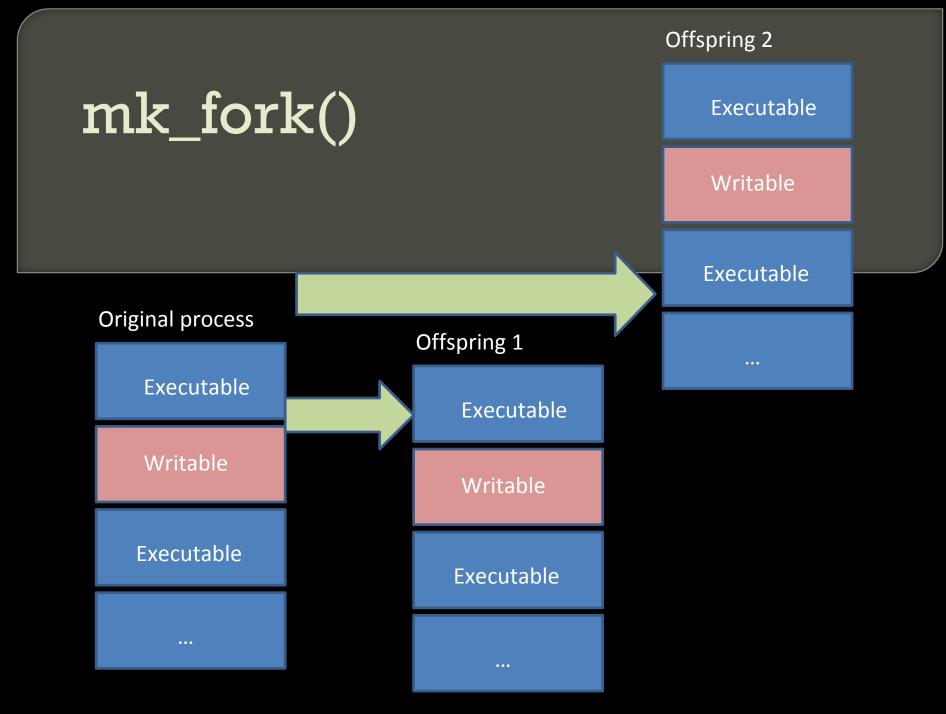
# How to force a process to fork ?

- 1) Find a +X location mapped in memory.
- 2) Save registers
- 3) Use ptrace() to inject fork() shellcode.
- 4) Modify registers so eip points to shellcode.
- 5) Execute shellcode.
- 6) Wait() for both original process and offspring.
- 7) Restore bytes in both processes.
- 8) Restore registers in both processes.

#### Forking shellcode

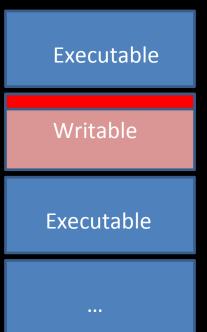
;forking shellcode: 00000000 6631C0 0000003 B002 0000005 CD80

xor eax,eax mov al,0x2 int 0x80





#### Offspring 1



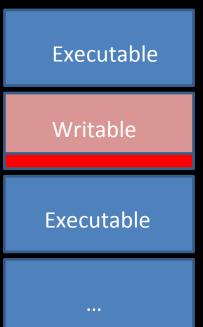


#### Offspring 2



#### mk\_fork()

#### Offspring n



#### mk\_fork() : PROS

- allows for multiple tests out of a single process
- fast, efficient (no recording of memory snapshots)
- no need to use breakpoints
- no single stepping

#### mk\_fork() : CONS

- Dealing with offsprings termination ? (Zombie processes)
- I/O, IPC, network sockets will be in unpredictable state
- Hence syscalls will get wrong too (!!)

#### Zombie reaping

- Avoid the wait() for a SIGCHILD in the parent process.
- Kill processes after a given timeout, including all of their children.

## Zombie reaping : the SIGCHILD problem

If we can have the parent process ignore SIGCHILD signals, we won't create Zombies.

=> We inject a small shellcode to perform this via sigaction()

## Zombie reaping : the SIGCHILD problem

- 1) Find a +X location mapped in memory.
- 2) Save registers
- 3) Use ptrace() to inject sigaction() shellcode.
- 4) Modify registers so eip points to shellcode.
- 5) Execute shellcode.
- 6) Wait() for the process while executing shellcode.
- 7) Restore bytes in +X location.
- 8) Restore registers in the process.

### Force process grouping : shellcode

; Sigaction shellcode: // Zombie reaper ; struct sigaction sa = {.sa\_handler = SIG\_IGN}; ; sigaction(SIGCHLD, &sa, NULL);

\_start:

nop nop nop call fake

fake:

pop ecx

add ecx,0x18 ; delta to sigaction structure

xor eax,eax

mov al,0x43 ; sigaction mov ebx,0x11 ; SIGCHLD xor edx,edx ; 0x00 int 0x80

db 0xcc, 0xcc, 0xcc, 0xcc

; struct sigaction sa = {.sa\_handler = SIG\_IGN};

 $\begin{array}{c} db \ 01, \ 00, \$ 

## Zombie reaping : killing the offsprings and their children

Fortunatly, this is possible using « process grouping »...

#### Process grouping

setpgid() sets the PGID of the process specified by pid to pgid. If pid is zero, then the process ID of the calling process is used. If pgid is zero, then the PGID of the process specified by pid is made the same as its process ID. If setpgid() is used to move a process from one process group to another (as is done by some shells when creating pipelines), both process groups must be part of the same session (see setsid(2) and credentials(7)). In this case, the pgid specifies an existing process group to be joined and the session ID of that group must match the session ID of the joining process.

### Zombie reaping : forcing process grouping

- 1) Find a +X location mapped in memory.
- 2) Save registers
- 3) Use ptrace() to inject setpgid() shellcode.
- 4) Modify registers so eip points to shellcode.
- 5) Execute shellcode.
- 6) Wait() for the process while executing shellcode.
- 7) Restore bytes in +X location.
- 8) Restore registers in the process.

#### Force process grouping...

; setpgid(0,0); shellcode

,

start:	
nop	
nop	
nop	
nop	
mov eax,0x39	; setpgid
xor ebx,ebx	
xor ecx,ecx	
int 0x80	

db 0xcc, 0xcc

### Zombie reaping : final details

### From now on, to kill a process and all of its children :

kill (-pid, SIGTERM);

#### IPC, I/O, invalid syscalls

One possibility is to recode correct execution on the original process (after clearing signals and ignoring the SEGFAULT). Then replay/fake the syscalls on the offsprings.

=> Minimal userland « virtualization ».

#### **PMCMA : FEATURES**

### Exploiting invalid memory writes via function pointers

We now want to find all the function pointers called by the application from the instruction which triggered the SEGFAULT until it actually halts.

(including pointers in shared libraries!!)

## Finding all the function pointers actually called

- 1) Parse all the +W memory, look for possible pointers to any section
- 1 bis) optionally disassemble the destination and see if it is a proper prologue.
- 2) use mk\_fork() to create many children
- 3) in each children, overwrite a different possible function pointer with a canari value (0xf1f2f3f4).
- 4) Monitor execution of the offsprings

## Finding all the function pointers actually called

#### Overwritten pointer leads to execution of canari address 0xf1f2f3f4

<=> We found a called function pointer.

## Finding all the function pointers actually called



#### So what can we test now ?

Invalid write anything anywhere :

attacker has full control over data written and destination where written

=> GAME OVER

#### So what can we test now ?

Overflows (in any writtable section but the stack) : Simply limit the results of pmcma to this section.

#### So what can we test now ?

What if the attacker has little or no control over the data being written (arbitrary write non controled data, anywhere) ? Partial overwrites and pointers truncation

If we can't properly overwrite a function pointer, maybe we can still **truncate** one (with the data we don't control) so that it transfers execution to a controled memory zone ?

#### Exemple :

--[ Function pointers exploitable by truncation with 0x41424344:

At 0xb70ce070 : 0xb70c63c2 will become 0xb70c4142 (lower truncated by 16 bits, dest perms:RW) At 0xb70e40a4 : 0xb70ca8f2 will become 0xb70c4142 (lower truncated by 16 bits, dest perms:RW) At 0xb70ec080 : 0xb70e5e02 will become 0xb70e4142 (lower truncated by 16 bits, dest perms:RW) At 0xb731a030 : 0xb7315da2 will become 0xb7314142 (lower truncated by 16 bits, dest perms:RW) At 0xb73230a4 : 0xb732003a will become 0xb7324142 (lower truncated by 16 bits, dest perms:RW) At 0xb732803c : 0xb7325a36 will become 0xb7324142 (lower truncated by 16 bits, dest perms:RW) At 0xb732803c : 0xb7325a36 will become 0xb7324142 (lower truncated by 16 bits, dest perms:RW) At 0xb732803c : 0xb7325a36 will become 0xb7324142 (lower truncated by 16 bits, dest perms:RW)

#### One more situation...

Sometimes, an attacker has limited control over the destination of the write (wether he controls the data being written or not).

Eg:4b aligned memory writes.

### Exploiting 4b aligned memory writes

We can't attack a function pointer directly, unless it is unaligned (rare because of compiler internals).

Pmcma will still let you know if this happens ;)

### Exploiting 4b aligned memory writes : plan B

Find all « normal » variables we can overwrite/truncate, and attempt to trigger a second bug because of this overwrite.

### Finding all unaligned memory accesses

Setting the unaligned flag in the EFLAGS register will trigger a signal 7 uppon next access of unaligned memory (read/write).

## Finding all unaligned memory accesses



### Finding all unaligned memory accesses

#### DEMO x86\_64

# Defeating ASLR : Automated memory mapping leakage

How does WTFuzz did it at CansecWest 2010 to win the pwn2own contest against IE8/Windows 7 ?

Overwrite the null terminator of a JS string to perform a mem leak uppon usage (trailing bytes). Defeating ASLR with an arbitrary write ?

In the original process :

- use ptrace() PTRACE\_SYSCALL
- record the calls to sys\_write() and sys\_socketall() (wrapper to sys\_send() or sys\_sendto()...), including : where is the data sent ? How many bytes ?

# Defeating ASLR with an arbitrary write ?

Create many offsprings using mk\_fork().

- -In each of them : overwrite a different location with dummy data.
- -Follow execution using PTRACE\_SYSCALL
- -Monitor differences : a different address or a bigger size means a memory leak :)

### **Extending Pmcma**

Means of modifying the flow of execution without function pointers

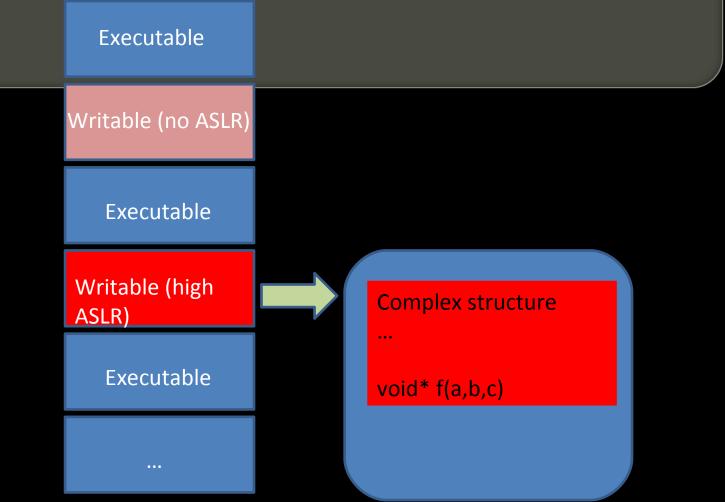
#### Call tables. Calling [Offset+register]

=> This is also already performed automatically using pmcma.

### Pointers and ASLR

If overwritting a given function pointer isn't practical because of ASLR : is it possible to overwrite a pointer (in an other section) to a structure containing this function pointer ? Would this « other section » be less randomised ?

# Finding pointers to structures containing function pointers



# Finding pointers to structures containing function pointers

We'd like to have the debugged process create a new section, with a given mapping (to ease identify).

Modify a possible pointer per offspring (use mk\_fork()).

Monitor execution : is the offspring calling a function pointer from our custom mapping ?

# Forcing a process to create a new mapping :

- 1) Find a +X location mapped in memory.
- 2) Save registers
- 3) Use ptrace() to inject mmap() shellcode.
- 4) Modify registers so eip points to shellcode.
- 5) Execute shellcode.
- 6) Wait() for the process while executing shellcode.
- 7) Restore bytes in +X location.
- 8) Restore registers in the process.

; ; old\_mmap(NULL, 4096, PROT\_READ | PROT\_WRITE, MAP\_SHARED | MAP\_ANONYMOUS, 0, 0) shellcode: ;

\_start: nop nop nop nop xor eax, eax xor ebx, ebx xor ecx, ecx xor edx, edx xor esi, esi xor edi, edi mov bx, 0x1000 ; l page mov cl, 0x3 ; PROT READ | PROT WRITE mov dl, 0x21 ; MAP\_SHARED | MAP\_ANON push eax push eax push edx push ecx push ebx push eax mov ebx, esp mov al, 0x5a ; sys\_mmap int 0x80 ; eax contains address of new mapping

db 0xcc, 0xcc, 0xcc, 0xcc

# Testing exhaustively arbitrary writes

#### In case all of the above failed...

Can we trigger secondary bugs by overwritting specific memory locations ?

## Testing exhaustively arbitrary writes

Complexity is huge !

Still doable with Pmcma, with no guaranty over the time of execution.

# Testing exhaustively arbitrary reads

In the same veine, attacker controled invalid reads can trigger secondary bugs, which will be exploitable.

=> We can test the whole 4+ billions search space (under x86 Intel architecture), or just a few evenly chosen ones.

### Stack desynchronization

#### W^X is a problem.

Even if we can overwrite fully a function pointer and modify the flow of execution... what do we want to execute in 2011 ?

### Stack desynchronization

Instead of returning directly to shellcode in +W section (hence probably not +X) :

- -Return to a function epilogue chosen so that esp will be set to user controled data in the stack.
- Fake stack frames in the stack itself.
- Use your favorite ROP/ret2plt shellcode

- stack is ~1000 big (at analysis time)
- we find a function pointer to overwrite (at 0x0806700c)
- we overwrite it with a carefully chosen prologue (inc esp by more than 1000)

jonathan@blackbox:~\$ objdump -Mintel -d /usr/bin/sudo

805277a:	81 c4 20 20 00	00 (	add esp,0x2020
8052780:	5b	pop	ebx
8052781:	5e	pop	esi
8052782:	5d	pop	ebp
8052783:	c3	ret	

We can control the destination where esp is going to point : simply use an environment variable

TOTO=mydata sudo

We then forge fake stack frames in the stack itself

- « Nop sled » : any pointer to 'ret'

Eg:804997b: c3 ret

- Then copy shellcode to .bss byte per byte using memcpy via ret2plt
- Use GOT overwrite to get pointer to mprotect() in the GOT (ROP)
- call mprotect to make .bss +X via ret2plt
- return to shellcode in .bss

#### DEMOS

### Future Work

- port to more architectures (Linux x86\_64 on the way, arm...)
- port to more OS (Mac OSX, \*BSD)
- port to Windows (hard)
- add tests for other bug classes

### Thank you for coming

## Questions ?

