

## Social interactions throughout life impair longevity and age-specific mating success in male parasitoids

Blandine Charrat, Dominique Allainé, Jean-François Lemaître, Nelly Burlet, Camille Mermet-Bouvier, Christophe Bressac, Isabelle Amat, Emmanuel Desouhant

### ▶ To cite this version:

Blandine Charrat, Dominique Allainé, Jean-François Lemaître, Nelly Burlet, Camille Mermet-Bouvier, et al.. Social interactions throughout life impair longevity and age-specific mating success in male parasitoids. Behavioral Ecology and Sociobiology, 2024, 78, pp.90. 10.1007/s00265-024-03506-y . hal-04668711

## HAL Id: hal-04668711 https://hal.science/hal-04668711

Submitted on 7 Aug 2024

**HAL** is a multi-disciplinary open access archive for the deposit and dissemination of scientific research documents, whether they are published or not. The documents may come from teaching and research institutions in France or abroad, or from public or private research centers. L'archive ouverte pluridisciplinaire **HAL**, est destinée au dépôt et à la diffusion de documents scientifiques de niveau recherche, publiés ou non, émanant des établissements d'enseignement et de recherche français ou étrangers, des laboratoires publics ou privés.

# Social interactions throughout life impair longevity and age-specific mating success in male parasitoids

#### Authors:

Blandine Charrat<sup>\*1</sup> (ORCID: 0000-0002-3730-0387), Dominique Allainé<sup>1</sup> (ORCID: 0000-0001-9767-5992), Jean-François Lemaître<sup>1</sup> (ORCID: 0000-0001-9898-2353), Nelly Burlet<sup>1</sup> (ORCID: 0000-0003-3231-4154), Camille Mermet-Bouvier<sup>1</sup> (ORCID: 0000-0002-9192-5046), Christophe Bressac<sup>2</sup> (ORCID: 0000-0001-7609-8970), Isabelle Amat<sup>1</sup> (ORCID: 0000-0003-1058-9309) & Emmanuel Desouhant<sup>1</sup> (ORCID: 0000-0003-0317-4463)

<sup>1</sup>: Université Claude Bernard Lyon 1, CNRS, VetAgro Sup, UMR 5558 Biométrie et Biologie Evolutive, Bat. G Mendel 43 bd du 11Novembre 1918, 69622 Villeurbanne Cedex, France
<sup>2</sup>: Institut de Recherche sur la Biologie de l'Insecte (IRBI), UMR 7261 CNRS-University of Tours, 37200 Tours, France

\*: corresponding authors: <a href="mailto:blandine.charrat@gmail.com">blandine.charrat@gmail.com</a>

#### Abstract:

Social interactions among individuals within a species profoundly influence behavioural and life history traits, impacting fitness. While extensively studied in cooperative and eusocial species, the effects of social environment on fitness in non-social species, particularly insects, remain less explored. Our study investigates the impact of social environment, specifically male density, on fitness-related traits in the hymenopteran parasitoid *Venturia canescens*. The research focuses on longevity, reproductive behaviours (latency before mating, mating probability and duration), and offspring production capacity. Through a lifespan study, males were exposed to either isolation or

regular encounters with conspecific males, alternating with periods of female presence or absence. Results show a trend of reduced longevity in socially exposed males and a significant decline in mating success with age in the social context. However, reproductive behaviours and offspring produced by males remain unaffected. This study sheds light on the intricate interplay between social environment, ageing, and reproductive strategies in non-social insect species, emphasizing the need for further exploration of social effects on male behaviour and notably potential influences of interactions between male and females but also between females.

**Keywords:** *Venturia canescens*, senescence, reproductive experience, physical interactions, past social information

#### **Statements and Declarations**

**Significance Statement:** Impacts of social interactions on individuals were largely explored in social species, but remain little studied in non-social ones. This study aims at testing the impact of male-male interactions before the encounter of a female (past social interactions) on male reproductive behaviours and longevity in a non-social parasitoid wasp. We show that longevity is negatively affected by the past social interactions in this wasp. Those interactions also impose a decline in male mating probability with age (senescence pattern) or mating experience (number of matings). Latency before mating, mating duration and offspring production are not influenced by social environment. On the other hand, offspring production increases with mating experience.

Conflict of interest: The authors declare to have no conflict of interest.

**Contribution Statement:** All authors contributed to the study conception and design. Experimentations by B. Charrat, N. Burlet and C. Mermet-Bouvier and analyses were performed by B. Charrat. Interpretations of the results and the first draft of the manuscript was done by B. Charrat, I. Amat, D. Allainé and E. Desouhant and all authors commented on previous versions of the manuscript. All authors read and approved the final manuscript. **Data availability Statement:** The datasets generated during and/or analysed during the current study are available in the figshare repository, <u>https://figshare.com/s/f7563a28ce76c605fb8b</u> (permanent link (DOI) will be given after acceptance).

#### 1 Introduction

2 Within species, social interactions take multiple forms from grooming behaviour, exchange of 3 information, competitive interferences, or helping during the parental care or foraging period 4 (Tinbergen 1990; Giraldeau and Caraco 2000; Wong et al. 2013; Braga Goncalves et al. 2022). At the 5 individual level, this social environment, represented by the interactions between the focal individual 6 and the group of individuals surrounding, is acknowledged to impact a wide spectrum of behavioural 7 and life history traits, and to ultimately modulate its fitness (reviewed in Van Den Bos et al. 2013). 8 The social environment may result in social interactions occurring before or between breeding 9 episodes for iteroparous species (hereafter called past information) or interactions that take place 10 during breeding opportunities (present information). Empirical studies performed in a wide range of 11 species have provided compelling evidence for the profound influence of social environment 12 experienced throughout life on fitness-related traits in both males and females, especially longevity and reproductive success (e.g. in birds Brouwer et al. 2014; and in primates Thompson 2019). For 13 14 instance, female baboons (Papio hamadryas ursinus) who form tight social bonds with conspecific females display a longer longevity compared to females showing much fewer social skills (Silk et al. 15 16 2010). More recently, studies investigating the fitness costs of adverse social environments have 17 started to focus on ageing (Lucas and Keller 2020). They evidence that poor social environment 18 strengthens the intensity of both actuarial senescence (i.e. increase in mortality risk with increasing 19 age) and reproductive senescence (i.e. decrease in reproductive performance with increasing age) 20 (Korb and Heinze 2021). Yet these studies remain largely limited to cooperative breeders (Berger et 21 al. 2018) or eusocial species (e.g. Tasaki et al. 2021), which calls for studies investigating this topic in 22 non-social species. Overall, these social environment effects are now known to be mediated by various 23 and intertwined genetic and physiological processes such as gene expression profiles (Ben-Shahar 24 2002), immune performance (Snyder-Mackler et al. 2016) or telomere dynamics (Hammers et al. 25 2019).

For a long time, non-social animals have not been the focus of studies testing how social environments influence fitness. Nevertheless, social interactions among males in non-social insects at 28 different stages of their life can impact their reproductive behaviours and opportunities of reproduction 29 during their lifetime (for a review: Prokopy and Roitberg 2001). In many non-social insect species, 30 groups of interacting males may form near the females during a mating event. The intra-sexual 31 competition that ensues may have detrimental consequences for male reproductive success. The 32 density of rival males may also alter male reproductive behaviours, such as reproductive allocation by changing the value that the contestants allocate to the females (Briffa 2008). Males of the golden egg 33 34 bug, Phyllomorpha laciniata, increase the copulation duration and the rate of sperm transfer in 35 presence of rivals (Garcia-Gonzalez and Gomendio 2004). This pattern is also documented in walnut 36 flies Rhagoletis juglandis (Alonso-Pimentel and Papaj 1996). The social environment experienced 37 before the occurrence of mating also influences subsequent reproductive success and survival 38 prospects in non-social species particularly in Drosophila species. In D. melanogaster, males exposed 39 to rivals throughout life (i.e. during and between breeding opportunities) incur costs in response to the 40 potential sexual competition: males in presence of conspecific males have fewer mating opportunities 41 in later life and had shorter life spans than controls (Bretman et al. 2013). Thus, both precopulatory 42 and postcopulatory traits are impacted by the social environment experienced by males. For example, 43 perception of future risk of sperm competition (i.e. the probability that sperm from a given male will be in competition for fertilization with sperm from another male, Parker et al. 1997) in D. 44 45 pseudoobscura and D. subobscura, leads respectively to an increase of ejaculate size and increases the 46 cost of reproduction in terms of longevity (Price et al. 2012; Bretman et al. 2013; Lizé et al. 2014). On 47 the other hand, male bruchids *Callosobruchus maculatus* provide an example of such rapid and plastic 48 response to social context with positive effect. When reared in isolation, seeing a conspecific even for 49 a short period (10 minutes) increases males' longevity (Amiri and Bandani 2022), and therefore 50 potentially the number of mating opportunities. Present and past effects of social information are not 51 mutually exclusive and both influence behaviours. In Drosophila species, both lead to modifications 52 of male's courtship behaviours (for a review Chen and Sokolowski 2022). However, they can also 53 differentially influence latency before mating and mating duration in males and females, potentially leading to intersexual conflicts (Fowler et al. 2022). Thus, the repetition of social experiences over the 54

lifespan of insects, whether social (Amdam 2011) or not (Leech et al. 2017), impact both actuarial and
reproductive senescence patterns (Rodríguez-Muñoz et al. 2019; Quigley and Amdam 2021).

57 The hymenopteran parasitoid Venturia canescens (Ichneumonidae) is a relevant biological 58 model to quantify the effects of social environment on reproductive behaviours throughout the life 59 course. It was already demonstrated that interactions between females exploiting a host patch provide information used by other foraging females to avoid this patch and the associated risk of intraspecific 60 61 competition for oviposition (Castelo et al. 2003). However, the impact of the social environment on 62 males has not yet been investigated. Several characteristics indicate that males are confronted with 63 other conspecifics in varying densities during their lives, and that these social interactions could have direct and indirect effects on their behaviours. For example, these polygynous males may be 64 confronted several times during their lifetime (average lifespan under laboratory conditions = 16 days; 65 66 Charrat et al. 2023) with groups of males at egg-laying sites where males and females meet ("rendez-67 vous" sites, observed in the laboratory (Metzger et al. 2010) and in the field (E.D. pers. obs.)). We 68 assume that the males may acquire and use the information on their social environment to adjust their 69 future reproductive tactics by modulating their sexual behaviours.

70 Thus, in this study, our aim was to test the effect of the past social environment on male 71 fitness-related traits, focussing on one aspect of the social environment, namely male density. We 72 tested in a single experiment the effects of past social environment on three main traits: i) longevity, ii) 73 reproductive behaviours (latency before mating, mating probability and mating duration), and iii) 74 offspring production capacity (sex-ratio). More specifically, we tested the effect of past social 75 information throughout life course by placing focal males in the presence of constant density of conspecifics males at regular intervals, alternating with periods when these focal males accessed 76 77 female without the male conspecifics. Tracking males throughout their lifetime enabled us to describe 78 the age-specific dynamics of reproductive behaviours and offspring production, and thus the 79 reproductive senescence. We predicted that interactions between males incur physiological costs that 80 increase their reproductive senescence (e.g. age-specific decline in mating probability), reduce their 81 longevity and subsequent lifetime reproductive success in comparison to males living in isolation.

#### 83 Materials and Methods

#### 84 Insect and rearing facilities

85 Experiments were conducted using a sexual (parthenogenic arrhenotokous) strain of the parasitoid 86 Venturia canescens (Hymenopteran, ichneumonidae). This strain was established from large number 87 of individuals caught in several sampling dates in an organic orchard near Valence, France (GPS: 88 44.93°N; 4.90°E, Gotheron station, INRAE) during summer 2020. Female V. canescens parasitize a 89 wide range of moth species (Salt 1976). This parasitoid species is solitary and koinobiont, where each 90 parasitized host allows the emergence of at most one adult wasp, and continues to develop after 91 parasitization. The wasps were reared under laboratory conditions (24±1°C, 50%±10% relative 92 humidity, DL 12:12). The pyralid larvae of *Ephestia kuehniella* fed with semolina were used as hosts. 93 All experiments were conducted under the same laboratory conditions as rearing.

#### 94 Reproductive biology of V. canescens

95 Since the females are monandrous (Collet et al. 2020) one expects that male competition results in reduction of latency before mating allowing the fastest male to access female (Charrat et al. 2023). 96 97 Mating duration might be sensitive to rival males in particular conditions: i) if the mating duration is 98 positively correlated with the number of sperm transferred (and thus the capacity to fertilize eggs and 99 produce daughters), ii) if the number of potential mating for a male is reduced (which is the case in 100 natural populations of V. canescens, (Collet et al. 2020). The haplodiploid sex determination in 101 Hymenoptera allows us to evaluate the offspring production capacity of males by calculating the 102 offspring sex-ratio produced for a given mating, as male's progeny is only composed of daughters. 103 The sex-ratio being the number of sons divided by the total number of offspring, this measure is 104 inversely proportional to the reproduction capacity of a given male. The number of daughters per male 105 was not used because of the huge variability in the number of offspring produced among females 106 under non-limiting host availability conditions.

#### 107 Effects of social environment on male longevity and reproductive senescence

108 We conducted a single experiment with two main goals. First, we quantified the effect of social 109 environment, defined as the density of males encountered outside the reproductive period (i.e. when males did not encounter females, see below) on male longevity. Second, we investigated the effect of social environment on reproductive senescence by testing i) whether the age-specific allocation to reproductive behaviours (latency before mating, mating duration and mating probability) throughout their life are influenced by their social environment; ii) how the social environment alters the agespecific dynamics of offspring production by males. Because age and mating experience (characterized by mating numbers) may be correlated we also assessed the effect of this mating experience. A global diagram of the experimental protocol is presented in Fig. 6 (Appendix 1).

To fulfil these objectives, we compared males either kept in isolation (no interaction with counterparts, hereafter referred to as *Isolated*) or regularly brought into the presence of male conspecifics (hereafter referred to as *Social*). Both categories of males had periodically access to females without any other conspecific (called "female presence") and these periods were interspersed with isolation periods or encounters with males and called "female absence".

The experimental procedure was as follows. We isolated males at emergence (day 0) and kept them individually in plastic tubes (diameter 3cm x height 7cm). They were randomly assigned to one of two treatments of social environment (*Isolated* or *Social*). These males were defined as focal males since we recorded their behaviours and life history traits until death (see below). To differentiate focal males from the others, all focal males (either from *Social* or *Isolated* condition) were marked by a dot of white water-paint on the thorax; the paint inducing no behavioural changes (Fauvergue et al. 2015).

128 During "female presence" periods (i.e. days 1, 4, 6, 8, 11 and 13), each focal male had an opportunity 129 to mate. Males were individually placed in a new plastic tube with a 1-day-old virgin female, without 130 food, during 3 hours as preliminary analyses revealed that this duration allowed a large proportion 131 (around 70%) of individuals to mate (n = 20, unpublished data). Before being used for mating, the 132 females were stored individually in plastic tube with honey. Food was removed from the males and 133 females 2 hours before observation started, in order to standardize the feeding status of individuals. 134 For each female presence period, duration of copulation and latency before mating were recorded 135 visually with an event recorder (BORIS, Friard and Gamba 2016). Up to 12 pairs were observed at the same time. At the end of the observation time, the focal males were replaced in their individual plastic 136 tube. In order to quantify the offspring production capacity of males, we used sex-ratio calculated 137

138 among offspring from each mating. To do so the mated females were individually placed in a box 139 containing hosts ad libitum and food. We calculated the sex-ratio among the offspring emerged up to 5 140 weeks after the day the female was placed in the box. Studying the sex-ratio over this entire period 141 enabled us to free ourselves from any potential bias in the production of sons and daughters, the sex-142 ratio being slightly biased towards females on the first day after mating (Metzger et al. 2008). 143 Moreover, as females of this species do not regulate their offspring sex-ratio (Metzger 2008; Metzger 144 et al. 2008), this latter can be considered as a proxy of the male's offspring production capacity. Mean 145 offspring sex-ratio was negatively correlated to the mean number of daughters produced by each male 146 in the two social conditions (*Isolated*: r = -0.68, p = 0.004 (large effect size); *Social*: r = -0.42, p = 0.08147 (medium to large effect size), which indicates that male with, in average, more female-biased sex-148 ratios produced in average more daughters. Therefore, sex-ratio is a good proxy of offspring 149 production capacity.

During the "female absence" periods (i.e. days 2, 3, 5, 7, 9, 10 and 12), each focal male from *Social* treatment was placed in a plastic tube with 3 other males (aged between 1 and 7 days old), randomly selected from the pool of non-focal males, for 8 hours (from 9am to 5pm), with food (honey) *ad libitum*. Just after, the focal males were replaced individually in their plastic tube. In the meantime, the focal males from *Isolated* treatment were kept in their individual tubes, without any other males. The non-focal males were stored in a population cage, with food (honey) *ad libitum*.

We quantified the longevity of focal males by checking twice a day (at 8am and 6pm) their survival status. Longevity was estimated by the median between the time found dead and the last time the individual was observed alive. Once dead, focal males were stored in a freezer for size measurements. The size of individuals was estimated by measuring the hind left tibia length (Pelosse et al. 2011), using a dissecting microscope with a camera (Axiocam, software Zen core v3.0). A total of 24 focal males per treatment of social environment (*Isolated, Social*) were tested.

#### 162 Data analysis

For all experiments, male size was initially added in statistical models as covariable, as there is evidence that in *V. canescens* the size is positively associated with lifespan and reproductive success (Pelosse et al. 2011; Amat et al. 2017). Its effect being always non-significant, we removed it thereafter. All generalized linear mixed models and mixed linear models included male identity as random factor. We presented the results from the simplest model selected after backward procedure (Crawley 2012) except for the model selection procedure concerning reproductive senescence (described hereafter). All analyses were performed with R (R Core Team 2020).

170 *Effect of social environment on male longevity* 

We tested the global effect of the social environment (Isolated vs. Social) on male longevity by the 171 172 mean of a Kaplan-Meier analysis and a log-rank test. We then tested the effect of social interactions, 173 mating experience (i.e. number of matings carried out) and their interaction on male longevity using a cox model, with two time-dependent variables: "Social environment", accounting for the number of 174 175 times the focal male had encountered groups of 3 counterparts and "Mating", the number of matings 176 the focal male had already performed. The Cox model allows to evaluate the effect of each encounter 177 and each mating on risk of death. The Proportional Hazards Assumption was verified (the test of the 178 relationship between scaled Schoenfeld residuals and time was non-significant for each variable, mating:  $\chi^2 = 2.55$ , df = 1, p = 0.11, social environment:  $\chi^2 = 0.7$ , df = 1, p = 0.40 and for the global 179 180 test:  $\chi^2 = 4.61$ , df = 2, p = 0.10).

181 Effect of social environment and male age or mating experience on reproductive behaviour and
182 offspring production capacity

183 To investigate whether the reproductive behaviour and offspring production capacity of males differ 184 between the two social environments, we fitted models with either 'age' or 'mating experience' 185 (defined as the number of matings previously performed) as explanatory quantitative variables. We did 186 not include male age and male number of matings in the same model because these two variables were 187 correlated (r = 0.83) and could lead to collinearity issues (Dormann et al. 2013). In order to compare 188 the fit of the two statistical models with age or number of matings as explanatory variable, we 189 calculated QIC for GEE models (Pan 2001). QIC is interpreted in the same way as AICc for GLMM 190 and LMM, with the lowest QIC corresponding to the best fit. In the following subsections, we describe 191 more precisely the fitted model for each response variable tested.

192

193 *i)* Effect of social environment on male mating success

194 We first analysed the effect of social environment (Isolated and Social), age or mating experience and 195 their interaction on male's mating success (0 when the male did not mate, and 1 otherwise) by fitting a 196 generalized estimating equation (GEE) (geepack package, geeglm() function, Halekoh et al. 2006). As 197 a measure of mating experience, we used the probability of mating instead of the total number of 198 matings per age because the latter depends greatly on the longevity of the males, therefore the number 199 of males (and of potential matings) is not constant through the experiment. The GEE was fitted with a 200 binomial distribution, unstructured correlation matrix and clustered by the identity of the males. This 201 clustering allows to take into account the potential correlations between measures of the same male 202 (Halekoh et al. 2006). GEE was used for this analysis because GLMM failed to converge due to 203 limited number of repetitions per male.

#### 204 *ii)* Effect of social environment on male reproductive behaviour

205 In this section, the analyses with male age and mating experience as explanatory variables differed. 206 First, we tested different senescence patterns in reproductive behaviour according to age fitting mixed 207 linear models (LMM) with male identity as random factor. Thus, we tested the effect of male age, 208 social environment (Isolated and Social) and their interaction on two behavioural traits (i.e. latency 209 before mating and copulation duration). To describe senescence, we considered possible non-linear 210 effects of age (as generally observed in reproductive senescence studies, e.g. Cambreling et al. 2023). 211 We thus compared models with a linear effect of age, a quadratic effect of age, a threshold effect of 212 age (with three possible different patterns: constant then slope, slope then constant or two slopes) and 213 a model without age effect (i.e. with only male size as a covariate). The full list of fitted models is 214 provided in Appendix 2 for mating latency and Appendix 3 for copulation duration. We selected the 215 model with the smaller AICc (Burnham et al. 2002). When the difference in AICc between two 216 competing models was less than 2, we selected the model with the lower number of parameters. For 217 the latency before mating, the best model was the model with a threshold effect of age (threshold = 11218 days) and two slopes. For the copulation duration, the best model was the null one.

Second, we tested the effect of male mating experience, social environment and their interaction on the same two behavioural traits (latency to mate and copulation duration) by fitting GEE with Gamma distribution and unstructured correlation matrix and clustered by the identity of the males. GEE were 222 used for this analysis because GLMM failed to converge due to limited number of repetitions per 223 male.

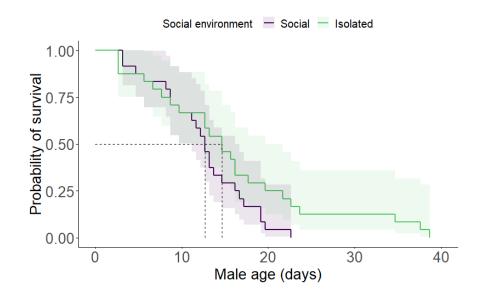
224 *iii) Effect of social environment on offspring production capacity* 

225 We fitted mixed generalized models (GLMM) with a binomial distribution to test the effect of social

226 environment in interaction with male age or mating experience on sex-ratio for each mating of males.

- 227 Male identity was included as a random factor.
- 228
- 229 Results
- 230 *Effect of social environment on male longevity*

We detected a trend for an effect of the social environment on male longevity (Fig. 1). Males in the 231 232 social treatment group (Social) had a shorter lifespan compared to males in isolated condition (Isolated) ( $\chi^2 = 2.9$ , df = 1, p = 0.09, small to medium effect size Glass' delta = -0.33, IC = [-0.79, 233 0.13]). The median longevity (i.e. age at which 50% of the pool of individuals is dead) was 12.7 and 234 14.7 days for individuals in the Social and Isolated groups, respectively. When considering 235 survivorship to 20% (i.e. age at which 80% of the pool of individuals is dead), the difference increased 236 with a longevity of 16.9 and 22.1 days for individuals in the Social and Isolated groups, respectively. 237 Each encounter with other males increased male's death probability ( $e^{\beta} = 1.15$ ,  $\chi^2 = 5.56$ , df = 1, p = 238 0.018). However, the number of matings for a given male did not impact its risk of dying ( $e^{\beta} = 1.13, \chi^2$ 239 240 = 0.13, df = 1, p = 0.72).



242

Fig. 1 Survival probability of males according to age and condition of social environment. Data are represented through Kaplan-Meier representation and confidence intervals (coloured areas). Dotted lines represent the survivorship 50% for both treatments of social environment (*Social* versus *Isolated* conditions)

247 *Effect of social environment and male age or mating experience on reproductive behaviour and* 248 *offspring production capacity* 

249 *i)* Effect of social environment on male mating success

The social environment influenced the pattern of senescence in males mating success (estimated by the mating probability, see Fig. 2), as evidence by the significant interaction between male age and social environment (GEE:  $\chi^2 = 6.64$ , df = 1, p = 0.001). Mating success decreased strongly with age in males from the *Social* groups (9.04 times fewer males mated on day 11 than on day 1, among males alive respectively on days 1 and 11). On the other hand, the mating probability remained nearly constant in *Isolated* males (1.14 times fewer males mated on day 11 than on day 1).

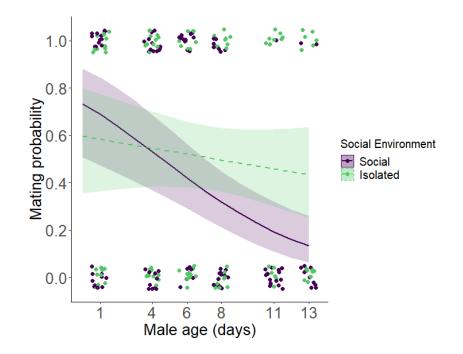
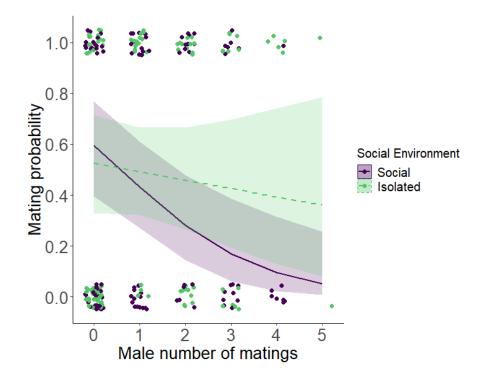


Fig. 2 Age-specific male mating success (estimated by mating probability, see methods) according social environment (*Isolated* and *Social* condition). We represented model predictions and their confidence interval (coloured areas). Mating success = 0 indicates that male did not mate; mating success = 1 indicates that males mated. Dots represent mating observations in different ages. In order to avoid overlapping dots, they have been spaced out in the figure

The same trend is observed when considering male mating experience. Indeed, the effect of the mating experience (i.e. number of matings performed for each male) on mating success depends on the social environment (interaction:  $\chi^2 = 3.87$ , df = 1, p = 0.049). Mating probability decreased with the number of previous mating events in males from *Social* condition but remained nearly constant in *Isolated* males (Fig. 3). The QIC of this model is greater than that of the same model with age (see above; QIC=333.9 vs. QIC= 301).

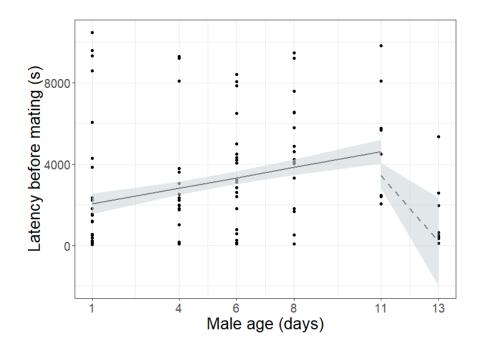


268

**Fig. 3** Male mating success (estimated by mating probability, see methods) according to the numbers of previous matings and the social environment (*Social* versus *Isolated* conditions). We represented model predictions and their confidence interval (coloured areas). Mating success = 0 indicates that male did not mate; mating success = 1 indicates that males mated. Dots represent mating observations in different numbers of matings of the male. In order to avoid overlapping dots, they have been spaced out in the figure

#### 275 *ii)* Effect of social environment on male reproductive behaviour

First, we tested for an effect of the social environment on senescence in two male reproductive traits: latency to mate and copulation duration. Age of males influenced latency before mating ( $\chi^2 = 10.15$ , df = 2, p = 0.006). The best model that describes the age effect is a 2 slopes model without any effect of social environment (Appendix 2). Latency before mating increased between day 1 and day 11 but started to decrease after day 11 (Fig. 4, slope before 11 days±SE = 257±91 seconds,  $\chi^2 = 7.44$ , df = 1, p = 0.006; slope after 11 days±SE =  $-1625\pm578$  seconds,  $\chi^2 = 7.62$ , df = 1, p = 0.006). In contrast, there was no effect of male age or the social environment on mating duration (Appendix 3).



283

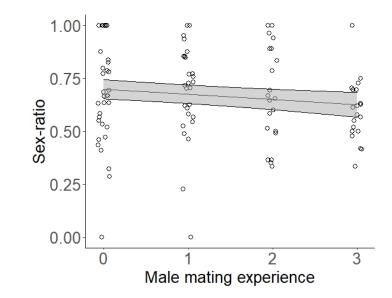
Fig. 4 Effect of male age on latency before mating. The selected model included two slopes with threshold (i.e. age at the onset of senescence) at 11 days. Model predictions are represented with their confidence interval (grey area). Dots represent latency for each mating observation

Second, we tested the effect of mating experience on those two reproductive traits according to the condition of social environment. Mating experience did not influence latency before mating ( $\chi^2 = 0.04$ , df = 1, p = 0.84) nor the mating duration ( $\chi^2 = 0.55$ , df = 1, p = 0.46). Social environment did not impact either of these two reproductive characteristics (latency:  $\chi^2 = 0.008$ , df = 1, p = 0.93; duration:  $\chi^2 = 2.35$ , df = 1, p = 0.99).

#### 292 iii) Effect of social environment on offspring production capacity

Offspring production capacity by males (estimated by sex-ratio produced by each mated female) did not vary as a function of male age nor social environment treatment (age:  $\chi^2 = 1.18$ , df = 1, p = 0.28; social environment:  $\chi^2 = 2.74$ , df = 1, p = 0.098, small effect size: Hedges'g = 0.29, IC = [-0.10; 0.68]).

However, offspring production capacity increased (i.e. the produced offspring sex-ratio decreased) with the number of previous matings ( $\chi^2 = 7.47$ , df = 1, p = 0.006; Fig. 5). Social environment did not influence sex-ratio ( $\chi^2 = 2.5$ , df = 1, p = 0.11).



301

**Fig. 5** Effect of male mating experience (i.e. the number of male previous matings) and social environment on offspring production capacity (sex-ratio). The black line represents the predictions from the model with random effect of males with its confidence interval. Sex-ratio = number of males (sons) /number of offspring. Males *V. canescens* progeny being only composed of females, a lower sex-ratio indicates an higher offspring production for the males. In order to avoid overlapping dots, they have been spaced out in the figure

#### 309 Discussion

The effects of the social environment on reproductive behaviours can occur when males compete with other males for access to resources or mating opportunities, or when males are confronted with rivals outside the episodes of access to females (Chen and Sokolowski 2022; Harrison et al. 2024). Our study deals with the second category and reveals that a male's social environment over the life course affects both their longevity and mating success. Our results are summarized in Table 1.

316 **Table 1** Effect of male social environment, age, mating experience and size on different 317 response variables (Y): male longevity or reproductive characteristics (mating probability, mating

Explanatory variable Response variable	Male Size	Social Environment (SE)	Male Age	Male Mating Experience (Exp)	SE:Age	SE:Exp
Longevity	NS	*(-)	Ø	NS	Ø	NS
Mating Probability	NS	/	/	/	*(-)	*(-)

318 latency, mating duration or offspring production capacity). Each column corresponds to an 319 explanatory variable (X) and each row corresponds to a response variable tested (Y). Male age and 320 male mating experience (i.e. the number of previous matings) were not tested in a single model due to their correlation (see Methods). NS = non-significant effect, \*(+) = significant positive effect, \*(-) = 321 significant negative effect, \*(+  $\rightarrow$  -) = significant positive then negative effect after 11 days, Ø = 322 323 untested effect, / = effect not tested because the explanatory variable is part of a significant interaction discussed in the text. SE = social environment, Exp = male mating experience and SE:Age and 324 325 SE:Exp correspond respectively to the effect of the interaction between social environment and male 326 age or mating experience. The effect sizes associated to the statistics and p-values are indicated in the 327 text

Mating Latency	NS	NS	*(+ →-)	NS	NS	NS
Mating Duration	NS	NS	NS	NS	NS	NS
Offspring Production Capacity	NS	NS	NS	*(+)	NS	NS

329 As expected, we show that longevity tends to be reduced when males are in the presence of 330 other males before each mating opportunity (Social condition) in comparison to the longevity of 331 isolated males. This result is in line with previous studies in insects (Price et al. 2012; Lizé et al. 2014; 332 Amiri and Bandani 2022). For example, without access to reproduction, males of the medfly Ceratitis 333 capitata have a 1.3-fold decrease in longevity for those living with 9 other male conspecifics 334 compared to males stored alone (Gaskin et al. 2002). Up to now, in V. canescens reproductive 335 senescence has been documented but only in females with a strong decline of oviposition rate and 336 number of offspring produced each day with age (Metzger et al. 2008; Gomes et al. 2024). Our study 337 shows that reproductive senescence (measured by the age-specific decline in mating probabilities) also 338 occurs in males and, more importantly, is modulated by social environment. Indeed, mating 339 probabilities decrease with age in males under Social condition (by 10-fold for an 11-day-old male in 340 comparison with a one-day-old male) while it remains almost constant in males kept in isolation. 341 Among studies investigating the effect of social environment on male reproductive success, similar 342 patterns to those described here were observed in other male insects. For example D. melanogaster 343 males show a decrease in mating probability when exposed to a rival during their life (Bretman et al. 344 2013; Chen and Sokolowski 2022). However, when considering variation in the sex-ratio that may 345 influence the intensity of male-male competition, reproductive senescence pattern in offspring production does not seem to vary. This is the case in *Tenebrio molitor*, where males that experienced 346 347 different sex-ratio conditions in the rearing population have the same reproductive senescence pattern 348 (Jehan et al. 2020). Thus, the effects of social environment on reproductive senescence in insects 349 appears to be species, context and trait-dependent.

350 From an evolutionary point of view, our results have implications for male reproductive 351 strategy. The deleterious effects of the social environment on male longevity should favour early 352 reproduction in male life. Similarly, the negative effects of social interactions between males on the 353 probability of mating, which increase with age, should select for early reproduction in males, and for 354 the ability to arrive fastest on rendez-vous sites to be the first to mate with females that are monandrous (Metzger et al. 2010; Collet et al. 2020). This evolutionary scenario is compatible with 355 356 our hypothesis of interactions between males at rendez-vous sites. It will be now necessary to verify in 357 the field that these interactions at rendez-vous sites must take place early in the life of the males and 358 that young males arrive first at these sites.

359 Different mechanisms may explain the impact of the social environment on longevity and the 360 age-specific mating probabilities we detected. In general, a group of conspecific males may impose 361 constraints on focal males (e.g., higher intensity in competition for resources, such as food or mates). 362 Several studies support this hypothesis in terms of increased activity levels. When aggregated, 363 individuals (males and/or females) increase their level of activity in comparison with isolated ones 364 (e.g. in the field cricket Gryllus integer, Cade and Cade 1992; the grasshopper Aiolopus thalassinus, 365 Heifetz and Applebaum 1995; the cockroaches Blattella germanica, Lihoreau et al. 2009). Individuals 366 move more either to avoid contact with other individuals or to reduce the competition for resources 367 such as mates by dispersing to areas where competition is less intense. Males mustard leaf-beetles 368 Phaedon cochlearize reared in group as larvae or adults have a higher level of activity than males kept 369 isolated (Müller et al. 2016). This higher activity may lead to a greater energy expenditure resulting in 370 a shorter longevity and/or a lower mating opportunity, especially in late-life. In Venturia canescens, 371 we observed that the scramble competition occurring between males (Charrat et al. 2023) induces a 372 higher activity when in group - e.g. walking, rapid path changes or frequent flights. However, these 373 observations would require further more quantitative analyses. The fact that high energetic costs were 374 associated with flying in insects (causing up to a 50 to 100-fold increase in metabolic rate; for a review 375 see Beenakkers et al. 1984) which is shown in V. canescens (Amat et al. 2012), could then explain the shorter lifespan observed when males are in group. Alternatively, one may expect that males 376 377 experiencing contact with conspecifics allocate more resources towards the growth and maintenance of postcopulatory traits (e.g. testes mass, Ramm and Stockley 2009). This could ultimately cause fitness costs in terms of faster reproductive ageing (Lemaître et al. 2020). However, this hypothesis seems unlikely in species such as *V. canescens* where females are monandrous and male benefits through enhanced postcopulatory structures are limited.

382 In our study, the effect of time on mating probability is encompassed by two intertwined parameters: male age or male mating experience. Experimentally, it is difficult to dissociate effects of 383 384 age and experience as the latter is acquired through successful and unsuccessful mating attempts during an individual's life. The relative effect of male age and mating experience on mating and 385 386 reproductive success is rarely investigated and is still debated, as no general pattern of results emerges 387 (Aich et al. 2021). Indeed, the results are species-dependent: for example in hide beetle, Dermestes 388 maculatus, male age but not mating experience influences mating probability (Jones and Elgar 2004). 389 On the other hand, male age and sexual experience increase their mating probability in the Mexican 390 fruit fly, Anastrepha ludens (Pérez-Staples et al. 2010). In our experiment, age of V. canescens males 391 and mating experience (approximated by the number of matings already performed) are, as expected, 392 positively correlated (r = 0.83). Even if QIC analysis indicates that age is a better explanatory factor 393 than mating experience of the mating probability, further work is needed to disentangle these two 394 characteristics of male life and precisely assess the impact of social environment on reproductive 395 senescence. This should be all more true in natural conditions where these two aspects of male life are 396 probably much less strongly correlated than under standardized laboratory conditions (particularly 397 according to operational sex ratio or population density).

398 In insects, the use of past social information may change (i) aggressiveness (e.g. in D. 399 melanogaster (Nandy et al. 2016; Bath et al. 2021)), (ii) reproductive behaviours (Bretman et al. 2011; 400 Dore et al. 2020; Chen and Sokolowski 2022) and/or (iii) offspring production (e.g. in D. 401 melanogaster, Bretman et al. 2009). In this study, we showed that throughout V. canescens male 402 lifetime, when matings occurred, their characteristics (latency to mate and mating duration) and male 403 capacity of offspring production were not impacted by social environment. This is also observed in D. 404 pseudoobscura or D. melanogaster (Price et al. 2012; Hopkins et al. 2019). There are several possible 405 explanations for absence of social environment effects. When mating under Social conditions, males 406 could have adapted their behavioural response to the level of competition perceived in the past, 407 informing on potential future difficulties to reproduce. As female V. canescens are monandrous 408 (Metzger et al. 2010; Collet et al. 2020), this lack of shift in copulatory behaviour in response to social 409 environment may be due to the fact that there is no risk of sperm competition reducing the advantage 410 linked to an increase in mating duration and sperm transfer. Indeed, the latency before mating shows a 411 two-slope pattern in V. canescens males highlighting a change in the form of the relationship between 412 latency to mate and male age. First, latency to mate increases with age, as expected under the 413 hypothesis of a reproductive senescence. In a context of male competition and advantage of the faster 414 male to mate the monandrous female (which is expected in this species, Charrat et al. 2023), this 415 higher latency to mate could thus decrease male lifetime reproductive success. Then, the latency 416 decreases rapidly from the 11th day. Capacity of offspring production in males also slightly increases 417 with male experience as suggested by the decreasing sex-ratio we detected (increased female offspring 418 production). Changes with age or experience in mating latency and capacity of offspring production in 419 males suggest a terminal investment starting at 11 days in males V. canescens. This terminal 420 investment, defined as an increase in reproductive effort when the residual reproductive value 421 decreases (Williams 1966; Clutton-Brock 1984), was observed in several insects species (Creighton et 422 al. 2009). In Venturia canescens, females experiencing a simulation of climatic deterioration increase 423 strongly their oviposition activities (Amat et al. 2006).

424 Although in line with previous results in V. canescens addressing age-specific courtship 425 (Charrat et al. 2023), age and experience dependencies in latency to mate and capacity of offspring 426 production in males are associated with small effect sizes in this study. Such a stability in daughter 427 production in male V. canescens may be explained by an equal allocation to sperm transfer for each 428 mating, whatever the social condition, male age or reproductive experience. A complementary 429 experiment (Appendix 4) focused on sperm count data support this hypothesis. We counted as many 430 spermatozoa in ejaculates of experienced males, i.e. having already mated, as in inexperienced males, 431 i.e. mated for the first time. Whether social environment impacts sperm production or allocation 432 remains to be tested.

To conclude, we highlight an impaired longevity and a marked decrease in mating success 433 434 with male age when males encounter other males throughout their lives. These effects of social 435 environment are not accompanied by a change in male reproductive behaviour but the presence of 436 conspecifics may increase activity levels through physical interactions between rivals, as it has been observed in groups of V. canescens males (B.C. pers. obs.). This might result in a greater energy 437 expenditure and thus a decrease in longevity and mating success. Further work is now needed to 438 439 explore the effect of present information related to social environment (i.e. number of rivals during a 440 mating opportunity) in male Venturia canescens and the potential influence of female behaviours in 441 interactions with the group of males.

#### 442 References

- Aich U, Bonnet T, Head ML, Jennions MD (2021) Disentangling the effects of male age and mating
   history: Contrasting effects of mating history on precopulatory mating behavior and paternity
   success. Evolution 75:2867–2880.
- Alonso-Pimentel H, Papaj DR (1996) Operational sex ratio versus gender density as determinants of
   copulation duration in the walnut fly, *Rhagoletis juglandis* (Diptera: Tephritidae). Behav Ecol
   Sociobiol 39:171–180.
- Amat I, Besnard S, Foray V, Pelosse P, Bernstein C, Desouhant E (2012) Fuelling flight in a parasitic
   wasp: which energetic substrate to use? Ecol Entomol 37:480–489.
- Amat I, Castelo M, Desouhant E, Bernstein C (2006) The influence of temperature and host
   availability on the host exploitation strategies of sexual and asexual parasitic wasps of the
   same species. Oecologia 148:153–161.
- Amat I, Desouhant E, Bernstein C (2017) Adaptations to different habitats in sexual and asexual
   populations of parasitoid wasps: a meta-analysis. PeerJ 5:e3699
- 456 Amdam GV (2011) Social context, stress, and plasticity of aging. Aging Cell 10:18–27.
- Amiri A, Bandani AR (2022) Loneliness influences male and female life expectancy differently in
   *Callosobruchus*. J Stored Prod Res 96:101942.
- Bath E, Edmunds D, Norman J, Atkins C, Harper L, Rostant WG, Chapman T, Wigby S, Perry JC
  (2021) Sex ratio and the evolution of aggression in fruit flies. Proc R Soc B Biol Sci
  288:20203053.
- 462 Beenakkers AMTh, Van Der Horst DJ, Van Marrewijk WJA (1984) Insect flight muscle metabolism.
  463 Insect Biochem 14:243–260.

# Ben-Shahar Y , Robichon A, Sokolowski MB, Robinson GE (2002) Influence of Gene Action Across Different Time Scales on Behavior. Science 296:741-744

Berger V, Lemaître J-F, Allainé D, Gaillard JM, Cohas A (2018) Early and Adult Social Environments 466 467 Shape Sex-Specific Actuarial Senescence Patterns in a Cooperative Breeder. Am Nat 468 192:525-536. Braga Goncalves I, Morris-Drake A, Kennedy P, Radford AN (2022) Fitness consequences of 469 470 outgroup conflict. eLife 11:e74550. Bretman A, Fricke C, Chapman T (2009) Plastic responses of male Drosophila melanogaster to the 471 472 level of sperm competition increase male reproductive fitness. Proc R Soc B Biol Sci 473 276:1705-1711. 474 Bretman A, Westmancoat JD, Gage MJG, Chapman T (2011) Males Use Multiple, Redundant Cues to Detect Mating Rivals. Curr Biol 21:617-622. 475 476 Bretman A, Westmancoat JD, Gage MJG, Chapman T (2013) Costs and benefits of lifetime exposure 477 to mating rivals in male Drosophila melanogaster: consequences of lifetime exposure to 478 mating rivals. Evolution 67:2413–2422. 479 Briffa M (2008) Decisions during fights in the house cricket, Acheta domesticus: mutual or self 480 assessment of energy, weapons and size? Anim Behav 75:1053-1062. 481 Brooks M E, Kristensen K, Benthem K J, van Benthem KJ, Magnusson A, Berg CW, Nielsen A, 482 Skaug HJ, Mächler M, Bloker BM (2017) glmmTMB Balances Speed and Flexibility Among Packages for Zero-inflated Generalized Linear Mixed Modeling. R J 9:378. 483 484 Brouwer L, Van De Pol M, Cockburn A (2014) The role of social environment on parental care: 485 offspring benefit more from the presence of female than male helpers. J Anim Ecol 83:491– 486 503. 487 Burnham KP, Anderson DR, Burnham KP (2002) Model selection and multimodel inference: a practical information-theoretic approach, 2nd ed. Springer, New York 488 489 Cade WH, Cade ES (1992) Male matin success, calling and searching behaviour at high and low 490 densities in the field cricket, Gryllus integer Anim Behav 43:49-56 491 Cambreling S, Gaillard J-M, Pellerin M, Vanpé C, Débias F, Delorme D, Garcia R, Hewison MAJ, 492 Lemaître JF (2023) Natal environmental conditions modulate senescence of antler length in 493 roe deer. Front Ecol Evol 11:1139235. 494 Castelo MK, Corley JC, Desouhant E (2003) Conspecific Avoidance During Foraging in Venturia 495 canescens (Hymenoptera: Ichneumonidae): The Roles of Host Presence and Conspecific 496 Densities. J Insect Behav 16:307–318. 497 Charrat B, Amat I, Allainé D, Desouhant E (2023) Reproductive behaviours in male parasitoids: From 498 mating system to pairing pattern. Ethology 129:156–168. 499 Chen M, Sokolowski MB (2022) How Social Experience and Environment Impacts Behavioural 500 Plasticity in Drosophila. Fly (Austin) 16:68-84. 501 Clutton-Brock TH (1984) Reproductive Effort and Terminal Investment in Iteroparous Animals. Am 502 Nat 123:212–229. 503 Collet M, Amat I, Sauzet S, Auguste A, Fauvergue X, Mouton L, Desouhant E (2020) Insects and 504 incest: Sib- mating tolerance in natural populations of a parasitoid wasp. Mol Ecol 29:596-505 609.

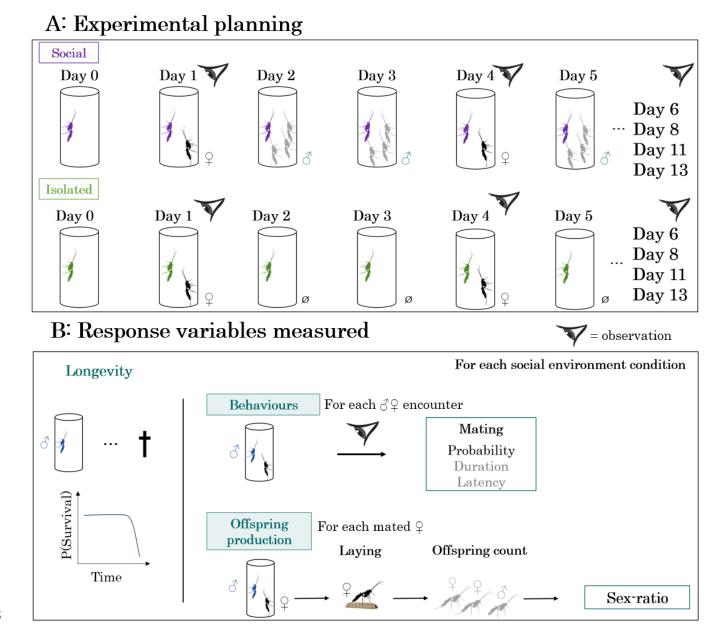
- 506 Crawley MJ (2012) The R book. John Wiley & Sons
- 507 Creighton JC, Heflin ND, Belk MC (2009) Cost of Reproduction, Resource Quality, and Terminal
   508 Investment in a Burying Beetle. Am Nat 174:673–684.
- Dore AA, Bretman A, Chapman T (2020) Fitness consequences of redundant cues of competition in
   male *Drosophila melanogaster*. Ecol Evol 10:5517–5526.
- Dormann CF, Elith J, Bacher S, et al (2013) Collinearity: a review of methods to deal with it and a
   simulation study evaluating their performance. Ecography 36:27–46.
- Fauvergue X, Chuine A, Vayssade C, Auguste A, Desouhant E (2015) Sterile males in a parasitoid
  wasp with complementary sex determination: from fitness costs to population extinction.
  BMC Ecol 15:1-12.
- Fowler EK, Leigh S, Bretman A, Chapman T (2022) Plastic responses of males and females interact to
   determine mating behavior. Evolution 76:2116–2129.
- Friard O, Gamba M (2016) BORIS: a free, versatile open-source event-logging software for
   video/audio coding and live observations. Methods Ecol Evol 7:1325–1330.
- Garcia-Gonzalez F, Gomendio M (2004) Adjustment of copula duration and ejaculate size according
   to the risk of sperm competition in the golden egg bug (*Phyllomorpha laciniata*). Behav Ecol
   15:23–30.
- Gaskin T, Futerman P, Chapman T (2002) Increased density and male–male interactions reduce male
   longevity in the medfly, *Ceratitis capitata*. Anim Behav 63:121–129.
- 525 Giraldeau L-A, Caraco T (2000) Social foraging theory. Princeton University Press, Princeton, N.J
- Gomes E, Lemaître J-F, Rodriguez-Rada V, Débias F, Desouhant E, Amat I (2024) Foraging at night
   under artificial light: impacts on senescence and lifetime reproductive success for a diurnal
   insect. Anim Behav 210:85–98.
- Halekoh U, Højsgaard S, Yan J (2006) The *R* Package geepack for Generalized Estimating Equations.
   J Stat Softw 15:1-11.
- Hammers M, Kingma SA, Spurgin LG, Bebbington K, Dugdale HL, Burke T, Komdeur J, Richardson
   D (2019) Breeders that receive help age more slowly in a cooperatively breeding bird. Nat
   Commun 10:1301.
- Harrison LM, Churchill ER, Fairweather M, Smithson CH, Chapman T, Bretman A (2024) Ageing
   effects of social environments in "non-social" insects. Philos Trans R Soc B Biol Sci in press
- Heifetz Y, Applebaum SW (1995) Density-dependent physiological phase in a non-migratory
   grasshopper *Aiolopus thalassinus*. Entomol Exp Appl 77:251–262.
- Hopkins BR, Sepil I, Thézénas M-L, et al (2019) Divergent allocation of sperm and the seminal
   proteome along a competition gradient in *Drosophila melanogaster*. Proc Natl Acad Sci
   116:17925–17933.
- Jehan C, Chogne M, Rigaud T, Moret Y (2020) Sex-specific patterns of senescence in artificial insect
   populations varying in sex-ratio to manipulate reproductive effort. BMC Evol Biol 20:18.
- Jones TM, Elgar MA (2004) The role of male age, sperm age and mating history on fecundity and
   fertilization success in the hide beetle. Proc R Soc Lond B Biol Sci 271:1311–1318.

- Korb J, Heinze J (2021) Ageing and sociality: why, when and how does sociality change ageing
   patterns? Philos Trans R Soc B Biol Sci 376:20190727.
- Leech T, Sait SM, Bretman A (2017) Sex-specific effects of social isolation on ageing in *Drosophila melanogaster*. J Insect Physiol 102:12–17.
- Lemaître J, Gaillard J, Ramm SA (2020) The hidden ageing costs of sperm competition. Ecol Lett
   23:1573–1588.
- Lihoreau M, Brepson L, Rivault C (2009) The weight of the clan: Even in insects, social isolation can
   induce a behavioural syndrome. Behav Processes 82:81–84.
- Lizé A, McKay R, Lewis Z (2014) Kin recognition in *Drosophila*: the importance of ecology and gut
   microbiota. ISME J 8:469–477.
- 555 Lucas ER, Keller L (2020) The co- evolution of longevity and social life. Funct Ecol 34:76–87.
- Metzger M (2008) Rôle de l'information dans l'acquisition des partenaires sexuels et le choix du sexe
   de la descendance chez les hyménoptères parasitoïdes Exemple de *Venturia Canescens* Gravenhorst (Hymenoptera: Ichneumonidae). Université Claude Bernard Lyon 1
- Metzger M, Bernstein C, Desouhant E (2008) Does constrained oviposition influence offspring sex
   ratio in the solitary parasitoid wasp *Venturia canescens*? Ecol Entomol 33:167–174.
- Metzger M, Fischbein D, Auguste A, Fauvergue X, Bernstein C, Desouhant E (2010) Synergy in
   information use for mate finding: demonstration in a parasitoid wasp. Anim Behav 79:1307–
   1315.
- Müller T, Küll CL, Müller C (2016) Effects of larval versus adult density conditions on reproduction
   and behavior of a leaf beetle. Behav Ecol Sociobiol 70:2081–2091.
- Nandy B, Dasgupta P, Halder S, Verma T (2016) Plasticity in aggression and the correlated changes in
   the cost of reproduction in male *Drosophila melanogaster*. Anim Behav 114:3–9.
- Pan W (2001) Akaike's Information Criterion in Generalized Estimating Equations. Biometrics
   57:120–125.
- Parker GA, Ball MA, Stockley P, Gage MJG (1997) Sperm competition games: a prospective analysis
   of risk assessment. Proc R Soc Lond B Biol Sci 264:1793–1802.
- Pelosse P, Jervis MA, Bernstein C, Desouhant E (2011) Does synovigeny confer reproductive
  plasticity upon a parasitoid wasp that is faced with variability in habitat richness? Biol J Linn
  Soc 104:621–632.
- 575 Pérez-Staples D, Martínez-Hernández MG, Aluja M (2010) Male Age and Experience Increases
  576 Mating Success but Not Female Fitness in the Mexican Fruit Fly: Mating Success Increases
  577 With Male Age and Experience. Ethology 116:778-786..
- Price TAR, Lizé A, Marcello M, Bretman A (2012) Experience of mating rivals causes males to
   modulate sperm transfer in the fly *Drosophila pseudoobscura*. J Insect Physiol 58:1669–1675.
- 580 Prokopy RJ, Roitberg BD (2001) Joining and Avoidance behavior in nonsocial insects. Annu Rev
   581 Entomol 46:631–665.
- Quigley TP, Amdam GV (2021) Social modulation of ageing: mechanisms, ecology, evolution. Philos
   Trans R Soc B Biol Sci 376:20190738.

- 584 R Core Team (2020) R: A Language and Environment for Statistical Computing
- Ramm SA, Stockley P (2009) Adaptive plasticity of mammalian sperm production in response to
   social experience. Proc R Soc B Biol Sci 276:745–751.
- Rodríguez-Muñoz R, Boonekamp JJ, Fisher D, Hopwood P, Tregenza T (2019) Slower senescence in
   a wild insect population in years with a more female-biased sex ratio. Proc R Soc B Biol Sci
   286:20190286.
- Salt G (1976) The hosts of *Nemeritis canescens* a problem in the host specificity of insect parasitoids.
   Ecol Entomol 1:63–67.
- Schneider CA, Rasband WS, Eliceiri KW (2012) NIH Image to ImageJ: 25 years of image analysis.
   Nat Methods 9:671–675.
- Silk JB, Beehner JC, Bergman TJ, Crockford C, Engh AL, Moscovice LR, Wittig RM, Seyfarth RM,
   Cheney DL(2010) Strong and Consistent Social Bonds Enhance the Longevity of Female
   Baboons. Curr Biol 20:1359–1361.
- Snyder-Mackler N, Sanz J, Kohn JN, et al (2016) Social status alters immune regulation and response
   to infection in macaques. Science 354:1041–1045.
- Tasaki E, Takata M, Matsuura K (2021) Why and how do termite kings and queens live so long?
  Philos Trans R Soc B Biol Sci 376:20190740.
- Thompson NA (2019) Understanding the links between social ties and fitness over the life cycle in
   primates. Behaviour 156:859–908.
- 603 Tinbergen J (1990) Social behaviour in animals, Chapman and Hall
- Van Den Bos R, Jolles JW, Homberg JR (2013) Social modulation of decision-making: a cross-species
   review. Front Hum Neurosci 7:301.
- Williams GC (1966) Natural Selection, the Costs of Reproduction, and a Refinement of Lack's
   Principle. Am Nat 100:687–690.
- Wong JWY, Meunier J, Kölliker M (2013) The evolution of parental care in insects: the roles of
   ecology, life history and the social environment. Ecol Entomol 38:123–137.

#### 611 Appendix 1

612 Global diagram of the experimental protocol



**Fig. 6** Global diagram of the experimental protocol (A) and response variables measured (B). Focal males encountered one virgin female on days 1, 4, 6, 8, 11 and 13. Focal males from *Social* condition encountered 3 non-focal males on days 2, 3, 5, 7, 9, 10 and 12. After Day 13 (last possible malefemale encounter), males were kept alone with food until they died: then, their longevity was calculated as the median between the last time they were seen alive and the first time they were seen dead. The eye represents the moments where individuals were observed and behaviours (mating characteristics) were measured for each male-female encounter. Offspring production from a mating

- 621 event of a male was measured by counting the number of sons and daughters laid by the mated female
- 622 and calculating the sex-ratio.

#### 624 Appendix 2

625 Model selection for the effect of male age and social environment on mating latency

In Table 2, we presented values of AICc for each possible model aiming to identify the effects of male

627 age and social environment (and their interaction) on mating latency. In bold is indicated the best

628 model (*i.e.* the one with the lower AICc).

Table 2 AICc of models describing the effect of male age, social environment and their interaction onmating latency.

Туре	Model	AICc
	mating_latency~male_size+male_age.1*soc_envt+(1 ID_male)	1966.3
q	mating_latency~male_size+male_age.1+soc_envt+(1 ID_male)	1966.3
d = 13	mating_latency~male_size+soc_envt+(1 ID_male)	1966.3
esholo	mating_latency~male_age.1*soc_envt+(1 ID_male)	1964.7
pe, thr	mating_latency~male_age.1+soc_envt+(1 ID_male)	1964.7
constant then slope, threshold $= 13$ d	mating_latency~soc_envt+(1 ID_male)	1964.7
ant th	mating_latency~male_size+male_age.1+(1 ID_male)	1964.2
const	mating_latency~male_size+(1 ID_male)	1964.2
	mating_latency~male_age.1+(1 ID_male)	1962.6
	mating_latency~male_size+soc_envt+(1 ID_male)	1966.3
<del>u</del>	mating_latency~male_size+male_age.2*soc_envt+(1 ID_male)	1965.5
slope then constant, threshold $= 8 d$	mating_latency~male_size+male_age.2+soc_envt+(1 ID_male)	1965.2
reshol	mating_latency~soc_envt+(1 ID_male)	1964.7
ant, thi	mating_latency~male_size+(1 ID_male)	1964.2
consta	mating_latency~male_age.2*soc_envt+(1 ID_male)	1963.5
e then	mating_latency~male_age.2+soc_envt+(1 ID_male)	1963.3
slope	mating_latency~male_size+male_age.2+(1 ID_male)	1963.1
	mating_latency~male_age.2+(1 ID_male)	1961.2
11	mating_latency ~ male_size+male_age.2*soc_envt+(1 ID_male)	1968
2 slopes, threshold = 11 d	mating_latency ~ male_size+male_age.1*soc_envt +(1 ID_male)	1967
2 sl hresh	mating_latency ~ male_age.2*soc_envt +(1 ID_male)	1966.5

	mating_latency ~ male_size+ soc_envt +(1 ID_male)	1966.3
	mating_latency ~ male_size+male_age.1+soc_envt +(1 ID_male)	1966.1
	mating_latency ~ male_size+ male_age.2+soc_envt +(1 ID_male)	1965.7
	mating_latency ~ male_age.1*soc_envt +(1 ID_male)	1965.1
	mating_latency ~ soc_envt+(1 ID_male)	1964.7
	mating_latency ~ male_age.1+soc_envt +(1 ID_male)	1964.3
	mating_latency ~ male_age.2+soc_envt+(1 ID_male)	1964.2
	mating_latency ~ male_size+(1 ID_male)	1964.2
	mating_latency ~ male_size+male_age.1+(1 ID_male)	1964.1
	mating_latency ~ male_size+male_age.2+(1 ID_male)	1963.5
	mating_latency ~ male_size+male_age.1+soc_envt+ male_age.2*soc_envt +(1 ID_male)	1963.2
	mating_latency ~ male_size+male_age.1*soc_envt+ male_age.2*soc_envt +(1 ID_male)	1962.9
	mating_latency ~ male_age.1+(1 ID_male)	1962.2
	mating_latency ~ male_age.2+(1 ID_male)	1962
	mating_latency ~ male_age.1+soc_envt+ male_age.2*soc_envt +(1 ID_male)	1961.3
	mating_latency ~ male_size+male_age.1*soc_envt+ male_age.2+soc_envt +(1 ID_male)	1961.1
	mating_latency ~ male_size+male_age.1+soc_envt+ male_age.2 +(1 ID_male)	1960.8
	mating_latency ~ male_age.1*soc_envt+ male_age.2*soc_envt +(1 ID_male)	1960.8
	mating_latency ~ male_age.1*soc_envt+ male_age.2+soc_envt +(1 ID_male)	1959.1
	mating_latency ~ male_age.1+ male_age.2+soc_envt +(1 ID_male)	1959
	mating_latency ~ male_size+male_age.1+ male_age.2+(1 ID_male)	1958.7
	mating_latency ~ male_age.1+ male_age.2+(1 ID_male)	1956.8
	mating_latency ~male_size+I(male_age^2)*soc_envt+(1 ID_male)	1970
	mating_latency ~male_size+male_age+soc_envt+I(male_age^2)*soc_envt+(1 ID_male)	1968.5
quadratic model	mating_latency ~male_size+male_age*soc_envt+I(male_age^2)*soc_envt+(1 ID_male)	1968.5
	mating_latency ~male_size+male_age*soc_envt+(1 ID_male)	1968.5
	mating_latency ~I(male_age^2)*soc_envt+(1 ID_male)	1968.2
	mating_latency ~male_size+I(male_age^2)+soc_envt+(1 ID_male)	1968.1
	mating_latency ~male_size+male_age*soc_envt+I(male_age^2)+soc_envt+(1 ID_male)	1967.4
	mating_latency ~male_size+male_age+I(male_age^2)+soc_envt+(1 ID_male)	1967.2
	mating_latency ~male_size+male_age+soc_envt+(1 ID_male)	1967.1
	mating_latency ~male_age*soc_envt+(1 ID_male)	1966.6

	mating_latency ~male_age+soc_envt+I(male_age^2)*soc_envt+(1 ID_male)	1966.5
	mating_latency ~I(male_age^2)+soc_envt+(1 ID_male)	1966.4
	mating_latency ~male_size+soc_envt+(1 ID_male)	1966.3
	mating_latency ~male_age*soc_envt+I(male_age^2)*soc_envt+(1 ID_male)	1966.3
	mating_latency ~male_size+I(male_age^2)+(1 ID_male)	1966
	mating_latency ~male_age*soc_envt+I(male_age^2)+soc_envt+(1 ID_male)	1965.4
	mating_latency ~male_age+soc_envt+(1 ID_male)	1965.4
	mating_latency ~male_age+I(male_age^2)+soc_envt+(1 ID_male)	1965.2
	mating_latency ~male_size+male_age+(1 ID_male)	1965.1
	mating_latency ~male_size+male_age+I(male_age^2)+(1 ID_male)	1965
	mating_latency ~male_age+soc_envt+(1 ID_male)	1964.7
	mating_latency ~I(male_age^2)+(1 ID_male)	1964.3
	mating_latency ~male_size+(1 ID_male)	1964.2
	mating_latency ~male_age+(1 ID_male)	1963.3
	mating_latency ~male_age+I(male_age^2)+(1 ID_male)	1963
	mating_latency~male_size+male_age*soc_envt+(1 ID_male)	1968.5
	mating_latency~male_size+male_age+soc_envt+(1 ID_male)	1967.1
	mating_latency~male_age*soc_envt+(1 ID_male)	1966.6
el	mating_latency~male_size+soc_envt+(1 ID_male)	1966.3
linear model	mating_latency~male_age+soc_envt+(1 ID_male)	1965.4
linea	mating_latency~male_size+male_age+(1 ID_male)	1965.1
	mating_latency~soc_envt+(1 ID_male)	1964.7
	mating_latency~male_sizet+(1 ID_male)	1964.2
	mating_latency~male_age+(1 ID_male)	1963.3
null model	mating_latency~1+(1 ID_male)	1962.6

## 632 Appendix 3

## 633 Model selection for the effect of male age and social environment on mating duration

- 634 In Table 3, we presented values of AICc for each possible model aiming to identify the potential effect
- 635 of male age and social environment (and their interaction) on mating duration. In **bold** is indicated the
- 636 best model (*i.e.* the one with the lower AICc).
- 637 **Table 3** AICc of models describing the effect of male age, social environment and their interaction on
- 638 mating latency.

Туре	Model	AICc
q	mating_duration ~ male_size+male_age.1*soc_envt+(1   ID_male)	1044.4
	mating_duration ~ male_size+male_age.1+soc_envt+(1   ID_male)	1044.4
constant then slope, threshold = 13 d	mating_duration ~ male_size+soc_envt+(1   ID_male)	1044.4
reshol	mating_duration ~ male_age.1*soc_envt+(1   ID_male)	1042.3
ppe, th	mating_duration ~ male_age.1+soc_envt+(1   ID_male)	1042.3
nen slo	mating_duration ~ soc_envt+(1   ID_male)	1042.3
stant th	mating_duration ~ male_size+male_age.1+(1   ID_male)	1042.2
cons	mating_duration ~ male_size+(1   ID_male)	1042.2
	mating_duration ~ male_age.1+(1   ID_male)	1040.2
	mating_duration ~ male_size+male_age.2*soc_envt+(1   ID_male)	1044.4
q	mating_duration ~ male_size+male_age.2+soc_envt+(1   ID_male)	1044.4
slope then constant, threshold $= 1 d$	mating_duration ~ male_size+soc_envt+(1   ID_male)	1044.4
hresho	mating_duration ~ male_age.2*soc_envt+(1   ID_male)	1042.3
tant, tl	mating_duration ~ male_age.2+soc_envt+(1   ID_male)	1042.3
1 cons	mating_duration ~ soc_envt+(1   ID_male)	1042.3
e then	mating_duration ~ male_size+male_age.2+(1   ID_male)	1042.2
slol	mating_duration ~ male_size+(1   ID_male)	1042.2
	mating_duration ~ male_age.2+(1   ID_male)	1040.2
2 slopes, threshold = 1 d	mating_duration ~male_size+male_age.1*soc_envt+ male_age.2*soc_envt+(1 ID_male)	1047.7
	mating_duration ~male_size+male_age.1+soc_envt+ male_age.2*soc_envt+(1 ID_male)	1047.7
	mating_duration ~male_size+soc_envt+ male_age.2*soc_envt+(1 ID_male)	1047.7
	mating_duration ~male_size+male_age.1*soc_envt+ male_age.2+soc_envt+(1 ID_male)	1045.9
slope	mating_duration ~male_size+male_age.1+ male_age.2+soc_envt+(1 ID_male)	1045.9
0	mating_duration ~male_size+ male_age.2+soc_envt+(1 ID_male)	1045.9

	mating_duration ~male_age.1*soc_envt+ male_age.2*soc_envt+(1 ID_male)	1045.5
	mating_duration ~male_age.1+soc_envt+ male_age.2*soc_envt+(1 ID_male)	1045.5
	mating_duration ~soc_envt+ male_age.2*soc_envt+(1 ID_male)	1045.5
	mating_duration ~male_size+male_age.1*soc_envt+(1 ID_male)	1044.4
	mating_duration ~male_size+male_age.1+soc_envt+(1 ID_male)	1044.4
	mating_duration ~male_size+soc_envt+(1 ID_male)	1044.4
	mating_duration ~male_age.1*soc_envt+ male_age.2+soc_envt+(1 ID_male)	1043.7
	mating_duration ~male_age.1+ male_age.2+soc_envt+(1 ID_male)	1043.7
	mating_duration ~ male_age.2+soc_envt+(1 ID_male)	1043.7
	mating_duration ~ male_size+male_age.1+male_age.2+soc_envt+(1 ID_male)	1043.7
	mating_duration ~ male_size+male_age.2+soc_envt+(1 ID_male)	1043.7
	mating_duration ~male_age.1*soc_envt+(1 ID_male)	1042.3
	mating_duration ~male_age.1+soc_envt+(1 ID_male)	1042.3
	mating_duration ~soc_envt+(1 ID_male)	1042.3
	mating_duration ~male_size+male_age.1+(1 ID_male)	1042.2
	mating_duration ~male_size+(1 ID_male)	1042.2
	mating_duration ~male_age.1+ male_age.2+(1 ID_male)	1041.5
	mating_duration ~ male_age.2+(1 ID_male)	1041.5
	mating_duration ~ male_age.1+(1 ID_male)	1040.2
	mating_duration ~male_size+male_age*soc_envt+I(male_age^2)*soc_envt+(1 ID_male)	1052.4
	mating_duration ~male_size+male_age+soc_envt+I(male_age^2)*soc_envt+(1 ID_male)	1050.2
	mating_duration ~male_age*soc_envt+I(male_age^2)*soc_envt+(1 ID_male)	1050.1
	$mating\_duration ~male\_size+male\_age*soc\_envt+I(male\_age^2)+soc\_envt+(1 ID\_male)$	1050.1
	mating_duration ~male_size+male_age+I(male_age^2)+soc_envt+(1 ID_male)	1048.1
quadratic model	mating_duration ~male_size+I(male_age^2)*soc_envt+(1 ID_male)	1048
	mating_duration ~male_age+soc_envt+I(male_age^2)*soc_envt+(1 ID_male)	1047.9
	mating_duration ~male_age*soc_envt+I(male_age^2)+soc_envt+(1 ID_male)	1047.8
	mating_duration ~male_size+male_age*soc_envt+soc_envt+(1 ID_male)	1047.7
	mating_duration ~male_size+I(male_age^2)+soc_envt+(1 ID_male)	1046.1
	mating_duration ~male_size+male_age+soc_envt+(1 ID_male)	1045.9
	mating_duration ~male_age+I(male_age^2)+soc_envt+(1 ID_male)	1045.9
		1

	mating_duration ~I(male_age^2)*soc_envt+(1 ID_male)	1045.8
	mating_duration ~male_age*soc_envt+(1 ID_male)	1045.5
	mating_duration ~male_size+soc_envt+(1 ID_male)	1044.4
	mating_duration ~I(male_age^2)+soc_envt+(1 ID_male)	1043.9
	mating_duration ~male_size+I(male_age^2)+(1 ID_male)	1043.9
	mating_duration ~male_age+soc_envt+(1 ID_male)	1043.7
	mating_duration ~male_size+male_age+(1 ID_male)	1043.7
	mating_duration ~male_age+I(male_age^2)+(1 ID_male)	1043.6
	mating_duration ~soc_envt+(1 ID_male)	1042.3
	mating_duration ~male_size+(1 ID_male)	1042.2
	mating_duration I(male_age^2)+(1 ID_male)	1041.7
	mating_duration ~male_age+(1 ID_male)	1041.5
	mating_duration ~ male_size+male_age *soc_envt+ (1 ID_male)	1047.7
	mating_duration ~ male_size+male_age +soc_envt+ (1 ID_male)	1045.9
	mating_duration ~ male_age *soc_envt+ (1 ID_male)	1045.5
nodel	mating_duration ~ male_size+soc_envt+ (1 ID_male)	1044.4
linear model	mating_duration ~ male_age +soc_envt+ (1 ID_male)	1043.7
li	mating_duration ~ male_size+male_age+ (1 ID_male)	1043.7
	mating_duration ~ soc_envt+ (1 ID_male)	1042.3
	mating_duration ~ male_size+ (1 ID_male)	1042.2
null	mating_duration ~ 1+(1   ID_male)	1040.2

#### Appendix 4 640

#### 641 Male mating experience and ejaculate size

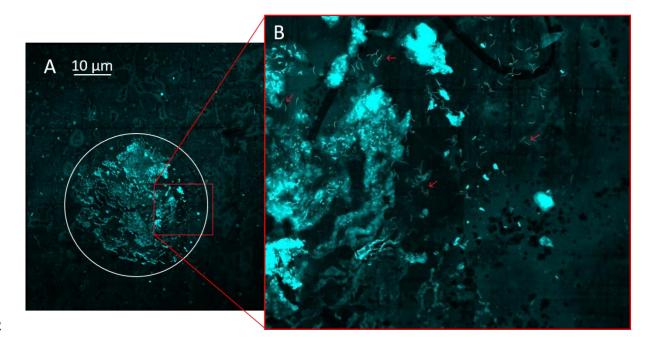
642 A complementary experiment was designed to test whether males' multiple mating experiences influenced the size of their ejaculates, estimated by the number of spermatozoa stored in 643 the spermatheca, and therefore the number of spermatozoa that females could use to produce 644 645 daughters. We predicted that the size of the ejaculate is smaller in males that have already experienced several matings (referred hereafter as "Experienced" males) than in males mating for the first time 646 ("Inexperienced" males). 647

At emergence, males were randomly assigned to the "Experienced" or "Inexperienced" population cages, the former containing both males and females while the later containing only males (all individuals were randomly drawn from rearing boxes). Density within the cages varied slightly between treatments and replicates according to the number of males and females emerging each week. Individuals of both treatments were provided with food (honey) *ad libitum*.

At the end of the third day, females were removed from the "experienced" cages. On day 4 morning, 653 654 food was removed from the cages, and 2h later, as many one-day-old virgin females as males (already in the cages) were introduced in "Experienced" and "Inexperienced" cages, respectively. During 2 655 656 hours, we observed and recorded matings. Each couple in copulation was gently withdrawn from the 657 cage and kept in a tube. Then, mated females were dissected (from 2 to 24 hours post mating) and 658 spermatozoa transferred by males (i.e. stored in spermatheca) were counted with ImageJ software (Schneider et al. 2012) by experimenters who were blind to the experimental treatment 659 ("Inexperienced" vs ("Experienced" groups). Thirty-seven and 32 matings occurred in the 660 "Inexperienced" and "Experienced" treatments respectively, but due to technical problems during 661 662 female dissections, 35 "Inexperienced" and 31 "Experienced" measurements only were included in the dataset. The size of mated males was measured. All details regarding the dissection procedure are 663 664 provided below.

#### 665 Detailed protocol for the dissection of spermatheca and counting of spermatozoa

Females were dissected in one drop of PBS1X and spermatheca was isolated and transferred on another microscope glass slide with one drop of PBS1X/DAPI, DAPI diluted 1:1.000 (DAPI, Thermoscientific, reference 6224B). Spermatheca was crushed between the slide and a cover glass by thumb pressure on the cover glass. Cover glasses were sealed with varnish and stored at 4°C. An image of each slide was taken with a confocal microscope (Fig. 7, Zeiss, LSM 800, magnification x20).



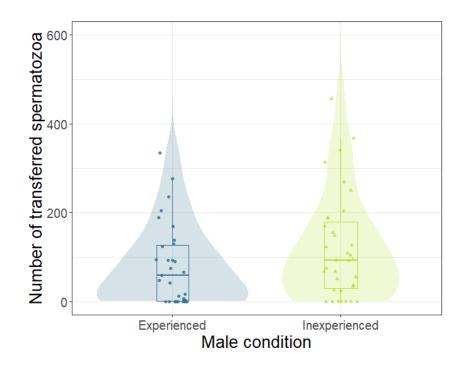
673

**Fig. 7** Spermatheca and spermatozoa coloured with DAPI between slide and cover glass, under confocal microscope. A - Image of the whole cover glass. Crushed spermatheca is indicated by the white circle. B - Cropped image corresponding to the red square in image A. Red arrows show examples of spermatozoa

#### 678 Results - Effect of male mating experience on spermatozoa transfer

679 We first compared the number of spermatozoa counted by the two experimentalists with a Wilcoxon signed-rank test. As there was no difference (W = 458, p = 0.3), we retained the lowest value between 680 681 the two experimentalists for further analysis (we draw qualitatively the same conclusions whatever the 682 metric used: median sperm count or largest value). We also checked that there was no influence of the 683 time since mating on spermatozoa number in the spermatheca (t = -0.06, df = 28, p = 0.95). The effect 684 of male mating experience on the number of spermatozoa transferred was tested with a zero-inflated Poisson model, with Poisson distribution and the identity of the cage in which males were as random 685 factor (glmmTMB packages Brooks et al. 2017). This allowed us to consider the differences in density 686 between cage. As there were many zeros in the data which caused overdispersion, we used zero-687 688 inflated model in order to account for this.

We did not detect an effect of male mating experience, i.e. if the male could mate before the experiment or not, on the size of the ejaculate (Fig. 8). Indeed, male experience ("Experienced" and "Inexperienced") did not influence the number of transferred spermatozoa in female spermatheca ( $\chi^2$ =0.713, df = 1, p = 0.398).



693

694

695 Fig. 8 Effect of male mating experience on the number of transferred spermatozoa stored in the 696 spermatheca. Each dot represents number of spermatozoa for one mating. Violin plots represent the 697 probability density