

## Joint structure-texture low dimensional modeling for image decomposition with a plug and play framework

Antoine Guennec, Jean-François Aujol, Yann Traonmilin

### ▶ To cite this version:

Antoine Guennec, Jean-François Aujol, Yann Traonmilin. Joint structure-texture low dimensional modeling for image decomposition with a plug and play framework. 2024. hal-04648963v2

## HAL Id: hal-04648963 https://hal.science/hal-04648963v2

Preprint submitted on 4 Nov 2024

**HAL** is a multi-disciplinary open access archive for the deposit and dissemination of scientific research documents, whether they are published or not. The documents may come from teaching and research institutions in France or abroad, or from public or private research centers.

L'archive ouverte pluridisciplinaire **HAL**, est destinée au dépôt et à la diffusion de documents scientifiques de niveau recherche, publiés ou non, émanant des établissements d'enseignement et de recherche français ou étrangers, des laboratoires publics ou privés.

Public Domain

# Joint structure-texture low dimensional modeling for image decomposition with a plug and play framework

3 4

Antoine Guennec\*, Jean-François Aujol, and Yann Traonmilin

5Abstract. To address the problem of separating images into a structure and a texture component, we introduce 6a joint structure-texture model. Instead of considering two separate regularizations for each compo-7 nent, we consider a joint structure-texture model regularization function that takes both components 8 as inputs. This allows for the regularization to take into account the shared information between the 9 two components. We present evidence that shows a performance gain compared to separate regular-10 ization models. To implement the joint regularization, we adapt the plug and play framework to our 11 setting, using deep neural networks. We train the corresponding deep prior on a randomly generated 12synthetic dataset of examples of this model. In the context of image decomposition, we show that 13 while trained on synthetic datasets, our plug and play method generalizes well to natural images. 14 Furthermore, we show that this framework permits to leverage the structure-texture decompositions 15to solve inverse imaging problems such as inpainting.

16 Key words. image decomposition, low dimensional models, regularization learning, plug-and-play prior

17 **MSC codes.** 68U10, 62H35, 90C26, 94A08

1. Introduction. The inverse problem of decomposing an image into structure and texture 19 components (also known as cartoon-texture decomposition) has been a longstanding area 20 of research, with many applications such as image/video compression, material recognition, 21 biomedical imaging and texture enhancement/removal. The problem is defined as follows: 22 given an image  $f \in E = \mathbb{R}^{n_1 \times n_2}$ , find a decomposition

23 (1.1) 
$$f = u + v$$

such that the image u is a piecewise constant (or piecewise smooth depending on the definition) approximation of f, containing the basic geometries present in the image. The image vcontains the texture which is locally zero-mean and contains the oscillating and local patterns. As the system associated to the problem is underdetermined, prior information on the cartoon and texture components is needed to hope for a satisfactory decomposition.

29 The classical method achieve such a decomposition is to solve the optimization problem

30 (1.2) minimize 
$$R_s(u) + \lambda R_t(v)$$
 subject to  $f = u + v$ 

where  $R_s(\cdot)$  and  $R_t(\cdot)$  are regularization functions that enforce the characteristics of the structure and texture components respectively, and  $\lambda$  is a tuning parameter that balances the relative strengths of the structure and the texture respective priors. Many preceding works use the total variation [2, 30, 31] for the regularization function  $R_s$  in order to enforce some piecewise constant characteristics into the structure component. The texture regularization has been the center of attention of the different models, with various proposals such as  $L^2$ 

<sup>\*</sup>IMB, UMR 5251, Université de Bordeaux (antoine.guennec@math.u-bordeaux.fr).

regularization [30, 40] or norms that emphasize sparsity [34, 41] or low-rank of the matrix of texture patches [31, 23, 16]. However, these approaches to image decomposition have two flaws:

- The structure and texture priors are enforced separately. As we will argue more precisely in Section 2.2, while locally the two components are uncorrelated, this is not the case in the full image: the structural component often defines the frontiers of different structures present in the image. This often leads to uncertainty at the edges in the decomposition.
- 2. They introduce a necessary tuning parameter  $\lambda$  to balance the two regularization models. Current methods are relatively costly and it is often needed to perform multiple runs of the decomposition algorithm in order to set this parameter correctly. Without prior information on the underlying structure and texture components of an image, it is not possible to set the correct parameter. Furthermore, additional parameters are often introduced in the regularization functions. This leads to difficult and/or misleading comparison between proposed methods.

To the best of our knowledge, there are no methods considering a joint model on structure and texture. Moreover, the general problem of building good regularizations for complex combinations of low-dimensional models in inverse problems is in general an open question (see e.g. [24]).

For parameter tuning, there have been multiple attempts to mitigate this issue. In [3], it was proposed to use the correlation between the two components in order to tune the parameter for different total variation-based variational models. In [16] it was proposed to automatically tune the low patch rank model [31] by estimating the gradient sparsity of the structure and the patch-rank of the texture. However, setting a global parameter is still needed.

In this paper, to address these two problems, we explore the use of plug and play methods in order to construct a new regularization function for image decomposition.

64 **1.1. The plug and play framework.** A recent advance in the field of inverse problems has 65 been the introduction of the plug-and-play (PnP) framework [36]. Inverse problems are often 66 solved via the minimization scheme

67 (1.3) 
$$\min_{x \in E} R(x) + F(x, y),$$

where R is the regularization term, F is the data fidelity term with respect to the observation y. For example, in the case where an image  $x_0$  is corrupted by a linear operator  $\mathcal{A}$  and a white Gaussian noise  $\epsilon$ , i.e  $y = \mathcal{A}x_0 + \epsilon$ , we may set  $F(x, y) = \|\mathcal{A}x - y\|_2^2$ .

The PnP method leverages proximal splitting algorithms, established initially for convex problems, by substituting the traditional proximal operator  $\operatorname{Prox}_{R,\eta}(x)$  with a denoiser D(x). In this context, associating a denoiser with a regularization function is not straightforward if we wish to obtain convergence properties. First initiated in [29], it was proposed to construct an explicit regularization function from a denoiser. However, given a differentiable denoiser  $D: \mathbb{R}^N \to \mathbb{R}^N$ , it was later proven in [28] that the desirable property

77 (1.4) 
$$\nabla R = Id - D,$$

cannot hold without a Jacobian Symmetry property. Other models such as [17, 15] have been proposed, in order to bypass this constraint. In this paper, we focus on the gradient step denoiser [17], in which the regularization is set as  $R(x) = \frac{1}{2} ||x - N(x)||_2^2$ , where  $N : E \to E$ is parametrized by a neural network and the denoiser is defined from the constraint (1.4). As R is differentiable, (1.3) can be solved using descent iterative schemes such as the forward-

;

83 backward algorithm (FB)

84 (1.5) 
$$\begin{cases} z_{k+1} = x_k - \tau \nabla R(x_k) \\ x_{k+1} = \operatorname{Prox}_{F(\cdot,y),\eta}(z_{k+1}) \end{cases}$$

<sup>85</sup> where the proximal operator of a function  $G : \mathbb{R}^N \to \mathbb{R}$  is defined by

86 (1.6) 
$$\operatorname{Prox}_{G,\eta}(x) := \arg\min_{z} G(z) + \frac{1}{2\eta} \|z - x\|_{2}^{2}.$$

1.2. Contributions. In this work, we introduce the joint structure-texture model for image decomposition and its implementation using an adapted PnP framework

In Section 2, we present a low-dimensional model of image where structure and texture are considered to share support information. To enforce this model, we deviate from the classical paradigm (1.2) by considering the minimization of a single function that acts on both the structure and texture at the same time, i.e the structure-texture decomposition is the result of the optimization problem

94 (1.7) 
$$\min_{\mathbf{x}=(u,v)\in E\times E} R(\mathbf{x}) \text{ subject to } f = u + v.$$

- In Section 3, we construct a regularization for the joint structure-texture model, by adapting the PnP framework: it suffices to train a joint structure-texture denoiser. This framework removes the necessity of a tuning parameter for the structure-texture decomposition. In place, we provide an optional parameter that balances the projection direction onto the constraint f = u + v.
- 100 • In Section 4, we construct a prior of the decomposition model, using a database of randomly generated synthetic decompositions to train the denoiser in our PnP algo-101 rithm. The resulting regularization function is able to take into account information 102shared between the structure and texture. We demonstrate that our adapted PnP 103framework is able to define regularizations adapted to complex combinations of two 104 105 low-dimensional models, which was shown to be generally impossible with just the sum of individual regularizations. Furthermore, we present evidence that the joint 106 structure-texture modeling outperforms the usual separated models (Section 4.3). 107
- In Section 5, we perform experiments on synthetic and real natural images in order to illustrate the performance of our method. In particular, our constructed regularization allows to solve difficult inverse problems such as inpainting, working simultaneously on both the structure and texture component (Section 5.2). We also show that this model, while trained on synthetic data, is able to generalize well to natural images (Section 5.3) leading to interesting perspectives for the construction of deep priors for image processing.

**1.3. Related Work.** The first structure-texture decomposition models relied on varia-115tional methods, using the total variation to characterize the structural component and a 116 function space norm to constrain the texture component, such as the  $L^2$ -norm [30], G-norm 117[22, 37] or  $\mathcal{H}$ -norm [3, 2]. While theoretically well-founded and able to capture the oscillating 118 119 nature of texture, these norms are either difficult to implement or cannot capture textures 120 with a small magnitude. To counteract the staircase effect given by the total variation [8], other regularization such as the total generalized variation [7] and the relative total variation 121[38] were proposed. 122

A more modern approach has been to consider the structure-texture decomposition in the 123124 context of sparse/low-rank priors. One of the earliest approach was to consider that texture can be sparsely represented in a suitable given transformation (e.g. discrete cosine transform 125(DCT), Gabor transform) [34, 10]. While very successful in some applications, the issue with 126this approach is that many textures that arise in practical applications cannot be modeled 127by DCT or other related dictionaries. More recently, this approach was extended to use 128 convolutional sparse coding instead [41], where convolutional filters are learned beforehand. 129Another approach was to consider that the matrix of texture patches is of low patch rank 130 (LPR) [31]. However, this approach can fail if too many different textures are present in the 131 132image since the resulting sets of textures no longer live in a small patch-space. [23] proposed the blockwise low-rank texture model to counteract against this issue with LPR. Similarly 133 to the low patch-rank prior, in [39] the cartoon and texture were separated based upon local 134135patch recurrence with a given orientation. All of the aforementioned models above provide more or less an appropriate decomposition. However, they are relatively slow and require a 136 tuning parameter to balance the resulting structure and texture. To address this matter, [16] 137took advantage of the underlying low dimensionality of the structure and texture spaces in 138 order to provide a near tuning parameter-free and highly parallelized localized version of the 139140 LPR model.

141 Recently, learning based approaches have been proposed to solve the image decomposition problem. In [45] the authors proposed a self-example and unsupervised learning approach 142143where the structure-texture decomposition associated regularization is optimized through the 144 back propagation of a neural network. Similarly, in [32] it was proposed to recover the struc-145tural component from a random input z from a convolutional generative neural network  $f_{\theta}$ , and to model the texture as low-rank. In [11], the authors showed that the iterative steps 146in the minimization of TV- $\ell_1$  are similar to the architecture of an LSTM neural network and 147 148 they proposed to use an LSTM in order to unfold the iterative hard-thresholding algorithm of TV- $\ell_1$ . Similarly, in [18], the authors proposed to use a CNN network in order to learn the 149 structure prior. In [33, 44], other methods based upon unfolding the TV proximal operator 150have been proposed. One of the closest approach to our work can be found in [21], where the 151authors proposed to learn an image decomposition neural network training upon a handmade 152153structure-texture dataset consisting of cartoon images onto which a homogeneous texture was added. However, this approach lacks two core details: texture locality (see Figure 1) and an 154associated regularization function to the decomposition that can thereafter be used to solve 155156inverse problems.

**2. Structure-Texture decomposition as a low dimensional recovery problem.** In this section, we describe the image decomposition problem as a low-dimensional recovery problem. We highlight the fact that an optimal regularization for this problem cannot be the sum of a structural regularization and a textural regularization of the form (1.2), thus justifying the introduction of our framework for a joint regularization (1.7).

A way to describe image decomposition is to consider it as a low-dimensional recovery problem. In this setting, the underlying assumption is that the image we wish to decompose belongs to the sum of two low dimensional models, i.e.  $f = u_0 + v_0$  with  $u_0$  and  $v_0$  each belonging to a low-dimensional model, denoted by  $\Sigma_s$  for the structure model and  $\Sigma_t$  for the texture model respectively. Then, the decomposition problem becomes: recover  $(u_0, v_0) \in$  $\Sigma_s \times \Sigma_t$  from  $f = u_0 + v_0$ .

For each data model  $\Sigma_s$  and  $\Sigma_t$ , we typically set corresponding regularization functions  $R_s$ and  $R_t$  whose minimization should enforce  $\Sigma_s$  and  $\Sigma_t$  respectively. We aim to recover  $(u_0, v_0)$ (or at least an approximation) via the optimization problem

171 (2.1) minimize 
$$R_s(u) + R_t(v)$$
 subject to  $f = u + v$ .

172 Optimally in this setting [6, 35], the regularization functions should be set as

173 (2.2) 
$$R_s(u) = \operatorname{dist}(u, \Sigma_s)^2 \quad \text{and} \quad R_t(v) = \operatorname{dist}(v, \Sigma_t)^2.$$

Since this approach generally leads to NP-hard problems (e.g  $\ell_0$ , rank minimization), a convex relaxation is often considered instead (e.g  $\ell_1$  norm used instead of  $\ell_0$  for sparsity). This setting can also be viewed in the context of compressive sensing. By setting the linear operator  $\mathcal{A}=(Id \ Id)$ , we aim to recover  $\mathbf{x}_0=(u_0, v_0) \in \Sigma_s \times \Sigma_t$  from measurements  $f=\mathcal{A}\mathbf{x}_0$ , with  $\dim(f) = n_1 n_2 < 2n_1 n_2 = \dim(\mathbf{x})$ .

The choice of  $\Sigma_s$  and  $\Sigma_t$  is also of utmost importance to tune the texture scaling dilemma (which is tightly linked to the image resolution): repetitive patterns may be part of the structure if enlarged (zoom in) or be part of the texture component when shrunk (zoom out). In between these two states, it is ambiguous to distinguish between structure and texture with confidence. This is a choice that should be set in accordance to the specific application we wish to perform.

185 **2.1. Previous work on low dimensional recovery for image decomposition.** For the 186 structure component, the total variation

187 (2.3) 
$$\|u\|_{TV} = \sum_{i \in \Omega} \|(\nabla u)_i\|_2 = \|\nabla u\|_1, \quad \text{with } \Omega = [\![1, n_1 n_2]\!],$$

has been widely used to enforce gradient-sparsity and its associated low dimensional model is given by

190 (2.4) 
$$\Sigma_{\rm GS} = \{ u \in \mathbb{R}^{n_1 \times n_2} | \, \| \nabla u \|_0 \le k \},$$

191 the set of vectors that are k-gradient-sparse. On the other hand, for the texture component a

192 variety of models have been proposed. We present a (non-exhaustive) list of previous methods:

6

193 1. The earliest example of image decomposition by exploiting sparsity is given by [34], 194 where we assume that both the structure and texture are sparse in an appropriate 195 overcomplete dictionary. In essence, we assume that

196 (2.5) 
$$u_0 \in \Sigma_{D_s} = \{\mathcal{D}_s x \mid ||x||_0 \le k_1\}$$
 and  $v_0 \in \Sigma_{D_t} = \{\mathcal{D}_t y \mid ||y||_0 \le k_2\},$ 

197 where  $\mathcal{D}_s$  and  $\mathcal{D}_t$  are the chosen overcomplete dictionaries. For example,  $\mathcal{D}_s$  may corre-198 spond to a curvelet dictionary and  $\mathcal{D}_t$  may correspond to a DCT or Gabor dictionary. 199 We recover the decomposition via the minimization of an  $\ell_1$  optimization problem

(2.6) 
$$(x_0, y_0) = \underset{x, y}{\operatorname{arg\,min}} \|x\|_1 + \|y\|_1 \quad \text{subject to } f = \mathcal{D}_s x + \mathcal{D}_t y,$$

and the resulting decomposition is given by  $(u, v) = (\mathcal{D}_s x_0, \mathcal{D}_t y_0)$ . In fact, with the appropriate constraints upon the dictionaries and underlying sparsity of  $u_0$  and  $v_0$ , (2.6) is able to exactly recover  $(u_0, v_0)$ .

204 2. In the Low Patch rank interpretation of texture (LPR) model [31], the texture is 205 considered to be of low patch-rank, i.e

206 (2.7) 
$$v_0 \in \Sigma_{\text{LPR}} = \{ v \in \mathbb{R}^{n_1 \times n_2} | \operatorname{rank}(\mathcal{P}(v)) \le l \},$$

207 where  $\mathcal{P}$  is a patch operator. Moreover, since the nuclear norm

208 (2.8) 
$$\|X\|_* = \sum_{i=1}^{\min(n_1, n_2)} \sigma_i(X)$$

is a convex relaxation of the rank, (2.7) is able to recover the low patch-rank textures (under some conditions). The decomposition is pursued via the optimization problem:

(2.9) 
$$\min_{(u,v)} \mu \|u\|_{TV} + \gamma \|\mathcal{P}(v)\|_* \text{ subject to } f = u + v.$$

3. Similarly, in the Blockwise Low-Rank Texture Characterization (BNN) model [23] the texture is considered to be of low-rank 'blockwise', with  $v_0 = v_0^1 + ... + v_0^m$  and for each  $i \in \{1, ..., m\}$ 

215 (2.10) 
$$v_0^i \in \Sigma_{\text{BNN}}^i = \{ v \in \mathbb{R}^{n_1 \times n_2} | \operatorname{rank}(P_{k_i,\delta_i} \circ S_{\theta_i}(v)) \le l \},$$

where  $P_{k_i,\delta_i}$  is a periodically-expanding operator with parameters  $(k_i,\delta_i)$  and  $S_{\theta_i}(v)$ is a shearing operator with parameter  $\theta_i$  (see [23] for more information). Then, the BNN model of the texture component is given by

219 (2.11) 
$$\Sigma_{\rm BNN} = \Sigma_{\rm BNN}^1 + \dots + \Sigma_{\rm BNN}^m$$

and structure and texture are recovered by the optimization problem

221 (2.12) minimize 
$$\mu \|u\|_{TV} + \sum_{i=1}^{m} \gamma \|v\|_{*,BNN}^{i}$$
 subject to  $f = u + v$ .

This manuscript is for review purposes only.

7

4. In the convolutional sparse and low rank coding-based image decomposition model 222 [41], convolutional filters  $\{d_{s,i}\}_{i=1}^{K_s}$ ,  $\{d_{t,i}\}_{i=1}^{K_t}$  that sparsely represent the structure and 223texture components are learned. The associated low dimensional models are given by 224(2.13)

225 
$$\Sigma_s^{CS} = \left\{ \sum_{i=1}^{K_s} d_{s,i} * x_i \mid \sum_{i=1}^{K_s} \|x_i\|_0 \le k_1 \right\} \text{ and } \Sigma_t^{CS} = \left\{ \sum_{i=1}^{K_t} d_{t,i} * x_i \mid \sum_{i=1}^{K_s} \operatorname{rank}(x_i) \le k_2 \right\}.$$

The decomposition model can be further restricted by considering that the structure 226component  $\sum_{i=1}^{K_s} d_{s,i} * x_i$  is also gradient sparse. 227

Note that while the  $\ell^1$ -norm (respectively the nuclear norm) has been shown to be optimal 228 for sparse recovery (respectively low-rank recovery) [35], all these methods consider a sum 229 of regularizations for decomposition. This "sum" approach is adapted for product models 230 $\Sigma_s \times \Sigma_r$ . We argue in the following that structure and texture are not best approximated by 231232such product models.

**2.2.** The joint structure-texture with shared support model. For natural images, the 233structure and texture components should not be considered disjointedly because they share 234some common information: the support. While locally the structure and texture components 235can be considered uncorrelated, it is not so the case when taking the whole image into account. 236Usually, the structure and texture present in an image share a common border (e.g Figure 1), 237

i.e. the texture is expected to end when the structure also ends. 238



Figure 1: An example of decomposition of the Barbara image. From left to right: original image f, structure component u, texture component v. We observe that structure and texture share a common border.

239

Consider  $\Sigma_s$  and  $\Sigma_t$  two low-dimensional models which contain all the structure and tex-240ture components separately, for example we may choose gradient sparsity  $\Sigma_s = \Sigma_{\rm GS}$  and low 241 patch rank  $\Sigma_t = \Sigma_{\text{LPR}}$ . We define the notion of structure and texture with a given support. 242

Definition 2.1. Consider a set of disjoint supports  $\mathcal{I} = (I_r)_{r=1}^{|\mathcal{I}|}$   $(I_r \subset \llbracket 1, n_1 \rrbracket \times \llbracket 1, n_2 \rrbracket)$  and 243  $u_I$  the restriction of u to the support I. We define the support-wise structure and texture low 244

245 dimensional models as

(2.14)  
$$\Sigma_{s,\mathcal{I}} = \left\{ u \in \Sigma_s : |\nabla u_{I_r}| = 0, \forall I_r \in \mathcal{I} \right\};$$
$$\Sigma_{t,\mathcal{I}} = \left\{ \sum_r \mathbb{1}_{I_r} \cdot v_r \mid v_r \in \Sigma_t \right\}.$$

By abuse of notation, we suppose that  $\nabla u_{I_r}$  only contains the gradients inside the support  $I_r$ (we exclude the gradients on the boundary of  $I_r$ ).

Fundamentally, this definition stems from the fact that textures can be expanded (infinitely) on a canvas and the observed textures in a local section of an image are delimited by the structure. Hence the consideration that a local texture should be  $\mathbb{1}_{I_r} \cdot v_r$  in the definition of the support-wise texture model.

We set  $Q(n_1, n_2)$  as the set of partitions of  $[\![1, n_1]\!] \times [\![1, n_2]\!]^1$  with connected sets. We can now define the joint low-dimensional structure model.

255 Definition 2.2. We define the joint structure-texture with a shared support model as

256 (2.15) 
$$\Sigma_{s\otimes t} = \bigcup_{\Omega \in \mathcal{Q}(n_1, n_2)} \Sigma_{s,\Omega} \times \Sigma_{t,\Omega}$$

We immediately remark that  $\Sigma_{s\otimes t}$  is a union of product models that cannot be written as a cartesian product of structure and texture.

259 **2.3.** On optimal regularization for low dimensional models ?. In the case of separated 260 models, where we consider that the structure and texture components are uncorrelated, the 261 optimization problem (2.1) is natural to consider. Indeed, if we set the regularization func-262 tions  $R_s, R_t$  as in (2.2) and  $R_{s,t}(u, v) = \text{dist}((u, v), \Sigma_s \times \Sigma_t)^2$ , since  $\text{dist}((u, v), \Sigma_s \times \Sigma_t)^2 =$ 263  $\text{dist}(u, \Sigma_s)^2 + \text{dist}(v, \Sigma_t)^2$ , we have

(2.16) 
$$\min_{\substack{u,v \in E \\ u+v=f}} R_{s,t}(u,v) = \min_{\substack{u,v \in E \\ u+v=f}} \operatorname{dist}(u,\Sigma_s)^2 + \operatorname{dist}(v,\Sigma_t)^2$$
$$= \min_{\substack{u,v \in E \\ u+v=f}} R_s(u) + R_t(v).$$

Hence, the optimal strategy in this case is to minimize  $R_s + R_t$ . However, in the case of the joint structure-texture model, this property is no longer satisfied and shared borders between the two components imposes an additional constraint on the optimization problem. Since the model  $\Sigma_{s\otimes t}$  is more constrained than  $\Sigma_s \times \Sigma_t$ , a dedicated joint regularization can thus potentially perform better.

Note that a similar problem has been studied in [24], where the recovery of matrices that are both sparse and low-rank is studied (intersection of models). Oymak et al. show that a sum of dedicated regularizations cannot perform better than individual regularizations. Later work studies theoretically heuristics to solve such problems [12]. This shows that designing

$${}^{1}\Omega = \{\Omega_{1}, \dots, \Omega_{m}\} \in \mathcal{Q}(n_{1}, n_{2}) \iff \bigcup_{i=1}^{m} \Omega_{i} = \llbracket 1, n_{1} \rrbracket \times \llbracket 1, n_{2} \rrbracket \text{ and } \Omega_{i} \cap \Omega_{j} = \emptyset, \ \forall i \neq j.$$

9

274 joint regularization functions for such complex combinations of models directly is not an easy

task. In the next Section, we introduce a PnP method to design such adapted regularizations.
This framework permits to stay within the global theory of regularization of low-dimensional
models.

**3.** PnP for Image decomposition. Instead of considering two regularization functions in order to decompose an image (one for each component), we propose to use a single regularization function that takes both the structure and texture components as input. By doing so, we solve the problem of joint regularization and we remove the necessity of a structure/texture balance tuning parameter. We aim to recover  $\mathbf{x}_0 = \begin{pmatrix} u_0 \\ v_0 \end{pmatrix} \in \Sigma_{s \otimes t}$  from the original image  $f = \mathcal{A}\mathbf{x}_0$ , with  $\mathcal{A} = (Id \ Id)$ , via an optimization of the form

284 (3.1) 
$$\min_{\mathbf{x}=(u,v)} R(\mathbf{x}) \text{ subject to } f = \mathcal{A}\mathbf{x}.$$

However, setting an explicit regularization that achieves this goal is clearly inconceivable as minimizing over the set of partitions  $Q(n_1, n_2)$  introduces an exploding complexity.

We propose to use a gradient-step denoiser in order to obtain a regularization function R that accurately captures the joint structure-texture with a shared support model. Experiments validating this approach are given in Section 4 and Section 5.

**3.1.** The gradient step denoiser applied to image decomposition. In [17], the authors proposed the *gradient step denoiser*, a plug-and-play scheme in which the denoiser is connected to an explicit regularization functional. The gradient step denoiser takes the form

293 (3.2) 
$$D(x) = (Id - \nabla R)(x),$$

294 where R is the associated regularization function

295 (3.3) 
$$R(x) = \frac{1}{2} ||x - N(x)||^2$$

and  $N : \mathbb{R}^n \to \mathbb{R}^n$  is parametrized by a neural network. In the context of plug and play, the authors used the gradient step denoiser with a forward-backward algorithm to solve an optimization problem of the form

299 (3.4) 
$$\min_{x} R(x) + F(x)$$

where  $F : \mathbb{R}^n \to R$  is the data fidelity term. For example, in the case of image restoration from a linear observation (deblurring, inpainting, etc...), we may set  $F(x) = ||y - Ax||_2^2$  where y is our degraded image and A the degradation operation.

If we set  $C_f := \{ \mathbf{x} = (u, v) \in E \times E \mid (Id \quad Id) \mathbf{x} = f \}$ , the convex set of couples (u, v)that decompose f, then (3.1) is equivalent to

305 (3.5) 
$$\min_{\mathbf{x}\in E\times E} R(\mathbf{x}) + \chi_{\mathcal{C}_f}(\mathbf{x})$$

where  $\chi$  is the indicator function, i.e for a convex set C,  $\chi_{\mathcal{C}}(x) = \begin{cases} 0 & \text{if } x \in \mathcal{C} \\ +\infty & \text{otherwise} \end{cases}$ . Then, the decomposition (3.5) fits nicely in the context of image restoration (3.4) with  $F = \chi_{\mathcal{C}_f}$  which can be solved using a projected gradient descent [5]. The following Lemma gives explicitly the proximal operator of

Lemma 3.1. The proximal operator of  $\chi_{\mathcal{C}_f}$  (the orthogonal projection onto  $\mathcal{C}_f$ ) for  $\mathbf{x} = \begin{pmatrix} u \\ v \end{pmatrix}$ 311 is given by

312 (3.6) 
$$\mathcal{P}_{\mathcal{C}_f}(\mathbf{x}) := \operatorname{Prox}_{\chi_{\mathcal{C}_f},\lambda}(\mathbf{x}) = \begin{pmatrix} u \\ v \end{pmatrix} - \frac{1}{2} \begin{pmatrix} u+v-f \\ u+v-f \end{pmatrix}$$

313 *Proof.* This is an immediate consequence of the more general Lemma 3.2. For b = f =314 u + v, we have (with  $L = (Id \ Id)$  and  $L^+$  is the pseudo-inverse of L),

315 
$$L^{+}Lx = \begin{pmatrix} Id & Id \end{pmatrix}^{T} \begin{pmatrix} (Id & Id \end{pmatrix}^{T} \begin{pmatrix} Id & Id \end{pmatrix})^{-1} \begin{pmatrix} Id & Id \end{pmatrix} x = \frac{1}{2} \begin{pmatrix} u+v\\u+v \end{pmatrix}$$

316 and  $L^+b = \frac{1}{2} \begin{pmatrix} f \\ f \end{pmatrix}$  and

(3.7)  

$$\operatorname{Prox}_{\chi_{\mathcal{C}_f},\lambda}(\mathbf{x}) = (I - L^+ L)x + L^+ b$$

$$= \begin{pmatrix} u \\ v \end{pmatrix} - \frac{1}{2} \begin{pmatrix} u + v - f \\ u + v - f \end{pmatrix}.$$

In full, the projected gradient step (equivalent to the Forward-Backward algorithm (1.5)) iterations for image decomposition to minimize (3.1) with R satisfying (3.2), is by

320 (3.8) 
$$\begin{cases} y_{k+1} = (1-\tau)x_k + \tau D(x_k) \\ x_{k+1} = \mathcal{P}_{\mathcal{C}_f}(y_k) \end{cases}$$

where  $\tau$  is the gradient step parameter. Notice that in the convex case, the Forward-Backward algorithm (1.5) converges as soon as  $\tau \leq \frac{2}{L}$ , where L is the Lipschitz constant of the regularization function R.

We train the gradient step denoiser with Gaussian noise (3.2) by minimizing the mean square error loss function

326 (3.9) 
$$\mathcal{L}(D) = \mathbb{E}_{\mathbf{x} \in \Sigma_{s \otimes t}, \epsilon \sim \mathcal{N}(0, \sigma_2)} \| D(\mathbf{x} + \epsilon) - \mathbf{x} \|_2^2.$$

327 Essentially, the loss guarantees that the denoiser 'projects' well onto  $\Sigma_{s\otimes t}$ , since

(3.10)  

$$\operatorname{dist}(D(\mathbf{x}+\epsilon), \Sigma_{s\otimes t})^2 = \inf_{\mathbf{y}\in\Sigma_{s\otimes t}} \|D(\mathbf{x}+\epsilon) - \mathbf{y}\|_2^2$$

$$\leq \|D(\mathbf{x}+\epsilon) - \mathbf{x}\|_2^2,$$

Algorithm 3.1 Joint structure-texture gradient descent

Param.:  $\tau > 0$ Input fOutput: The output structure and texture  $\hat{\mathbf{x}} = (\hat{u}, \hat{v})$   $\mathbf{x}_0 = (f, 0)$ while not converged do  $\mathbf{y}_{k+1} = (1 - \tau)\mathbf{x}_k + \tau D(\mathbf{x}_k)$   $\mathbf{x}_{k+1} = \mathcal{P}_{\mathcal{C}_f}(\mathbf{y}_{k+1})$ end while

for any  $\mathbf{x} \in \Sigma_{s \otimes t}$  and a perturbation  $\epsilon$  such that  $\mathbf{x} + \epsilon \notin \Sigma_{s \otimes t}$ . In our approach, we deviate from the original implementation as we do not add the noise level  $\sigma$  as input of the model (blind denoising). The training is performed on multiple noise levels without prior knowledge of  $\sigma$ . Furthermore, 30% of the training was performed without noise. Similarly to [26], we observed that prioritizing the training of the denoiser on low noise levels greatly improved the overall performance of the denoising.

By using differentiable layers in N (e.g ELU layer instead of RELU), we ensure that the projected gradient descent converges. Indeed,  $\chi_{C_f}$  is lower semi-continuous and thus we are in the convergence conditions provided by Theorem 1 of [17]. In what follows, we parametrized the neural network N using a DRUNet architecture (Fig. [42]), with ELU layers instead of

339 RELU.

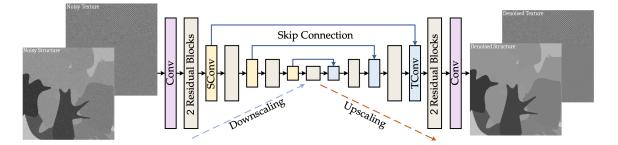


Figure 2: Architecture of the DRUNet denoiser [42] used to parametrize N. Contrarily to the initial implementation of the gradient step PnP, we do not use a noise level map and the structure/texture components are both set in an invidual channel.

340 **3.2.** Application to inverse problems. The structure and texture each provide an impor-341 tant perceptual information of the content in an image. With prior knowledge on the structure 342 and texture components in the original image, we may use the regularization R(u, v) in the 343 applications to solve inverse problems of the form

344 (3.11) 
$$b = \mathcal{M}x \text{ or } b = \mathcal{M}x + \varepsilon,$$

345 where  $\mathcal{M}$  is a linear operator,  $\varepsilon$  is a Gaussian white noise and b is the observation.

In the noiseless setting, given  $\mathcal{M}$  (e.g a mask) and a corrupted observation  $b = \mathcal{M}f$ , we aim to recover f through solving the optimization problem

348 (3.12) 
$$\min_{\mathbf{x}=(u,v)} R(\mathbf{x}) \text{ subject to } \mathcal{M}(u+v) = b$$

To solve this problem, we consider the convex set  $C_b(\mathcal{M}) = \{x = (u, v) \mid \mathcal{M}(u + v) = b\}$ and we set

351 (3.13) 
$$\mathcal{P}_{\mathcal{C}_b(\mathcal{M})}(\mathbf{x}) = \underset{\mathcal{M}(Id \ Id)\mathbf{y}=b}{\operatorname{arg\,min}} \frac{1}{2} \|\mathbf{y} - \mathbf{x}\|_2^2.$$

352 Then, we solve the problem via a projected gradient descent

353 (3.14) 
$$\begin{cases} z_n = x_n - \tau \nabla R(x_n) \\ x_{n+1} = \mathcal{P}_{\mathcal{C}_b(\mathcal{M})}(z_{n+1}) \end{cases}$$

354 The projection is given by the following Lemma.

Lemma 3.2. Let  $\mathcal{M}$  be a linear operator. The proximal operator of  $\chi_{\mathcal{C}_b(\mathcal{M})}$  (the orthogonal

356 projection onto 
$$C_b(\mathcal{M})$$
) for  $\mathbf{x} = \begin{pmatrix} u \\ v \end{pmatrix}$  is given by

(3.15) 
$$\mathcal{P}_{\mathcal{C}_b(\mathcal{M})}(\mathbf{x}) := \operatorname{Prox}_{\chi_{\mathcal{C}_b(\mathcal{M})},\lambda}(\mathbf{x}) = (I - L^+ L)x + L^+ b$$

358 where  $L = \mathcal{M}(Id \ Id)$  and  $L^+$  is the pseudo-inverse of L.

359 *Proof.* Let  $L = \mathcal{M}(Id \ Id), \lambda > 0$  and  $\mathbf{x} = (u, v) \in E^2$ , we have

$$\operatorname{Prox}_{\chi_{\mathcal{C}_{f}(b)},\lambda}(\mathbf{x}) = \underset{\mathbf{y}\in E^{2}}{\operatorname{arg\,min}}\lambda\chi_{\mathcal{C}_{f}(b)}(\mathbf{y}) + \frac{1}{2}\|\mathbf{y}-\mathbf{x}\|_{2}^{2}$$
$$= \underset{\substack{\mathbf{y}\in E^{2}\\L\mathbf{y}=b}}{\operatorname{arg\,min}}\frac{1}{2}\|\mathbf{y}-\mathbf{x}\|_{2}^{2}.$$

We have that Ly = b is equivalent to  $y = L^+b + w$  where  $w = \ker(L)$ . Hence we minimize  $\min_{w \in \ker L} \|w - x + L^+b\|_2^2$ . The solution of this least squares problem is the definition of the orthogonal projection of  $x - L^+b$  on ker L. The orthogonal projection on ker L is given by  $I - L^+L$  and, as  $L^+LL^+ = L^+$ , we have

365 (3.17) 
$$\operatorname{Prox}_{\chi_{\mathcal{C}_f},\lambda}(\mathbf{x}) = (I - L^+ L)x - (I - L^+ L)L^+ b + L^+ b = (I - L^+ L)x + L^+ b.$$

For example, when  $\mathcal{M}$  is a mask operator, i.e the inpainting task (see Section 5.2), we find that its associated projection operator is given by

368 (3.18) 
$$\mathcal{P}_{\mathcal{C}_b(\mathcal{M})}(u,v) = \begin{pmatrix} u \\ v \end{pmatrix} + \frac{1}{2} \begin{pmatrix} \mathcal{M}(b-u-v) \\ \mathcal{M}(b-u-v) \end{pmatrix}.$$

Similarly, if we consider the inverse problem with noise, we aim to recover f through the optimization problem

371 (3.19) 
$$\min_{\mathbf{x}=(u,v)} R(\mathbf{x}) + \frac{\mu}{2} \|\mathcal{M}(u+v) - b\|_2^2.$$

372 As  $(u, v) \mapsto \|\mathcal{M}(u + v) - b\|_2^2$  is differentiable, this can be solved using a gradient descent 373 scheme

374 (3.20) 
$$\mathbf{x}_{n+1} = \mathbf{x}_n - \tau \nabla R(\mathbf{x}_n) - \tau \mu \begin{pmatrix} Id \\ Id \end{pmatrix} \mathcal{M}^T \left( \mathcal{M} \begin{pmatrix} Id & Id \end{pmatrix} \mathbf{x}_n - b \right)$$

375 **3.3.** Projection Tuning parameter for the joint structure-texture model. One of the 376 constraints given by considering a single regularization for both the structure and texture is 377 that we lose any type of control on the given result. Because we are in the setting of exact 378 decomposition, we do not have any tuning parameter. While it is often advantageous to 379 have little to no tuning in a decomposition method, we introduce a method to balance the 380 structure/texture output through the projection operation  $\mathcal{P}_{C_f}$ .

Essentially, the projection  $\mathcal{P}_{\mathcal{C}_f}$  equally adds the residual of the output of the denoiser into both the structure and texture components in order for the result to fit the equation f = u + v.

However, depending on the residual one may wish to add more or less of the residual to either

the structure or texture component. Hence, we may consider the non-orthogonal projection instead

386 (3.21) 
$$\widetilde{\mathcal{P}}_{\mathcal{C}_f}((u,v)^T,\mu) = \begin{pmatrix} u\\ v \end{pmatrix} + \begin{pmatrix} \mu(f-u-v)\\ (1-\mu)(f-u-v) \end{pmatrix},$$

where  $\mu \in (0, 1)$  is a tuning parameter. Setting  $\mu$  low will import less of the remaining texture from the residual into the structure and a high  $\mu$  will import less of the remaining structure contained in the residual into the texture (see Figure 3).

**390 3.4.** Adaptive step selection. The projected gradient step descent denoiser has the down-391 side to be non-convex and usual convex techniques may fail. To handle this, there are multiple 392 ways we may approach to stabilize the gradient descent:

- 1. Initialization near the true solution, e.g using another decomposition scheme to initialize  $x_0$  or a trained neural network that directly does a first decomposition.
- 395 2. Backtracking methods as it was originally implemented in [17],
- 396 3. Regularization search: at each iteration, we perform a line search in order to set an 397 optimal gradient step  $\tau$  and projection tuning parameter  $\mu$  that minimizes the most 398 the regularization function  $R_{\rm x}$ .

We found that this last approach with the simple initialization  $\mathbf{x}_0 = (f, 0)$  leads to the best recovery result for synthetic images. In a second step, we may also decrease the gradient step  $\tau_n$  in order to enforce  $\|\mathbf{x}_n - \mathbf{y}_n\| \to 0$ .

The parameter search does not impact much the speed of the projected gradient step algorithm as the computational cost of  $R(\mathbf{x})$  is low when compared to  $\nabla R(\mathbf{x})$ . Moreover, the rate of convergence is greatly increased, so less iterations are required to reach an optimal output.

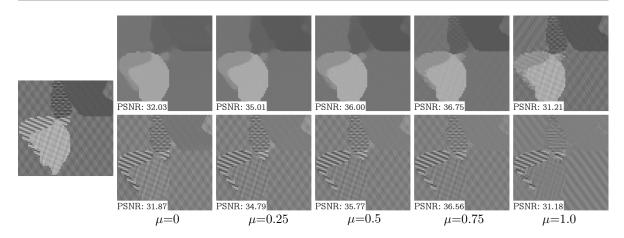


Figure 3: Illustration of the projection direction  $\mu$  on a synthetic image. At the far left: original image f, top: structure component  $u_{\mu}$ , bottom: texture component  $v_{\mu}$ . For each decomposition, the first two iterations of the projected gradient descent were obtained using  $\mu=0.5$  in order to obtain an initial decomposition and the following iterations were obtained using the indicated projection direction  $\mu$ . Setting  $\mu$  low will reinforce the structure model and setting  $\mu$  high will reinforce the texture model. The PSNR with respect to the ground truth decomposition is given at the bottom left of each image.

Algorithm 3.2 Joint structure-texture projected gradient descent with optimal regularization line search

Init.:  $\mathbf{x}_0 = (f, 0)$ , Input fOutput: The output structure and texture  $\hat{\mathbf{x}} = (\hat{u}, \hat{v})$ while not converged do  $\tau_k = \underset{\tau \in \mathbb{R}_+}{\operatorname{arg\,min}} R((1 - \tau)\mathbf{x}_k + \tau D(\mathbf{x}_k))$   $\mathbf{y}_{k+1} = (1 - \tau_k)\mathbf{x}_k + \tau_k D(\mathbf{x}_k)$   $\mu_k = \underset{\mu \in \mathbb{R}}{\operatorname{arg\,min}} R(\widetilde{\mathcal{P}}_{\mathcal{C}_f}(\mathbf{y}_{k+1}, \mu))$   $\mathbf{x}_{k+1} = \mathcal{P}_{\mathcal{C}_f}(\mathbf{y}_{k+1}, \mu_k)$ end while

#### 405 **4. Synthetic images as a regularity prior.**

406 **4.1. Background.** Inherently, we wish that our neural network learns the low-dimensional 407 joint structure-texture model  $\Sigma_{s\otimes t}$ . One of the core dilemmas with associating machine learn-408 ing methods to the image decomposition problem is the absence of ground truth (especially 409 with natural images). In order to train the denoiser, we designed a procedure that gener-410 ates random piecewise constant images (with a connected support) and an associated texture 411 component, generated from a texture model. This enabled us to train the denoiser with an 412 endless supply of training examples, without any ambiguity on the ground truth. In [1], the

JOINT STRUCTURE-TEXTURE LOW DIMENSIONAL MODELING FOR IMAGE DECOMPOSITION 15




Figure 4: Examples of generated structure (left) and texture (center) images used in the numerical experiments and to train the different neural networks. On the right, we show their sum.

413 authors used a similar approach where they trained a denoiser on the dead leaves synthetic 414 image model and demonstrated that it could reach near-optimal results by training only upon 415 synthetic images. The synthetic joint structure-texture image model that we propose follows 416 the same construction: we generate a synthetic image by superposing random shapes with an 417 additional texture. However, contrarily to the dead leaves generation, we heavily limit the 418 number of superposed shapes as the associated textures should remain small locally.

419 **4.2. Database design.** In order to create a connected support, we proceeded in two 420 steps. First we produce a connected support via the Lane-Riesenfeld algorithm [20], where 421 we randomly scatter initial points around an origin  $((pos_x, pos_y))$  in Algoritm 4.1) and we 422 recursively apply a subdivision process (split + average) to those points until we obtain a 423 smooth curve (Figure 5).

Given the ordered points  $P = \{p_1, ..., p_k\} \subset \mathbb{R}^2$ , we define the splitting and averaging procedures as

426 • **split**(P) = {
$$p_1, \frac{p_1+p_2}{2}, p_2, \frac{p_2+p_3}{2}, ..., p_k, \frac{p_k+p_1}{2}$$
},

427 • average(P) = 
$$\{\frac{p_1+p_2}{2}, ..., \frac{p_{k-1}+p_k}{2}, \frac{p_k+p_1}{2}\}$$

Note that in the averaging step, other weights may be used. Using any weights taken from a line in Pascal's triangle will lead the points to converge to a smooth curve. Once the contour of the shape is generated, we may fill it using a flood fill algorithm. In full summary, single 431 connected support is generated as follows:

- 432 1. Randomly select k (ordered) points around a central point  $c \in \mathbb{N}^2$ ,  $P_0 = \{p_1, \dots, p_k\}$ .
- 433 2. Subdivide the points,  $P_{n+1} = average(split)(P_n)$ , until a smooth enough set of points 434 is achieved.
- 435435 3. Project the resulting points onto a canvas and use a flood fill algorithm to obtain the436 image support.
- 437 To generate the final structural component, we randomly scatter the aforementioned generated shapes onto a canvas with varying level of intensity.

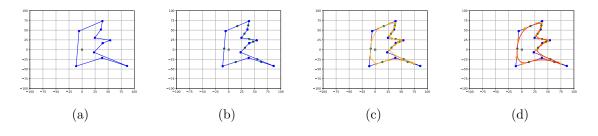


Figure 5: Illustration of the subdivison process (a) Initial point scatter, (b) Splitting step, (c) averaging step, (d) Final shape (in red) after ten subdivisions.

438

```
Algorithm 4.1 Synthetic image generation

Param.: K, t_{min}, t_{max}, s_{min}, s_{max}

Output: S, T (the synthetic structure and texture components)

S = ones(n, m)

T = generate\_texture(n, m)

for i in [0, ..., K - 1] do

pox_x, pox_y = randint(0, n), randint(0, m)

\Omega = generate\_support(pos_x, pos_y)

\alpha_s, \alpha_t = uniform(s_{min}, s_{max}), uniform(t_{min}, t_{max})

S_{|_{\Omega}} = \alpha_s \cdot \mathbb{1}_{\Omega}

T_{|_{\Omega}} = \alpha_t \cdot \mathbb{1}_{\Omega} \cdot generate\_random\_texture()

end for
```

The textural component is much more straightforward to generate. In the literature there have been multiple texture models that have been proposed, e.g low-patch rank [31], low-rank [41, 43], sparse dictionary [25], etc... Using random distributions, we generate textures from these models, which are then cropped to fit its corresponding support. We provide an example of the sparse Fourier texture generation in Algorithm 4.2.

444 **4.3.** A tool to build an optimal regularization. Up to our knowledge, every image de-445 composition model has relied upon a regularization of the form  $\lambda R_s(u) + R_t(v)$ . As discussed 446 in Section 2.3, while this scheme is optimal when we consider the two components to be un-447 correlated, it is not the case otherwise. We show evidence that this is in fact suboptimal

|  | Algorithm | 4.2 | Random | sparse | Fourier | texture | generation |
|--|-----------|-----|--------|--------|---------|---------|------------|
|--|-----------|-----|--------|--------|---------|---------|------------|

Param.:  $freq_{min}^x$ ,  $freq_{min}^y$ ,  $s_{max}$ , Output: T  $s = \text{randint}(1, s_{max})$   $T_{freq} = zeros(n, m)$ for i in  $[0, ..., s_{max}]$  do  $x_{freq} = \text{randint}(freq_{min}^x, n - freq_{min}^x)$   $y_{freq} = \text{randint}(freq_{min}^y, m - freq_{min}^y)$   $\hat{T}[x_{freq}, y_{freq}] = 1$   $\hat{T}[-x_{freq}, -y_{freq}] = 1$ end for T = ifft(T)

in the case of the joint structure-texture model, and that a regularization which takes both structure and texture as inputs leads to a better result. This further supports our main hypothesis that the interaction between the structure and the texture components provides an invaluable information to perform an efficient separation.

- In our experiments, we selected the DRUNet architecture (see Figure 2) in order to parametrize the neural network N in (3.3), and we set the texture model  $\Sigma_t$  to a sparse model in the high frequencies (superposition of cosines/sines). We trained three separate denoisers:
- $D_x = Id \nabla R_x$  which is trained on denoising structure-texture couples  $\mathbf{x} = (u, v)$

456

•  $D_s = Id - \nabla R_s$  which is trained on denoising only the structure.

•  $D_t = Id - \nabla R_t$  which is trained on denoising only the texture.

In terms of denoising performance, we observe that  $D_x$  slightly outperforms  $D_s$  and  $D_t$  in both structure and texture performance (Table 1). Unsurprisingly, there is a large performance gap between the structural and textural components for the task of Gaussian noise removal. Piecewise constant images are possibly the easiest image category to denoise, whereas textures are oppositely the most difficult ones. Diverging from the rest, we observed that  $D_s$  has an exceptionally high fixed point PSNR ( $\sigma = 0$ ), indicating that the underlying structure space should lie near the minimizer of  $R_s$ .

465

While  $D_x$  is able to achieve similar denoising performance to  $D_s$  and  $D_t$  for both structure and texture components respectively, our experiments show that  $D_x$  is superior in the application of image decomposition. Given a dataset of 1000 synthetic images, we chose for each image a tuning parameter  $\lambda$  for the minimization of  $\lambda R_s + R_t$  that maximizes the PSNR with respect to the ground truth. Even with this harsh condition in favor of the separated models, the joint structure-texture model algorithm has ability to better recover the decomposition into structure and texture (Table 2), with no user input for parameter tuning.




Figure 6: Denoising of a synthetic structure and texture with the different methods and different noise levels using a denoiser  $D_x$  that takes both structure and texture as input and  $D_s$ ,  $D_t$  that takes only one component (structure and texture respectively). The results are close for low-level noise, however for high level noise  $D_x$  performs much better, especially on the texture recovery. The PSNR with respect to the ground truth is shown at the bottom left of the images.

|                     | mean PSNR (best iteration) | mean PSNR $(20 \text{ iterations})$ |
|---------------------|----------------------------|-------------------------------------|
| $R_{\rm x}$         | 42.69                      | 40.85                               |
| $\lambda R_s + R_t$ | 40.12                      | 38.83                               |

Table 2: Comparison between joint and separated  $(R_x \text{ and } \lambda R_s + R_t)$  regularization minimization for image decomposition, on a test set of 100 images. We used the line search method for  $R_x$ , and with an initialization with the LPR algorithm for  $\lambda R_s + R_t$  and an optimal choice of  $\lambda$ . We find that the joint structure-texture modeling performs better than the separated one. We present the best PSNR out of 100 iterations and the PSNR at 20 iterations (around when the algorithm should achieve the best result).

|             | $\sigma(./255)$ | 0     | 5     | 10           | 15           | 20    |
|-------------|-----------------|-------|-------|--------------|--------------|-------|
| (Structure) | $D_{\rm x}$     | 49.50 | 47.03 | <b>43.88</b> | 40.99        | 38.42 |
|             | $D_s$           | 55.07 | 46.08 | 43.27        | 40.46        | 38.24 |
| (Texture)   | $D_{\rm x}$     | 44.96 | 36.22 | 32.24        | <b>30.04</b> | 28.52 |
|             | $D_t$           | 39.51 | 35.18 | 31.39        | 29.31        | 27.90 |

Table 1: Mean PSNR denoising performance comparison between the joint and separated structure-texture denoisers, on a test set of 1000 generated  $64 \times 64$  synthetic structure-texture images. While the denoising performance is similar for noise with a small standard deviation, denoising both components at the same time provides better denoising capability for both structure and texture.

#### 473 **5. Experiments.**

**5.1.** Synthetic image decomposition. As discussed in Section 4.3, we compared the de-474 compositions between the two regularization schemes R(u, v) and R(u) + R(v). As we can 475observe in Figure 7, even for images where the PSNR was close between the two decomposi-476tions, the joint structure-texture approach was able to better separate the two models. For 477 example, in the second image, while the structure components for each approach have similar 478 479 PSNR with respect to the ground truth, there is less texture present in the structure with the joint structure-texture method. Finally, the decomposition using the joint model converges 480 very quickly to an appropriate point, needing less than 10 iterations to reach an optimal value 481 (Fig. 8). 482

**5.2.** Inpainting. The task of inpainting large holes is very ill-posed and thus necessitates 483 a prior knowledge in order to achieve a satisfactory recovery. As presented in [4], image de-484 485composition modeling can be used to inpaint simultaneously both structure and texture. In 486 the case of missing pixels in an image, we found the initialization of the projected gradient algorithm to be of utmost importance in order to recover correctly both the structure and 487 the texture. If initialization is incorrectly set, the masked areas may be considered as pro-488 viding structure. We found that filling the missing regions with an average onion-peel filling 489490 (iteratively filling the holes one layer at a time by taking the average of the surrounding pixels) provided an adequate initialization. In our experiments (Figure 9) on synthetic images 491 we observe a perfect recovery of the textures present in the image and with an appropriate 492493structure recovery (note that there is no way to recover the correct boundary in the masked areas). This indicates that the denoising task was able to successfully learn the texture model 494495 it was trained on.

496 **5.3.** Natural image decomposition. Using a denoiser  $D_x$  trained on  $64 \times 64$  synthetic 497 structure-texture image we decomposed natural images patch-wise using an overlap of 16 (and 498 a patch-size of  $64 \times 64$ ). Moreover, we used a line search (as presented in Section (3.4)) at 499 every iteration in order to select an optimal gradient descent parameter. We set the structure 500 model  $\Sigma_s$  as piecewise constant images and the texture model  $\Sigma_t$  as the combination of sparse 501 Fourier textures and low-patch rank. We stress that each decomposition reached in each case


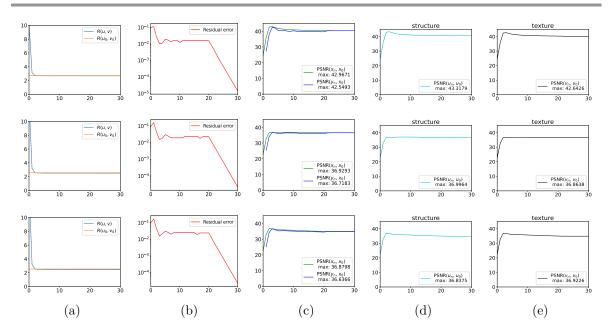


Figure 7: Comparison between the decompositions given by R(u, v) and  $R_s(u) + R_t(v)$  minimization. From left to right: original image, output from R(u, v), output from  $\lambda R(u) + R(v)$ and the target decomposition  $(u_0, v_0)$ . In order to avoid cherry picking bias, the decompositions were selected with a small PSNR difference between each other. We observe that the regularization R(u, v), trained on both component simultaneously is able to better fit the low dimensional models it was trained on. This demonstrates that the shared information between the two component is useful for the regularization in separating the two components. The PSNR with respect to the ground truth is shown at the bottom left of the images.

This manuscript is for review purposes only.



JOINT STRUCTURE-TEXTURE LOW DIMENSIONAL MODELING FOR IMAGE DECOMPOSITION 21

Figure 8: Regularization plots associated with the image decompositions of Fig 7. a) Regularization function  $R_x$ , b) Residual error  $\frac{\|y_n^1+y_n^2-f\|_2}{\|f\|_2}$  in log scale, c) PSNR error with respect to the ground truth  $x_0$  for  $y_n$  (blue curve) and  $x_n$  (green curve), d-e) PSNR error with respect to the cartoon/texture components respectively. In less than 10 iterations the algorithm converges to its optimal value, with only a slight dip in the PSNR plot. The residual error (The normalized error of  $y_n$  from  $C_f$ ) tends to zero in the last iterations as we half  $\tau$  between each iterations.

was performed using no tuning parameter or manual input. We evaluated our algorithm on real images (Figure 10) and observed that the model, while trained only on synthetic images was able to generalize well to natural images.

We performed some decomposition on satellite images taken from the MLSRNet dataset [27]. As the images are noisy, we performed decomposition with a residual, i.e we do not use the projection  $\mathcal{P}_{\mathcal{C}_f}$  in the last iteration. As the original measured image is noisy, this removes some of the noise present in the original image from the decomposition as it belong to neither the structure or texture models. However, we observed that this also extracts some features in the image such as the central road lines for the same reasons.

**5.4.** Towards natural image inpainting. In the context of natural image inpainting, we found that if the texture is close to the learned low dimensional model, we are able to appropriately inpaint the masked regions in the image (Figure 12). The mask shape is not visible in the reconstructed image. These preliminary results are encouraging for the design of inpainting methods (and more generally methods to solve inverse imaging problems) based on deep neural network architectures with a fully controlled low dimensional prior using a synthetic

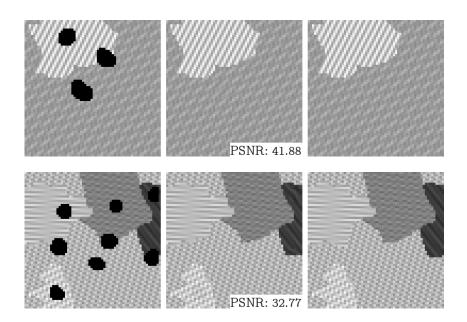


Figure 9: Inpainting recovery on synthetic images. From left to right: input masked image, reconstruction, original image. While the holes are relatively large, the regularization is able to recover well the different textures in the images. The PSNR with respect to the ground truth is shown at the bottom right of the images.

517 database.

518**6.** Discussion. The joint structure-texture model and plug and play scheme trained using a synthetic dataset we have introduced is general and highly adaptable. Essentially, as long 519520as we can generate data that fit the low dimensional models, we may learn a regularization 521 function that can perform the decomposition. Furthermore, our research indicates that the 522learned regularization through denoising random synthetic data is able to learn effectively different low-dimensional models based on sparsity and low-rank. These last two decades, 523theoretical results were obtained that guaranteed (or not) recovery under certain conditions 524525for different regularization functions associated with low dimensional models [13]. Learned regularization of low dimensional models as we introduced in this paper could be explored 526 further in this context to solve various inverse problems. 527

Here, we have limited our area of study to piecewise constant structures and sparse Fourier 528and low patch rank textures. Other structure/texture models such as piecewise continuous 529structures and dictionary sparse textures could be investigated. Moreover, the texture can 530be learned on a mixture of different models. Even more broadly, our scheme allows a more 531abstract definition of texture such as learning the regularization using a dataset of textures 532533[19]. Extensions of the two-component decomposition such as the jump-oscillation-trend [9] or cartoon-smooth-texture [14] could also be investigated in the future using the same process 534535 we have introduced here.




Figure 10: Natural image decomposition using the joint structure-texture model, using a projected gradient descent with line search. From left to right: structure, texture, original image.

This manuscript is for review purposes only.




Figure 11: Satellite image decomposition with a residual. From left to right: structure, texture, residual f - u - v, denoised image u + v, original image.



Figure 12: Inpainting experiment on the Torsilyo image. From left to right: masked image, recovered image, original image. We observe that the masked regions on the scales of the fish are well recovered as the textures are close to the learned texture low dimensional model (sparse fourier texture/low patch rank).

Alternative PnP methods to the gradient step denoiser [17] should also be considered to accelerate the training and iterations in the optimization algorithm. While the gradient step denoiser is robust and performs well, the computation of  $\nabla R(x)$  via autograd has a high computation and GPU memory cost for both training and inference.

7. Acknowledgments. Experiments presented in this paper were carried out using the
PlaFRIM experimental testbed, supported by Inria, CNRS (LABRI and IMB), Université
de Bordeaux, Bordeaux INP and Conseil Régional d'Aquitaine (see https://www.plafrim.fr).
This work was supported by the French National Research Agency (ANR) under reference
ANR-20-CE40-0001 (EFFIREG project), and by PEPR PDE\_AI.

| 545          |       | REFERENCES  |
|--------------|-------|---|
| 546          | [1]   | R. ACHDDOU, Y. GOUSSEAU, AND S. LADJAL, Synthetic images as a regularity prior for image restoration  |
| 547          | [*]   | <i>neural networks</i> , in International Conference on Scale Space and Variational Methods in Computer   |
| 548          |       | Vision, Springer, 2021, pp. 333–345.  |
| 549          | [2]   | JF. AUJOL, G. AUBERT, L. BLANC-FÉRAUD, AND A. CHAMBOLLE, Image decomposition into a bounded   |
| 550          |       | variation component and an oscillating component, Journal of Mathematical Imaging and Vision, 22  |
| 551          |       | (2005), pp. 71–88.  |
| 552          | [3]   | JF. AUJOL, G. GILBOA, T. CHAN, AND S. OSHER, Structure-texture image decomposition-modeling,  |
| 553          |       | algorithms, and parameter selection, International journal of computer vision, 67 (2006), pp. 111–136.  |
| $554 \\ 555$ | [4]   | M. BERTALMIO, L. VESE, G. SAPIRO, AND S. OSHER, Simultaneous structure and texture image inpaint-<br>ing, IEEE transactions on image processing, 12 (2003), pp. 882–889.        |
| $556 \\ 557$ | [5]   | D. BERTSEKAS, A. NEDIC, AND A. OZDAGLAR, <i>Convex analysis and optimization</i> , vol. 1, Athena Scientific, 2003.   |
| 558          | [6]   | A. BOURRIER, M. E. DAVIES, T. PELEG, P. PÉREZ, AND R. GRIBONVAL, Fundamental performance limits   |
| 559<br>560   |       | for ideal decoders in high-dimensional linear inverse problems, IEEE Transactions on Information Theory, 60 (2014), pp. 7928–7946.  |
| 561          | [7]   | K. BREDIES, K. KUNISCH, AND T. POCK, Total generalized variation, SIAM Journal on Imaging Sciences,   |
| 562          |       | 3 (2010), pp. 492–526.  |
| 563          | [8]   | V. CASELLES, A. CHAMBOLLE, AND M. NOVAGA, The discontinuity set of solutions of the tv denoising  |
| 564          |       | problem and some extensions, Multiscale modeling & simulation, 6 (2007), pp. 879–894.   |
| 565          | [9]   | A. CICONE, M. HUSKA, SH. KANG, AND S. MORIGI, Jot: a variational signal decomposition into jump,  |
| 566          |       | oscillation and trend, IEEE Transactions on Signal Processing, 70 (2022), pp. 772–784.  |
| 567          | [10]  | M. J. FADILI, JL. STARCK, J. BOBIN, AND Y. MOUDDEN, Image decomposition and separation using  |
| 568          |       | sparse representations: An overview, Proceedings of the IEEE, 98 (2009), pp. 983–994.   |
| 569          | [11]  | Y. FANG, H. FAN, L. SUN, Y. GUO, AND Z. MA, From tv-l 1 to gated recurrent nets, in ICASSP 2019-  |
| 570          |       | 2019 IEEE International Conference on Acoustics, Speech and Signal Processing (ICASSP), IEEE,   |
| 571          | [10]  | 2019, pp. 2212–2216.  |
| 572<br>572   | [12]  | S. FOUCART, R. GRIBONVAL, L. JACQUES, AND H. RAUHUT, Jointly low-rank and bisparse recovery:  |
| $573 \\ 574$ | [12]  | Questions and partial answers, Analysis and Applications, 18 (2020), pp. 25–48.<br>S. FOUCART AND H. RAUHUT, An Invitation to Compressive Sensing, Springer New York, New York, |
| 575          | [13]  | NY, 2013, pp. 1–39.   |
| 576          | [14]  | L. GIROMETTI, M. HUSKA, A. LANZA, AND S. MORIGI, Quaternary image decomposition with cross-   |
| 577          | [1 1] | correlation-based multi-parameter selection, in International Conference on Scale Space and Varia-  |
| 578          |       | tional Methods in Computer Vision, Springer, 2023, pp. 120–133.   |
| 579          | [15]  | A. GOUJON, S. NEUMAYER, AND M. UNSER, Learning weakly convex regularizers for convergent image-   |
| 580          |       | reconstruction algorithms, SIAM Journal on Imaging Sciences, 17 (2024), pp. 91–115.   |
| 581          | [16]  | A. GUENNEC, J. AUJOL, AND Y. TRAONMILIN, Adaptive parameter selection for gradient-sparse + low   |
| 582          |       | patch-rank recovery: application to image decomposition, (2023).  |
| 583          | [17]  | S. HURAULT, A. LECLAIRE, AND N. PAPADAKIS, Gradient step denoiser for convergent plug-and-play, in  |
| 584          |       | International Conference on Learning Representations (ICLR'22), 2022.   |
| 585          | [18]  | Y. KIM, B. HAM, M. N. DO, AND K. SOHN, Structure-texture image decomposition using deep variational   |
| 586          | [+ 0] | priors, IEEE Transactions on Image Processing, 28 (2018), pp. 2692–2704.  |
| 587          | [19]  | G. KYLBERG, Kylberg texture dataset v. 1.0, Centre for Image Analysis, Swedish University of Agricultural   |
| 588          | [00]  | Sciences and Uppsala university, 2011.  |
| 589          | [20]  | J. M. LANE AND R. F. RIESENFELD, A theoretical development for the computer generation and display  |
| 590<br>501   |       | of piecewise polynomial surfaces, IEEE Transactions on Pattern Analysis and Machine Intelligence,   |
| $591 \\ 592$ | [91]  | (1980), pp. 35–46.<br>K. LU, S. YOU, AND N. BARNES, Deep texture and structure aware filtering network for image smoothing,   |
| 592<br>593   | [41]  | in Proceedings of the European conference on computer vision (ECCV), 2018, pp. 217–233.   |
| 593<br>594   | [22]  | Y. MEYER, Oscillating patterns in image processing and nonlinear evolution equations: the fifteenth Dean  |
| 595<br>595   | [22]  | Jacqueline B. Lewis memorial lectures, vol. 22, American Mathematical Soc., 2001.   |
| 596          | [23]  | S. ONO, T. MIYATA, AND I. YAMADA, Cartoon-texture image decomposition using blockwise low-rank  |
| 597          | [=0]  | texture characterization, IEEE Transactions on Image Processing, 23 (2014), pp. 1128–1142.  |
|              |       |   |

- 598 [24] S. OYMAK, A. JALALI, M. FAZEL, Y. C. ELDAR, AND B. HASSIBI, Simultaneously structured models with
   application to sparse and low-rank matrices, IEEE Transactions on Information Theory, 61 (2015),
   pp. 2886–2908.
- 601 [25] G. PEYRÉ, Sparse modeling of textures, Journal of mathematical imaging and vision, 34 (2009), pp. 17–31.
- [26] J. PROST, A. HOUDARD, A. ALMANSA, AND N. PAPADAKIS, Learning local regularization for variational
   *image restoration*, in International Conference on Scale Space and Variational Methods in Computer
   Vision, Springer, 2021, pp. 358–370.
- [27] X. QI, P. ZHU, Y. WANG, L. ZHANG, J. PENG, M. WU, J. CHEN, X. ZHAO, N. ZANG, AND P. T.
   MATHIOPOULOS, Mlrsnet: A multi-label high spatial resolution remote sensing dataset for semantic
   scene understanding, ISPRS Journal of Photogrammetry and Remote Sensing, 169 (2020), pp. 337–
   350.
- E. T. REEHORST AND P. SCHNITER, Regularization by denoising: Clarifications and new interpretations,
   IEEE transactions on computational imaging, 5 (2019), p. 52.
- 611 [29] Y. ROMANO, M. ELAD, AND P. MILANFAR, The little engine that could: Regularization by denoising 612 (red), SIAM Journal on Imaging Sciences, 10 (2017), pp. 1804–1844.
- [30] L. I. RUDIN, S. OSHER, AND E. FATEMI, Nonlinear total variation based noise removal algorithms, Physica
   D: nonlinear phenomena, 60 (1992), pp. 259–268.
- 615 [31] H. SCHAEFFER AND S. OSHER, A low patch-rank interpretation of texture, SIAM Journal on Imaging 616 Sciences, 6 (2013), pp. 226–262.
- [32] W. SHANG, G. LIU, Y. WANG, J. WANG, AND Y. MA, A non-convex low-rank image decomposition model via unsupervised network, Signal Processing, 223 (2024), p. 109572.
- [33] B. SHI, W. XU, AND X. YANG, Ctdnet: cartoon-texture decomposition-based gray image super-resolution
   network with multiple degradations, JOSA B, 40 (2023), pp. 3284–3290.
- [34] J.-L. STARCK, M. ELAD, AND D. L. DONOHO, Image decomposition via the combination of sparse repre sentations and a variational approach, IEEE transactions on image processing, 14 (2005), pp. 1570–
   1582.
- [35] Y. TRAONMILIN, R. GRIBONVAL, AND S. VAITER, A theory of optimal convex regularization for lowdimensional recovery, Information and Inference, A journal of the IMA, (2024).
- [36] S. V. VENKATAKRISHNAN, C. A. BOUMAN, AND B. WOHLBERG, *Plug-and-play priors for model based reconstruction*, in 2013 IEEE global conference on signal and information processing, IEEE, 2013,
   pp. 945–948.
- [37] L. A. VESE AND S. J. OSHER, Modeling textures with total variation minimization and oscillating patterns
   in image processing, Journal of scientific computing, 19 (2003), pp. 553–572.
- [38] L. XU, Q. YAN, Y. XIA, AND J. JIA, Structure extraction from texture via relative total variation, ACM
   transactions on graphics (TOG), 31 (2012), pp. 1–10.
- [39] R. XU, Y. XU, Y. QUAN, AND H. JI, Cartoon-texture image decomposition using orientation character istics in patch recurrence, SIAM Journal on Imaging Sciences, 13 (2020), pp. 1179–1210.
- [40] W. XU, C. TANG, Y. SU, B. LI, AND Z. LEI, Image decomposition model shearlet-hilbert-l 2 with better
   performance for denoising in espi fringe patterns, Applied Optics, 57 (2018), pp. 861–871.
- [41] H. ZHANG AND V. M. PATEL, Convolutional sparse and low-rank coding-based image decomposition, IEEE
   Transactions on Image Processing, 27 (2017), pp. 2121–2133.
- [42] K. ZHANG, Y. LI, W. ZUO, L. ZHANG, L. VAN GOOL, AND R. TIMOFTE, *Plug-and-play image restoration with deep denoiser prior*, IEEE Transactions on Pattern Analysis and Machine Intelligence, 44 (2021),
   pp. 6360–6376.
- [43] Z. ZHANG AND H. HE, A customized low-rank prior model for structured cartoon-texture image decom position, Signal Processing: Image Communication, 96 (2021), p. 116308.
- 644 [44] C. ZHENG, D. SHI, AND W. SHI, Adaptive unfolding total variation network for low-light image en 645 hancement, in Proceedings of the IEEE/CVF international conference on computer vision, 2021,
   646 pp. 4439–4448.
- [45] F. ZHOU, Q. CHEN, B. LIU, AND G. QIU, Structure and texture-aware image decomposition via training
   a neural network, IEEE Transactions on Image Processing, 29 (2019), pp. 3458–3473.