

Improving reading through visual saliency: a remedial tool for neurodevelopmental disorders

Marie Vernet, Bernard Lété, Jérémy Danna, Delphine Massendari, Yves

Chaix, Stéphanie Ducrot

▶ To cite this version:

Marie Vernet, Bernard Lété, Jérémy Danna, Delphine Massendari, Yves Chaix, et al.. Improving reading through visual saliency: a remedial tool for neurodevelopmental disorders. Conference of the European Society for Cognitive Psychology 2023, Sep 2023, Porto, Portugal. hal-04632419

HAL Id: hal-04632419 https://hal.science/hal-04632419v1

Submitted on 2 Jul2024

HAL is a multi-disciplinary open access archive for the deposit and dissemination of scientific research documents, whether they are published or not. The documents may come from teaching and research institutions in France or abroad, or from public or private research centers. L'archive ouverte pluridisciplinaire **HAL**, est destinée au dépôt et à la diffusion de documents scientifiques de niveau recherche, publiés ou non, émanant des établissements d'enseignement et de recherche français ou étrangers, des laboratoires publics ou privés.

Improving reading through visual saliency: A remedial tool for neurodevelopmental disorders

Vernet, M.^{1,2,3}, Lété, B.⁴, Danna, J.¹, Massendari, D.², Chaix, Y.^{3,5}, & Ducrot, S.²

¹ CLLE, University of Toulouse, CNRS, Toulouse, France ² Aix Marseille Univ, CNRS, LPL, Aix-en-Provence, France

³ ToNIC, Toulouse Neurolmaging Center, Université de Toulouse, Inserm, France⁴ Laboratoire d'Étude des Mécanismes Cognitifs, Lyon 2 University, Lyon, France ⁵ Children's Hospital, Toulouse-Purpan University Hospital, Toulouse, France

OCULOMOTOR CONTROL IN READING

Presence of a preferred viewing location (PVL) as an empirical signature of reading expertise (Rayner, 1979)

Located halfway between the beginning and the middle of the word

reading time, refixation probability and saccade's numbers / A reading accuracy

Grade 1 to Grade 3 = stabilization period of the initial fixation position towards the PVL (Ducrot et al., 2013)

Aim: examine the usefulness of a tool enhancing the PVL saliency in reading deficits

DEVELOPING AN OCULOMOTOR READING AID

Possible improvement of saccadic computation to the PVL with training in young readers (Lehtimäki et Reilly, 2005)

Reduction of oculomotor errors with increased visual saliency of parafoveal information (Van Zoest & Donk, 2005)

> **Increased visual saliency** (colour/brightness) of the letter at the PVL improves the eye-movement parameters' accuracy in poorer readers (see Ducrot et al., 2023, Poster 66)

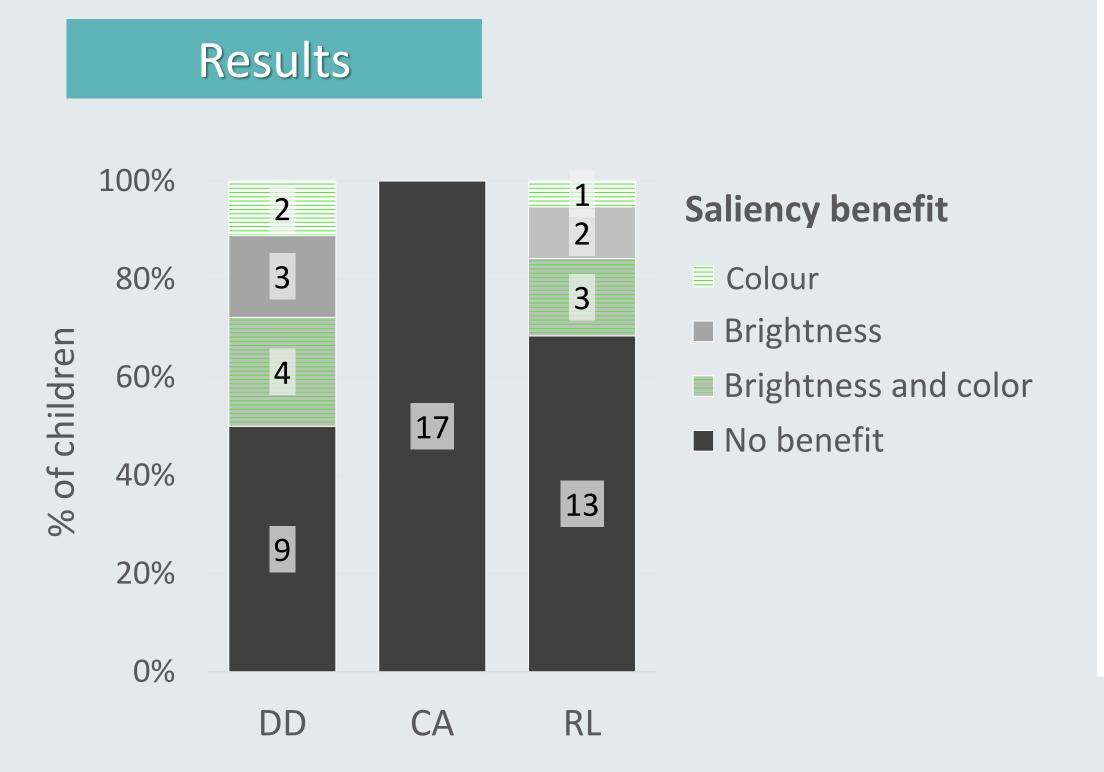
Study 1 - DD children

Dyslexic children demonstrate **immature or more variable initial** landing positions in word (Hawelka et al., 2010; Vernet et al., 2023)

Participants

- Children with developmental dyslexia (DD)
- Chronological-age controls (CA)
- Reading-level controls (RL)

	DD	СА	RL
Ν	18	17	19
Age (in months)	136.5(10.7)	136.9(12.7)	101.9(8.4)
Sex ratio (F/M)	13/5	13/4	16/3



A brighter/coloured letter in a word could act as a salient signal for launching the saccade and optimize the location of the ILPs

Common procedure

Stimuli

to the PVL saliency:

- Brightness

- Colour

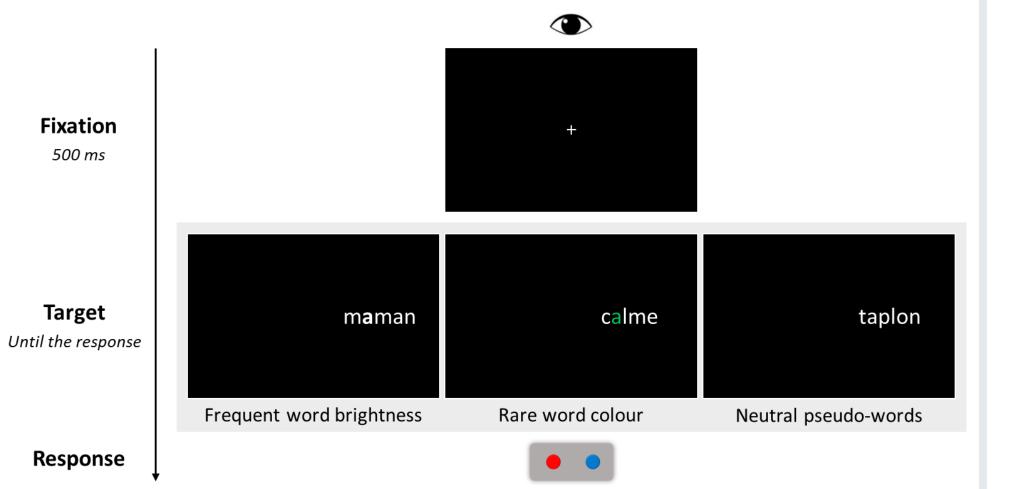
- Neutral

Divided into **3 lists** according



* Words extracted from the Manulex lexical database; Lété et al. (2004)

Lateralized lexical decision task



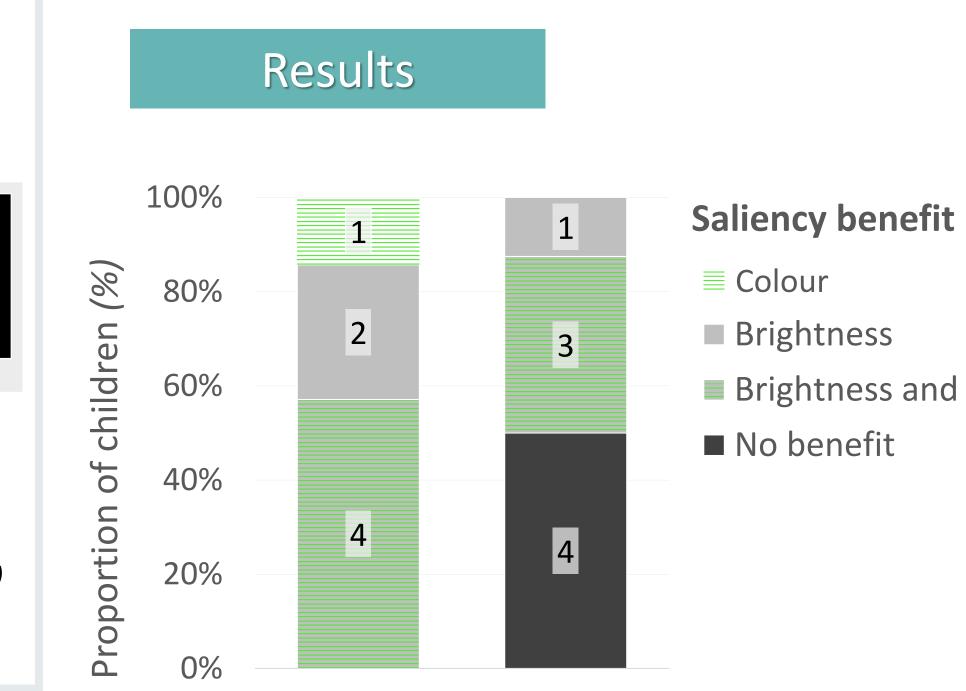
Study 2 - NF1 children

- NF1 = neurogenetic disease with a 50% risk of reading difficulties (Chaix et al., 2017)
- **NF1+RD** mirrored the dyslexic eye-movement behaviour (Vernet et al., 2023)

Participants

- NF1 children with reading difficulties (NF1+RD)
- NF1 children without reading difficulties(NF1noRD)

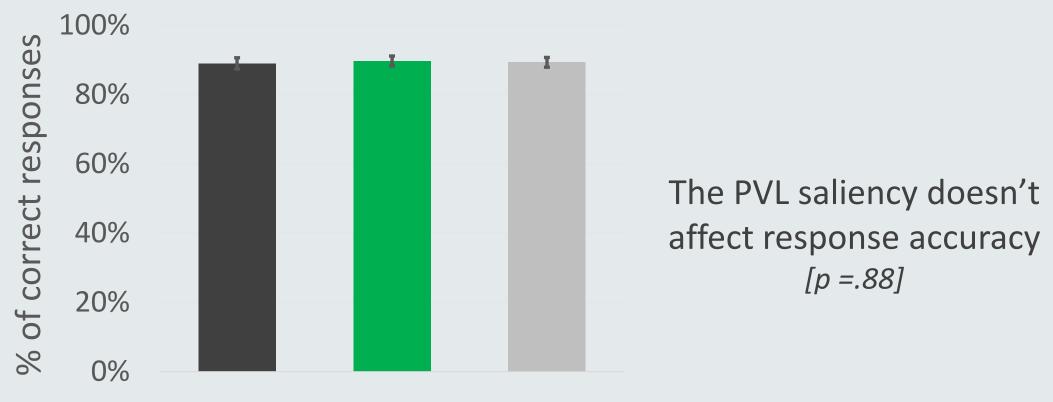
	NF1+RD	NF1noRD
N	7	8
Age (in months)	94.0(6.4)	94.0(9.1)
Sex ratio (F/M)	1/6	5/3



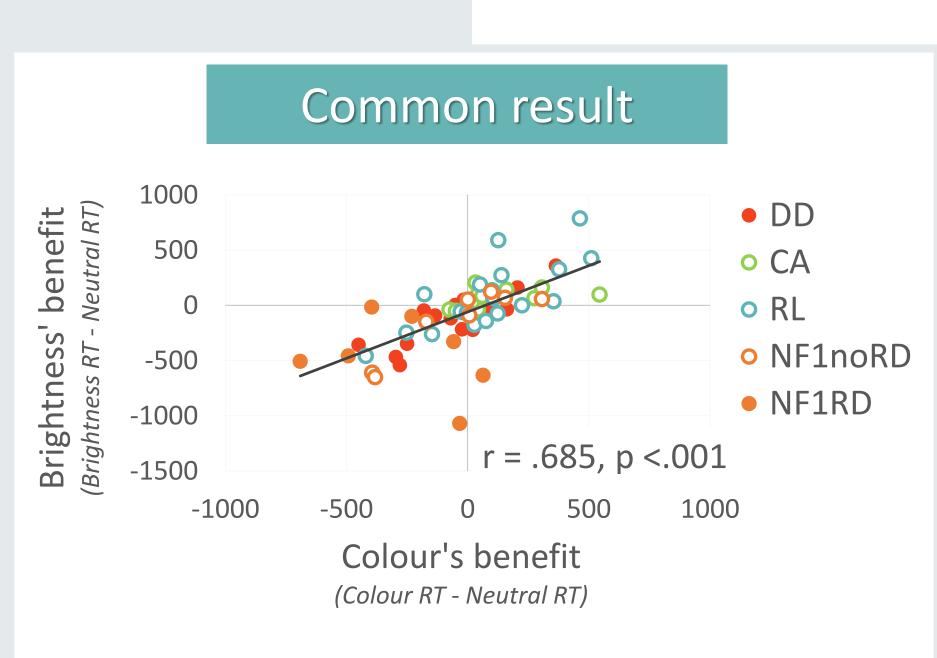
 \rightarrow Salient PVL : only beneficial for non-expert readers \rightarrow Both types of saliency can improve the RTs

Is the benefit in the TR reflected in the response accuracy?

ANOVA between the 3 conditions of saliency in children with benefit in their RT



- Response time (RT)
- Saliency benefit (from 100 ms of gain compared to the neutral condition)
- % of correct responses -



The more a child benefits from the brightness of the PVL letter, the more he/she also benefits from the colour.

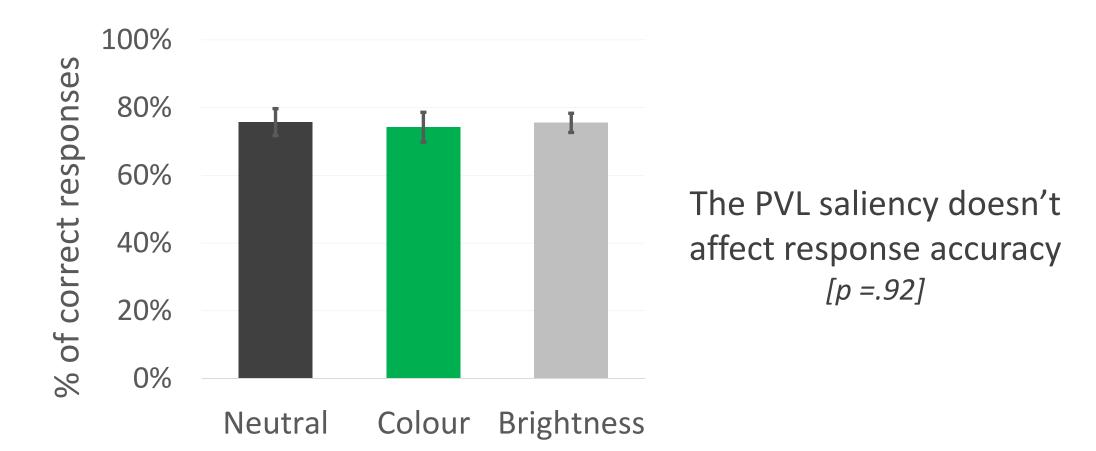
Brightness Brightness and color ■ No benefit

NF1+RD NF1noRD

 \rightarrow Salient PVL : beneficial for all NF1+RD and half of the NF1noRD \rightarrow Both types of saliency can improve the RTs

Is the benefit in the TR reflected in the response accuracy?

ANOVA between the 3 conditions of saliency in children with benefit in their RT



Colour Brightness Neutral



PROCESS INVOLVED

Improved RTs but not % of correct responses

No impact on the encoding of the lexicon, but rather on its speed of access by optimizing the **fixation location** (see Ducrot et al., 2023, Poster 66)

USEFULNESS IN READING DEFICIT

Performance improvement for young readers and children with reading deficit

 \rightarrow this manipulation can encourage the systematic use of the lexical route for non-expert readers

NATURE OF THE SALIENCY

Involve different visual pathways:

- colour = parvocellular
- brightness = magnocellular


However, there is **no specific impact** of any of the saliency conditions

SENSITIVITY DIFFERENCES

2 hypothesis

- Colour: too intense, can break the structure of the word and disturb some readers
- Different visual pathways impaired in the same disease (for NF1, see Robeiro et al., 2012)?

New approach to the remediation of reading deficits, with an adapted saliency to what works best for each child



Chaix, Y., Lion-François, L., Kemlin, I., Faure-Marie, N., Castelnau, P., Barbarot, S., ... Schweitzer, E. (2017). Deficit in phonological processes: a characteristic of the neuropsychology, 24(4), 558–574. Ducrot, S., Pynte, J., Ghio, A. & Lété, B. (2013). Visual and linguistic determinants of the eyes' initial fixation position in reading development. Acta Psychologia 142, 287-298. Hawelka, S., Gagl, B., & Wimmer, H. (2010). A dual-route perspective on eye movement control in young readers. Cognition, 115(3), 367–379. Lehtimäki, T. M., & Reilly, R. G. (2005). Improving eye movement control in young readers. Cognition, 115(3), 367–379. school readers. Behavior Research Methods, Instruments & Computers, 36, 156-166. Rayner, K. (1979). Eye guidance in reading: fixation locations within words. Perception, 8, 21-30. Ribeiro, I., Ramos, F., Saraiva, J., ... Castelo-Branco, M. (2012). Abnormal achromatic and chromatic contrast sensitivity in neurofibromatosis type 1. Investigative Ophthalmology and Visual Science, 53(1), 287–293. Van Zoest, W., & Donk, M. (2005). The effects of salience on saccadic target selection. Visual Cognition, 12(2), 353–375. Vernet, M., Bellocchi, S., Danna, J., Massendari, D., Jover, M., Chaix, Y., & Ducrot, S. (2023). The determinants of saccade targeting strategy in neurodevelopmental disorders: The influence of suboptimal reading experience. Vision Research, 204, 1–14.