

#### Congestion Control in IoT Networks Using Artificial Intelligence Techniques

Hanane Benadji, Lynda Zitoune, Veronique Veque

#### ► To cite this version:

Hanane Benadji, Lynda Zitoune, Veronique Veque. Congestion Control in IoT Networks Using Artificial Intelligence Techniques. Journée des doctorants en STIC du plateau de Saclay, Jun 2024, Gif-sur-Yvette, France. hal-04628039

#### HAL Id: hal-04628039 https://hal.science/hal-04628039v1

Submitted on 28 Jun 2024

**HAL** is a multi-disciplinary open access archive for the deposit and dissemination of scientific research documents, whether they are published or not. The documents may come from teaching and research institutions in France or abroad, or from public or private research centers. L'archive ouverte pluridisciplinaire **HAL**, est destinée au dépôt et à la diffusion de documents scientifiques de niveau recherche, publiés ou non, émanant des établissements d'enseignement et de recherche français ou étrangers, des laboratoires publics ou privés.

# Congestion Control in IoT Networks Using Artificial Intelligence Techniques

Hanane BENADJI, Lynda ZITOUNE, Veronique VEQUE Universite Paris-Saclay, CNRS, CentraleSupelec, Laboratoire des signaux et systemes, 91190, Gif-sur-Yvette, France.

### 1. Context and Motivation

The Internet of Things (IoT) networks are expanding rapidly, transforming connectivity across various sectors [1]. This growth enables cost-effective communication for diverse devices, driving unprecedented innovation. However, managing congestion in IoT networks presents a critical challenge. Congestion occurs when multiple flows share network resources, significantly impacting performance. This issue is particularly pronounced in low-power lossy networks (LLNs), leading to increased latency, packet losses, reduced throughput, and other capacity-related issues. Designing effective congestion control (CC) mechanisms for IoT networks is complex due to the need to ensure high quality of service (QoS) and network reliability[2].

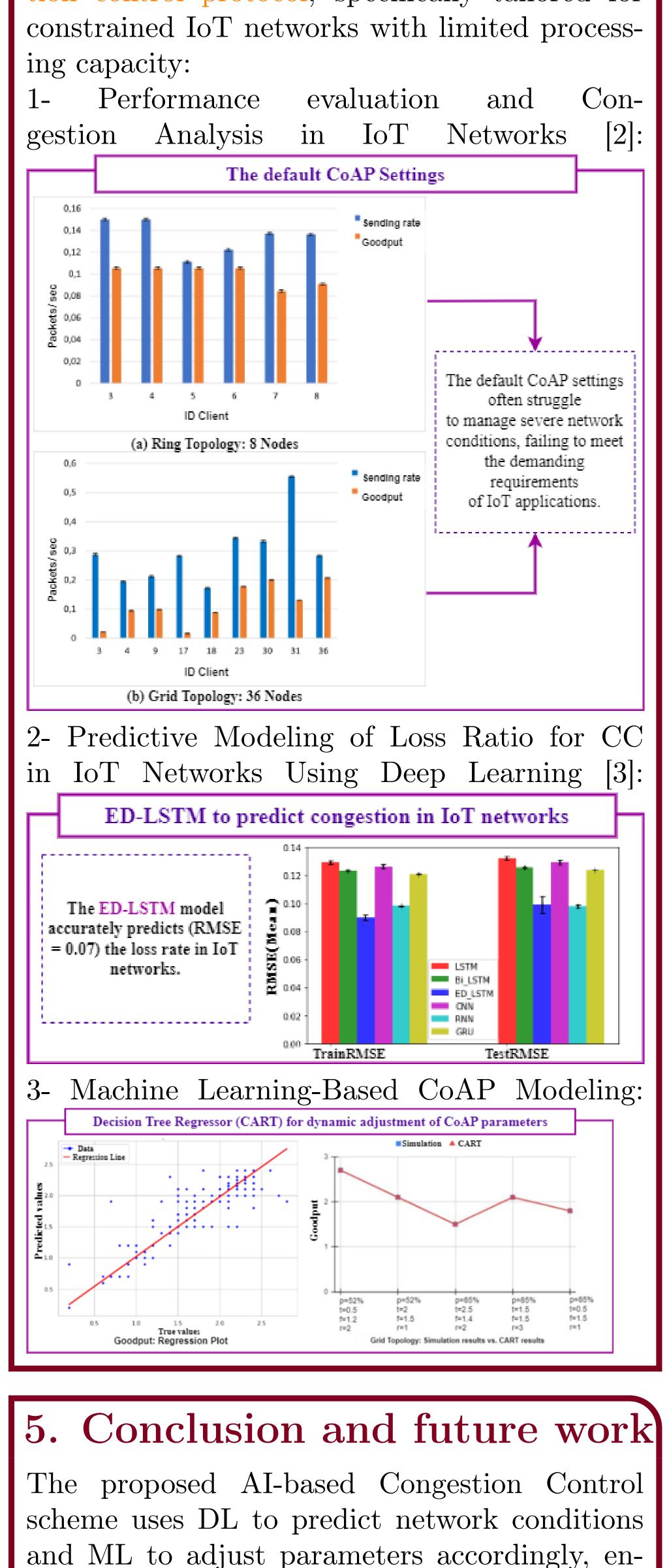
### 2. Goals

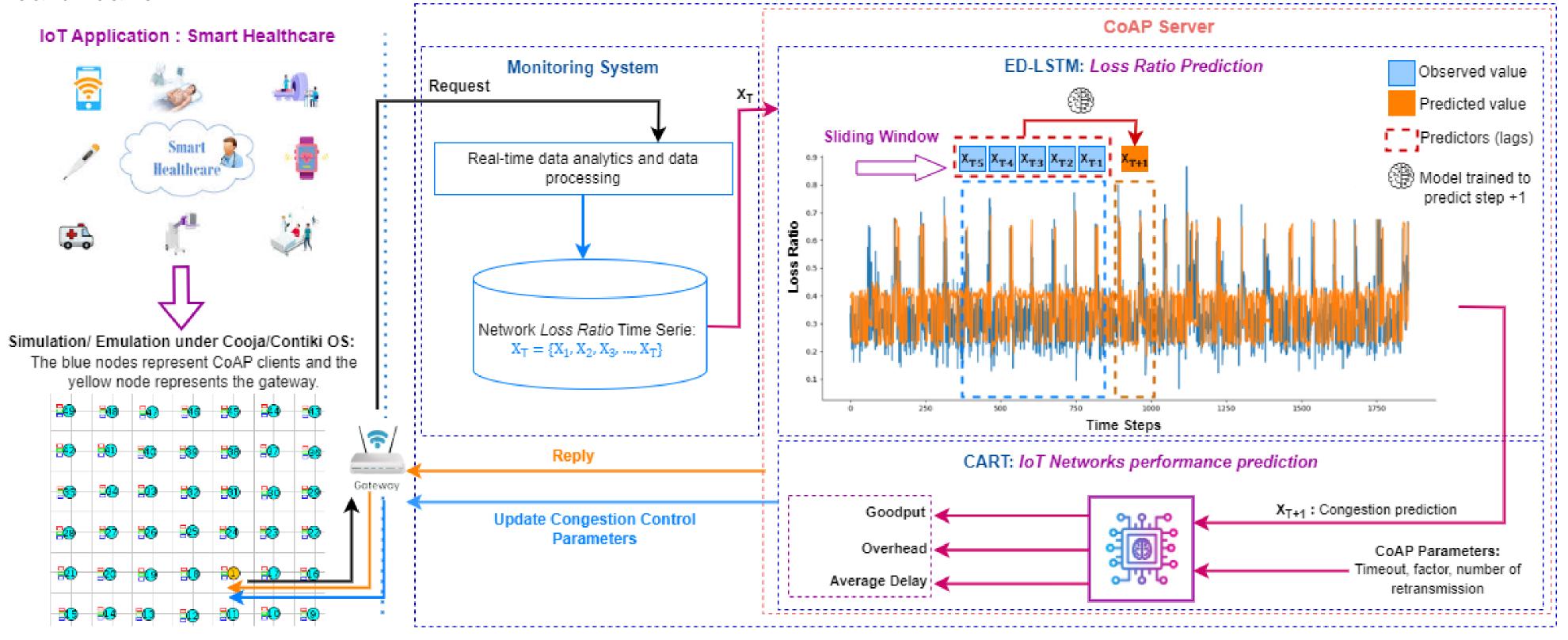
Enhance the IETF-standardized the Constrained Application Protocol (CoAP) congestion control protocol, specifically tailored for

# 3. AI-based congestion control scheme

**Smart-CoAP:** The AI-based congestion control scheme is deployed on an AI agent to interact seamlessly with the Cooja/Contiki OS simulator and tested on a patient monitoring service in smart healthcare.

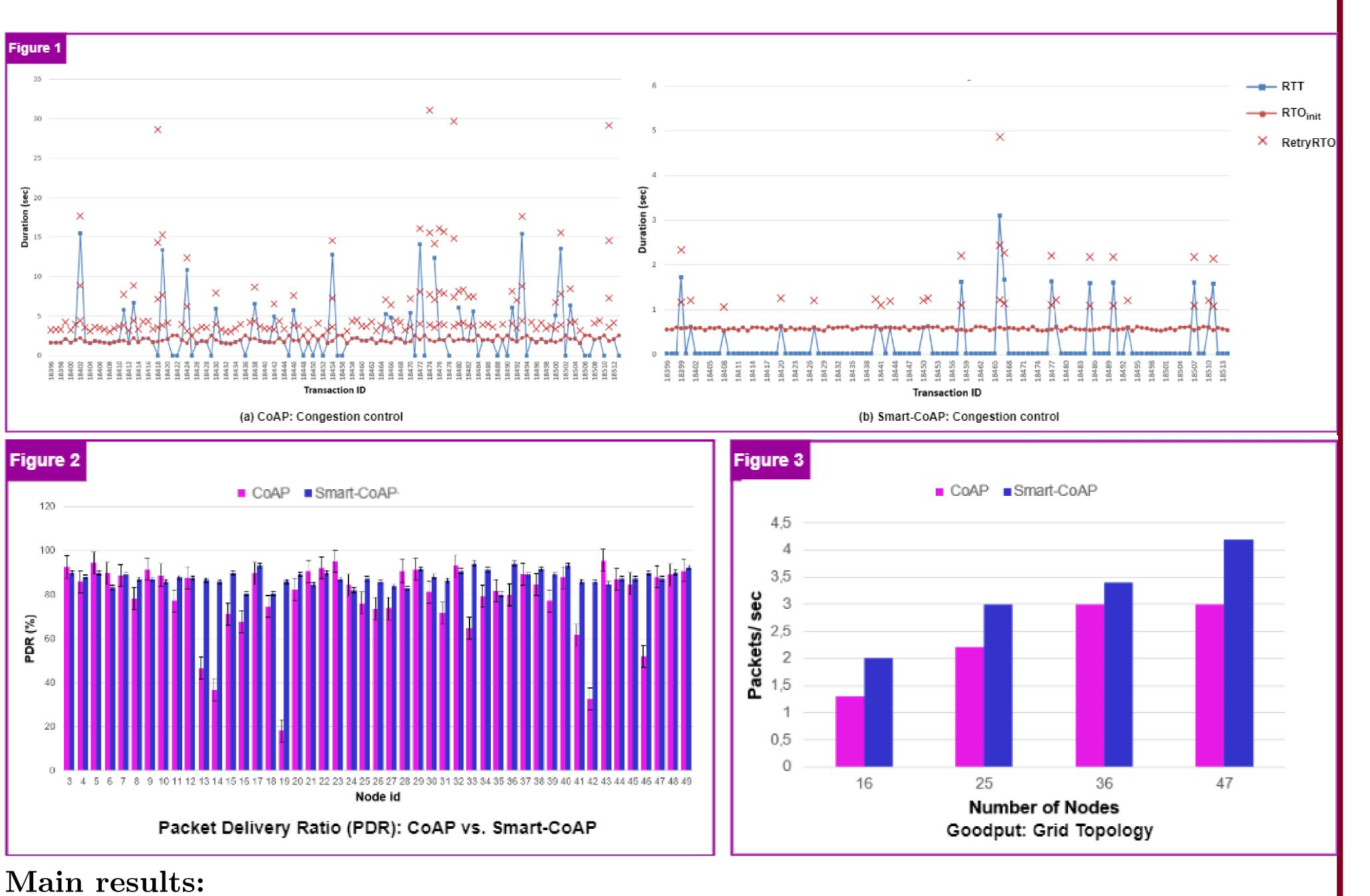






### 4. Simulation results and discussion

Performance evaluation results of CoAP and Smart-CoAP:



hancing constrained IoT networks and better meeting IoT application demands. In future work, we propose to use large language models (LLMs) to enhance communication in IoT smart healthcare applications by providing more accurate and contextual data processing.

## References

- [1] Hamid Tahaei, , et al. The rise of traffic classification in iot networks: A survey. Journal of Network and Computer Applications, 154:102538, 2020.
- H. Benadji, , et al. Performance evaluation and congestion analysis in iot network. In 2022 IEEE International Mediterranean Conference on Communications and Networking (MeditCom), pages 232-237, 2022.
- [3] H. Benadji, , et al. Predictive modeling of loss ratio for congestion control in IoT networks using deep learning. In GLOBECOM 2023 2023 IEEE Global Communications Conference, pages 2814-2819. IEEE.

1. Figure 1: CoAP and Smart-CoAP Congestion Control CoAP's initial fixed parameters can result in extended waiting times during congestion events, with *RTO\_init=2s* potentially escalating to 40s, as exemplified by *RetryRTO* in transaction 18474 in Fig. 1(a), which is unsuitable for smart healthcare applications that require delays under 10s. In contrast, Smart-CoAP dynamically adjusts congestion control values based on network conditions, effectively meeting IoT application requirements with RetryRTO less than 5s, as shown in Fig. 1(b).

- 2. Figure 2: PDR: CoAP and Smart-CoAP Congestion Control Simulation results show that Smart-CoAP achieves near 100% PDR for all nodes, ensuring network fairness. In contrast, CoAP in the same topology shows significant disparity, with some nodes like node 19 having a PDR less than 20% and node 42 having a PDR of 30%.
- 3. Figure 3: Goodput: CoAP and Smart CoAP Results show that as the number of nodes increases in the same topology from 16 to 47 nodes, Smart-CoAP achieves better goodput compared to CoAP. This demonstrates Smart-CoAP's ability to manage and adapt to network congestion under various IoT conditions.