

# Multibranch Elastic Bound States in the Continuum

Shuowei An, Tuo Liu, Liyun Cao, Zhongming Gu, Haiyan Fan, Yi Zeng, Li Cheng, Jie Zhu, Badreddine Assouar

# ▶ To cite this version:

Shuowei An, Tuo Liu, Liyun Cao, Zhongming Gu, Haiyan Fan, et al.. Multibranch Elastic Bound States in the Continuum. Physical Review Letters, 2024, 132 (18), pp.187202. 10.1103/Phys-RevLett.132.187202 . hal-04569564

# HAL Id: hal-04569564 https://hal.science/hal-04569564v1

Submitted on 6 May 2024

**HAL** is a multi-disciplinary open access archive for the deposit and dissemination of scientific research documents, whether they are published or not. The documents may come from teaching and research institutions in France or abroad, or from public or private research centers. L'archive ouverte pluridisciplinaire **HAL**, est destinée au dépôt et à la diffusion de documents scientifiques de niveau recherche, publiés ou non, émanant des établissements d'enseignement et de recherche français ou étrangers, des laboratoires publics ou privés.

1	Multi-branch Elastic Bound States in the Continuum
2	Shuowei An <sup>1,†</sup> , Tuo Liu <sup>2, 3,†</sup> , Liyun Cao <sup>4,†</sup> , Zhongming Gu <sup>5</sup> , Haiyan Fan <sup>1</sup> , Yi Zeng <sup>4</sup> , Li Cheng <sup>1,*</sup> , Jie
3	Zhu <sup>5,*</sup> and Badreddine Assouar <sup>4,*</sup>
4	<sup>1</sup> Department of Mechanical Engineering, Hong Kong Polytechnic University, Hong Kong, China
5	<sup>2</sup> Key Laboratory of Noise and Vibration Research, Institute of Acoustics, Chinese Academy of Sciences,
6	Beijing 100190, China
7	<sup>3</sup> State Key Laboratory of Acoustics, Institute of Acoustics, Chinese Academy of Sciences, Beijing
8	100190, China
9	<sup>4</sup> Université de Lorraine, CNRS, Institut Jean Lamour, Nancy 54000, France
10	<sup>5</sup> Institute of Acoustics, School of Physics Science and Engineering, Tongji University, Shanghai 200092,
11	China
12	
13	
14	
15	
16	
17	
18	
19	<sup>†</sup> These authors contributed equally to this work.
20	* Corresponding authors. E-mail address: <u>li.cheng@polyu.edu.hk</u> , jiezhu@tongji.edu.cn, and <u>badreddine.assouar@univ-</u>
21	lorraine.fr.

#### 22 Abstract

Constructing highly localized wave field by means of bound states in the continuum (BICs) promotes 23 enhanced wave-matter interaction and offers approaches to high-sensitivity devices. Elastic waves can carry 24 25 complex polarizations and thus differ from electromagnetic waves and other scalar mechanical waves in the formation of BICs, which is yet to be fully explored and exploited. Here, we report the investigation of 26 27 local resonance modes supported by a Lamb waveguide side-branched with two pairs of resonant pillars and show the emergence of two groups of elastic BICs with different polarizations or symmetries. 28 29 Particularly, the two groups of BICs exhibit distinct responses to external perturbations, based on which a 30 label-free sensing scheme with enhanced-sensitivity is proposed. Our study reveals the rich properties of BICs arising from the complex wave dynamics in elastic media and demonstrates their unique functionality 31 32 for sensing and detection.

#### 33 Introduction

Enhancing wave-matter interaction through localized modes[1-3] is essential for achieving improved 34 sensitivity[4-10], nonlinearity[11-13], and emission rate[14], which lays the foundation of many 35 applications requiring high quality (Q) factor including lasers[15-17], biosensors[18, 19], vortex 36 generators[20-22] and other compact devices[23-26]. The localization of waves can be achieved in various 37 38 ways such as topological states [1, 2, 27, 28], in-gap defect modes [29, 30], Anderson localization [31, 32], nonlinearity[33-35], and acoustic black hole effect[36-38], etc. An alternative way for energy "trapping" or 39 40 "isolation", referred to as bound state in the continuum (BIC), rests on the mismatch between a localized state and all nearby extended states, which features complete suppression of radiation in an open 41 42 environment. BICs have been realized in a wide variety of platforms such as photonic crystal slabs[39-41],

43 coupled cavities[14, 42], and waveguides[14, 43-48].

BICs in elastic wave systems distinct themselves from the acoustic and optic analogies by their intrinsic 44 multiple polarizations, which suggest new physics and opportunities not available in other wave 45 46 systems[49-51]. For example, a recent work utilized the polarization asymmetry between a solid resonator 47 and its radiation channels (non-viscous fluid) to achieve genuine elastic BICs, going beyond the so-called 48 "nonexistence theorem" for BIC construction[52]. Maznev and Every[51] showed the uniqueness of elastic wave systems in terms of supporting non-symmetry-protected BIC without periodicity required in optical 49 50 cases. In this letter, by investigating the local modes of a Lamb waveguide side-branched with two pairs of 51 resonant pillars, we reveal the polarizations not only play a key role in forming elastic BICs in different 52 branches, but also enable these BICs have distinct responses to various perturbations.

#### 53 Theoretical Analysis

54 We consider the elastic wave propagation along a layer side-branched with two pairs of pillars, which forms a pillared elastic waveguide [Fig. 1(a)]. The four identical pillars, acting as four resonators, are 55 coupled via the waveguide hosting Lamb wave modes. d,  $t_s$ ,  $t_p$  and  $h_p$  are the spacing between the two 56 columns of pillars, the waveguide thickness, and the thickness and height of the pillars, respectively ( $t_s =$ 57 1 mm,  $t_p = 1$  mm and  $h_p = 16$  mm throughout this paper). The reflection symmetry of the pillars 58 59 about the x axis guarantees the existence of two branches of decoupled local modes, namely, symmetric and anti-symmetric modes [Fig. 1(a)]. For each branch of modes, the pillars are coupled exclusively via the 60 61 zeroth-order Lamb waves with the same symmetry (viz. the extensional or flexural waves of a beam), which differs from the single-sided pillared waveguide with hybrid polarization[53]. The intrinsic losses caused 62 by material damping and weak vibro-acoustic couplings are neglected if not specified. 63

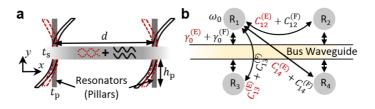


FIG. 1. Lamb waveguide with two pairs of side-branched resonators. (a) Schematic of the pillared elastic waveguide. It supports both extensional (red dashed line) and flexural waves (black solid line). (b) Model representation of the four resonators ( $R_1$ ,  $R_2$ ,  $R_3$  and  $R_4$ ) coupled via the bus waveguide. For simplicity, only the couplings of  $R_1$  with other pillars are plotted.

69

64

We use coupled-mode theory (CMT) to describe the open elastic wave system [Fig. 1(b)]. The 70 individual resonance behavior of the four identical pillars is characterized by  $\omega' = \omega_0 + i\gamma_0$ , in which  $\omega_0$ 71 and  $\gamma_0$  represent the resonance frequency and radiative decay rate, respectively. The coupling between 72 two different pillars  $R_i$  and  $R_j$  is defined as  $C_{ij}$  with  $i \neq j$  and i, j = 1, 2, 3, 4. The temporal coupled-73 mode equations are written as  $i\partial A/\partial t = HA$  with  $A = [A_1, A_2, A_3, A_4]^T$  representing the amplitude 74 75 vector. Since the CMT simplifies the pillars as lumped resonators with a specific flexural mode, the vector 76 can be quantified either by the horizontal displacements or rotations of the pillar ends. The non-Hermitian Hamiltonian, *H*, takes the form: 77

78 
$$\boldsymbol{H} = \begin{pmatrix} \omega' & C_{12} & C_{13} & C_{14} \\ C_{21} & \omega' & C_{23} & C_{24} \\ C_{31} & C_{32} & \omega' & C_{34} \\ C_{41} & C_{42} & C_{43} & \omega' \end{pmatrix}$$
(1)

All couplings are reciprocal, namely,  $C_{ij} = C_{ji}$ . The reflection symmetries of the system about the *x* and *y* axes further yield  $C_{12} = C_{34}$ ,  $C_{14} = C_{23}$ , and  $C_{13} = C_{24}$ . Considering the Lamb modes supported by the waveguide, the radiation and coupling can be expressed as the sum of the extensional and flexural components,  $\gamma_0 = \gamma_0^{(E)} + \gamma_0^{(F)}$  and  $C_{ij} = C_{ij}^{(E)} + C_{ij}^{(F)}$ , where the superscript "E" or "F" represents extensional or flexural waves. Moreover, the decoupled nature of the extensional and flexural modes implies that  $\gamma_0^{(F)} = 0$  ( $\gamma_0^{(E)} = 0$ ) and  $C_{ij}^{(F)} = 0$  ( $C_{ij}^{(E)} = 0$ ) for the symmetric (anti-symmetric) local modes[53]. The four eigenvalues of **H** are obtained and classified into two branches according to their symmetries of eigenvectors about the *x* axis as given in Table 1.

Q	7	
o	/	

93

Table. 1	. Eigenvalues and	d eigenvectors	of the Hamiltonian
----------	-------------------	----------------	--------------------

Branch	Eigenvalue	Eigenvector
Symmetric	$\omega_0 + \left(i\gamma_0^{(\mathrm{E})} + C_{13}^{(\mathrm{E})}\right) \pm \left(C_{12}^{(\mathrm{E})} + C_{14}^{(\mathrm{E})}\right)$	[±1, 1, ±1, 1]
Anti-symmetric	$\omega_{0} + \left(i\gamma_{0}^{(\mathrm{F})} - C_{13}^{(\mathrm{F})}\right) \pm \left(C_{12}^{(\mathrm{F})} - C_{14}^{(\mathrm{F})}\right)$	[∓1, −1, ±1, 1]

For the symmetric branch, each pair of pillars at the same site oscillates in-phase and radiates as a monopole [Fig. 1(a)]. These two monopoles are coupled solely with extensional wave. The far-field coupling between the resonators is expressed as the radiative decay rate multiplied by a propagation phase delay  $C_{ij}^{(E)} = \gamma_0^{(E)} e^{-ik^{(E)}d}$ , in which  $k^{(E)}$  denotes the extensional wavenumber[53]. The two eigenvalues of the symmetric (denoted by superscript "S") branch can thus be obtained as

$$\omega_{\pm}^{(S)} = \omega_0 + i2\gamma_0^{(E)} (1 \pm e^{-ik^{(E)}d})$$
<sup>(2)</sup>

Remarkably, BIC occurs for vanishing imaginary part of  $\omega_{\pm}^{(S)}$ , which corresponds to the condition  $k^{(E)}d = n\pi$ ,  $(n \in \mathbb{Z})$ . This is similar to the two-resonator acoustic system[3, 44]. The BIC is a Friedrich-Wintgen (FW) BIC for n = 0 (i.e., d approaches zero) and a Fabry-Perot (FP) BIC[3] for  $n \neq 0$ .

97 The anti-symmetric case is in stark contrast to the symmetric case as a result of the out-of-phase motion 98 of the two pillars at the same site. Each pair of pillars radiate as a dipole and are coupled to the waveguide 99 through flexural wave [Fig. 1(a)]. The far-field couplings between the two individual pillars are expressed 90 as  $-i\gamma_0^{(F)}e^{-i(k^{(F)}d-\pi/2)}$ , which contains a  $\pi/2$  initial phase in addition to the propagation phase delay 91  $k^{(F)}d$ . Additionally, considering the always out-of-phase oscillation of the pillars on different sides of waveguide for flexural-wave coupling, i.e.,  $R_1$  and  $R_3$  as well as  $R_1$  and  $R_4$ , an additional phase,  $e^{i\pi}$ , should be introduced when expressing their far-field couplings with radiative decay rate. Overall, the couplings

04 are expressed as 
$$C_{13}^{(F)} = i\gamma_0^{(F)}e^{i\pi}$$
,  $C_{12}^{(F)} = i\gamma_0^{(F)}e^{-i(k^{(F)}d - \pi/2)}$ , and  $C_{14}^{(F)} = i\gamma_0^{(F)}e^{i\pi}e^{-i(k^{(F)}d - \pi/2)}$ . The

05 eigenvalues for the anti-symmetric (denoted by superscript "A") case are

06 
$$\omega_{\pm}^{(A)} = \omega_0' + i2\gamma_0^{(F)} (1 \pm e^{-i(k^{(F)}d - \frac{\pi}{2})})]$$
(3)

Note that compared with the symmetric case (Eq. (2)), Eq. (3) has an additional  $\pi/2$  phase difference. The forming condition of anti-symmetric BICs is given by vanishing  $\text{Im}\left(\omega_{\pm}^{(A)}\right)$  as  $k^{(F)}d = n\pi + \pi/2$ ,  $(n \in \mathbf{Z})$ .

### 10 BICs and quasi-BICs in the pillared Lamb waveguide

11 To test the above analysis, we conduct 2D simulations under plane strain assumption using both the 12 eigenvalue and frequency domain solvers of Solid Mechanics Module, COMSOL Multiphysics (v5.6). Perfectly matched layers are applied to the two ends of the waveguide to mimic outgoing boundary 13 14 conditions (BCs)[63]. The base material is Aluminum with its density, Young's modulus, and Poisson ratio being 2700 kg/m<sup>3</sup>, 76.27 GPa, and 0.32, respectively. As predicted by CMT, the simulated 15 16 eigenfrequencies show there exist two branches of local resonant modes, the anti-symmetric and symmetric branches denoted as  $A_e$  and  $S_e$ ,  $(e \in \mathbb{N})$ , respectively, in which the subscript *e* represents the vibrational 17 18 order of the region between pillars and a prime is used to distinguish if the mode shape is antisymmetric or 19 symmetric along waveguide [Figs. 2(a)-(b)]. These modes display vanishing imaginary part (Q = $\operatorname{Re}(\omega)/(2\operatorname{Im}(\omega) \to \infty)$  for specific values of d, which are recognized as BICs[44]. A slight parameter 20 21 detuning generally results in leaky modes with non-zero yet extremely small radiative loss, which are 22 termed quasi-BICs[13, 64, 65].

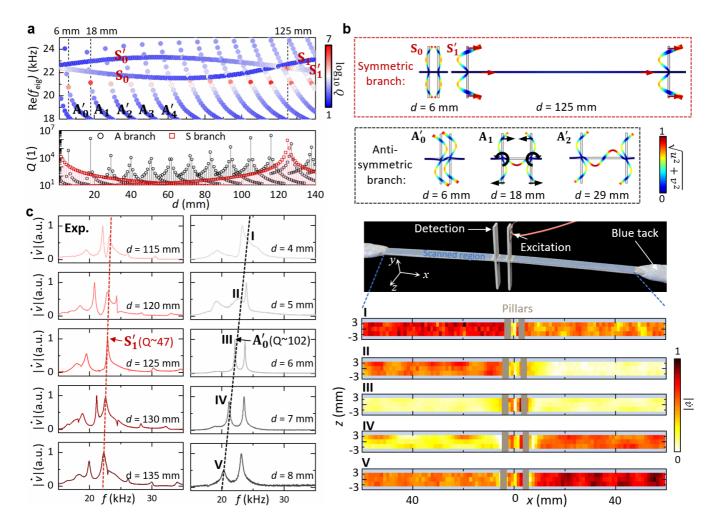


FIG. 2. BICs and quasi-BICs in pillared elastic waveguide. (a) Resonance frequencies (the real part of 24 eigenfrequency,  $\operatorname{Re}(f_{eig})$ ) and Q factors of the anti-symmetric and symmetric branches of eigenmodes as 25 26 a function of d. The color scale represents the amplitude of Q in decibel (dB). (b) Mode shapes of the 27 corresponding BICs and quasi-BICs. u and v are horizontal (x) and vertical (y) displacement components. (c) Measured frequency response and field distributions for the local modes in branch  $A'_0$  and 28 S'\_1. Left panel: frequency response functions (FRFs) of vertical velocity component  $|\dot{v}|$ . The dot lines trace 29 the peaks of  $S'_1$  and  $A'_0$ . Upper right panel: photo of the sample and experimental setup. Lower right panel: 30 31 field distributions of  $|\dot{v}|$  at the peaks I-V marked in the left panel (see animations of fields in [53]). 32 For the symmetric branch, BICs appear when d is an integer multiple of the half wavelength (125)

23

33 mm) [Fig. 2(b)]. These BICs are formed through extensional-wave coupling among the pillars and do not

34 involve any flexural-wave coupling, similar to that in an acoustic two-resonator system[3, 44]. Regarding 35 the anti-symmetric case, multiple local modes can be observed in Fig. 2(a) owing to the much shorter 36 wavelength of flexural waves than extensional waves. Each of them can evolve into a BIC at a particular spacing, e.g.,  $A'_0$  at d = 6 mm,  $A_1$  at d = 18 mm and  $A'_2$  at d = 29 mm [Fig. 2(b)], overall 37 38 consistent with the condition of BICs derived by Eq. (3). The couplings between the pillars and waveguides 39 can strongly alter the resonance frequencies as d varies, which leads to the transition of anti-symmetric 40 local modes from those formed by lower-order pillar mode to those formed by higher-order pillar mode[53]. Apart from the above eigenmode analysis, the multi-branch BICs can be characterized from a scattering 41 42 point of view[53].

43 Based on the simulation results, we 3D-print two groups of Aluminum pillared waveguide samples and 44 perform experimental measurements of their frequency responses using a Doppler laser-vibrometer [53] [upper right panel of Fig. 2(c)] to characterize the BICs by examining the evolution of Q factors with varied 45 d (five samples for the symmetric branch  $S'_1$  with d = 115, 120, 125, 130, 135 mm; five samples for 46 the anti-symmetric branch  $A'_0$  with d = 4, 5, 6, 7, 8 mm). The sample ends are covered with damping 47 48 materials (blue tacks, ldj-01, bostik) to minimize boundary reflections. The excitation source is a piezo 49 patch (PZT-5H) polarized along its thickness direction. All samples are designed to be 5-mm-wide in z 50 direction, which is the same as the size of the piezo patch to ensure the consistency in excitations and avoid 51 the appearance of higher-order guided modes[53].

As expected, the Q factors approach their maxima at critical spacings in both S<sub>1</sub>' and A<sub>0</sub>' branches, i.e. Q = 47 at d = 125 mm and Q = 102 at d = 6 mm, suggesting the vicinities of a symmetric and an anti-symmetric BICs, respectively. The Q factors decrease as d deviates from the critical spacings, as reflected in the broader and lower spectral peaks for  $S'_1$  and  $A'_0$ . The peak even disappears when d = 4 mm. Moreover, the scanned field distributions of the vertical velocity component  $(|\dot{v}|)$  for  $A'_0$  around the spectral peaks [lower right panel of Fig. 2(c)] display trapped flexural wave field within two pairs of pillars when d = 6 mm and become leaky once d deviates from 6 mm, further confirming the existence of anti-symmetric BIC in  $A'_0$ . The experimental results are overall consistent with the simulation results[53].

60 **Sen** 

## Sensitivity analysis to perturbations

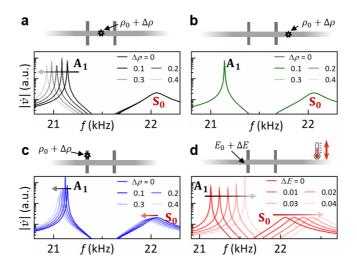
Dynamic-based approaches, which recognize material, structural, or environmental perturbation by examining the changes in mode parameters such as mode shift, splitting, and broadening, have been used in techniques ranging from optical microcavity sensing[16, 66] to non-destructive testing [68-70]. Below, we reveal the unique spectral responses of the multi-branch BICs to different types of perturbations. We focus on the parameter case of d = 18 mm where there are a BIC (21141 Hz) in A<sub>1</sub> and a quasi-BIC (22055 + 82*i* Hz) in S<sub>0</sub>. Four types of perturbation are considered [Fig. 3]. The environmental perturbation refers to the fluctuation of surrounding temperature or hydrostatic pressure.

Since the flexural wave is fully trapped within the in-between region, the BIC in  $A_1$  is rather sensitive to the inner beam perturbation in terms of mode shift [Fig. 3(a)] induced by varied effective mode mass. Such fully-trapped property in turn results in the immunity of this BIC to the perturbation in the outer regions [Fig. 3(b)]. The BIC no longer exists if the perturbation is exerted at pillar due to the detuned resonance and broken symmetry [Fig. 3(c)].

The quasi-BIC in  $S_0$ , however, is almost immune to the perturbation in the entire waveguide [Figs. 3(a)-3(b)], due to the much larger extensional wavelength than perturbation size and the extremely weak in-plane motion interacting with pillars[53]. Besides, we note that the perturbation exerted at pillars also

<sup>76</sup> leads to perceivable mode shifts, though not as obvious as the anti-symmetric BIC [Fig. 3(c)].

The two states react in similar manners to the environmental perturbation as evidenced by the simultaneous mode shifts [Fig. 3(d)]. They are still a BIC and a quasi-BIC since the forming conditions can always be met for global parameter variations.



80

FIG. 3. Variations of the anti-symmetric BIC in  $A_1$  and symmetric quasi-BIC in  $S_0$  branch against different types of perturbation: (a) in-between region, (b) outer region, (c) pillars, and (d) environment. In (a-c), the defect is mimicked by a 1 mm × 1 mm inclusion with density being  $\rho_0 + \Delta \rho$  and  $\Delta \rho / \rho_0 \in$  $\{0, 0.1, 0.2, 0.3, 0.4\}$  at particular locations. In (d), the environmental perturbation is introduced by varying the Young's modulus of the entire structure as  $E_0 + \Delta E$  with  $\Delta E / E_0 \in \{0, 0.01, 0.02, 0.03, 0.04\}$ [53].

86

The ideal "radiation continuum" guaranteed by outgoing BCs, however, are inaccessible in practical sensing application. Instead, we are commonly faced with finite structures. In this case, the BICs degenerate into the corresponding localized modes of a finite structure[53], which can no longer be termed BICs but inherit their properties. To demonstrate this, we replace the above outgoing BCs with fixed-free ends, in which the length of beam is 160 mm. The BIC in  $A_1$ , quasi-BIC in  $S_0$ , and leaky mode in  $S'_0$ , which exist 92 in the infinite pillared waveguide [Fig. 2(a)], now respectively become Modes A, S<sub>I</sub>, and S<sub>II</sub> of the finite
93 beam.

In the simulated eigenfrequencies [Fig. 4(a)], Mode A shows large frequency shift to the in-between defect as a result of strong wave-defect interaction of BIC, suggesting its high sensitivity. As a reference, Mode C, the 14<sup>th</sup> flexural mode of the cantilever with the same dimensions but no pillars, is much less sensitive [Fig. 4(b)]. Modes S<sub>I</sub> and S<sub>II</sub> are immune to the defect yet shift in the same manner as Mode A under the environmental perturbation, as the quasi-BIC in S<sub>0</sub> behaves.

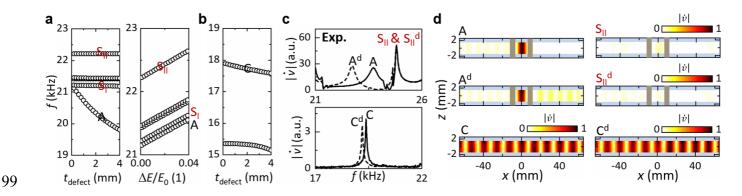


FIG. 4. Sensitivity analysis for local modes originated from multi-branch BICs. (a) Simulated resonance 00 frequencies of the local modes A, S<sub>I</sub> and S<sub>II</sub> as a function of the in-between defect strength (left panel) 01 02 and environmental perturbation (right panel). The strengths of the defect and environmental perturbation are controlled by the thickness,  $t_{defect}$ , of an added block and the Young's modulus,  $E_0 + \Delta E$ , of the entire 03 04 beam, respectively. (b) Simulated resonance frequencies of the bare beam as a function of defect strength. 05 (c) Measured FRFs ( $|\dot{v}|$ ) of the pillared (upper panel) and bare (lower panel) beams. The solid (dashed) lines represent the intact (defective) case. (d) Measured vertical velocity fields of Modes A, A<sup>d</sup>, S<sub>II</sub>, S<sub>II</sub><sup>d</sup>, C, 06 and C<sup>d</sup>. 07

08

09 The diverse sensitivities of the local modes are confirmed experimentally, as evidenced by the

measured 651-Hz-shift of Mode A, unshifted Mode  $S_{II}$  and 89-Hz-shift of Mode C in Fig. 4(c), in which the defect is mimicked by gluing an 1 mm\*1 mm\* 10 mm block on the sample [53]. The measured fields [Fig. 4(f)] further validate the properties of these local modes and their distinct responses to the defect, in stark contrast to Modes C and C<sup>d</sup> that appear as standing waves without any localization [see the comparison with simulation in [53]].

### 15 Discussions

The above unique responses of the local modes degenerated from the elastic multi-branch BICs provide 16 17 rich information about the local and global variations occurred in the waveguide, which may inspire novel 18 schemes for detection or sensing. For example, based on the diverse sensitivities of Mode A and Mode S<sub>II</sub> to the inner beam perturbation in combination with their uniform responses to environmental perturbation, 19 20 the difference in their resonance frequencies can be defined as a new indicator to monitor material or structural change[53]. It enables us to easily eliminate unwanted environmental influences (temperature, 21 22 pre-stress, etc.) from the overall mode shifts, contributing to label-free high-performance sensing scheme 23 to cope with varied working conditions.

## 24 Conclusions

To conclude, we have theoretically and experimentally demonstrated the formation of BICs with different polarizations in a pillared Lamb waveguide. The symmetric configuration and multi-polarized coupling lead to the decoupled symmetric and anti-symmetric branches of local modes, which can evolve into BICs under certain conditions, depending on the monopolar or dipolar oscillation of the pairs of pillar resonators at the same site. These states display striking contrast in response to the in-between perturbation but vary similarly under environmental perturbation, which suggests a novel BIC-based sensing scheme.

32	applications in areas of non-destructive testing and acoustic sensing.				
33	Acknowledgments				
34	S.A. acknowledges Dr. Y.C. from Hong Kong University of Science and Technology for the laser				
35	vibrometer using. B.A. acknowledges support from la Region Grand Est and CARNIT ICEEL. J.Z.				
36	acknowledges support from the Fundamental Research Funds for the Central Universities (Grant No.				
37	22120220237) and the Research Grants Council of Hong Kong SAR (Grant No. AoE/P-502/20). T.L.				
38	acknowledges support from the National Natural Science Foundation of China (Grant No. 12104383).				
39					
40	Refe	rence			
41	1.	Xie, B., et al., Higher-order band topology. Nature Reviews Physics, 2021. 3(7): p. 520-532.			
42	2.	Xue, H., Y. Yang, and B. Zhang, Topological acoustics. Nature Reviews Materials, 2022.			
43	3.	Hsu, C.W., et al., Bound states in the continuum. Nature Reviews Materials, 2016. 1(9): p. 16048.			
44	4.	Xu, W., L. Xie, and Y. Ying, Mechanisms and applications of terahertz metamaterial sensing: a			
45		<i>review</i> . Nanoscale, 2017. <b>9</b> (37): p. 13864-13878.			
46 47	5.	Suh, W., O. Solgaard, and S. Fan, <i>Displacement sensing using evanescent tunneling between guided resonances in photonic crystal slabs.</i> Journal of Applied Physics, 2005. <b>98</b> (3): p. 033102.			
48 49	6.	Yanik, A.A., et al., <i>Seeing protein monolayers with naked eye through plasmonic Fano resonances</i> . Proceedings of the National Academy of Sciences, 2011. <b>108</b> (29): p. 11784-11789.			
50	7.	Fan, X. and I.M. White, Optofluidic microsystems for chemical and biological analysis. Nature			
51		Photonics, 2011. 5(10): p. 591-597.			
52	8.	Romano, S., et al., Tuning the exponential sensitivity of a bound-state-in-continuum optical sensor.			
53		Optics Express, 2019. 27(13): p. 18776-18786.			
54	9.	Chen, Y.Y., et al., Enhanced flexural wave sensing by adaptive gradient-index metamaterials.			
55	10	Scientific Reports, 2016. <b>6</b> (1): p. 35048.			
56 57	10.	Chen, Y., et al., Enhanced acoustic sensing through wave compression and pressure amplification			
57 58	11.	<i>in anisotropic metamaterials</i> . Nature Communications, 2014. <b>5</b> (1): p. 5247. Giorgianni, F., et al., <i>Strong nonlinear terahertz response induced by Dirac surface states in Bi2Se3</i>			
58 59	11.	topological insulator. Nature Communications, 2016. 7(1): p. 11421.			
60	12.	Bulgakov, E.N. and A.F. Sadreev, <i>Robust bound state in the continuum in a nonlinear microcavity</i>			
61		embedded in a photonic crystal waveguide. Optics Letters, 2014. <b>39</b> (17): p. 5212-5215.			
62	13.	Liu, Z., et al., <i>High-Q Quasibound States in the Continuum for Nonlinear Metasurfaces</i> . Physical			
63		Review Letters, 2019. <b>123</b> (25): p. 253901.			

Our work reveals the rich polarization of BICs carried by elastic wave as well as their promising

31

- Huang, S., et al., *Acoustic Purcell effect induced by quasibound state in the continuum*. Fundamental
  Research, 2022.
- 66 15. Vahala, K.J., Optical microcavities. Nature, 2003. 424(6950): p. 839-846.
- 67 16. Jiang, X., et al., *Whispering-Gallery Sensors*. Matter, 2020. **3**(2): p. 371-392.
- T. Zhi, Y., et al., *Single Nanoparticle Detection Using Optical Microcavities*. Advanced Materials,
   2017. 29(12): p. 1604920.
- Altug, H., et al., *Advances and applications of nanophotonic biosensors*. Nature Nanotechnology,
  2022. 17(1): p. 5-16.
- Yesilkoy, F., et al., *Ultrasensitive hyperspectral imaging and biodetection enabled by dielectric metasurfaces.* Nature Photonics, 2019. 13(6): p. 390-396.
- Chen, A., et al., *Observing vortex polarization singularities at optical band degeneracies*. Physical
  Review B, 2019. **99**(18): p. 180101.
- Guo, Y., M. Xiao, and S. Fan, *Topologically Protected Complete Polarization Conversion*. Physical
   Review Letters, 2017. 119(16): p. 167401.
- Doeleman, H.M., et al., *Experimental observation of a polarization vortex at an optical bound state in the continuum*. Nature Photonics, 2018. 12(7): p. 397-401.
- Wu, Y., et al., *On-chip higher-order topological micromechanical metamaterials*. Science Bulletin,
  2021. 66(19): p. 1959-1966.
- Cha, J., K.W. Kim, and C. Daraio, *Experimental realization of on-chip topological nanoelectromechanical metamaterials*. Nature, 2018. 564(7735): p. 229-233.
- Yan, M., et al., *On-chip valley topological materials for elastic wave manipulation*. Nature Materials,
  2018. 17(11): p. 993-998.
- Section 26. Jin, J., et al., *Topologically enabled ultrahigh-Q guided resonances robust to out-of-plane scattering*.
  Nature, 2019. 574(7779): p. 501-504.
- Kim, M., Z. Jacob, and J. Rho, *Recent advances in 2D, 3D and higher-order topological photonics*.
  Light: Science & Applications, 2020. 9(1): p. 130.
- 28. Chen, H., H. Nassar, and G.L. Huang, *A study of topological effects in 1D and 2D mechanical lattices.* Journal of the Mechanics and Physics of Solids, 2018. 117: p. 22-36.
- 92 29. Painter, O., et al., *Two-Dimensional Photonic Band-Gap Defect Mode Laser*. Science, 1999.
  93 284(5421): p. 1819-1821.
- Weimann, S., et al., *Compact Surface Fano States Embedded in the Continuum of Waveguide Arrays.*Physical Review Letters, 2013. 111(24): p. 240403.
- Miglio, L., *Introduction to the theory of disordered systems*. Il Nuovo Cimento D, 1989. 11(9): p. 1375-1376.
- 98 32. Sheng, P., Introduction to Wave Scattering, Localization and Mesoscopic Phenomena. 2006:
  99 Springer Berlin Heidelberg.
- Campbell, D.K., S. Flach, and Y.S. Kivshar, *Localizing Energy Through Nonlinearity and Discreteness*. Physics Today, 2004. 57(1): p. 43-49.
- 34. Lahini, Y., et al., Anderson Localization and Nonlinearity in One-Dimensional Disordered Photonic
   *Lattices.* Physical Review Letters, 2008. 100(1): p. 013906.
- 0435.Sato, M., B.E. Hubbard, and A.J. Sievers, Colloquium: Nonlinear energy localization and its05manipulation in micromechanical oscillator arrays. Reviews of Modern Physics, 2006. 78(1): p.

06 137-157.

- Mironov, M., Propagation of a flexural wave in a plate whose thickness decreases smoothly to zero
   *in a finite interval.* Sov. Phys. Acoust., 1988. 34: p. 318-319.
- O9 37. Pelat, A., et al., *The acoustic black hole: A review of theory and applications*. Journal of Sound and
  Vibration, 2020. **476**: p. 115316.
- Tang, L. and L. Cheng, *Loss of acoustic black hole effect in a structure of finite size*. Applied Physics
   Letters, 2016. **109**(1).
- 13 39. Zhen, B., et al., *Topological Nature of Optical Bound States in the Continuum*. Physical Review
  14 Letters, 2014. 113(25): p. 257401.
- 40. Every, A.G., *Guided elastic waves at a periodic array of thin coplanar cavities in a solid.* Physical
  Review B, 2008. **78**(17): p. 174104.
- Marinica, D.C., A.G. Borisov, and S.V. Shabanov, *Bound States in the Continuum in Photonics*.
  Physical Review Letters, 2008. 100(18): p. 183902.
- Huang, S., et al., *Extreme Sound Confinement From Quasibound States in the Continuum*. Physical
  Review Applied, 2020. 14(2): p. 021001.
- 43. Huang, L., et al., *Sound trapping in an open resonator*. Nature Communications, 2021. 12(1): p.
  4819.
- 44. Huang, L., et al., *Topological Supercavity Resonances in the Finite System*. Advanced Science, 2022.
  9(20): p. 2200257.
- 45. *Introduction*, in *Ultrasonic Guided Waves in Solid Media*, J.L. Rose, Editor. 2014, Cambridge
   26 University Press: Cambridge. p. 1-15.
- 46. Graff, K.F., *Wave motion in elastic solids [by] Karl F. Graff.* 1975, [Columbus]: Ohio State
  University Press.
- 47. Cao, L., et al., *Perfect absorption of flexural waves induced by bound state in the continuum*.
  30 Extreme Mechanics Letters, 2021. 47: p. 101364.
- 48. Cao, L., et al., *Elastic bound state in the continuum with perfect mode conversion*. Journal of the
  Mechanics and Physics of Solids, 2021. **154**: p. 104502.
- 49. Freedman, A., *On resonance widths of leaky Lamb modes*. The Journal of the Acoustical Society of
  America, 1995. 97(3): p. 1980-1982.
- Glushkov, E., N. Glushkova, and C. Zhang, Surface and pseudo-surface acoustic waves
   *piezoelectrically excited in diamond-based structures.* Journal of Applied Physics, 2012. 112(6).
- Maznev, A.A. and A.G. Every, *Bound acoustic modes in the radiation continuum in isotropic layered systems without periodic structures.* Physical Review B, 2018. 97(1): p. 014108.
- 39 52. Deriy, I., et al., *Bound States in the Continuum in Compact Acoustic Resonators*. Physical Review
  40 Letters, 2022. 128(8): p. 084301.
- See Supplemental Material at , which incldues Refs. [3], [42], [44], [48], [54-63], [68-70] for
  Characterization of BICs from scattering view of point, comparison between CMT and simulations,
  fumula for calibration-free detection, analysis of the Q factors of BICs, more practical
  implementation of the BICs-assisted probe, animations of fields, comparison between simulation
  and experimental resutls.
- 46 54. Kodigala, A., et al., *Lasing action from photonic bound states in continuum*. Nature, 2017.
  47 541(7636): p. 196-199.

- 48 55. Chintada, S., et al., *Powder Metallurgy versus Casting: Damping Behavior of Pure Aluminum.*49 Journal of Materials Engineering and Performance, 2022. **31**(11): p. 9122-9128.
- 50 56. Tan, W., et al., *Manipulating electromagnetic responses of metal wires at the deep subwavelength* 51 scale via both near- and far-field couplings. Applied Physics Letters, 2014. 104(9).
- 52 57. Achenbach, J.D., CHAPTER 6 WITHDRAWN: HARMONIC WAVES IN WAVEGUIDES, in Wave
   53 Propagation in Elastic Solids, J.D. Achenbach, Editor. 1975, Elsevier: Amsterdam. p. 202-261.
- 54 58. Plotnik, Y., et al., *Experimental Observation of Optical Bound States in the Continuum*. Physical
  55 Review Letters, 2011. 107(18): p. 183901.
- 56 59. Fan, H., et al., *Elastic Higher-Order Topological Insulator with Topologically Protected Corner* 57 States. Physical Review Letters, 2019. 122(20): p. 204301.
- 58 60. Cao, L., et al., Observation of phononic skyrmions based on hybrid spin of elastic waves. Science
  59 Advances, 2023. 9(7): p. eadf3652.
- 60 61. Liu, Y., et al., *Willis Metamaterial on a Structured Beam*. Physical Review X, 2019. **9**(1): p. 011040.
- 61 62. Zhu, J., et al., *Elastic Waves in Curved Space: Mimicking a Wormhole*. Physical Review Letters,
  62 2018. 121(23): p. 234301.
- 63 63. Cao, L., et al., *Pillared elastic metasurface with constructive interference for flexural wave* 64 *manipulation.* Mechanical Systems and Signal Processing, 2021. 146: p. 107035.
- 65 64. Krasnok, A., et al., *Anomalies in light scattering*. Advances in Optics and Photonics, 2019. 11(4): p.
  66 892-951.
- 67 65. Joseph, S., et al., Bound states in the continuum in resonant nanostructures: an overview of
  68 engineered materials for tailored applications. Nanophotonics, 2021. 10(17): p. 4175-4207.
- 69 66. Koshelev, K., et al., *Bound states in the continuum in photonics*. arXiv preprint arXiv:2207.01441,
  70 2022.
- 71 67. Zhu, J., et al., On-chip single nanoparticle detection and sizing by mode splitting in an ultrahigh-Q
   72 microresonator. Nature Photonics, 2010. 4(1): p. 46-49.
- Rosa, M.I.N., M. Mazzotti, and M. Ruzzene, *Exceptional points and enhanced sensitivity in PT- symmetric continuous elastic media*. Journal of the Mechanics and Physics of Solids, 2021. 149: p. 104325.
- Carden, E.P. and P. Fanning, *Vibration Based Condition Monitoring: A Review*. Structural Health
   Monitoring, 2004. 3(4): p. 355-377.
- 78 70. Lee, Y.-S. and M.-J. Chung, *A study on crack detection using eigenfrequency test data*. Computers
  79 & Structures, 2000. 77(3): p. 327-342.
- 80