

Use of turmeric as a health ingredient in the treatment of chronic inflammatory diseases

Morgan Le Rouzic, François Krier, Fabrice Coloma, Vincent Phalip, François

Coutte, Rozenn Ravallec

▶ To cite this version:

Morgan Le Rouzic, François Krier, Fabrice Coloma, Vincent Phalip, François Coutte, et al.. Use of turmeric as a health ingredient in the treatment of chronic inflammatory diseases. One Health International Days, Jun 2022, Villeneuve d'Ascq, France. hal-04549668

HAL Id: hal-04549668 https://hal.science/hal-04549668

Submitted on 18 Apr 2024

HAL is a multi-disciplinary open access archive for the deposit and dissemination of scientific research documents, whether they are published or not. The documents may come from teaching and research institutions in France or abroad, or from public or private research centers.

L'archive ouverte pluridisciplinaire **HAL**, est destinée au dépôt et à la diffusion de documents scientifiques de niveau recherche, publiés ou non, émanant des établissements d'enseignement et de recherche français ou étrangers, des laboratoires publics ou privés.

Use of turmeric as a health ingredient in the treatment of chronic inflammatory diseases Université de Lille ARIOTECH Morgan Le Rouzic^{1,2}, François Krier¹, Fabrice Coloma², Vincent Phalip¹, BioEcoAgro François Coutte¹ and Rozenn Ravallec¹

1 Université de Lille, UMRt BioEcoAgro 1158-INRAE, Institut Charles Viollette, France

2 Eurabiotech, France

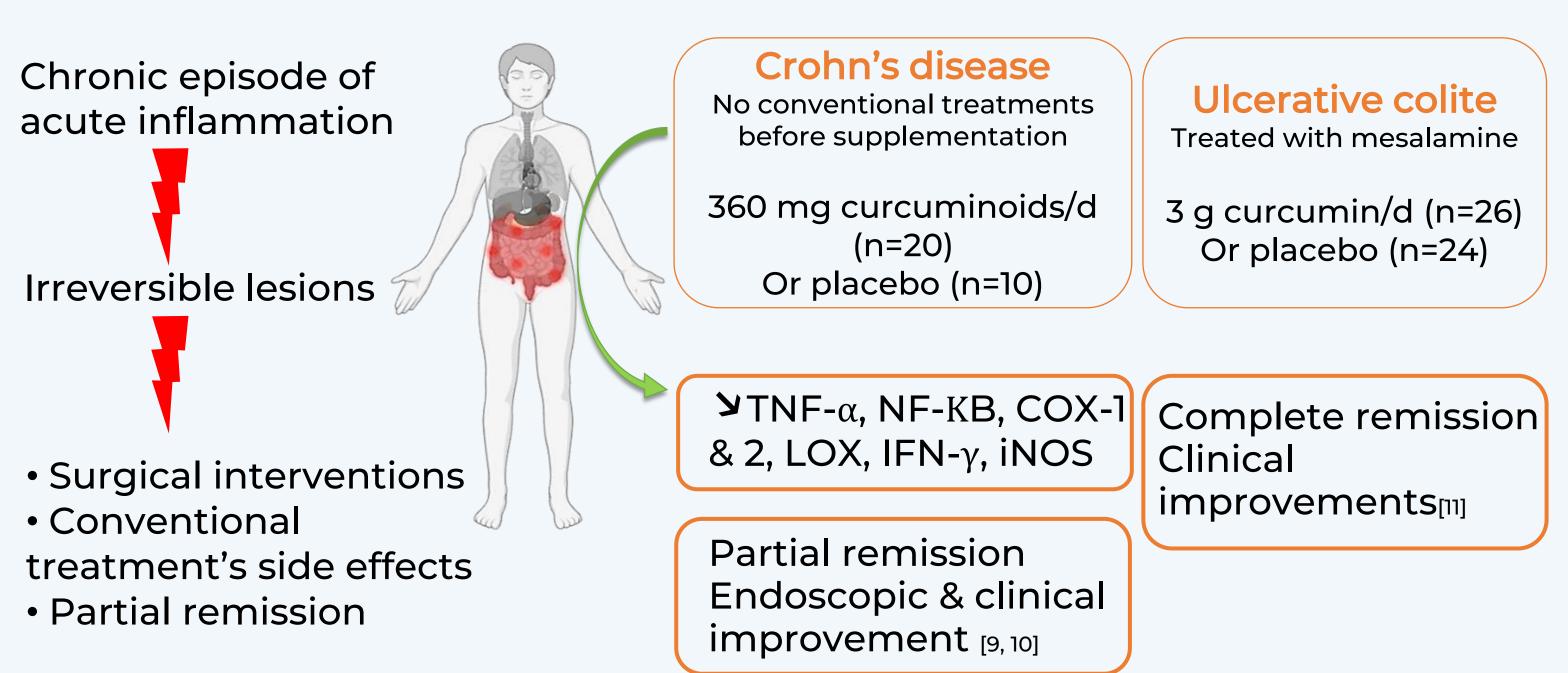
Introduction

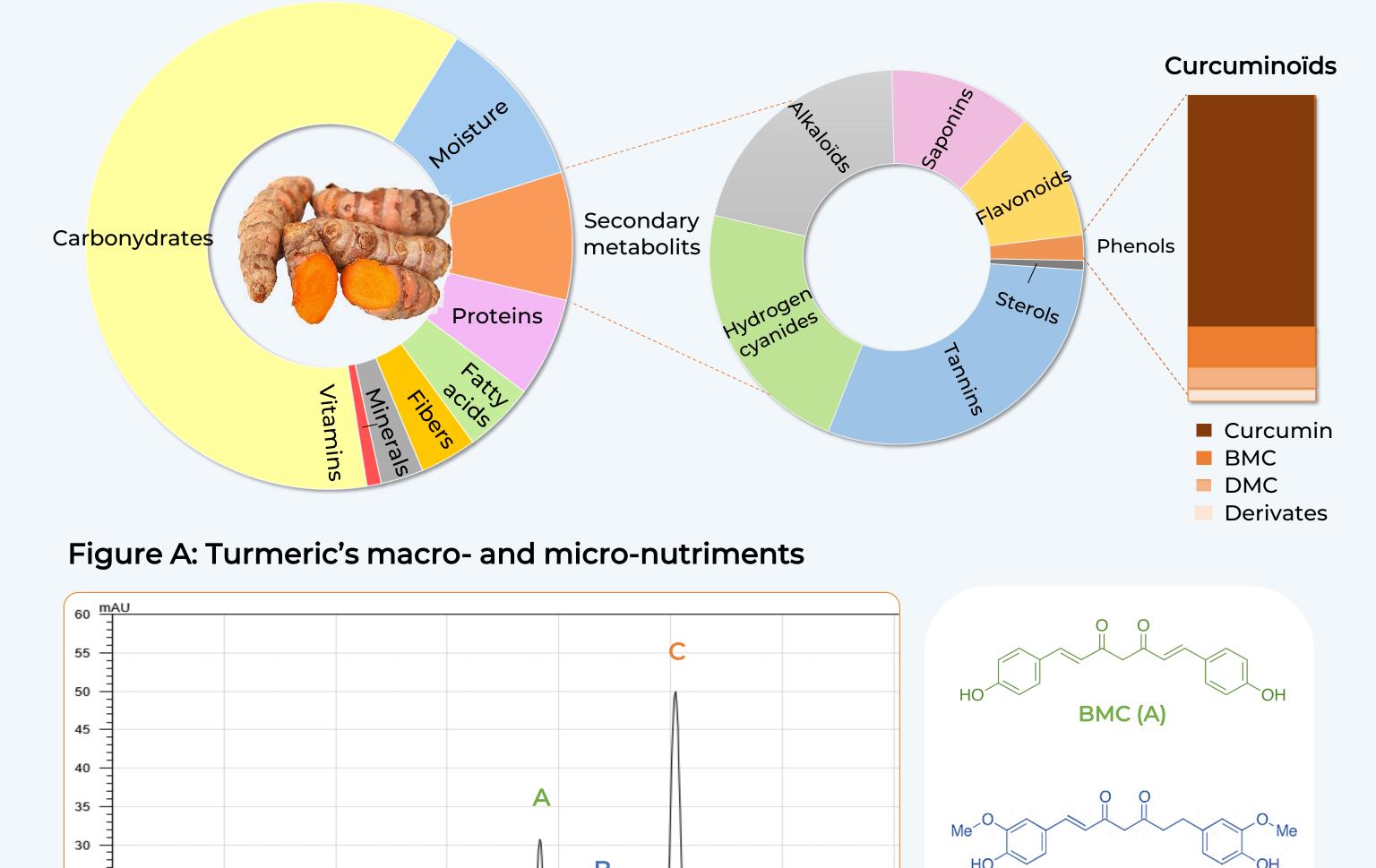
Turmeric is used as a spice and additive worldwide but its use in pharmaceuticals and nutraceuticals is growing. Thus, its interest in the scientific community is illustrated by the fact that turmeric is now cultivated and used as a health ingredient in herbal medicine on several continents according to ESCOP and EMA. In addition, clinical trials have shown that turmeric has a long-term therapeutic potential for chronic inflammatory diseases (CID), in addition to its beneficial adjuvant effect. The curcuminoids naturally present in large quantities in turmeric rhizome have several health effects in human and livestock, as illustrated in this work.

Traditionnal use and composition

Used in Ayurvedic medicine in India for 6000 years according to the FAO, turmeric is a plant whose traditional use is widespread in Asia [1]. Turmeric is part of the Zingiberaceae family, there are currently about 94 different species in the world [2]. Depending on the variety, the macronutrient composition of turmeric rhizome is characterized in Figure A Turmeric is particularly rich in polyphenols. [3, 4]. Chromatographic analysis of turmeric powder (Figure B) highlights the major curcuminoids: prevalence of the three curcumin, bisdemethoxycurcumin (BMC) and demethoxycurcumin (DMC).

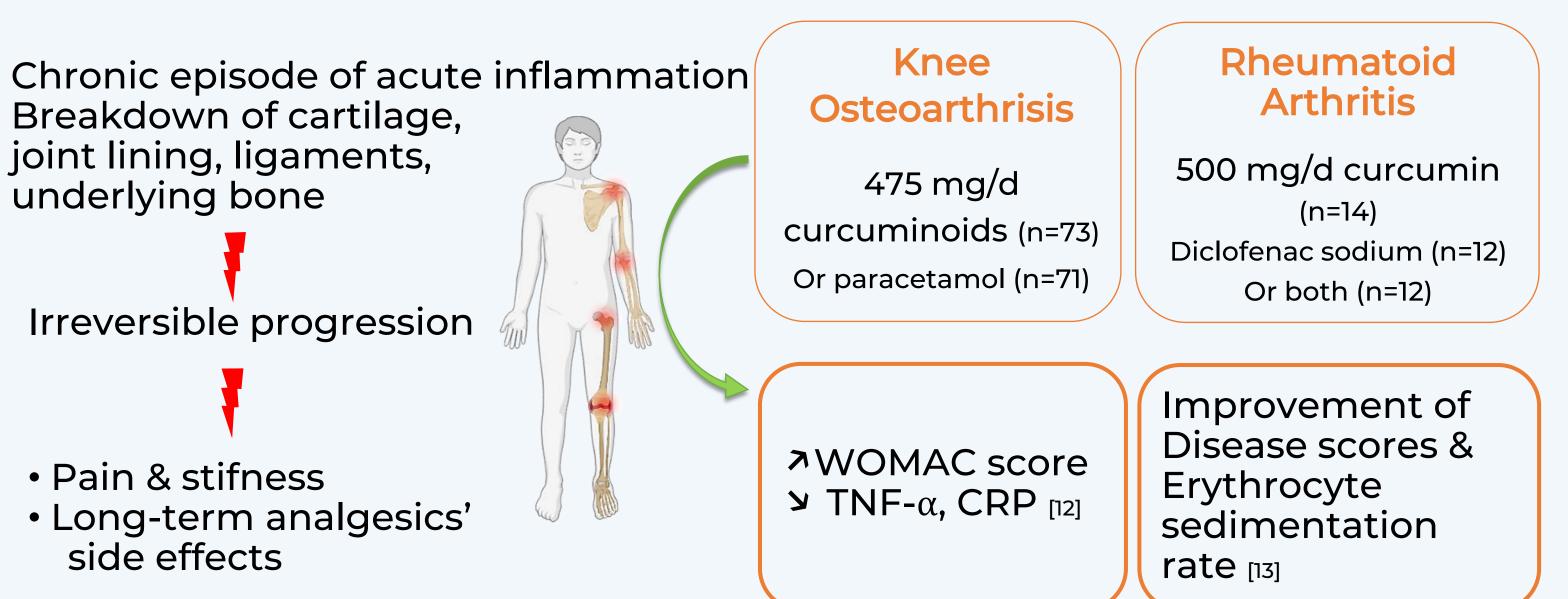
Turmeric in Inflammatory Bowel Diseases





This highlights the therapeutic effects of turmeric, not only on the symptoms, but also on the remission of IBD patients.

Turmeric in rheumatism arthrisis



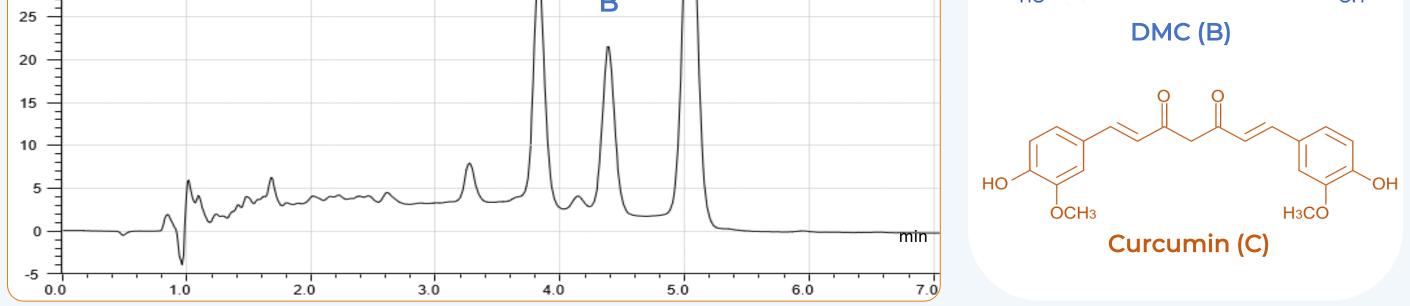
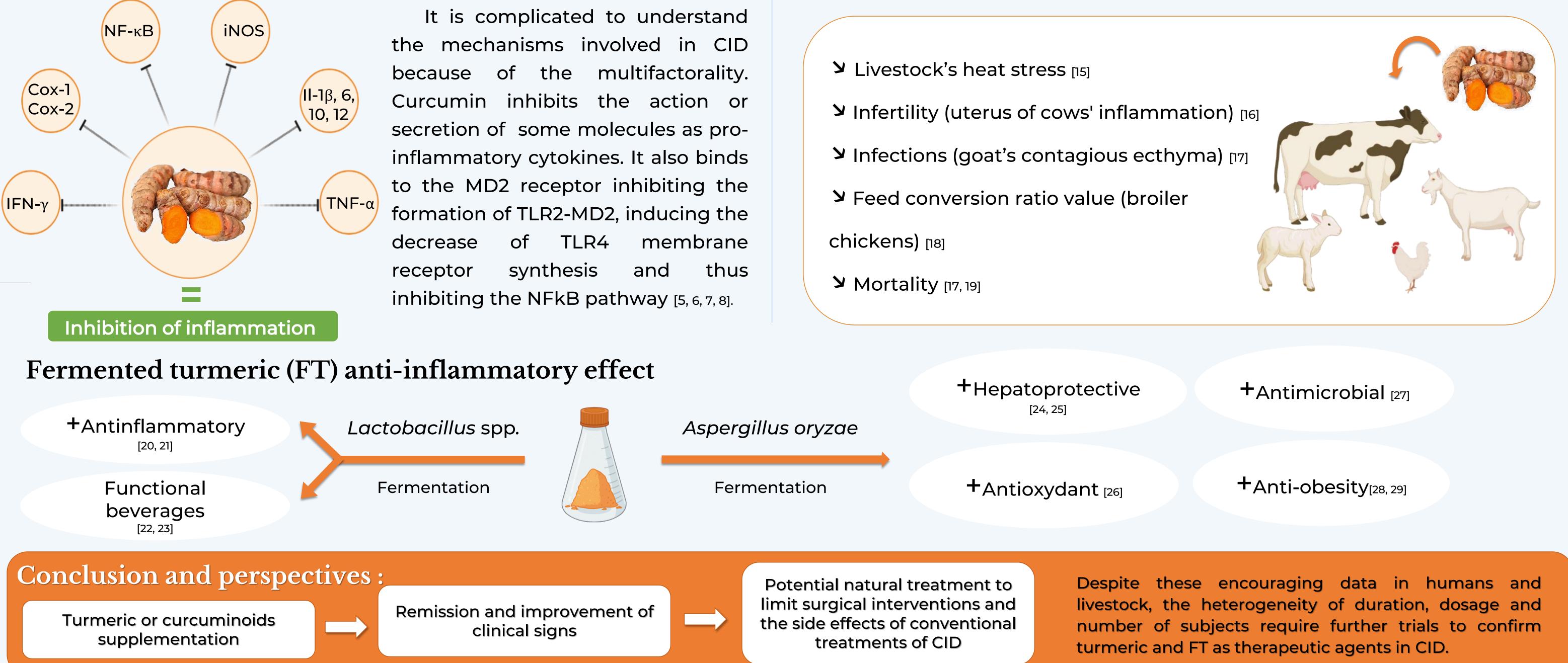


Figure B: Three majors curcuminoids from turmeric powder analysed by HPLC

The 3 major curcuminoids in turmeric powder (1 g/l, MeOH) are identified by HPLC (PFP column, UV detector, 420 nm) : BMC (A), DMC (B) and curcumin (C), retention time respectively = 3.7 min, 4.3 min and 5 min.

Anti-inflammatory effect of turmeric and curcumin



Turmeric in psoriasis

Keratinocyte cycling Chronic psoriatic plaques

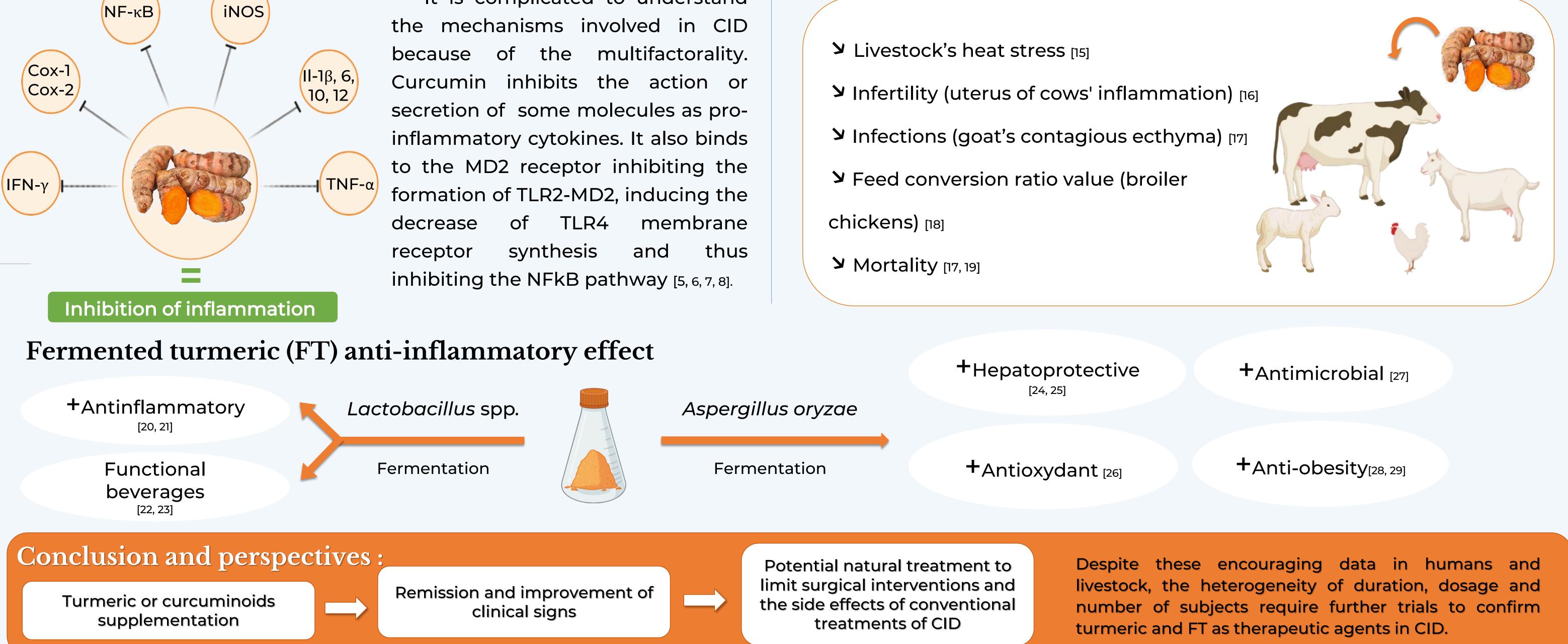
Dermal atrophy

Turmeric in livestock

Active psoriasis

Alcoholic gel (1% curcumin) (n=10) Subjects with untreated psoriasis (n=10)

- Phosphorylase kinase activity
- Keratinocyte transferrin
- receptor expression
- Parakeratosis' severity
- Epidermal CD8+ T cells' density [14]



References: 1: FAO; 2: Theplantliste.org; 3 Ikpeama et al., 2014; 4: Zhang & Kitts 2021; 5: Xu et al., 2021; 9: Osikov et al., 2020; 10: Sugimoto et al., 2020; 11: Lang et al., 2015; 12: Singhal et al., 2021; 9: Osikov et al., 2020; 10: Sugimoto et al., 2020; 11: Lang et al., 2015; 12: Singhal et al., 2021; 8: Laurindo et al., 2021; 9: Osikov et al., 2020; 10: Sugimoto et al., 2020; 11: Lang et al., 2015; 12: Singhal et al., 2021; 8: Laurindo et al., 2021; 9: Osikov et al., 2020; 10: Sugimoto et al., 2020; 11: Lang et al., 2015; 12: Singhal et al., 2021; 9: Osikov et al., 2020; 10: Sugimoto et al., 2020; 11: Lang et al., 2015; 12: Singhal et al., 2021; 9: Osikov et al., 2020; 10: Sugimoto et al., 2020; 10: Sugimoto et al., 2020; 11: Lang et al., 2015; 12: Singhal et al., 2021; 9: Osikov et al., 2020; 10: Sugimoto et al., 2020; 10: Sugimoto et al., 2020; 10: Sugimoto et al., 2015; 12: Singhal et al., 2021; 9: Osikov et al., 2020; 10: Sugimoto et al., 2020; 10: Sugimoto et al., 2020; 10: Sugimoto et al., 2020; 11: Lang et al., 2015; 12: Singhal et al., 2021; 9: Osikov et al., 2020; 10: Sugimoto et al., 2020; 10: Sugimoto et al., 2020; 10: Sugimoto et al., 2020; 11: Lang et al., 2015; 12: Singhal et al., 2021; 9: Osikov et al., 2020; 10: Sugimoto et al., 2020; 12: Sugimoto et al., 2021; 9: Sugimoto et al., 2020; 10: Sugimoto et al., 2020; 12: Sugimoto et al., 2021; 9: Sugimoto et al., 2020; 9: Sugimoto et al., 2021; 9: Sugi 13 : Chandran et al., 2012 ; 14 : Heng et al., 2000 ; 15 : Most and Yates, 2021; 16 : Mahour et al., 2019 ; 20 : Kim et al., 2011 ; 21 : Yong et al., 2019 ; 22 : Singhal et al., 2016 ; 23 : Pianpumepong et al., 2010 ; 24 : Kim et al., 2010 ; 24 : Kim et al., 2011 ; 21 : Yong et al., 2010 ; 22 : Singhal et al., 2010 ; 23 : Pianpumepong et al., 2010 ; 24 : Kim et al., 2010 ; 20 : Kim et al., 2010 ; 24 : Kim et al 2014; 25 : Sung et al., 2016 ; 26 : Sulasiyah et al., 2018 ; 27 : Ra et al., 2016 ; 28 : Ho et al., 2012 ; 29 : Kang et al., 2015