Probing AM detection in noise with reverse correlation

Léo Varnet¹ & Christian Lorenzi¹


¹École Normale Supérieure de Paris, PSL University, France

ARO Midwinter Meeting, 23/02/2021

<□ ▶ < □ ▶ < ∃ ▶ < ∃ ▶ < ∃ ▶ ○ ○ 1/10

Auditory revcorr studies (full diagram on https://dbao.leo-varnet.fr/) supralinguistics ruetworthinger [Ponsot et al., 2018a, 2018b] 0.1 sentence recognition Bandwidths Bw 1 [Venezia et al., 2016, 2019] -0.1 ominanc -0.9 cvc/kHz Segment (~ 88 ms Enqueory Mr 5 10 15 20 25 10 phoneme categorization 2825 1355 [Varnet et al., 2013, 2015] modulation perception 0 0.05 0.1 0.15 0.2 0.25 0.3 [Ponsot et al., 2020; Joosten & Neri, 2012] pure-tone detection & loudness perception

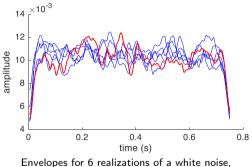
[Ahumada & Lovell, 1971; Shub & Richards, 2009; Ponsot et al. 2013]



Auditory revcorr studies (full diagram on https://dbao.leo-varnet.fr/) supralinguistics Truetworthinger 02 [Ponsot et al., 2018a, 2018b] 0.1 sentence recognition Bandwidths Bw 1 [Venezia et al., 2016, 2019] -0.1 ominanc -0.9 cvc/kHz Segment (~ 88 ms Enqueory Mr 5 10 15 20 25 10 phoneme categorization 2825 1355 [Varnet et al., 2013, 2015] modulation perception 0 0.05 0.1 0.15 0.2 0.25 0.3 **VOU ARE** [Ponsot et al., 2020; 3 -10 HERE Joosten & Neri. 2012] pure-tone detection & loudness perception [Ahumada & Lovell, 1971; Shub & Richards, 2009; Ponsot et al. 2013] тіме

Introduction Materials & methods Results Model Conclusions Intrinsic fluctuations and revcorr

- Part of the deleterious effect of a steady noise on AM perception is due to the confusion of useful modulations in the signal with intrinsic envelope fluctuations arising from the filtering of noise into cochlear critical bands [Dau et al., 1997, 1999]
- Revcorr techniques are particularly suitable for exploring the effect of noise on perception [Ahumada & Lovell, 1971; Varnet et al., 2013]



band-filtered in the 660 - 1470 Hz band

Using the revcorr method to **probe internal representations of AM** by relating random envelope fluctuations of masking noise with the response of listeners on a trial-by-trial basis

Introduction Materials & methods Results Model Conclusions Materials & methods

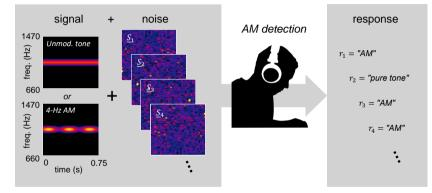
Signals:

Unmod. tone vs. 4-Hz AM Duration = 0.75 s Carrier freq. = 1 kHz Fixed AM phase

Task: yes/no task in white noise (-10 dB SNR)

Modulation depth (m) adapted from trial to trial to target 75% correct responses

 $\begin{array}{l} \mbox{Participants: 6 naive NH} \\ \mbox{listeners} + 1 \mbox{ participant with} \\ \mbox{only one NH ear} \end{array}$



Introduction Materials & methods Results Model Conclusions Materials & methods

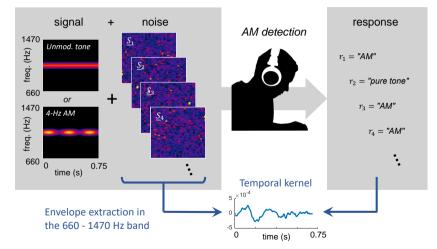
Signals:

Unmod. tone vs. 4-Hz AM Duration = 0.75 s Carrier freq. = 1 kHz Fixed AM phase

Task: yes/no task in white noise (-10 dB SNR)

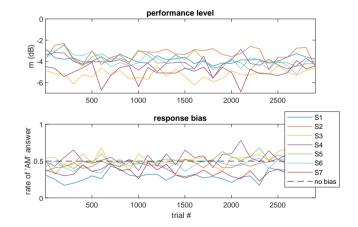
Modulation depth (m) adapted from trial to trial to target 75% correct responses

 $\begin{array}{l} \mbox{Participants: 6 naive NH} \\ \mbox{listeners} + 1 \mbox{ participant with} \\ \mbox{only one NH ear} \end{array}$



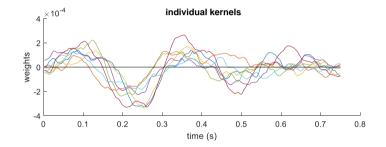
Performance over the course of the experiment

- 3.000 trials per participant (≈ 3h including breaks)
- Stable behavior in terms of performance and bias
- High performance level (mean m \approx -4 dB, at -10 dB SNR)
- Most participants are unbiased!



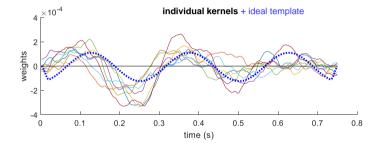
Temporal kernel (= pattern of intrinsic fluctuations of the noise consistently associated with an 'AM' response)

- Similar pattern for all 7 participants
- Strong 4-Hz component



Temporal kernel (= pattern of intrinsic fluctuations of the noise consistently associated with an 'AM' response)

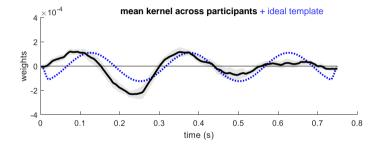
- Similar pattern for all 7 participants
- Strong 4-Hz component, very close to the AM target



 \Rightarrow When the noise intrinsic envelope shows a strong 4-Hz component, it is more likely to be confused with the AM target to be detected

Temporal kernel (= pattern of intrinsic fluctuations of the noise consistently associated with an 'AM' response)

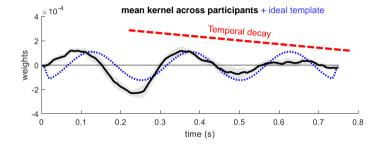
- Similar pattern for all 7 participants
- Strong 4-Hz component, very close to the AM target



 \Rightarrow When the noise intrinsic envelope shows a strong 4-Hz component, it is more likely to be confused with the AM target to be detected

Temporal kernel (= pattern of intrinsic fluctuations of the noise consistently associated with an 'AM' response)

- Similar pattern for all 7 participants
- Strong 4-Hz component, very close to the AM target

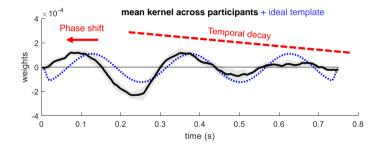


 \Rightarrow When the noise intrinsic envelope shows a strong 4-Hz component, it is more likely to be confused with the AM target to be detected

Differences with the ideal template inform us about the underlying auditory processes

Temporal kernel (= pattern of intrinsic fluctuations of the noise consistently associated with an 'AM' response)

- Similar pattern for all 7 participants
- Strong 4-Hz component, very close to the AM target

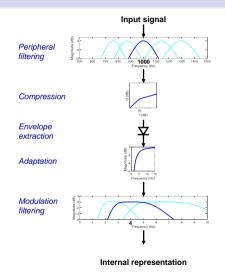


 \Rightarrow When the noise intrinsic envelope shows a strong 4-Hz component, it is more likely to be confused with the AM target to be detected

Differences with the ideal template inform us about the underlying auditory processes

Introduction Materials & methods Results Model Conclusions Modulation Filterbank Model

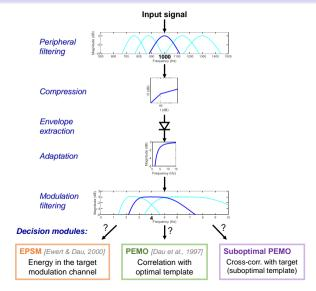
The **Modulation Filterbank** model: a simple, widely-accepted front-end model of the auditory system. *[e.g., Dau et al., 1997; Ewert & Dau, 2000; King et al., 2019]*



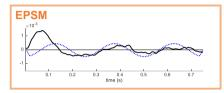
Introduction Materials & methods Results Model Conclusions Modulation Filterbank Model

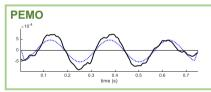
The **Modulation Filterbank** model: a simple, widely-accepted front-end model of the auditory system. *[e.g., Dau et al., 1997; Ewert & Dau, 2000; King et al., 2019]*

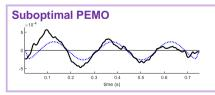
However, no general agreement on how the auditory system converts this internal representation into a decision statistics.



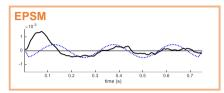
Simulated kernels

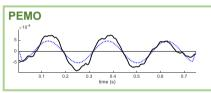


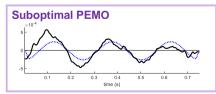


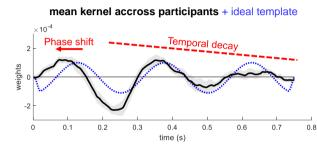


Simulated kernels



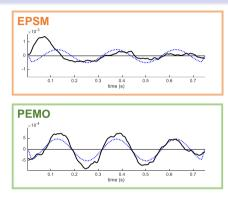


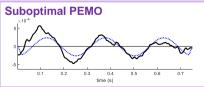


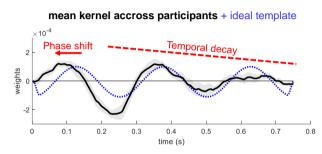


´ 8/10

Simulated kernels

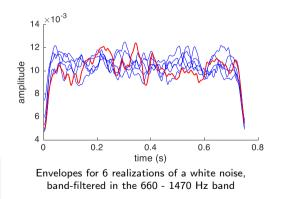






Only **suboptimal PEMO** can reproduce the characteristics of the human kernel, suggesting that the auditory system uses a suboptimal templatematching strategy for this task

- Direct illustration of the **effect of intrinsic fluctuations on perception**: some realizations of the noise have a greater influence than others depending on their exact temporal intrinsic fluctuations
- The auditory revcorr technique can be used to probe internal representations and decision strategies in real and simulated listeners
- Listeners are able to encode a 4-Hz AM target with its phase, but they use a **suboptimal detection strategy**







Thank you for your attention!