

How does saliva affect bread oral processing?

Avila-Sierra Alejandro, Decerle Nicolas, Ramaioli Marco, Marie-Agnès Peyron

▶ To cite this version:

Avila-Sierra Alejandro, Decerle Nicolas, Ramaioli Marco, Marie-Agnès Peyron. How does saliva affect bread oral processing?. 37th EFFoST International Conference 2023, Nov 2023, Valencia, Spain. hal-04521294

HAL Id: hal-04521294 https://hal.science/hal-04521294v1

Submitted on 26 Mar 2024

HAL is a multi-disciplinary open access archive for the deposit and dissemination of scientific research documents, whether they are published or not. The documents may come from teaching and research institutions in France or abroad, or from public or private research centers.

L'archive ouverte pluridisciplinaire **HAL**, est destinée au dépôt et à la diffusion de documents scientifiques de niveau recherche, publiés ou non, émanant des établissements d'enseignement et de recherche français ou étrangers, des laboratoires publics ou privés.













How does saliva affect bread oral processing? From artificially-simulated dry mouth to hipersalivation

Avila-Sierra, A.*1; Decerle, N.2,3; Ramaioli, M.1; Peyron, M.A.4

1 Université Paris-Saclay, INRAE, AgroParisTech, UMR SayFood, Palaiseau, France 2 Université Clermont Auvergne, Centre de Recherche en Odontologie Clinique (CROC) EA 4847, UFR Odontologie, Clermont-Ferrand, France 3 CHU Clermont-Ferrand, Service d'Odontologie, Clermont-Ferrand, France. 4 Université Clermont Auvergne, INRAE, Unité de Nutrition Humaine, UMR 1019, Clermont-Ferrand, France

Introduction

Developing novel foods tailored for specific groups requires further understanding of the intricacies involved in food oral processing, particularly the crucial role played by saliva. Saliva facilitates food oral processing, bolus formation, swallowing, and sensory perception, in addition to contributing to oral health and phonation. Ageing, health affections and polymedication are among many causes of altering salivary

2.6 gr

production, modifying the food impregnation ratio, and in turn altering the bolus characteristics, swallowing, and quite possibly digestion.

In this in vitro work, using the AM2 masticator, we investigated the effect of salivary fluid characteristics, i.e., composition, quantity (from absence to excess), temperature, and enzymatic action on the physical characteristics of boluses of Traditional French baguette.

Materials & Methods

Variables controlled:

- Salivary fluid temperature (20 and 37°C)
- Salivary fluid quantity (0, 2, and 4 mL).
- Type of the oral lubricant (Water, BSF*, and AS**)
- Human salivary α -amylase (with and without deactivation)

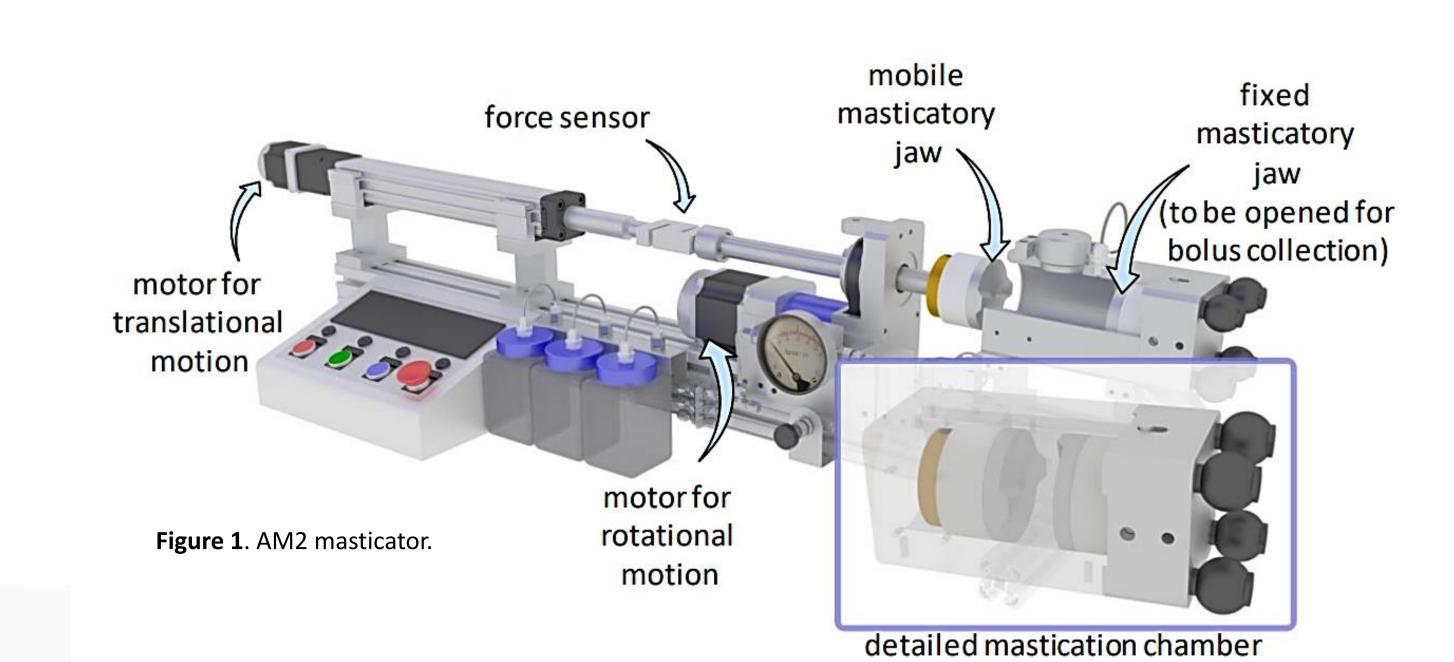
Variables measured:

- Particle size distribution (PSD)
- **Bolus mass**
- Salivary fluid content

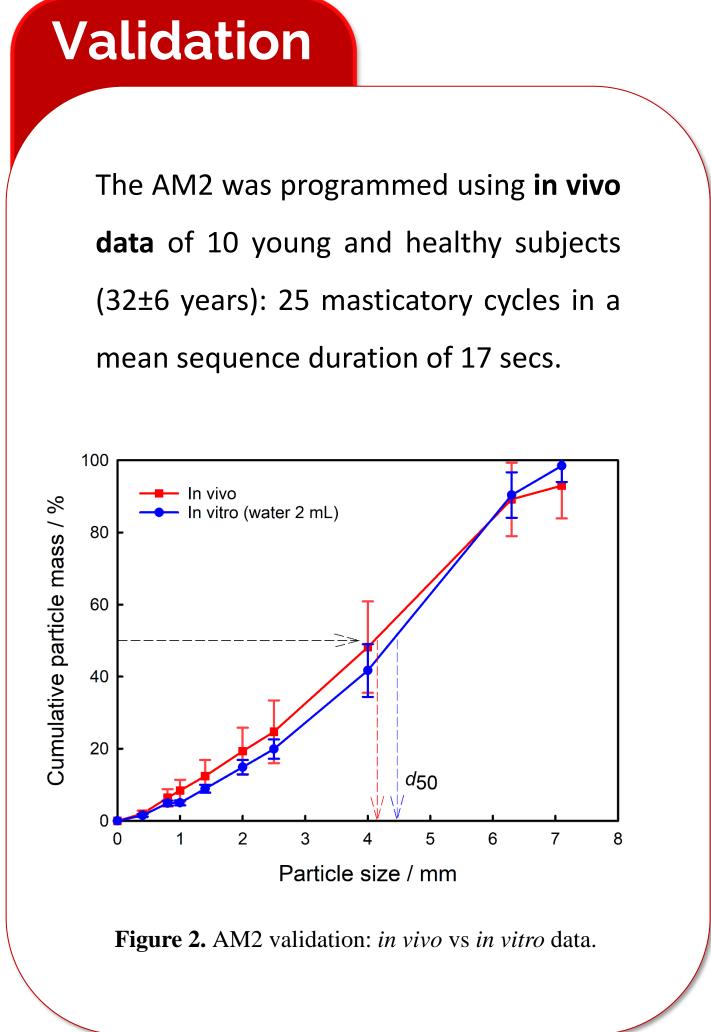
Results

* Basic Salivary Fluid containing minerals and mucin, and showing similar shear viscosity to human saliva [2].

** Artificial Saliva: BSF containing 92 U/mL α -amylase from human saliva [2,3].



AM2 Validation & Results



Water BSF —o— Water Particle size / mm

Figure 3. Salivary fluids type.

Water

In vivo

BSF

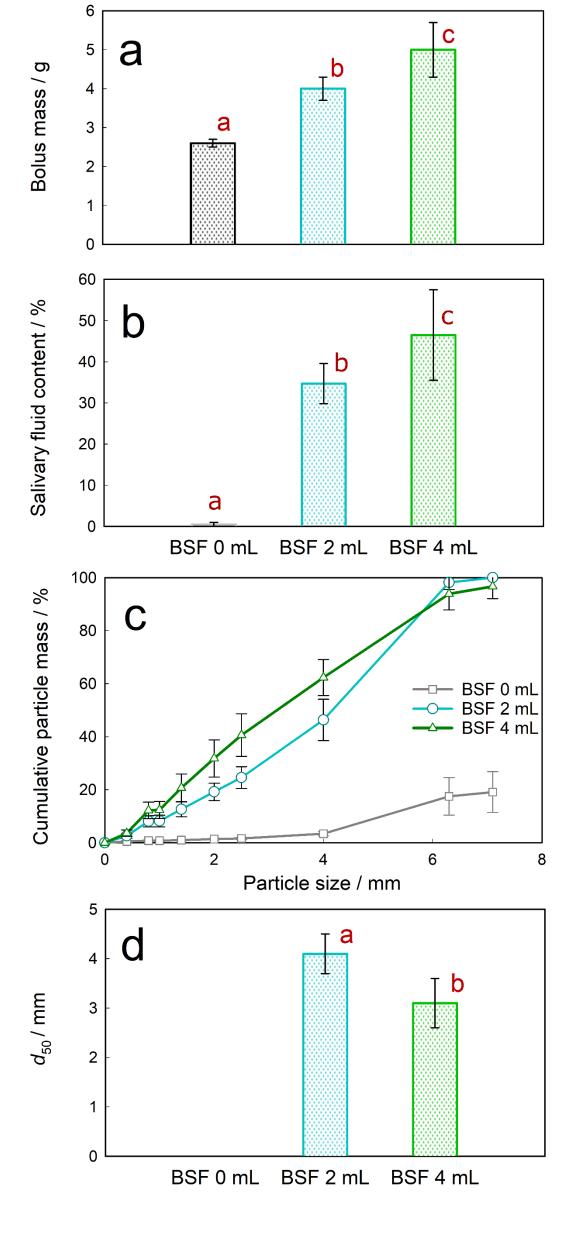


Figure 4. Salivary fluid quantify.

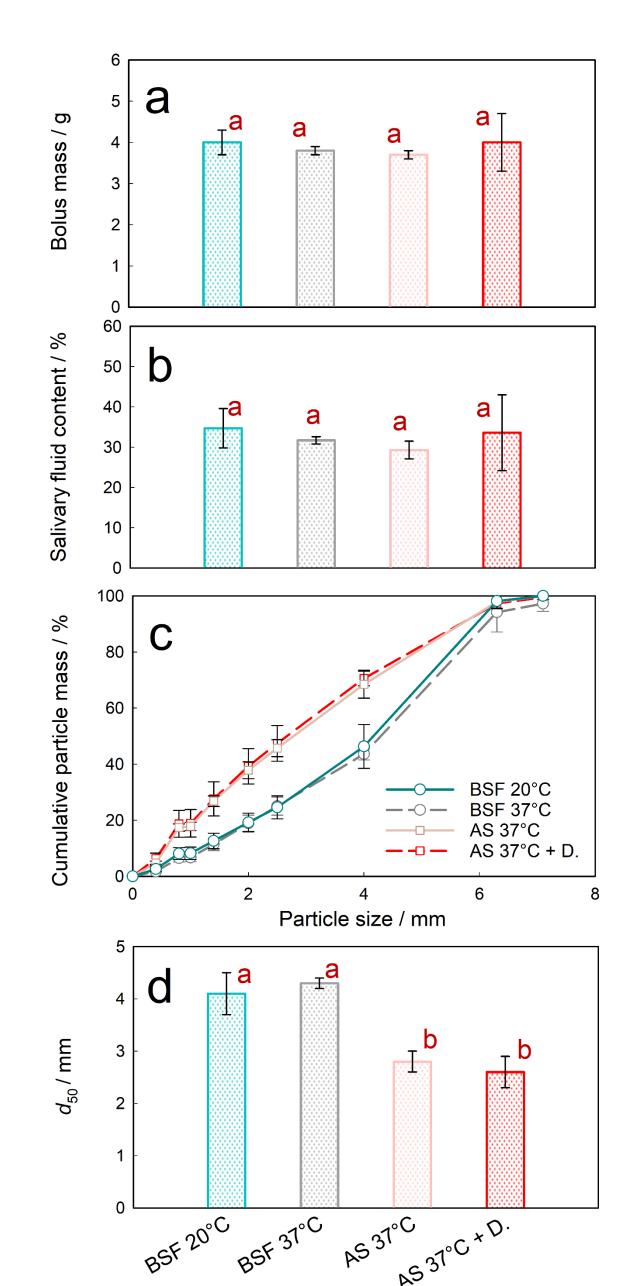


Figure 5. Salivary fluid temperature and enzymatic action.

KEY RESULTS:

- Saliva temperature did not affect *PSD*, bolus mass or fluid content.
- Human salivary α -amylase favoured particle size reduction.
- The absence of saliva led to deficient oral processing (~80% of particles >7.1 mm).
- An excess of saliva led to boluses constituted by smaller particles (d_{50} 3.1 mm) and a higher fluid content (>10% increase).

Final remark

Beyond the correlation between bolus hydration and food properties such as hardness and moisture content, our findings indicate that the saliva quantity in mouth and its enzymatic activity significantly affect both the particle size distribution and fluid content of bread boluses, ultimately determining the physical properties of the bolus. Moreover, this research stresses the crucial role that food moisture could have in developing novel food textures tailored to individuals with compromised oral functionality (e.g., mastication, saliva production) while ensuring the formation of a cohesive food bolus that can be safely swallowed.

