

# Plasma Ignition via High-Power Virtual Perfect Absorption

Théo Delage, Jérôme Sokoloff, Olivier Pascal, Valentin Mazières, Alex Krasnok, Thierry Callegari

## ▶ To cite this version:

Théo Delage, Jérôme Sokoloff, Olivier Pascal, Valentin Mazières, Alex Krasnok, et al.. Plasma Ignition via High-Power Virtual Perfect Absorption. ACS photonics, 2023, 10 (10), pp.3781-3788. hal-04512432v2

## HAL Id: hal-04512432 https://hal.science/hal-04512432v2

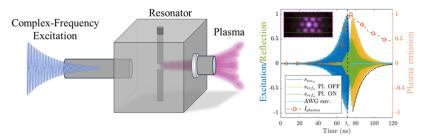
Submitted on 28 Mar 2024

**HAL** is a multi-disciplinary open access archive for the deposit and dissemination of scientific research documents, whether they are published or not. The documents may come from teaching and research institutions in France or abroad, or from public or private research centers.

L'archive ouverte pluridisciplinaire **HAL**, est destinée au dépôt et à la diffusion de documents scientifiques de niveau recherche, publiés ou non, émanant des établissements d'enseignement et de recherche français ou étrangers, des laboratoires publics ou privés.

## Plasma Ignition via High-Power Virtual Perfect Absorption

Théo Delage,\* Jérôme Sokoloff, Olivier Pascal, Valentin Mazières, Alex Krasnok,\* and Thierry Callegari



ABSTRACT: Plasma ignition is critical in various scientific and industrial applications, demanding an efficient and robust execution mechanism. In this work, we present an innovative approach to plasma ignition by incorporating an analysis of fundamental aspects of light scattering in the complex frequency plane. We demonstrate the high-power virtual perfect absorption (VPA) regime, which is a method for perfectly capturing light within a resonator. By carefully designing the temporal profile of the incident wave, we effectively minimize reflections during the ignition stages, thereby significantly enhancing the efficiency and resilience of the process. Through comprehensive experimental investigations, we validate the viability of this approach, establishing VPA as a powerful tool for reflectionless excitation and optimal control of plasma discharges. By addressing the limitations of conventional plasma ignition methods, this research provides promising implications for improving the performance and sustainability of numerous applications related to plasma technology.

KEYWORDS: plasma ignition, virtual perfect absorption, complex frequency excitation, waveform control, resonator

## **■ INTRODUCTION**

Light absorption, a fundamental process associated with lightmatter interactions, is a cornerstone for a broad spectrum of optical functionalities. These include a myriad of applications such as optical sensing, optical communication, biomedical imaging, photovoltaics, and energy transfer, each relying heavily on precisely controlling how light interacts with different materials. In this context, coherent perfect absorption (CPA) has significantly improved our control over this process by exciting a scattering matrix zero on the real frequency axis. 1-3 This approach enables the efficient development of optical switches and logic gates.<sup>4,5</sup> However, recent developments have also shown the potential of controlling optical phenomena in lossless systems, emulating a CPA-like response by manipulating complex frequency plane scattering matrix zeros, giving rise to the concept of virtual perfect absorption (VPA). VPA allows temporary light storage in the system, which can be released on demand. This mechanism maintains a critical coupling in high-Q resonators, requiring a balance between directly reflected waves and leakage waves.<sup>6,7</sup> While VPA may be based on the temporal modulation of the resonant structure itself, 8,9 this balance is mainly achieved using a sinusoidal incident wave with an exponentially increasing amplitude. 6,10-14 The "virtual" in VPA indicates that it stores the incident wave's electromagnetic energy, in contrast with conventional absorbers, which convert this

energy to other forms. 1,2 VPA has been experimentally demonstrated in various systems, including elastodynamic waves, 15 water waves, 16 lumped elements, 17 and microwave resonant cavities. 18,19 It holds great potential for efficient light storage and release in optical and quantum memories. Researchers have recently uncovered several novel effects that were previously hindered in the complex frequency plane, including virtual critical coupling,<sup>7,18</sup> unusual optical pulling force, <sup>20</sup> virtual parity time symmetry, <sup>21</sup> the non-Hermitian skin effect,<sup>22</sup> and superlensing.<sup>23</sup> We note that in the past decade, several researchers have explored the optimization of the interferential process at the resonator access by tailoring the incident signal.<sup>24,25</sup> These studies primarily hinged on timereversal symmetry arguments. The VPA concept, drawing from the zeros of the S matrix, serves as a generalization of these time reversal effects, making it applicable even in the presence of internal losses and multiple modes.

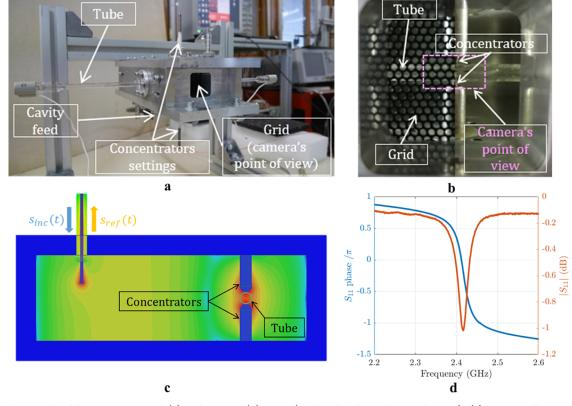


Figure 1. Photographs of the cavity. External (a) and internal (b) views (with and without the Faraday grid). (c) Numerically simulated E-field profile of the  $TE_{012}$  mode. (d)  $S_{11}$  as a function of frequency, measured with a vector network analyzer.

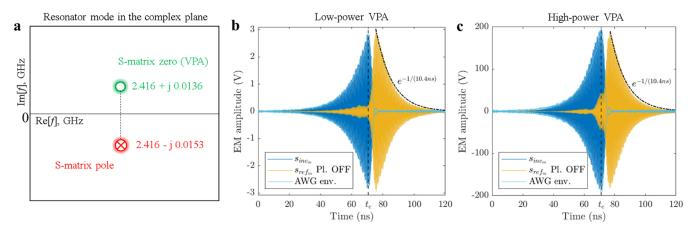
Nevertheless, the storage capacity of the electromagnetic field is bound by the physical limitations of the material that fills the resonator. Once this material reaches its threshold, field storage can no longer be sustained. This poses an intriguing question: Could the VPA effect enable efficient and reflectionless plasma ignition within a gas-filled resonator? Plasma, representing the ionized state of matter, is an important component in many industrial processes and cosmic phenomena.<sup>26-30</sup> In microelectronics, for instance, plasma plays a pivotal role in the etching process used for intricate circuit designs.<sup>31</sup> Moreover, it is important in medicine, specifically in sterilization techniques used against pathogens, including the SARS-CoV-2 virus. 32-34 It also finds applications in propulsion technologies<sup>35,36</sup> and fusion power.<sup>37,38</sup> Thus, seeking an answer to this question might offer some insights into understanding these applications and lay the groundwork for exploring possible new practical applications.

Among the numerous methods for efficient plasma ignition, electromagnetic energy stands out for its exceptional proficiency. This approach concentrates electromagnetic waves intensely to trigger conditions conducive to plasma breakdown. Various components, including surfatrons, slot antennas, and resonant cavities, are employed in these systems, culminating in the development of resonator-based plasma sources (RPSs). RPS systems bring unique advantages, such as the absence of electrodes, effectively preventing contamination, and remarkable energy efficiency across a wide range of gas pressures. Of particular note is the performance of RPS systems at atmospheric pressure, where they exhibit prolonged lifetimes and stable discharge operations under diverse conditions. This resilience under variable conditions highlights the potential of RPS systems,

reinforcing their role and promise in advancing plasma technology.

Despite microwave sources' high efficiency for plasma ignition, enhancing these systems presents significant challenges. The highly dynamic electromagnetic conditions before and after plasma formation 47,48 often induce energy reflections that cause substantial energy loss and potential component damage in resonator-based plasma sources (RPSs). Although isolators or circulators have been proposed to mitigate this problem, they are inadequate due to their limited capacity to handle intense microwave fields. Current solutions propose using external electronic or mechanical dynamic circuits to minimize reflections during plasma formation and deactivation stages.<sup>30</sup> However, these strategies primarily focus on system adjustment rather than directly addressing the excitation method. We argue that considering the excitation approach could pave the way for a more efficient and resilient solution, which is crucial, given the potential high-impact plasma technology applications across various fields.

In this work, we reveal a novel approach for plasma ignition by resonator excitation through a complex frequency signal. After a description of the resonant microwave cavity used for the experimental investigation, we specifically explore the highpower VPA regime, a method for close-to-perfectly capturing high-power electromagnetic field within a resonator. We describe the design of the temporal profile of the incident wave to minimize reflections during the ignition stages. Then, our results underscore the feasibility and efficiency of this approach, thus establishing VPA as a potent tool for reflectionless excitation and optimal plasma discharge control. By identifying and addressing the limitations of traditional plasma ignition methods, our work provides a foundation for



**Figure 2.** (a) Experimentally deduced position of the pole and zero of the resonant mode under consideration. Low-power (b) and high-power (c) VPA without plasma: measurements of the incident and reflected microwave signal amplitudes with the oscilloscope (no plasma, 500  $\mu$ s repetition period). These results are averaged over 64 measurements. The raw signal captured on the oscilloscope for a single pulse is provided in the Supporting Information.

improving plasma ignition systems. This represents a step forward in plasma technology with potential sustainability implications.

## ■ RESULTS AND DISCUSSION

Plasma ignition demands a high microwave electric field, typically around 10<sup>4</sup> V/m for argon gas. 49 An electromagnetic cavity can facilitate such high field levels in microwaves. At resonance frequencies, the waves reflected within the cavity interfere constructively, forming an eigenmode, thereby accumulating electromagnetic energy. 50,51 This energy influx can occur through multiple or single access ports. In the simplest scenario with a single access port, the energy stored in the cavity is the incoming power at the access minus the outgoing power and losses at the cavity walls. These losses depend on the material's conductivity and the specific cavity mode. Outgoing power is influenced by the direct reflection of incident waves at the access port and the escape of waves contained in the cavity. <sup>50,51</sup> By adjustment of the cavity's coupling rate to the internal losses, outgoing power can be minimized, resulting in the waves escaping the cavity being out of phase and having the same amplitude as directly reflected waves at the access point. This results in a matched cavity or critical coupling. <sup>50,52</sup> Traditionally, this regime is achieved by driving the cavity with a constant amplitude sinusoidal wave at the resonance frequency of a cavity mode.

Plasma generation hinges on applying a high electric field that triggers substantial gas ionization. As the intensity of this field rises, the time it takes to apply it decreases. In the context of plasma ignition via an electromagnetic cavity, intensifying the resonant electric field can potentially initiate the plasma before reaching a steady state. However, during this phase, the traditionally used critical coupling results in a peak in the global reflected power. To address this, we suggest a method that utilizes virtual absorption<sup>6</sup> or, more specifically, virtual critical coupling.<sup>7</sup> Under certain circumstances that we discuss in this work, this approach can eliminate the outgoing power during the transient phase, thereby enhancing efficiency.

First, we have designed an aluminum (Al) resonant cavity, 18,53 incorporating two metallic concentrators that form a 6 mm gap and align parallel to the electric field, as depicted in Figure 1a. For optimal control and facilitation of plasma ignition, we have installed a glass tube within our

aluminum cavity, strategically placed between the concentrators where the electric field peaks. The tube, with an external diameter of 6 mm and an internal diameter of 5 mm, is sealed at a low pressure of 5.3 mbar (4 Torrs) and contains argon. To ensure electromagnetic hermeticity while allowing plasma observation, we have incorporated a Faraday grid into a cavity wall and utilized a camera for monitoring, with its perspective indicated by the violet dashed frame in Figure 1b.

To maximize the electric field concentration between the concentrators, we excite the TE<sub>012</sub> mode<sup>18</sup> at the real resonance frequency  $f_0$ . Figure 1c demonstrates the numerically simulated E-field profile of the TE<sub>012</sub> mode. Simulation is performed using 3D electromagnetic simulation software HFSS. We aim to achieve VPA, which is pertinent for optimizing the energy stored within the cavity. For this to be effective, we need the mode to be overcoupled, implying that energy leaks at the access faster than dissipating at the cavity walls (lossless case is ideal in this sense). This scenario is characterized by an internal decay rate ( $\gamma_{int}$ , representing dissipative losses) lower than the external decay rate ( $\gamma_{ext}$ ) representing leakage via coupling at the access). Note that undercoupling and critical coupling do not cancel out reflection in the transient regime and are therefore not suitable for satisfying VPA purposes.

Achieving VPA requires the precise determination of three parameters:  $f_0$ ,  $\gamma_{\rm intr}$  and  $\gamma_{\rm ext}$ . To this end, we implement the method we have previously established, which is rooted in the experimental measurement of the cavity's S<sub>11</sub> parameter and an analysis of the cavity's response to sinusoidal excitation. Figure 1d shows the amplitude and phase measurements of this S parameter as a function of frequency. We ensure that the resonance mode TE<sub>012</sub> is sufficiently isolated from other resonances within the frequency spectrum. A more comprehensive explanation of this method can be found in the Methods. From the measurement results, we obtain the following internal and external decay rates:  $\gamma_{\rm int} = 5.356 \times 10^6$ s<sup>-1</sup> and  $\gamma_{\rm ext} = 90.810 \times 10^6 \text{ s}^{-1}$ . These values correspond to time constants ( $\tau = 1/\gamma$ ) of 186.7 and 11.0 ns, respectively. These results indicate that to achieve the VPA regime in our system, the TE<sub>012</sub> mode must be excited by the exponentially growing signal with complex frequency  $f_{zero} = 2.416 + j \ 0.0136$ GHz (convention  $e^{-j2\pi \hat{t}t}$ ). Interestingly, the time constant associated with dissipation losses significantly exceeds that

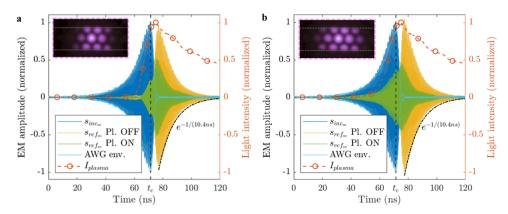


Figure 3. Plasma ignition was achieved by high-power VPA. (a) Measurements of the incident and reflected microwave signal amplitudes (plasma OFF and ON, 500  $\mu$ s repetition period). The integrated light intensity of the plasma is plotted over time. Inset: image of the plasma captured using the camera for an integration gate of 3 ns around the light intensity peak. (b) Alteration of S-matrix zero by plasma: measurements of the incident and reflected microwave signal amplitudes with the oscilloscope (plasma OFF and ON - 200  $\mu$ s repetition period). These results are averaged over 64 measurements. The light intensity is normalized to the maximum of the previous case (500  $\mu$ s repetition period) and has a peak of 5% higher. Note the wider plasma spread in the tube compared with this first case in the inset.

linked to access leakage. Consequently, most of the incident energy is stored during VPA excitation, and only a minimal amount dissipates during excitation. The experimentally obtained pole and zero positions are presented in Figure 2a.

Figure S1 in the Supporting Information illustrates the experimental setup. The VPA signal  $s_{inc}(t)$  is created by modulating a local oscillator's carrier with an exponentially increasing signal formulated by using an arbitrary waveform generator (AWG). This signal is amplified using a pulsed amplifier with a 6% duty cycle and a 500 µs pulse repetition period to create a sufficiently high field level to ignite plasma inside the tube. An ICCD camera with high temporal resolution is strategically placed in front of a Faraday grid within the cavity walls (see Figure 1b) for plasma ignition observation and characterization during excitation. The camera with 3 ns gate time is synchronized with the VPA signal thanks to the AWG trigger with an adjusted delay. Each image is produced from the aggregate of 300 gates. Plasma light intensity is spatially integrated to monitor the discharge's temporal evolution (i.e., the temporal changes of the sum of pixel intensities on the surface depicted in purple in Figure 1b), termed the "integrated light intensity". For additional details on the experimental setup, refer to the Methods and Supporting Information.

Figure 2b,c displays the outcomes of the low-power (b) and high-power (c) microwave VPA excitation. Both figures plot the incident and reflected electromagnetic signals, as the oscilloscope captures over time. The results take into account the attenuation and delays encountered by the signals in the measurement channels, using cavity access as a reference. As such, the cavity receives excitation, which we shape through modulation with suitable exponential growth (at a frequency  $f_{\rm zero}$  = 2.416 + j 0.0136 GHz), to form the incoming signal  $s_{\rm inc\ m}$ (illustrated in dark blue). To achieve the high-power regime in Figure 2c, the excitation signal is amplified with the pulsed amplifier (see the Methods). The final peak voltage of the exponential amplitude at the cavity access attains approximately 3 and 190 V in the low-power and high-power regimes, respectively. The corresponding instantaneous powers are 90 mW and 360 W at 50  $\Omega$ . In both regimes, the excitation is terminated at time  $t_e \approx 70$  ns.

The measurement results of the reflected signal,  $s_{\text{ref m}}$ , without plasma in the resonant cavity are presented in Figure 2b,c in yellow. During the excitation period, before time  $t_e$ , this signal is a superposition of waves directly reflected at the access and those that leak from the cavity. As anticipated, we observe the substantial absence of reflected waves for most of the excitation period in both low-power and high-power VPA regimes. In the low-power regime (Figure 2b), any reflection measured is minute and can be considered negligible, demonstrating a clear distinction from the evolving incident signal over time. However, in the high-power regime (Figure 2c), there is a gradual increase in reflection toward the end of the excitation, between 60 and 70 ns, a phenomenon observed both in the presence and absence of plasma. This suggests that the reflection rise appears ignition-independent and is caused by a minor nonlinearity of our signal amplifier. Indeed, in the high-power regime, the amplitude of the  $s_{incm}$  signal slightly deviates from the ideal one generated by the AWG (shown in light blue).

Following the cutoff point at time  $t_{\rm e}$ , the reflected signal, denoted as  $s_{\rm ref\ m}$ , is solely derived from the cavity's leakage waves through the access, adhering to an exponential decay pattern. This stage signifies the transition of the resonant cavity into a state of free oscillations. This observed exponential decay is distinctly characterized by the S-matrix pole. <sup>14,54</sup> With a time constant of 10.4 ns, the decay predominantly pertains to the pole associated with the TE<sub>012</sub> mode ( $f_{\rm pole}=2.416-j$ 0.0153 GHz), given that resonances remain relatively isolated within the operational frequency band.

The emergence of plasma ignition hinges on the initial presence of electrons or ions dwelling within the cavity due to cosmic rays<sup>55</sup> or stemming from the effect of previous pulses in a pulsed excitation scenario. This latter phenomenon, known as the "memory effect", <sup>56,57</sup> will be further explored in what follows. These initially present charged entities can be set into motion under the influence of the microwave electric field, causing swift ionization or an electron avalanche. However, shielding the metallic walls in our resonator can impede the formation of initially charged particles. To remedy this, our experiments employed a triggering light source that facilitated formation of initial ions solely for the first pulse (see the Methods). In this manner, we could effectively regulate the

initial conditions and eliminate the variables that could otherwise cloud our results.

The results shown in Figure 3a were obtained by using a final peak voltage of 190 V (measured at the cavity access) with a repetition period of 500  $\mu s$  (interval between two successive excitations). The signal observed is similar to the one in Figure 2c (without plasma). Still, in this case, we have measured the reflected signal produced when plasma is generated during the VPA excitation (in green). We have also plotted the reflected signal when plasma is not present (in yellow) for comparison. Except for the ten ns before  $t_{\rm e}$  (discussed above), and just like the situation with no plasma, we note that there is no reflected wave until the completion of the excitation, which is a signature feature of VPA.

Apart from ionization, the interactions between particles also induce the excitation of atoms or molecules. Consequently, the subsequent de-excitation causes light emission from the plasma, which is then captured by our camera. This process serves two purposes: it triggers the ignition of plasma and visually confirms its presence and intensity. We employ an intensified charge-coupled device (ICCD) camera renowned for its superior temporal resolution to monitor plasma initiation during excitation. The camera allows tracking of the time-dependent evolution of the accumulated light intensity, which we have presented in Figure 3a by the red dashed curve with circular markers. In the inset, we show the image captured by the camera at the peak light intensity. The existence of plasma in the tube between the concentrators is evident in this image. The pattern can be attributed to the intervening grid between the plasma and the camera. Background noise was successfully eliminated from the image by conducting an initial measurement without plasma. We then reprocessed the intensity level in violet, a hue characteristic of argon plasma and perceptible to the naked eye. The tube boundary is delineated with white dotted lines. We note a rapid surge in light intensity, approximately 15 ns, just before the cessation of excitation, which coincides with a highly intense electric field. It is worth mentioning that the light intensity increased by a factor of 4000 from the initiation of excitation to peak intensity. As the energy sustaining the discharge diminishes, we observe a corresponding gradual decrease in the light intensity. Thus, the experiment demonstrates the absence of reflection and plasma ignition during excitation, suggesting the potential for using VPA to achieve reflectionless plasma ignition. We note that the determination of parameters of the plasma is intricate due to its pulsed, transient, and nonequilibrium nature, and while methods such as spectroscopic measurements and advanced plasma-microwave models offer potential insights, comprehensive characterization remains a challenge that is beyond the scope of this article.

As previously discussed, one key phenomenon to consider in the context of pulsed discharges is the "memory effect". This concept elucidates the influence of one pulse on the subsequent one, as evidenced by various studies. The memory effect is intrinsically tied to the enduring presence of entities, such as charged particles and excited species, from one discharge to the next. For instance, in the results shown in Figure 3a, which reflect a 500  $\mu$ s repetition period, the existence and generation of electrons by microwaves do not notably impact the electromagnetic conduction of the cavity during the excitation phase. This leads to a reflectionless plasma ignition, despite the fact that the electron density

remains adequately low before and during the excitation. However, when the repetition period is shortened, the electron density might increase to a point where it significantly affects the electromagnetic performance of the cavity.

To illustrate this, Figure 3b presents results from a 200  $\mu$ s repetition pulse sequence. Here, previously achievable reflectionless excitation via VPA becomes untenable. The observed leakage signals before the excitation cutoff exhibit a pronounced difference in amplitude when compared to the presence versus absence of plasma (Figure 3a). Plasma presence results in part of the incident energy, which accumulates within the cavity during excitation and is not discharged afterward, in contrast to the situation when plasma is absent. This suggests that plasma absorbs some of this energy, positioning it as a lossy medium and inducing a fluctuation in the cavity's internal dissipation factor,  $\gamma_{int}$ . Additionally, the plasma density may dynamically evolve during the excitation process. Hence, in the case of this type of transient plasma discharge, the medium experiences a change in its properties over time, specifically its electromagnetic characteristics. The associated S-matrix zero is affected, potentially evolving over time alongside the plasma. The energy dissipation from the cavity postexcitation is relevant in this context. The signal's amplitude deviates from the typical exponential decay pattern, a phenomenon expected when the propagation medium is stationary. Like the S-matrix zero of the mode under consideration, the cavity's poles shift with the presence of plasma. This dynamic behavior of the medium introduces challenges and necessitates the development of a reflectionless excitation method. This method, inspired by VPA, should consider this nonlinearity. Essentially, it implies defining a frequency,  $f_{zero}(t)$ , that evolves synchronously with the plasma discharge. This approach appears logical, especially considering the unchanging interference principle governing cavity access reflection during excitation.

#### CONCLUSIONS

In this work, we demonstrated that the concept of VPA may offer a potential pathway to optimize plasma generation, which is of significance for several industrial applications. This approach mitigates the long-standing challenges in plasma ignition, such as energy reflections and component damage, by facilitating the reflectionless excitation of a resonator, thereby ensuring the complete storage of the incident energy during the excitation process. Our methodology departs from conventional techniques by meticulously designing the temporal profile of the incident wave, minimizing energy reflections during ignition. The empirical results presented herein underscore VPA's capability to successfully ignite a plasma discharge within a gas-filled resonator, signaling the potential of VPA to enhance the durability and efficiency of plasma ignition systems. Furthermore, the data suggest that VPA can be leveraged to achieve reflectionless plasma ignition during excitation with minimal dissipation, dedicating almost the entire incident energy to ignition. Reflection elimination is realized not through external electronic or mechanical circuits but by strategic control over the incident waveform. These findings open the door to developing methods for plasma ignition without reflection during both ignition and plasma sustenance periods. On a broader scale, this research affirms the wide-ranging possibilities presented by waveform control within a plasma context, a control mechanism recently proposed for spatiotemporally steering plasmas.<sup>58,59</sup> The results of this study offer insights that might contribute to the advancements in plasma technology. They provide a potential solution to the ongoing challenges in plasma ignition and hint at the possible benefits of waveform control.

#### METHODS

**Experimental S-Matrix Zero Extraction.** Determining the complex excitation frequency associated with VPA, also known as the S-matrix zero, 14,60 can be challenging in experimental resonant cavities. Recently, we proposed a method based on analyzing the temporal response of the cavity to harmonic excitation, enabling us to extract this Smatrix zero. 18 It is noteworthy that this method applies explicitly to overcoupled modes and only when they are sufficiently distanced from other resonances, which is the case in this study. In our single-port cavity experiment, we employed a vector network analyzer (VNA) to measure the S<sub>11</sub> across the relevant frequency band. This methodology permits the numerical construction of the cavity's response to an arbitrary incident signal, achieved through a convolution product. Subsequently, we analyze the frequency of the pole (the leakage signal after the excitation cutoff that delineates the resonator's behavior during free oscillations) to determine the real resonance frequency. By examining the transient and permanent time regimes of the reflected signal for a harmonic excitation at this real frequency, we measure two key quantities—the instant of reflection cancellation during the transient period<sup>7</sup> and the value of the reflection coefficient at the steady state. Inputting these two quantities into a system of two equations with two unknowns, derived from the temporal coupled-mode theory, 50 enables us to derive the internal decay rate  $\gamma_{\rm int}$  and external decay rate  $\gamma_{\rm ext}$  of the cavity for the excited resonance. At this juncture, we possess the three parameters that characterize the complex frequency:  $f_{zero} = f_0 + j (\gamma_{ext} - \gamma_{ext})$  $\gamma_{\rm int})/2\pi$  (e<sup>-j2 $\pi$ ft</sup> convention).

Experimental High-Power Setup. Our research relies heavily on the manipulation and measurement of signals. An incoming signal is initially molded by modulating a carrier generated using the Tektronix TSG4104A Local Oscillator (LO) generator and an exponential envelope produced using the Keysight 33600A Arbitrary Waveform Generator (AWG). This modulation occurs via the "I" channel of the Polyphase I/ Q modulator QM2040A. The AWG's maximum output amplitude is adjusted for the highest possible incident power. To provide the cavity with a power-packed signal that can spark plasma, we used a traveling wave tube amplifier (1.9 kW pulsed 2-8 GHz PTC7353) by TMD Technologies. We have also installed a preamplification channel upstream to bolster the amplifier's input power. Another AWG, Rigol DG400, synchronizes the signal emission and amplification in pulsed mode. This AWG is instrumental in adjusting the repetition period of the excitation. Additionally, we use a circulator in conjunction with a 300 W stationary matched load to safeguard our amplification system from the wave return from the cavity. We employ a directional coupler to capture attenuated signals that are incident on and reflected from the cavity for measurements. These measurements are conducted using a Keysight MSO9254A oscilloscope. As the plasma measurement necessitates repeatability, we measure and record averaged electromagnetic signals on the oscilloscope, thus reducing measurement noise. We characterize the measurement channels of the incident and reflected signals based on

attenuation and time delay to correlate our results with events at the cavity access.

We use a Princeton Instruments PI-MAX 4:1024f high temporal resolution ICCD camera for the photographic measurements. During the excitation phase, the camera is triggered to collect light data from the plasma for 300 repetitive discharges over 3 ns at the same time delay before transitioning to the subsequent 3 ns delay. The Rigol AWG simultaneously triggers the emission of the excitation by the Keysight AWG and the amplification. Furthermore, this second AWG also synchronizes the emission of the incident signal and the camera trigger. We can harmonize our measurements in time by measuring this synchronization signal alongside the camera's monitoring signal (when it initiates recording) and the incident and reflected signals.

The first ignition process is eased by illuminating the cavity's interior via the grid with a low-energy visible light source such as a white LED emitting a spectrum between 400 and 700 nm and a variable luminous flux ranging from 20 to 200 lm. Given the cavity's metallic and entirely opaque nature, this auxiliary light source guarantees an adequate electron presence within the discharge region, thereby minimizing statistical fluctuations in the initial breakdown field, as indicated in references. For subsequent breakdowns, the light source becomes unnecessary due to the residual charges (or metastable argon particles) from the prior breakdown, which persist at the end of the previous pulse, showcasing a memory effect.

### ASSOCIATED CONTENT

## Supporting Information

The Supporting Information is available free of charge at https://pubs.acs.org/doi/10.1021/acsphotonics.3c01023.

Description of the experimental high-power setup; scheme of the experimental setup; and low-power VPA result (PDF)

### AUTHOR INFORMATION

## **Corresponding Authors**

Théo Delage – LAPLACE, Université de Toulouse, Toulouse 31062, France; Email: theo.delage@laplace.univ-tlse.fr

Alex Krasnok — Department of Electrical and Computer Engineering, Florida International University, Miami, Florida 33174, United States; Knight Foundation School of Computing and Information Sciences, Florida International University, Miami, Florida 33199, United States; orcid.org/0000-0001-7419-781X; Email: akrasnok@

orcid.org/0000-0001-7419-781X; Email: akrasnol fiu.edu

## **Authors**

Jérôme Sokoloff – LAPLACE, Université de Toulouse, Toulouse 31062, France

Olivier Pascal – LAPLACE, Université de Toulouse, Toulouse 31062, France

Valentin Mazières — ISAE-SUPAERO, Université de Toulouse, Toulouse 31055, France; © orcid.org/0000-0003-4204-9796

Thierry Callegari – LAPLACE, Université de Toulouse, Toulouse 31062, France

Complete contact information is available at: https://pubs.acs.org/10.1021/acsphotonics.3c01023

#### Funding

A.K. thanks the ECE department of Florida International University.

#### Notes

The authors declare no competing financial interest.

#### ACKNOWLEDGMENTS

The authors would like to thank CEA Gramat for the loan of the pulsed amplifier.

#### REFERENCES

- (1) Baranov, D. G.; Krasnok, A.; Shegai, T.; Alù, A.; Chong, Y. Coherent Perfect Absorbers: Linear Control of Light with Light. *Nat. Rev. Mater.* **2017**, 2 (12), No. 17064.
- (2) Chong, Y. D.; Ge, L.; Cao, H.; Stone, A. D. Coherent Perfect Absorbers: Time-Reversed Lasers. *Phys. Rev. Lett.* **2010**, *105* (5), No. 053901, DOI: 10.1103/PhysRevLett.105.053901.
- (3) Wan, W.; Chong, Y.; Ge, L.; Noh, H.; Stone, A. D.; Cao, H. Time-Reversed Lasing and Interferometric Control of Absorption. *Science* **2011**, 331 (6019), 889–892.
- (4) Wong, Z. J.; Xu, Y.-L.; Kim, J.; O'Brien, K.; Wang, Y.; Feng, L.; Zhang, X. Lasing and Anti-Lasing in a Single Cavity. *Nat. Photonics* **2016**, *10* (12), 796–801.
- (5) Dhama, R.; Panahpour, A.; Pihlava, T.; Ghindani, D.; Caglayan, H. All-Optical Switching Based on Plasmon-Induced Enhancement of Index of Refraction. *Nat. Commun.* **2022**, *13* (1), No. 3114.
- (6) Baranov, D. G.; Krasnok, A.; Alù, A. Coherent Virtual Absorption Based on Complex Zero Excitation for Ideal Light Capturing. *Optica* **2017**, *4* (12), 1457.
- (7) Ra'di, Y.; Krasnok, A.; Alù, A. Virtual Critical Coupling. ACS Photonics 2020, 7 (6), 1468–1475.
- (8) Mirmoosa, M. S.; Ptitcyn, G. A.; Asadchy, V. S.; Tretyakov, S. A. Time-Varying Reactive Elements for Extreme Accumulation of Electromagnetic Energy. *Phys. Rev. Appl.* **2019**, *11* (1), No. 014024.
- (9) Sounas, D. L. Virtual Perfect Absorption through Modulation of the Radiative Decay Rate. *Phys. Rev. B* **2020**, *101* (10), No. 104303.
- (10) Longhi, S. Coherent Virtual Absorption for Discretized Light. Opt. Lett. 2018, 43 (9), 2122.
- (11) Zhong, Q.; Simonson, L.; Kottos, T.; El-Ganainy, R. Coherent Virtual Absorption of Light in Microring Resonators. *Phys. Rev. Res.* **2020**, 2 (1), No. 013362.
- (12) Marini, A.; Ramaccia, D.; Toscano, A.; Bilotti, F. Metasurface-Bounded Open Cavities Supporting Virtual Absorption: Free-Space Energy Accumulation in Lossless Systems. *Opt. Lett.* **2020**, *45* (11), No. 3147.
- (13) Farhi, A.; Mekawy, A.; Alù, A.; Stone, D. Excitation of Absorbing Exceptional Points in the Time Domain. *Phys. Rev. A* **2022**, *106* (3), No. L031503.
- (14) Krasnok, A.; Baranov, D.; Li, H.; Miri, M.-A.; Monticone, F.; Alú, A. Anomalies in Light Scattering. *Adv. Opt. Photonics* **2019**, *11* (4), 892.
- (15) Trainiti, G.; Ra'di, Y.; Ruzzene, M.; Alù, A. Coherent Virtual Absorption of Elastodynamic Waves. *Sci. Adv.* **2019**, *5* (8), No. eaaw3255.
- (16) Euve, L.-P.; Petitjeans, P.; Maurel, A.; Pagneux, V. In *Transient Total Absorption for Water Waves: A Two Port Setup*; APS Division of Fluid Dynamics Meeting Abstracts; 25ème Congrès Français de Mécanique, 2021.
- (17) Marini, A. V.; Ramaccia, D.; Toscano, A.; Bilotti, F. Perfect Matching of Reactive Loads Through Complex Frequencies: From Circuital Analysis to Experiments. *IEEE Trans. Antennas Propag.* **2022**, 70 (10), 9641–9651.
- (18) Delage, T.; Pascal, O.; Sokoloff, J.; Mazières, V. Experimental Demonstration of Virtual Critical Coupling to a Single-Mode Microwave Cavity. *J. Appl. Phys.* **2022**, *132* (15), No. 153105.
- (19) Ferise, C.; Hougne, P.; Davy, M. Matrix Approach for Optimal Spatio-Temporal Coherent Control of Wave Scattering. [physics.app-

- *ph*]. 2023. arXiv:2308.02512v1. arXiv.org e-Print archive. https://doi.org/10.48550/arXiv.2308.02512.
- (20) Lepeshov, S.; Krasnok, A. Virtual Optical Pulling Force. Optica 2020, 7 (8), 1024.
- (21) Li, H.; Mekawy, A.; Krasnok, A.; Alù, A. Virtual Parity-Time Symmetry. *Phys. Rev. Lett.* **2020**, 124 (19), 193901.
- (22) Gu, Z.; Gao, H.; Xue, H.; Li, J.; Su, Z.; Zhu, J. Transient Non-Hermitian Skin Effect. *Nat. Commun.* **2022**, *13* (1), No. 7668.
- (23) Guan, F.; Guo, X.; Zeng, K.; Zhang, S.; Nie, Z.; Ma, S.; Dai, Q.; Pendry, J.; Zhang, X.; Zhang, S. Overcoming Losses in Superlenses with Synthetic Waves of Complex Frequency. *Science* **2023**, *381* (6659), 766–771.
- (24) Bader, M.; Heugel, S.; Chekhov, A. L.; Sondermann, M.; Leuchs, G. Efficient Coupling to an Optical Resonator by Exploiting Time-Reversal Symmetry. *New J. Phys.* **2013**, *15* (12), 123008.
- (25) Heugel, S.; Villar, A. S.; Sondermann, M.; Peschel, U.; Leuchs, G. On the Analogy between a Single Atom and an Optical Resonator. *Laser Phys.* **2010**, 20 (1), 100–106.
- (26) Raizer, Y. P. Gas Discharge Physics; Allen, J. E., Ed.; Springer Berlin Heidelberg: Berlin, Heidelberg, 1991. DOI: 10.1007/978-3-642-61247-3.
- (27) Kim, J.; Ohsaki, H.; Katsurai, M. Control of Plasma-Dielectric Boundary Sheath Potential for the Synthesis of Carbon Nanomaterials in Surface Wave Plasma CVD. *IEEE Trans. Plasma Sci.* **2015**, 43 (1), 480–484.
- (28) Moon, S. Y.; Han, J. W.; Choe, W. Feasibility Study of Material Surface Treatment Using an Atmospheric Large-Area Glow Plasma. *Thin Solid Films* **2006**, *506*–*507*, 355–359.
- (29) Laroussi, M. Sterilization of Contaminated Matter with an Atmospheric Pressure Plasma. *IEEE Trans. Plasma Sci.* **1996**, 24 (3), 1188–1191.
- (30) Silva, F.; Hassouni, K.; Bonnin, X.; Gicquel, A. Microwave Engineering of Plasma-Assisted CVD Reactors for Diamond Deposition. *J. Phys.: Condens. Matter* **2009**, 21 (36), 364202.
- (31) Cardinaud, C.; Peignon, M.-C.; Tessier, P.-Y. Plasma Etching: Principles, Mechanisms, Application to Micro- and Nano-Technologies. *Appl. Surf. Sci.* **2000**, *164* (1–4), 72–83.
- (32) Chen, Z.; Garcia, G.; Arumugaswami, V.; Wirz, R. E. Cold Atmospheric Plasma for SARS-CoV-2 Inactivation. *Phys. Fluids* **2020**, 32 (11), No. 111702.
- (33) Guo, L.; Yao, Z.; Yang, L.; Zhang, H.; Qi, Y.; Gou, L.; Xi, W.; Liu, D.; Zhang, L.; Cheng, Y.; Wang, X.; Rong, M.; Chen, H.; Kong, M. G. Plasma-Activated Water: An Alternative Disinfectant for S Protein Inactivation to Prevent SARS-CoV-2 Infection. *Chem. Eng. J.* **2021**, *421*, No. 127742.
- (34) Chen, Z.; Bai, F.; Jonas, S. J.; Wirz, R. E. Cold Atmospheric Plasma for Addressing the COVID-19 Pandemic. *Plasma Process. Polym.* **2022**, *19* (9), No. 2200012.
- (35) Levchenko, I.; Xu, S.; Mazouffre, S.; Lev, D.; Pedrini, D.; Goebel, D.; Garrigues, L.; Taccogna, F.; Bazaka, K. Perspectives, Frontiers, and New Horizons for Plasma-Based Space Electric Propulsion. *Phys. Plasmas* **2020**, *27* (2), No. 020601.
- (36) Rafalskyi, D.; Martínez, J. M.; Habl, L.; Zorzoli Rossi, E.; Proynov, P.; Boré, A.; Baret, T.; Poyet, A.; Lafleur, T.; Dudin, S.; Aanesland, A. In-Orbit Demonstration of an Iodine Electric Propulsion System. *Nature* **2021**, *599* (7885), 411–415.
- (37) Freidberg, J. P. *Plasma Physics and Fusion Energy*; Cambridge University Press, 2007. DOI: 10.1017/CBO9780511755705.
- (38) Betti, R.; Hurricane, O. A. Inertial-Confinement Fusion with Lasers. *Nat. Phys.* **2016**, *12* (5), 435–448.
- (39) Lebedev, Y. A. Microwave Discharges at Low Pressures and Peculiarities of the Processes in Strongly Non-Uniform Plasma. *Plasma Sources Sci. Technol.* **2015**, 24 (5), 053001.
- (40) Tang, Q.; Hu, Z.; Tao, Z.; Ye, D.; Tang, J. Research on the Rapid Combustion Process of Butane under Microwave Discharge. *Sci. Rep.* **2022**, *12* (1), No. 10.
- (41) Moisan, M.; Ganachev, I. P.; Nowakowska, H. Concept of Power Absorbed and Lost per Electron in Surface-Wave Plasma Columns and Its Contribution to the Advanced Understanding and

- Modeling of Microwave Discharges. Phys. Rev. E 2022, 106 (4), No. 045202.
- (42) Korzec, D.; Werner, F.; Winter, R.; Engemann, J. Scaling of Microwave Slot Antenna (SLAN): A Concept for Efficient Plasma Generation. *Plasma Sources Sci. Technol.* **1996**, 5 (2), 216–234.
- (43) Fehsenfeld, F. C.; Evenson, K. M.; Broida, H. P. Microwave Discharge Cavities Operating at 2450 MHz. Rev. Sci. Instrum. 1965, 36 (3), 294–298.
- (44) Semnani, A.; Kabir, K. S. A Highly Efficient Microwave Plasma Jet Based on Evanescent-Mode Cavity Resonator Technology. *IEEE Trans. Plasma Sci.* **2022**, *50* (10), 3516–3524.
- (45) Ferreira, C. M.; Moisan, M. *Microwave Discharges*; Ferreira, C. M.; Moisan, M., Eds.; NATOASI Series; Springer US: Boston, MA, 1993; Vol. 302 DOI: 10.1007/978-1-4899-1130-8.
- (46) Hopwood, J.; Hoskinson, A. R.; Gregório, J. Microplasmas Ignited and Sustained by Microwaves. *Plasma Sources Sci. Technol.* **2014**, 23 (6), 064002.
- (47) Conrads, H.; Schmidt, M. Plasma Generation and Plasma Sources. *Plasma Sources Sci. Technol.* **2000**, 9 (4), 441–454.
- (48) Lacoste, A.; Dias, F. M.; Boisse-Laporte, C.; Leprince, P. Experimental Study of Energy Coupling and Plasma Breakdown in a Pulsed High Frequency Resonant Cavity. *J. Appl. Phys.* **2001**, 89 (6), 3108–3114.
- (49) Bandel, H. W.; MacDonald, A. D. Microwave Breakdown in Air Plus H 2 O. J. Appl. Phys. **1970**, 41 (7), 2903–2905.
- (50) Haus, H. A. Waves and Fields in Optoelectronics; Prentice-Hall, Englewood Cliffs, NJ: Englewood Cliffs, NJ, 1984.
- (51) Pozar, D. M. Microwave Engineering, 4th ed.; John Wiley & Sons, Inc., 2011.
- (52) Cai, M.; Painter, O.; Vahala, K. J. Observation of Critical Coupling in a Fiber Taper to a Silica-Microsphere Whispering-Gallery Mode System. *Phys. Rev. Lett.* **2000**, *85* (1), 74–77.
- (53) Fragge, B.; Sokoloff, J.; Rouzaud, O.; Pascal, O.; Orain, M. A Versatile Set-up to Study Plasma/Microwave Sources for Liquid Fuel Ignition. *Eur. Phys. J. Appl. Phys.* **2020**, 92 (3), 30903.
- (54) Lalanne, P.; Yan, W.; Vynck, K.; Sauvan, C.; Hugonin, J.-P. Light Interaction with Photonic and Plasmonic Resonances. *Laser Photon. Rev.* **2018**, *12* (5), 1700113.
- (55) Pancheshnyi, S. Role of Electronegative Gas Admixtures in Streamer Start, Propagation and Branching Phenomena. *Plasma Sources Sci. Technol.* **2005**, *14* (4), 645–653.
- (56) Massines, F.; Gherardi, N.; Naudé, N.; Ségur, P. Recent Advances in the Understanding of Homogeneous Dielectric Barrier Discharges. Eur. Phys. J. Appl. Phys. 2009, 47 (2), 22805.
- (57) Carbone, E.; Sadeghi, N.; Vos, E.; Hübner, S.; van Veldhuizen, E.; van Dijk, J.; Nijdam, S.; Kroesen, G. Spatio-Temporal Dynamics of a Pulsed Microwave Argon Plasma: Ignition and Afterglow. *Plasma Sources Sci. Technol.* **2015**, 24 (1), 015015.
- (58) Mazières, V.; Pascaud, R.; Liard, L.; Dap, S.; Clergereaux, R.; Pascal, O. Plasma Generation Using Time Reversal of Microwaves. *Appl. Phys. Lett.* **2019**, *115* (15), No. 154101.
- (59) Mazières, V.; Pascal, O.; Pascaud, R.; Liard, L.; Dap, S.; Clergereaux, R.; Boeuf, J.-P. Space-Time Plasma-Steering Source: Control of Microwave Plasmas in Overmoded Cavities. *Phys. Rev. Appl.* **2021**, *16* (5), No. 054038.
- (60) Grigoriev, V.; Tahri, A.; Varault, S.; Rolly, B.; Stout, B.; Wenger, J.; Bonod, N. Optimization of Resonant Effects in Nanostructures via Weierstrass Factorization. *Phys. Rev. A* **2013**, 88 (1), 011803.
- (61) Guaitella, O.; Marinov, I.; Rousseau, A. Role of Charge Photodesorption in Self-Synchronized Breakdown of Surface Streamers in Air at Atmospheric Pressure. *Appl. Phys. Lett.* **2011**, 98 (7), No. 071502.
- (62) Shishpanov, A. I.; Ionikh, Y. Z.; Meshchanov, A. V. The Effect of External Visible Light on the Breakdown Voltage of a Long Discharge Tube. *Opt. Spectrosc.* **2016**, *120* (6), 871–875.
- (63) Shishpanov, A. I.; Meshchanov, A. V.; Kalinin, S. A.; Ionikh, Y. Z. Processes of Discharge Ignition in Long Tubes at Low Gas Pressure. *Plasma Sources Sci. Technol.* **2017**, *26* (6), 065017.

(64) Nie, L.; Xian, Y.; Lu, X.; Ostrikov, K. Visible Light Effects in Plasma Plume Ignition. *Phys. Plasmas* **2017**, 24 (4), No. 043502.