

SAGeLogE: a decision support system for students' accommodation management

Rôlin Gabriel Rasoanaivo, Pascale Zaraté

► To cite this version:

Rôlin Gabriel Rasoanaivo, Pascale Zaraté. SAGeLogE: a decision support system for students' accommodation management. Journal of Computer and Communications, 2024, 12 (3), pp.107-145. 10.4236/jcc.2024.123008 . hal-04501949

HAL Id: hal-04501949 https://hal.science/hal-04501949

Submitted on 26 Mar 2024

HAL is a multi-disciplinary open access archive for the deposit and dissemination of scientific research documents, whether they are published or not. The documents may come from teaching and research institutions in France or abroad, or from public or private research centers. L'archive ouverte pluridisciplinaire **HAL**, est destinée au dépôt et à la diffusion de documents scientifiques de niveau recherche, publiés ou non, émanant des établissements d'enseignement et de recherche français ou étrangers, des laboratoires publics ou privés.



Distributed under a Creative Commons Attribution 4.0 International License



SAGeLogE: A Decision Support System for Students' Accommodation Management

Rôlin Gabriel Rasoanaivo^{1,2,3} , Pascale Zaraté^{1,2}

¹Institut de Recherche en Informatique de Toulouse (IRIT), ADRIA, Toulouse, France ²Université Toulouse Capitole, Toulouse, France ³Faculté des sciences et technologies, Université de Toamasina, Toamasina, Madagascar Email: rolin-gabriel.rasoanaivo@univ-toamasina.mg, Pascale.Zarate@ut-capitole.fr

How to cite this paper: Rasoanaivo, R.G. and Zaraté, P. (2024) SAGeLogE: A Decision Support System for Students' Accommodation Management. *Journal of Computer and Communications*, **12**, 107-145. https://doi.org/10.4236/icc.2024.123008

Received: February 6, 2024 **Accepted:** March 23, 2024 **Published:** March 26, 2024

Copyright © 2024 by author(s) and Scientific Research Publishing Inc. This work is licensed under the Creative Commons Attribution International License (CC BY 4.0).

http://creativecommons.org/licenses/by/4.0/

Open Access

Abstract

SAGeLogE is the acronym of "Système d'Aide à la Gestion de Logements Étudiants" which means student accommodation management support system. It's a multi-criteria decision support system designed to manage accommodation allocation for university students. Within SAGeLogE we developed the "Minimum of Ranks" (MIRA) aggregation method. MIRA method involves the application of multi-criteria decision-making methods (MCDM) to initially obtain different ranking. Thus, we chose the Weighted Sum Method (WSM), Technique for Order of Preference by Similarity to Ideal Solution (TOPSIS) and Combined Compromise Solution (CoCoSo) methods to be implemented in SAGeLogE. To prioritize the weights of criteria, the Anality Hierarchy Process (AHP) method was used. The interest of using the MIRA method was to obtain a compromised ranking coming from these three multi-criteria decision-making methods (WSM, TOPSIS, CoCo-So). So, we know that the accommodation to be allocated to students is always lower than the number of accommodation requests received by the organization. Thus, SAGeLogE proposed a technique that makes it easier to select students ranked by the multi-criteria decision-making and MIRA methods according to a method of calculation of quota of available accommodations within university residences. Finally, university accommodation managers had a wide choice of student ranking according to the methods implemented in SAGeLogE. The SAGeLogE experiment was carried out on the site of Toamasina University in Madagascar for an academic year with 2026 student accommodation applications received. The experimentation showed the ability of SAGeLogE to achieve the result.

Keywords

MIRA Method, MCDM, Accommodation Quota, SAGeLogE

1. Introduction

Student accommodation is one of the subjects that interests stakeholders in the field of higher education because it will be impossible to separate it from university life [1]. Each academic year, several students apply for accommodation from the organizations responsible for managing it to try their luck at living in a university residence. Unfortunately, the accommodation rate for students is low following the growth in their numbers enrolled in universities. In Australia, only 3.78% of students are accommodated in university residence in 2016 [2]. In France, 12% of students were admitted living in university residences in 2020 [3]. In Madagascar, notably in the Université de Toamasina, 15% of students resided on Barikadimy's campus in 2022 [4]. In the United Kingdom, 27% of students benefited from accommodation in 2022 [5].

Universities commonly choose accommodation allocation criteria and assign values to each of these criteria to rank students according to the sum of points they obtain. Thus, accommodation will be allocated to students who have had the maximum points [6]. There are several accommodation allocation criteria used by universities such as the physical capacity of the student, the composition of their family, the kilometer distance of the student's place of residence from the university, the level of study, age, teaching registration, admission to the exam, etc. [7] [8] [9] [10].

Given the multiplicity and contradiction between chosen criteria by universities, the application of an appropriate method is essential instead of simply adding up the grades obtained by students. The simple method used by universities favours students who have the maximum points on all criteria. It is an optimization technique, while optimization is generally used for single-criteria problem type.

Faced with multiple and contradictory criteria, multi-criteria decision-making methods were created to resolve this type of problem. Consequently, the student accommodation allocation problem can be solved by multi-criteria decision methodologies.

This is the reason why we chose to use the "Minimum of Ranks" (MIRA) method to deal with this student accommodation allocation problem. MIRA is a recent ranking aggregating method. It uses at least two multi-criteria decision-making methods to rank the alternatives from each of the methods. Then, the rank correlation of each multicriteria decision-making method will be calculated in relation to them. If the multi-criteria methods have the same direction of correlation, MIRA will then be applied by aggregating the ranks obtained by the multi-criteria methods. The purpose of applying the MIRA method is to obtain a single ranking resulting from multi-criteria decision-making methods. It will simplify the Decision Makers decision if they have only one ranking instead of several ranking coming different MCDM. The ranking obtained by the MIRA method is easier to be accepted by Decision Makers because it aggregates the ranks coming from several multi-criteria decision-making methods. Thus, as the application of multi-criteria methods introduces the notion of criteria weight, we chose the Anality Hierarchy Process (AHP) method to obtain these weights. Then, the multi-criteria decision-making methods such as Weighted Sum Method (WSM), Technique for Order of Preference by Similarity to Ideal Solution (TOPSIS) and Combined Compromise Solution (CoCoSo) were chosen to classify the students given their ease of application. We chose these four multi-criteria decision-making methods as they are widely applied in several fields [11] [12] [13] [14] [15] as well as their ability to resolve several cases of multi-criteria problems [16]-[23]. To study rank correlation, we used Kendall's rank correlation coefficient. This is how we applied MIRA to obtain the final ordering of students.

Thus, this article is structured as follows: first, we will present the MIRA method algorithm. Then, the second part is devoted to present the mode of selection of students thanks to the quota of available accommodation at the university for an academic year. The third part details the design and operation of the SAGeLogE software. The last part will be dedicated to the experimentation of SAGeLogE on the site of the Toamasina University follow up the extraction of the results. Finally, we will end this research with a discussion and conclusion.

2. Literature Review

Over the past two decades, discussion on the subject of student accommodation has intensified, focusing on student satisfaction, the way it is built, its supply on the market and its management [24]-[30]. These previous studies at various universities have shown the importance of student accommodation.

To provide opinions on the possibility of the best accommodation model, experts in the field of student housing at four higher education institutions in Bauchi State were selected [31]. The study considered student accommodation models practiced in many parts of the world. These included university-provided on-campus accommodation, off-campus accommodation, school-managed oncampus accommodation, and private off-campus accommodation. The selection criteria for these types of accommodation are academic proximity, student discipline, cost of accommodation and student safety. The aim of this study was to find out what criteria prompted students to choose their accommodation. The results showed that "academic proximity" is the most important criterion when choosing student accommodation.

Also, to highlight students' views about accommodation, a study of a model of on-campus student accommodation to guide the provision, adaptation and management of student accommodation spaces and services was carried out [32]. Thus, for students, spaces considered essential include toilets, sleeping space, kitchen, laundry and tumble dryer, infirmary, computer space and study area. These elements are all as important as the following: the existence of services such as electricity, water, security, fire safety, internet, study furniture, healthcare, generators, ventilation, maintenance, pest control, rubbish collection and cleaning. This model of student accommodation remains a challenge for universities.

To be able to manage student accommodation effectively currently, studies are focusing on the development of software. On the one hand, a description of a system supporting the management of student accommodation has been specified [33]. This system consists of housing students in special residences, each made up of several dormitories. Each building has a single gender destination, so that all the dormitories in the same building house students of the same gender. In addition, all students in each building, and therefore in each dormitory in that building, must be studying at the same undergraduate, postgraduate, or doctoral level. A dormitory is shared by several students, with the number of occupants decreasing as the level of study increases. For example, an undergraduate dormitory may be made up of 6 to 8 students, compared with 2 doctoral students. On the other hand, to solve the problem of allocating student accommodation on a university campus and streamline the decision-making process for distributing the accommodation available to each faculty, a presentation of a flexible application that performs the allocation taking into account the parameters and restrictions imposed by the university was drawn up [34]. To calculate the number of places allocated to each faculty, parameters and formulas must be entered by the user. The parameters represent the number of students, the number of places, and the number of students in their first or final year. As far as the formulas are concerned, for example for the campus of the Gheorghe Asachi Technical University in Iaşi, Romania, the formula for determining the number of places in the special-status dormitories allocated to a faculty is as follows: the total number of places in the special-status dormitories multiplied by the number of places allocated to that faculty and divided by the total number of places on the campus. In this way, the application can generate various reports and emails with the conclusions of these reports, which will be sent to the faculties.

Next, a proposal for the development of a database model and web portal for student residence enrolment management was presented [6]. The application is intended for users/students and administrators. In the process of applying for student dormitory accommodation, each student must provide data referring to academic achievement, study level, university, parents' status, household members, number of siblings and their school age, and monthly household income. There are also additional conditions that may guarantee direct allocation of accommodation in a dormitory. Once the deadline for the application process has expired, the administrator may accept or reject applications. At the end of the application process, the final ranking may be published and made accessible. Students are ranked according to the number of points they have obtained in relation to their situation. For example, if the applicant has no parents, he or she can obtain 600 additional points. If they are the child of a defender killed in the war, they can get 200 extra points. Each brother or sister adds a further 150 points. The application must also include a certain number of household residents. For household income, the number of points obtained is reduced until the total household income reaches 65% of the prescribed budget base. If the total household income is greater than 65% of the prescribed budget base, the applicant will not be awarded any points in this category.

Considering the latter case, we found that the data provided by students when entering a housing application is none other than the student accommodation allocation criteria. This led us to study the accommodation allocation conditions of a number of universities [8] [9] [10] [35]-[41]. The results of this study enabled us to identify three situations. Firstly, student housing applications are assessed according to the accommodation allocation criteria. Secondly, each university has one or more criteria for prioritizing students. In addition, the decision to allocate accommodation is made by a committee made up of members who are specific to each university. As a result, we can say that the problem of allocating student accommodation is a family of problems involving conflicting decisions using several criteria to select students. It is a multi-criteria problem. Thus, to solve it an appropriate method must be applied.

3. Research Methodology

Our aim is to apply the MIRA method to the allocation of student accommodation to obtain better student rankings. The process of applying the MIRA method is divided into three stages including the use of MCDM, verification of the rank correlation coefficients then calculation of the final ranking [42]. MIRA has two variants [42], Minimum of ranks additive (MIRA⁺) and Minimum of ranks subtractive (MIRA⁻). Throughout this article we will choose the MIRA⁺ variant because the rank correlation coefficient indicates that the used methods are positively correlated. We successively present below the chosen MCDM, the rank correlation coefficient and the MIRA⁺ method algorithms.

3.1. Multi-Criteria Decision-Making Method (MCDM)

MCDM is the process of determining the best possible solution based on established criteria and problems that are common in everyday life [43]. As mentioned previously, four methods were chosen: AHP, WSM, TOPSIS and CoCoSo. We present the algorithm of these methods below.

3.1.1. Analytic Hierarchy Process (AHP)

To prioritize the structure, the Saaty scale presented in the following **Table 1** will be useful to value the priority of the criteria and the alternatives.

Intensity of importance	Definition of importance	Explanation
1	Same	Neither of the two alternatives is preferable over the other
3	Weak	One alternative is preferred slightly over the other
5	Clear	One alternative is preferred clearly over the other
7	Strong	One alternative is preferred strongly over the other
9	Very strong	One alternative is preferred very strongly over the other
2, 4, 6, 8	Compromise	Can be used for graduation between evaluation

Table 1. Saaty scale [44].

The result of this structure prioritization will get the comparison matrix introduced by Saaty below:

$$A = \begin{bmatrix} \frac{w_1}{w_1} & \frac{w_1}{w_2} & \dots & \frac{w_1}{w_n} \\ \frac{w_2}{w_1} & \frac{w_2}{w_2} & \dots & \frac{w_2}{w_n} \\ \vdots & \vdots & \ddots & \vdots \\ \frac{w_n}{w_1} & \frac{w_n}{w_2} & \dots & \frac{w_n}{w_n} \end{bmatrix}$$
(1)

 $(w_1, w_2, \dots, w_n$ is the weights obtained by the comparison where and $\frac{W_i}{W_i} = a_{ij}$

Г

Thus, the weight of the criteria will be calculated from this comparison matrix following the process below:

• matrix normalization:

$$B = \frac{a_{ij}}{\sum_{i=1}^{n} a_{ii}}$$
(2)

 $\forall a_{ij} \in A$ and we have $b_{ij} \in \text{matrix } B$

• Sum of rows of the normalized matrix:

$$w_i = \sum_{j=1}^n b_{ij} \tag{3}$$

Now we move on to the logical consistency check. The following calculations must be made:

- medium consistency:
- matrix A weighting:

$$C = \sum_{i=1}^{n} a_{ij} w_i \quad \forall a_{ij} \in A \tag{4}$$

- clean vector:

$$\lambda_{\max} = \frac{1}{n} \sum_{i=1}^{n} \frac{c_i}{w_i}$$
(5)

• consistency index:

$$CI = \frac{\lambda_{\max} - n}{n - 1}$$
 where *n* is the number of criteria (6)

• consistency ratio:

$$CR = \frac{CI}{RI} \tag{7}$$

where *RI* is a random index, whose value will be presented in Table 2 below according to the number of criteria.

Finally, when comparing pairs, the consistency ratio (CR) must be less 0.1. Otherwise, the results could be inconsistent.

Table 2. Random index.

n	1	2	3	4	5	6	7	8	9	10
RI	0	0	0.58	0.90	1.12	1.24	1.32	1.41	1.45	1.49

3.1.2. Weighted Sum Method (WSM)

The weighted sum method combines all criteria into one scalar composite objective function using the weighted sum [45]. As a starting point, assume a judgment matrix A composed of m alternatives and n criteria.

$$A = \left(a_{ij}\right)_{m \times n} \tag{8}$$

Now, the process is as follows.

• matrix normalization: $B = \frac{a_{ij}}{\sum_{j=1}^{n} a_{ij}} \quad \forall a_{ij} \in A$ and we have

$$b_{ij} \in \text{matrix } B$$
 (9)

• normalized matrix weighting:

$$c_i = \sum_{i=1}^{n} w_i b_{ij}$$
 where w_i is the criteria weight (10)

3.1.3. Technique for Order Preference by Similarity to the Ideal Solution

TOPSIS is based on the concept that the chosen alternative should have the shortest geometric distance from the best solution and the longest geometric distance from the worst solution [46]. We always start with a judgment matrix A composed of m alternatives and n criteria cited in the formula (8). To achieve the solution, following steps must be followed [47]:

• matrix normalization:

$$B = \frac{a_{ij}}{\sqrt{\sum_{i=1}^{m} (a_{ij})^2}}$$
(11)

 $\forall a_{ii} \in A$ and we have $b_{ii} \in \text{matrix } B$

• normalized matrix weighting:

 $X_{ii} = b_{ii} w_i$ where w_i is the criteria weight (12)

• best alternative:

$$X_{i}^{b} = \max_{i=1}^{m} X_{ii}$$
(13)

• worst alternative:

$$X_{i}^{w} = \min_{i=1}^{m} X_{ii}$$
(14)

- Euclidean distance
- compared to the best alternative:

$$d_{i}^{b} = \sqrt{\sum_{j=1}^{n} \left(X_{ij} - X_{j}^{b}\right)^{2}}$$
(15)

- compared to the worst alternative:

$$d_{i}^{w} = \sqrt{\sum_{j=1}^{n} \left(X_{ij} - X_{j}^{w} \right)^{2}}$$
(16)

• similarity to worst alternative:

$$S_i = \frac{d_i^w}{d_i^w + d_i^b} \tag{17}$$

3.1.4. Combined Compromise Solution (CoCoSo)

CoCoSo is based on an integrated simple additive weighting and exponentially weighted product model [48]. After having determined the alternatives and the associated criteria with the judgment matrix A cited in the formula (8).To achieve the solution, following steps are to be followed [48]:

- matrix normalization:
- for benefit criteria:

$$b_{ij} = \frac{a_{ij} - \min a_{ij}}{\max a_{ij} - \min a_{ij}}$$
(18)

- for cost criteria:

$$b_{ij} = \frac{\max a_{ij} - a_{ij}}{\max a_{ij} - \min a_{ij}}$$
(19)

- matrix weighting:
- weighted comparability sequence:

$$S_i = \sum_{i=1}^n b_{ij} w_i \tag{20}$$

- power weight of comparability sequences:

$$P_{i} = \sum_{i=1}^{n} (b_{ij})^{w_{i}}$$
(21)

assessment scores:

$$k_{ia} = \frac{P_i + S_i}{\sum_{i=1}^{m} (P_i + S_i)}$$
(22)

$$k_{ib} = \frac{P_i}{\min P_i} + \frac{S_i}{\min S_i}$$
(23)

$$k_{ic} = \frac{\lambda(S_i) + (1 - \lambda)(P_i)}{\lambda \max S_i + (1 - \lambda) \max P_i} \quad \text{with} \quad 0 \le \lambda \le 1$$
(24)

• final score:

$$k_{i} = \left(k_{ia} + k_{ib} + k_{ic}\right)^{\frac{1}{3}} + \frac{1}{3}\left(k_{ia} + k_{ib} + k_{ic}\right)$$
(25)

3.2. Kendall's Rank Correlation

Kendall's rank correlation is used to test similarities in the order of data when ordered by quantities. It uses pairs of observations and determines the strength of the association based on the pattern of agreement and disagreement between the pairs. For our case, consider two random ranks of methods (u, v) observed

on a sample of size *i* with *i* pairs of observations (u_i, v_i) . An indication of the correlation between *u* and *v* can be obtained by ordering the values u_i in increasing order and by counting the number of corresponding values v_i not satisfying this order. Kendall's rank correlation is given by the formula below [49]:

$$r_{k} = \frac{2(N_{c} - N_{d})}{n(n-1)}$$
(26)

where:

Nc: total number of concordant pair

Nd: total number of discordant pair

n: number of alternatives

The correlation coefficient r_k is a unitless value between -1 and 1. The closer r is to zero, the weaker the linear relationship. Positive values of r_k indicate a positive correlation when the values of both variables tend to increase together. Negative values of r_k indicate a negative correlation when the values of one variable tend to increase and the values of the other variable decrease. The values 1 and -1 each represent "perfect" correlations, positive and negative respectively.

3.3. Minimum of Ranks Additive (MIRA+)

Consider the judgment matrix of the correlated ranks coming from the following multi-criteria decision-making methods [42]:

$$R = \begin{bmatrix} r_{11} & r_{12} & r_{13} & \cdots & r_{1h} \\ r_{21} & r_{22} & r_{23} & \cdots & r_{2h} \\ \vdots & \vdots & \vdots & \ddots & \vdots \\ r_{m1} & r_{m2} & r_{m3} & \cdots & r_{mh} \end{bmatrix}$$
(27)

where r_{mh} is the rank of alternative m for method *h*.

MIRA additive (MIRA⁺) is based on the sum of the ranks obtained by each alternative for all the chosen multi-criteria decision-making methods.

$$M_{m}^{+} = \sum_{h=1}^{n} r_{mh}$$
(28)

This sum of ranks will form the new score allowing to reorder the alternatives. Thus, the best alternative is the one with the minimum score. As we have the score, we can then rank the alternatives $A = (a_1, a_2, \dots, a_n)$ by prioritizing those with minimum scores in lower rank. This prioritization respects the following conditions:

- $M_1^+ < M_2^+$; Rank $a_1 < Rank a_2$
- $M_2^+ < M_1^+$; Rank $a_2 < Rank a_1$
- Else Rank $a_2 = Rank a_1$

3.4. Selection of Students by the Accommodation's Quota

Once the students are ranked using the MIRA⁺ method, we proceed to the selection of students by the accommodation quota.

The accommodation quota is a technique for equitable distribution of accommodation available within the organization responsible for allocating student housing to the establishments that make up a university. An establishment can be a faculty or an Institute within a university. The objective is to give a proportional share to each establishment of a university according to the level of study and discipline available there. This involves dividing the total number of student accommodation available for an academic year at each level of study and each existing discipline within the establishments of a university.

During our literature review, we encountered two cases of processes for calculating student accommodation applications. The first case concerns the processing of accommodation requests in a single step who use a single group of criteria. The mode of selection of students is carried out using a group of criteria allowing the students to be ranked. The second case processes accommodation requests in two stages. First, a filtering of students necessarily following basic criteria and then ranking of the latter according to social criteria.

To do this, we first need to know the overall accommodation quota (AQ_o) for an academic year which represents the accommodation available to distribute. This involves subtracting the university's accommodation capacity (ACA) by the accommodation occupied (ACO) for an academic year. The formula below gives the overall accommodation quota:

$$AQ_o = ACA - ACO \tag{29}$$

Now we can obtain the housing quota by discipline and level of study according to the two cases cited above.

3.4.1. Single Group of Criteria

To calculate the accommodation quota by discipline and level of study (AQ_{tl}) of these organizations (universities), we need the total number of accommodation requests received (AR) and the number of accommodation requests broken down by discipline and level of study (AR_{tl}) . The formula below allows you to obtain the accommodation quota by discipline and level of study (AQ_{tl}) for an organization who uses a single group of criteria:

$$AQ_{tl} = \frac{AR_{tl} \times AQ_o}{AR}$$
(30)

3.4.2. Two Groups of Criteria

To calculate the accommodation quota by discipline and level of study (AQ_d) for an organization (universities) who uses two group of criteria, we need the total number of students admitted to the first criterion group (*SA*) and the number of students admitted to the first criterion group by discipline and level of study (*SA*_{tl}). The following formula presents the calculation method:

$$AQ_{tl} = \frac{SA_{tl} \times AQ_o}{SA}$$
(31)

Once we obtain this accommodation quota by discipline and level of study, we can proceed to the selection of students. This involves selecting the students ranked by the MIRA⁺ method in relation to this number of accommodation quota by discipline and level of study. To support all these algorithms, SAGeLogE

was created. Thus, subsequently we will present how SAGeLogE selects the students receiving accommodation according to the ranking obtained by the MIRA⁺ method and the accommodation quota by discipline and level of study.

4. SAGeLogE Software

The AHP, WSM, TOPSIS, CoCoSo and MIRA⁺ methods are implemented in SAGeLogE, accompanied by the technique for calculating accommodation quota by discipline and level of study. SAGeLogE was developed for several reasons:

• store information regarding student accommodation requests in a single database,

• give the decision-maker the free choice of criteria for awarding student accommodation,

• prioritize criteria using the AHP method,

• rank students using multi-criteria decision-making methods like WSM, TOPSIS and CoCoSo,

• aggregate the ranks of MCDM using the MIRA⁺ method,

• select students according to the accommodation quota by discipline and level of study,

• edit the list of students receiving accommodation according to the preferred method (WSM, TOPSIS, CoCoSo or MIRA⁺),

• view the accommodation request statistics and the different results obtained. Thus, we present below step by step its possibilities of SAGeLogE.

4.1. Component, Design, and Development of SAGeLogE

According to the definition of a decision support system (DSS) which was mentioned by Sprague [50], a new architecture of DSS was proposed which consists of three elements including the user interface, the Database Manager System (DBMS) and the Model Base Manager System (MBMS). In 2003, a generalized architecture of DSS was proposed by Marakas [51] composed of five distinct parts including the Database Management System (DBMS), the Model Base management system (MBMS), the Knowledge Engine (KE), user interface, and users.

SAGeLogE is a software to improve the allocation of student accommodation. It is a multi-criteria decision support system (MCDSS). A MCDSS can be defined as a computerized system that helps decision makers resolve various semi-structured and unstructured decisions involving multiple attributes or multiple objectives using data, models, and multi-criteria decision support methods [52].

Thus, to keep the specificity of a MCDSS compared to a classic DSS, we proposed a structure [4] of a MCDSS taking into account of the one proposed by Marakas [51] and the definition proposed by Eom and Lee [52] by integrating a Multi-criteria Decision-making Methods Management System (MCDMMS) to classic DSS. This means that a MCDSS has six components including: Database Management System (DBMS), the Model Base management system (MBMS),

the Knowledge Engine (KE), Multi-criteria Decision-making Methods Management System (MCDMMS), user interface, and users. Therefore, the composition of SAGeLogE is presented in **Figure 1** below.

The SAGeLogE design work was carried out with the "Unified Modelling Language" tool which includes use case diagram and class diagram.

The use case diagram represents the possibility of users interacting with the system. SAGeLogE offers three possibilities to users: enter or import data, view, or display the processing results and print the various reports. The following **Figure 2** shows us this use case.

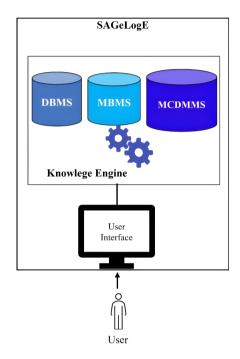


Figure 1. SAGeLogE architecture.

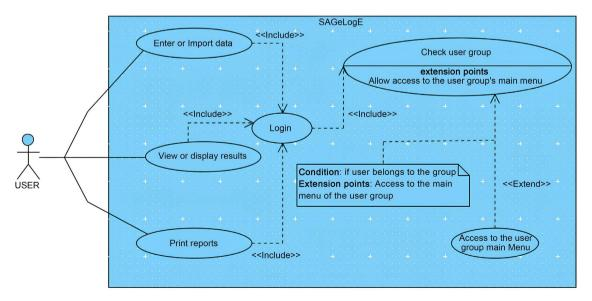


Figure 2. SAGeLogE use case diagram.

On the other hand, the class diagram describes the internal structure of SA-GeLogE. In object-oriented modelling, this class diagram is considered the most important because it is a model that represents classes and their associations. For SAGeLogE, its diagram is made up of 17 interconnected classes. Considering the student accommodation allocation management rules, we present the SAGeLogE class diagram in the following **Figure 3**.

Following the generation of the script compared to the previous class diagram, the following **Figure 4** presents the different tables of the database.

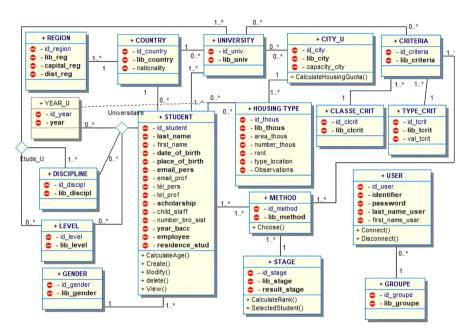


Figure 3. SAGeLogE class diagram.

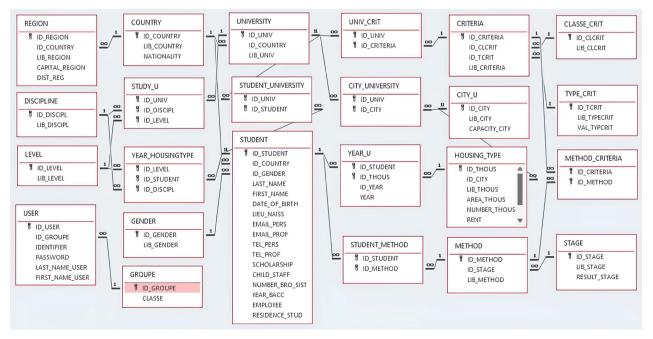


Figure 4. Relationship between SAGeLogE tables.

4.2. SAGeLogE Description

To secure data in SAGeLogE, there are four types of users including Administrator, Operator, Preparer and Decision maker. Which means, whatever the number of SAGeLogE users, they will have to group themselves into one of these four types of users. The number of members of each group is not limited. There are only four types of user groups.

In relation to these types of user's groups, there are two different functionalities: the tasks common to all users, these are the visualization and printing of the data, the results obtained and the tasks specific to each user which is the entry or data import.

The intervention of each type of user in SAGeLogE follows the protocol order that we have called "ADOP" (Administrator-Decision maker-Operator-Preparer). This means that each academic year, it is the Administrator who begins the first intervention in SAGeLogE. He enters or imports generic data such as the existing universities in a country, the existing discipline within the universities, the academic year concerned, the levels of study, the different accommodation allocation criteria in general.

Once this data is present in SAGeLogE, the Decision maker can now carry out these specific tasks including the choice of accommodation allocation criteria to be applied for an academic year and the comparison of these criteria by the AHP method to obtain their weight.

It is during the third intervention that the Preparer can enter or import the data concerning the student's situations where the identities, the discipline followed, and the accommodation requests of the students are considered.

Now we have the data that will be useful. This is how the Preparer intervenes to enter or import data concerning the study levels of each existing discipline and the different university residences followed by their accommodation capacity.

This is the reason why when using SAGeLogE, it is essential to follow this ADOP protocol order.

In relation to this situation, each user type will have to log in with their user account and password to access the specific main menu depending on the user type. **Figure 5** below shows the user authentication screen.

Once access is validated, one of the main menus shows on the figures below is displayed depending on the type of user group connected (**Figures 6-9**).

These main menus showed the different possibilities offered by SAGeLogE. Generally, there are thirty of them and are divided into three activities, namely entering, or importing data, displaying, or visualizing the results and printing the results. The difference between these main menus is the data entry, these are tasks specific to each type of user. On the other hand, visualizing and printing results are common tasks.

Now, we will present in several figures some SAGeLogE screens allowing each type of user to enter or import data to be able to use it. Also, we present a screen

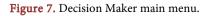
SAGeLogE
Authentication User Password Log in

Figure 5. SAGeLogE authentication.

ng	SAGELOGE Système d'Aide à la Gestion de Logements Etr	udiants"
Student's Acc User Management Country/University Country/Country/Country Country/Country/Country Country/Country Country/Country Country/Country Country/Country Country/Country Country/Country Country	experimentation Management	Support System

Figure 6. Administrator main menu.

G3	Decid1	Décideur1 Exit
	SAGeLogE "Système d'Aide à la Gestion de Logements Etu	udiants"
Entry Choice of criteria	ccommodation Management	Imprimer
Comparison of criteria by AHP	Status of requests Request statistics Accommodation quota MCDA treatment	 Weight of criteria Value of criteria Students admitted to basic tests Requests rejected Requests statistics



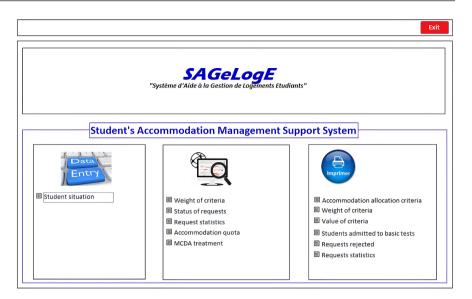


Figure 8. Operator main menu.

		Exit
	SAGELOGE "Système d'Aide à la Gestion de Logements Etu	diants"
Student's A	Accommodation Management S	Support System

Figure 9. Preparator main menu.

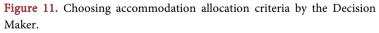
allowing you to visualize the rank result of the students from each multi-criteria decision-making method installed there and the rank obtained by the MIRA method. At the same time, this last screen also gives the possibility of selecting students receiving accommodation according to the accommodation quota technique by discipline and level of study using multi-criteria decision-making methods and the MIRA method. Let's share through the screens presenting data entry for each type of user. **Figure 10** below shows us the screen allowing the Administrator to enter the different criteria for allocating existing student accommodation according to the literature.

Once the different accommodation allocation criteria are entered into SAGe-LogE, the Decision Maker can select the criteria to apply and assign values to each criterion. The following Figure 11 shows this possibility.

student Acc	commodation Allocation Criteria
Id_criteria 👻	Description
ADE	Admission to the exam
AGE	Age according to level of study
ANE	School year
BOU	Fellow Student
CF	Composition of the student's family of origin
СР	Capacité physique
DAT	Date of demand
DD	Distance from home
EC	Number of dependent children of parent
INS	Educational registration
LTP	Parent's workplace
NAT	Nationality

Figure 10. Entering accommodation allocation criteria by the Administrator.

* ~		Classification Basic criteria	~		₽•	
	<u>teria</u>	∠ Id_criteria →	Description			•
	ale		Description	Ţ	Value	



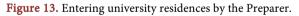
When the allocation criteria are entered into SAGeLogE, the Operator can now enter data concerning the students' situation. Figure 12 below shows this input screen.

As we have almost all the data, the Preparator can enter information concerning university residences managed by universities or organizations responsible for allocating student accommodation. **Figure 13** below shows this screen.

	<u>Student s</u>	ituation 📭
Study		Social
Bacc. year		Fellow Student
Academic year	~	Accommodation requested
Discipline	✓	Employee NON
Level	✓	Family
Passing		Number brothers/sisters
Registered		Orphan
Marital status —		Parent's workplace
d_number		
ivility	✓	Contact
AST NAME		Email@
irst name		Tel.
apacity	~	Address
Birth		
ate		Region
lace		
lationality		Delete 🏘 🔹 🕨 New

Figure 12. Entering the student situation by the Operator.

	y campus blishment CROUS Occitanie	v	P *
	CROUS CROUS Occitanie	0	
Residence	/ Id_residence - *	Residence	· · · · · · · · · · · · · · · · · · ·
Туре	<pre>// Id_type Accommodation - Area · *</pre>	Ability - Rent	Observations



All data are currently available. It is possible for all users now to visualize the processing of the students' ranking result by the multi-criteria decision support methods and then by the MIRA method. Also, the visualization of students receiving accommodation selected by the quota calculation technique by discipline and level of study is available from Figure 14 below.

5. Experimentation and Research Results

The SAGeLogE experiment was carried out on the site of Université de Toama-

sina. In Madagascar, student accommodation is normally managed by an organization under technical supervision and attached to the Ministry responsible for higher education and Scientific Research called Regional Center for University Works (CROU). However, the CROU exist only in the capital of Madagascar. Thus, for all other Regions, a department or service attached to the University Presidency manages student accommodation. So, in the case of the Université de Toamasina, student accommodation is the responsibility of a directorate of university works (DOU) attached to the Presidency of the university.

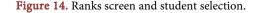
We noted that the tasks of the leaders at the University Presidency are heavy accompanied by this management of student accommodation allocation caused by the absence of a CROU. So, it is the reason why we chose the Université de Toamasina as the first SAGeLogE experimentation site. The aim is to recommend the use of SAGeLogE to support decision-makers at the Université de Toamasina during their decision-making process for the student accommodation allocation.

For this experiment we will present the processing accommodation requests, the experiment data and the results according to SAGeLogE.

5.1. Processing Accommodation Requests

The Université de Toamasina is one of the organizations that processes student accommodation requests in two stages. Firstly, students are tested against basic criteria. At this point, they will need to meet all these criteria to move on to the second treatment process. If one or more criteria are not met by students, their applications will be rejected. Only students who have fulfilled all the basic criteria will move on to the next stage. **Table 3** below presents these basic criteria and the admission requirement.

Rank and selection of students
Choice: discipline and level
Discipline
Level
Performance Matrix
Rank of students
Choosing a method WSM TOPSIS CoCoSo MIRA+
Student selection
Choosing a method WSM TOPSIS CoCoSo MIRA+



Basic criteria	Admission requirement
Admission to exam	Admitted
Educational registration	Registered
Nationality	Malagasy
Professional situation	Unemployed
Age according to level of study	$L1 \leq 24; L2 \leq 26; L3 \leq 20; M1$ and $M2 \leq 30$

Table 3. Basic criteria and admission requirement.

The second stage of processing accommodation requests concerns the application of social criteria. This involves ranking students according to the values of social criteria by implementing multi-criteria decision-making methods. Firstly, the AHP method to hierarchize the criteria. Secondly, the WSM, TOPSIS and CoCoSo methods to rank the students according to the specificity of each method. Thirdly, the MIRA method to aggregate the ranks obtained by the multi-criteria decision support methods. **Table 4** below presents the social criteria and their values.

5.2. Experiment Data

The data relates to the 2018-2019 academic year, for which the number of student accommodation requests received is 2026. These accommodation requests are distributed by discipline and level of study within the Université de Toamasina over this academic year. The following **Figure 15** presents the distribution of accommodation requests in SAGeLogE.

All these 2026 accommodation requests are entered into SAGeLogE with student information for each request. From the "Status of requests" object in the users' main menu, it's possible to view the status of accommodation requests. Once choosing this object, the screen in **Figure 16** below is displayed to access the various information on the housing request.

Thus, this screen provides two viewing possibilities: the general situation (to view all request situation) and the situation by discipline and level of study (to see the details of request situation). For example, for accommodation requests received, if we click on button number 5 in the general situation column (see **Figure 13**), we obtain the list of 2026 housing requests received. The following **Figure 17** presents the extract from the list of these 2026 housing requests received.

For the second possibility of viewing the list, it is a matter of choosing the discipline and the level of study from **Figure 16** below. Then in the Discipline Level column, choose button number 1 and the list is displayed. For example, the chosen discipline is Law and the level of study is M2, the list of thirty requests is displayed as shown in **Figure 18** below.

As the data available in SAGeLogE, we can move on to the different results obtained.

Social criteria	Value	
PC^1	Normal = 5; Disability = 10	
OP ²	None = 5; Father or Mother = 10; Father and Mother = 15	
PW^3	University = 10; Other = 5	
DR^4	By mileage	
DC^5	By number	

Table 4. Social criteria and value.

by discipline and level of stu	dy			Į.	
DISCIPLINE	L1	L2	L3	M1	M2
Anthropology	8	11			
Economic Sciences	95	131	76	116	
Environmental Sciences and Sustainable Developmen	34	19	5	10	
French studies	13	42	9	6	6
Geography	51	66	44	16	14
History	42	44	45	51	9
Law	101	68	48	90	30
Management Science	156	147	70	83	
Mathematics, Computer Science and Applications	35	29	12	21	
Medicine	4				
TOTAL	582	599	344	432	69

Figure 15. Accommodation requests distributed by discipline and level of study.




Figure 16. Status of requests.

¹Physical capacity of student.

²Orphanage situation of the student's parent.

³Parent's workplace.

⁴Distance of student's main residence from university.

⁵Number of dependent children of the parent.

<u>Acco</u>	mmodation	n request	receiv	ved	2 026					Į	μ ,		
Student •	discipline •	Birth 🔹	Level •	Васс. •	Registered •	Admitted •	Nationality .	Scholarship •	Distance Km 🔸	Capacity .	Children •	Work place •	Orphanage
L1ANT01	Anthropology	10/07/2000	L1	2017			Malagasy		1465	Normal	2	Other	None
L1ANT02	Anthropology	05/02/1998	L1	2017			Malagasy		100	Normal	3	Other	Mother
L1ANT03	Anthropology	14/04/1997	11	2017		\checkmark	Malagasy		102	Normal	2	Other	None
L1ANT04	Anthropology	06/11/2001	1	2017			Malagasy		399	Normal	2	University	None
L1ANT05	Anthropology	31/03/1996	L1	2017		\checkmark	Malagasy		1436	Disability	2	Other	None
L1ANT06	Anthropology	29/03/1998	11	2017			Malagasy		100	Normal	3	Other	Father
L1ANT07	Anthropology	23/06/1997	11	2017			Malagasy		923	Normal	4	Other	None
L1ANT08	Anthropology	16/08/1994	1	2017			Malagasy		605	Normal	3	Other	None
L1DRO01	Law	03/06/1997	L1	2017			Malagasy		1465	Normal	4	University	None
L1DRO02	Law	23/09/1999	11	2017			Malagasy		350	Normal	2	Other	Father
L1DRO03	Law	10/06/1998	11	2017			Malagasy		757	Normal	3	Other	Father
1DRO04	Law	04/05/1998	Ц	2017			Malagasy		707	Normal	3	Other	None
L1DRO05	Law	26/10/1996	11	2017			Malagasy		1436	Normal	1	Other	Father
L1DRO06	Law	13/09/1999	Ц	2017			Malagasy		102	Normal	5	Other	None
L1DRO07	Law	01/09/1999	L1	2017			Malagasy		100	Normal	3	Other	None
L1DRO08	Law	16/03/2001	Ц	2017			Malagasy		1436	Normal	3	Other	None
1DRO09	Law	04/09/1995	L1	2017			Malagasy		100	Normal	3	Other	None
1DRO10	Law	23/01/1998	Ц	2017			Malagasy		100	Normal	2	Other	Father
1DRO100	Law	01/11/1995	L1	2017			Malagasy		399	Normal	4	Other	None
1DR0101	Law	08/02/1994	11	2017			Malagasy		100	Normal	5	Other	None
L1DRO11	Law	21/09/1998	11	2017			Malagasy		100	Normal	2	Other	Mother
1DRO12	Law	22/12/1997	11	2017			Malagasy		1436	Normal	1	Other	None
L1DRO13	Law	03/01/1999	11	2017			Malagasy		102	Normal	4	Other	None
1DRO14	Law	25/01/2000	11	2017			Malagasy		923	Normal	4	Other	None
1DRO15	Law	16/08/1998	11	2017			Malagasy		100	Normal	5	Other	None
L1DRO16	Law	20/04/1994	11	2017			Malagasy		923	Normal	7	Other	None
1DRO17	Law	25/04/1997	11	2017			Malagasy		100	Normal	2	Other	None
100010	Low	10/10/1001	11	2017			Malagary		100	Normal	n	Other	Nono

Figure 17. Extract from the 2,026 accommodation requests received in SAGeLogE.

	Leve	I M2												
		Acc	ommodatio	n requests	received	30								
Student	-1	Birth -	Nationality -	Registered -	Admitted -	Bacc	Employee -	Capacity	- Distance Km -	Children -	Workplace	- Orphenage -	Scholarship -	Ge
M2DRO01	-	19/06/1991	Malagasy			2013	NON	Normal	100	3	Other	None		Male
W2DRO02	1	22/04/1994	Malagasy			2013	NON	Normal	923	2	Other	None	\checkmark	Mal
M2DRO03	3	31/10/1991	Malagasy			2013	NON	Normal	605	2	Other	None	\square	Male
VI2DRO04	(06/04/1992	Malagasy			2013	NON	Normal	100	2	Other	None		Fem
M2DRO05	(01/03/1991	Malagasy	\checkmark	\checkmark	2013	NON	Normal	399	2	Other	None	\checkmark	Fem
M2DRO06	(08/09/1989	Malagasy	\checkmark		2013	NON	Normal	923	2	Other	None	\checkmark	Male
M2DRO07	3	80/12/1992	Malagasy			2013	NON	Normal	1436	2	Other	Mother		Fem
M2DRO08	1	1/07/1993	Malagasy			2012	NON	Normal	100	Э	Other	None		Male
VI2DRO09	(01/12/1993	Malagasy			2013	NON	Normal	102	Э	Other	None	\checkmark	Fem
M2DRO10	:	2/01/1992	Malagasy			2013	NON	Normal	923	1	Other	None		Male
M2DRO11	(1/04/1995	Malagasy			2013	NON	Normal	100	1	Other	Mother		Fem
M2DRO12	1	28/04/1993	Malagasy			2013	NON	Normal	100	2	Other	None		Fem
M2DRO13		15/04/1994	Malagasy			2013	NON	Disability	1465	2	Other	None	\checkmark	Fem
M2DRO14	:	15/04/1991	Malagasy			2013	NON	Normal	100	З	Other	None		Male
M2DRO15	1	21/01/1994	Malagasy			2013	NON	Normal	102	Э	Other	None		Male
M2DRO16	1	20/07/1994	Malagasy			2013	NON	Normal	100	4	Other	None		Male
M2DRO17	3	21/02/1992	Malagasy			2013	NON	Normal	100	5	Other	None		Male
M2DRO18		20/10/1992	Malagasy			2012	NON	Normal	100	Э	Other	Father		Male
M2DRO19	(01/01/1992	Malagasy			2013	NON	Normal	100	Э	Other	None		Male
M2DRO20	1	28/06/1990	Malagasy			2013	NON	Normal	399	Э	Other	None		Male
M2DRO21		7/05/1992	Malagasy			2013	NON	Normal	100	З	Other	None		Fem
M2DRO22	:	25/03/1992	Malagasy			2013	NON	Normal	100	5	Other	Father		Fem
M2DRO23	(4/09/1993	Malagasy			2013	NON	Normal	923	2	University	None		Male
W2DRO24	1	29/09/1995	Malagasy			2011	NON	Normal	100	4	Other	None		Fem
M2DRO25	:	3/11/1990	Malagasy			2013	NON	Normal	100	з	Other	None		Ferr
M2DRO26		2/08/1992	Malagasy			2013	NON	Normal	100	2	Other	None		Ferr
M2DRO27	3	21/11/1993	Malagasy			2013	NON	Normal	100	Э	Other	None		Fem
M2DRO28	(5/04/1994	Malagasy			2013	NON	Disability	100	2	Other	None		Fem
M2DRO29	3	0/08/1992	Malagasy			2013	NON	Normal	100	4	Other	None		Ferr
M2DRO30		6/06/1992	Malagasy			2013	NON	Normal	399	2	Other	None		Fem

Figure 18. List of 30 accommodation requests received in M2 Law.

5.3. Experiment Results

We successively present the results obtained during the SAGeLogE experimenta-

tion namely the result of the test for the basic criterion, the hierarchy of social criteria by the AHP method, the ranking of students by the WSM, TOPSIS and CoCoSo methods according to the social criteria, the final rank by the MIRA⁺ method, the accommodation quota by mention and level of study and the selection of student beneficiaries of accommodation.

5.3.1. Result of the Test for the Basic Criterion

After applying the test to the basic criterion (see **Table 3**), two situations are obtained including admitted students to the basic criterion and rejected accommodation requests. Thus, of the 2026 accommodation requests received, 1804 students met all the basic criteria, therefore their accommodation requests are received, and 222 students did not meet one or more basic criteria, therefore their accommodation requests were rejected. **Table 5** below presents these situations.

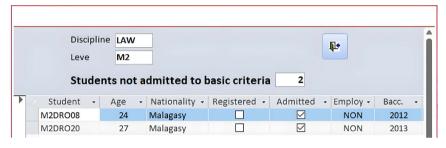
Table 5. Summary of requests by discipline and level of study.

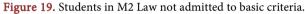
Discipline	Level	Received	Accepted	Rejected	Discipline	Level	Received	Accepted	Rejected
	L1	95	80	15	Anthropology	L1	8	8	0
Economic	L2	131	121	10	Anthropology	L2	11	10	1
Sciences	L3	76	71	5		L1	101	79	22
	M1	116	101	15		L2	68	62	6
Environmental	L1	34	29	5	Law	L3	48	43	5
Sciences and	L2	19	18	1		M1	90	77	13
Sustainable	L3	5	5	0		M2	30	28	2
Development	M1	10	9	1		L1	156	143	13
	L1	13	10	3	Management	L2	147	143	4
	L2	42	34	8	Science	L3	70	61	9
French studies	L3	9	7	2		M1	83	81	2
	M1	6	5	1	Mathematics,	L1	35	27	8
	M2	6	6	0	Computer	L2	29	26	3
	L1	51	49	2	Science and	L3	12	11	1
	L2	66	47	19	Applications	M1	21	16	5
Geography	L3	44	40	4	Medicine	L1	4	3	1
	M1	16	14	2		L1	43	41	2
	M2	14	11	3		L2	42	39	3
	L1	42	36	6	Philosophy	L3	35	31	4
	L2	44	39	5		M1	39	37	2
History	L3	45	41	4		M2	10	9	1
	M1	51	48	3	TOTA	L	2026	1804	222
	M2	9	8	1					

Now, let's take the case of M2 Law students who are among the thirty requests received. The previous **Table 4** shows us that 28 requests for student accommodation are accepted compared to 2 requests rejected. We will present in successive figures the list of the 2 students who did not fulfil the basic criteria (**Figure 19**) and the list of the 28 students who fulfil them (**Figure 20**).

We noticed that these 2 students did not meet one of the basic criteria because they are not registered in M2. This is why their requests for student accommodation are rejected because all the basic criteria must be met for the requests to be accepted.

28 accommodations applications were accepted because the students meet all the basic criteria.





		Discipline LAW				
		Level M2			P	•
		Students ad	mitted to ba	sic criteria	28	
Student -	Age	 Nationality - 	Registered -	Admitted -	Employee 🗸	Bacc.
M2DRO01	26	Malagasy			NON	2013
M2DRO02	23	Malagasy		\checkmark	NON	2013
M2DRO03	26	Malagasy	\checkmark	\checkmark	NON	2013
M2DRO04	25	Malagasy	\checkmark	\checkmark	NON	2013
M2DRO05	26	Malagasy	\checkmark	\checkmark	NON	2013
M2DRO06	28	Malagasy	\checkmark	\checkmark	NON	2013
M2DRO07	25	Malagasy	\checkmark	\checkmark	NON	2013
M2DRO09	24	Malagasy	\checkmark		NON	2013
M2DRO10	25	Malagasy	\checkmark	\checkmark	NON	2013
M2DRO11	22	Malagasy	\checkmark		NON	2013
M2DRO12	24	Malagasy	\checkmark	\checkmark	NON	2013
M2DRO13	23	Malagasy	\checkmark		NON	2013
M2DRO14	26	Malagasy	\checkmark	\checkmark	NON	2013
M2DRO15	23	Malagasy	\checkmark		NON	2013
M2DRO16	23	Malagasy	\checkmark	\checkmark	NON	2013
M2DRO17	25	Malagasy	\checkmark	\checkmark	NON	2013
M2DRO18	25	Malagasy	\checkmark	\checkmark	NON	2012
M2DRO19	25	Malagasy	\checkmark		NON	2013
M2DRO21	25	Malagasy		\checkmark	NON	2013
M2DRO22	25	Malagasy			NON	2013
M2DRO23	24	Malagasy	\checkmark	\checkmark	NON	2013
M2DRO24	22	Malagasy			NON	201
M2DRO25	27	Malagasy		\checkmark	NON	2013
M2DRO26	25	Malagasy			NON	2013
M2DRO27	24	Malagasy	\checkmark	\checkmark	NON	2013
M2DRO28	23	Malagasy			NON	2013
M2DRO29	25	Malagasy		\checkmark	NON	2013
M2DRO30	25	Malagasy			NON	2013

Figure 20. Students in M2 Law admitted to basic criteria.

We noticed that these 28 students met all the basic criteria including age less than 30 years, Malagasy nationality, admitted and registered in M2, non-employed and they obtained their baccalaureate in 2013. This is why they are admitted to the basic criterion test. Now, as we have the situation of the students admitted to the basic criteria, we can proceed to rank the students using multi-criteria decision-making methods.

5.3.2. Ranking of Students Admitted to Basic Criteria by MIRA+ Method

To be able to rank admitted students according to the basic criteria, we need the performance matrix and the weight of social criteria. This is how we will successively present how to obtain the decision matrix and the weights of the criteria to rank the students.

Performance matrix

Generally, we have 1,804 accepted accommodation requests broken down by discipline and level of study. As the processing of files is done by discipline and level of study, each discipline and level of study has its own decision matrix depending on the number of requests accepted (see Figure 16). The decision matrix is obtained from the social situation of the students. At this stage, it is the social criteria that are implemented. Remember that there are five social criteria (see Table 4). As sample, the following Figure 21 presents the social situation of the 28 students in M2 Law admitted to the basic criteria.

ocial situa	tion of st	ldents 28	Discipline	LAW	Į Į
admitted	to basic c	riteria	Level	M2	
Student -	PC -	DR -	DC 🗸	PW -	OP
M2DRO01	Normal	Atsinanana	3	Other	None
M2DRO02	Normal	Boeny	2	Other	None
M2DRO03	Normal	Vatovavy Fitovinany	2	Other	None
M2DRO04	Normal	Atsinanana	2	Other	None
M2DRO05	Normal	Alaotra Mangoro	2	Other	None
M2DRO06	Normal	Boeny	2	Other	None
M2DRO07	Normal	Sava	2	Other	Mothe
M2DRO09	Normal	Analanjirofo	3	Other	None
M2DRO10	Normal	Boeny	1	Other	None
M2DRO11	Normal	Atsinanana	1	Other	Mothe
M2DRO12	Normal	Atsinanana	2	Other	None
M2DRO13	Disability	Diana	2	Other	None
M2DRO14	Normal	Atsinanana	3	Other	None
M2DRO15	Normal	Analanjirofo	3	Other	None
M2DRO16	Normal	Atsinanana	4	Other	None
M2DRO17	Normal	Atsinanana	5	Other	None
M2DRO18	Normal	Atsinanana	3	Other	Father
M2DRO19	Normal	Atsinanana	3	Other	None
M2DRO21	Normal	Atsinanana	3	Other	None
M2DRO22	Normal	Atsinanana	5	Other	Father
M2DRO23	Normal	Boeny	2	University	None
M2DRO24	Normal	Atsinanana	4	Other	None
M2DRO25	Normal	Atsinanana	3	Other	None
M2DRO26	Normal	Atsinanana	2	Other	None
M2DRO27	Normal	Atsinanana	3	Other	None
M2DRO28	Disability	Atsinanana	2	Other	None
M2DRO29	Normal	Atsinanana	4	Other	None
M2DRO30	Normal	Alaotra Mangoro	2	Other	None

Figure 21. Social situation of students in M2 Law admitted to the basic.

In relation to this social situation, the following **Figure 22** presents the social situation in value. This is the performance matrix.

Now, we will move on to the process of calculating the weight of social criteria before proceeding with the application of multi-criteria decision-making methods.

• Weight of criteria by the AHP method

Comparing the criteria is the task of the decision-maker. This involves applying the AHP multi-criteria decision-making method. Here, the decision-maker uses the Saaty scale (see **Table 1**) to compare the social criteria against them. The following figure presents two screens: on the left gives the comparison of the criteria carried out by the decision-maker and on the right the result of the comparison which shows the weight of the criteria followed by the verification of consistencies. Once the comparison has been made by the decision-maker, simply click on the "Weight" button on the screen on the left to view the result of the weight of the criteria on the screen on the right of **Figure 23**.

	Disciplii Level Effectiv		LAV M2	V 28					Þ	
	Per	fo	rm	ance	<u>e</u> N	/lat	rix			
Stu	udent 🚽	P	0 +	DR	•	DC	•	PW	•	OP -
M2	DRO01		5	1	00		3		5	5
M2	DRO02		5	9	23		2		5	5
M2	DRO03		5	6	05		2		5	5
M2	DRO04		5	1	00		2		5	5
M2	DRO05		5	3	99		2		5	5
M2	DRO06		5	9	23		2		5	5
M2	DRO07		5	14	36		2		5	10
M2	DRO09		5	1	02		3		5	5
M2	DRO10		5	9	23		1		5	5
M2	DRO11		5	1	00		1		5	10
M2	DRO12		5	1	00		2		5	5
M2	DRO13		10	14	65		2		5	5
M2	DRO14		5	1	00		3		5	5
M2	DRO15		5	1	02		3		5	5
M2	DRO16		5	1	00		4		5	5
M2	DRO17		5	1	00		5		5	5
M2	DRO18		5	1	00		3		5	10
M2	DRO19		5	1	00		3		5	5
M2	DRO21		5	1	00		3		5	5
M2	DRO22		5	1	00		5		5	10
M2	DRO23		5	9	23		2		10	5
M2	DRO24		5	1	00		4		5	5
M2	DRO25		5	1	00		3		5	5
M2	DRO26		5	1	00		2		5	5
M2	DRO27		5	1	00		3		5	5
M2	DRO28		10	1	00		2		5	5
M2	DRO29		5	1	00		4		5	5
M2	DRO30		5	3	99		2		5	5

Figure 22. Performance matrix of the 28 students in M2 Law.

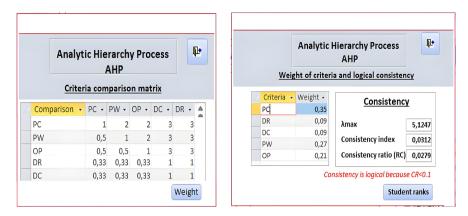


Figure 23. Comparison of criteria by AHP and its weights.

We now have all the necessary elements to rank the students. According to the MIRA⁺ method, the ranking of students using multi-criteria decision-making methods begins the process.

• Rank of students according to MCDM

As previously mentioned, we always consider the case of M2 Law students. **Figure 24** below summarizes three different screens of SAGeLogE which gives the ranks obtained respectively by the WSM, TOPSIS and CoCoSo methods.

We note that the ranks obtained by these three methods are different depending on their specificity. Before applying the MIRA⁺ method, we first check the correlation of the ranks resulting from these WSM, TOPSIS and CoCoSo methods. The following **Figure 25** presents the result of Kendall's rank correlation coefficient.

As the correlation coefficients are all positive and tend towards 1, those which mean that the WSM, TOPSIS and CoCoSo methods have the same meaning. Thus, we can apply the MIRA⁺ method.

• Rank of students using the MIRA⁺ method

The MIRA⁺ method will now aggregate the different ranks obtained by the WSM, TOPSIS and CoCoSo methods. This is a satisfactory rank compared to the difference produced by the three multi-criteria decision-making methods. The following **Figure 26** presents the rank of students in M2 Law. This rank is followed by its Kendall correlation coefficients compared to the WSM, TOPSIS and CoCoSo methods to validate the rank obtained.

• Selection of students according to the accommodation quota

Remember that we have received a total of 2026 student accommodation requests, including 222 requests rejected and 1804 requests accepted (see **Figure 16**). For the 2018-2019 academic year, the availability of accommodation to be distributed to students is 1249. However, 1249 students must be selected from among the 1804 students admitted according to the basic criteria. This is why we recommend the accommodation quota technique by discipline and level of study to fairly distribute these accommodations available to existing discipline and levels of study within the university. Thus, the following **Table 6** presents the ac-

Veighted Sum M WSM		Level Effective Quota	LAW M2 28 19	P	Technique for Order of Preference by Similarity to Ideal Solution TOPSIS	Discip Level Effecti Quota		Combi Solutio	ned Comprom on CoCoSo		Discipline Level Effective Quota	LAW M2 28 19	-
Stude	nt scoring	and ranki	ng						Students sco	ring and	ranking		
Student	- Score -	Rank	-		Students scor	ing and rar	king		Student -	Score	- Rank	-	
M2DR013	0,0549	1			Student -	Score +	Rank -		M2DRO13	9,	519 1		
M2DRO07	0,0496	Z			M2DR013	0,7832	1		M2DRO23	7,6	891 2		
M2DRO23	0,0477	3			M20R007	0,7299	2		M2DRO28	7,3	365 3		
M2DRO28	0,0425	4			M2DRO23	0,5512	3		M2DRO07	7,2	198 4		
M2DRO22	0,041	5			M2DRO06	0,5155	4		M2DRO22	6,2			
M2DRO18	0,0386	6			M2DRO02	0,5155	4		M2DRO18	5,5	083 6		
M2DRO02	0,0384	7			M2DRO10	0,5137	6		M2DRO11	4,0	395 7	_	
M2DRO06	0,0384	7			M2DRO03	0,3311	7		M2DRO02	2,	553 8		
M2DRO10	0,0372	9			M2DRO28	0,2156	8		M2DRO06	2,:	553 8		
M2DRO11	0,0362	10			M2DRO05	0,2004	9		M2DRO03	2,1			
M2DR003	0,0355	11			M2DRO30	0,2004	9		M2DR017		11 11		
M2DRO17	0,0345	12			M2DRO22	0,1563	11		M2DRO05	1,9			
M2DRO05	0,0336	13			M2DRO18	0,1432	12		M2DRO30	1,9			
M2DRO30	0,0336	13			M2DR011	0,1381	13		M2DRO24	1,7			
M2DRO24	0.0333	15			M2DRO17	0,0832	14		M2DRO16	1,7			
M2DRO16	0.0333	15			M2DRO24	0,0637	15		M2DRO29	1,7			
M2DRO29	0,0333	15			M2DRO16	0,0637	15		M2DRO09	1,7			
M2DRO09	0,0321				M2DRO29	0,0637	15		M2DRO15	1,7			
M2DRO01	0,0321				M2DRO09	0,0434	18		M2DRO10	1,5			
M2DR015	0,0321				M2DRO01	0,0434	18		M2DRO01	1,3			
M2DR019	0,0321				M2DR015	0,0434	18		M2DRO19	1,3			
M2DRO21	0.0321				M2DRO19	0,0434	18		M2DRO21	1,3			
M2DR025	0,0321				M2DRO21	0,0434	18		M2DRO25	1,3			
M2DRO27	0,0321	18			M2DRO25	0,0434	18		M2DRO27	1,3			
M2DR014	0,0321				M2DRO27	0,0434	18		M2DRO14	1,3			
M2DR012	0.0309				M2DRO14	0,0434	18		M2DRO12	0,9			
M2DR004	0,0309				M2DRO12	0,0221	26		M2DRO04	0,9			
M2DRO26	0,0309				M2DRO04	0,0221	26		M2DRO26	0,9	371 26		
1412011020	0,0303	20			M2DRO26	0,0221	26						

commodation quota by discipline and level of study in relation to the requests accepted for this academic year.

Figure 24. Rank of students by WSM, TOPSIS and CoCoSo methods.

```
Kendall's rank correlation tau
data: WSM and TOPSIS
z = 6.1024, p-value = 1.045e-09
alternative hypothesis: true tau is not equal to 0
sample estimates:
    tau
0.877193
        Kendall's rank correlation tau
data: WSM and CoCoSo
z = 6.3422, p-value = 2.265e-10
alternative hypothesis: true tau is not equal to 0
sample estimates:
     tau
0.902433
        Kendall's rank correlation tau
data: TOPSIS and CoCoSo
z = 5.4939, p-value = 3.932e-08
alternative hypothesis: true tau is not equal to 0
sample estimates:
      tau
0.7817254
```

Figure 25. Kendall's rank correlation coefficient for WSM, TOPSIS and CoCoSo.

Minimum of	Discipline	LAW	R +	
Ranks	Level	M2		
MIRA+	Effective	28		Kendall's rank correlation tau
	Quota	19		Kendall'S lank collelation tau
Students sco	ring and rank	ing		data: MIRAplus and WSM
Student •	Rank Score 🔹	Rank +1		<pre>z = 6.488, p-value = 8.696e-11 alternative hypothesis: true tau is not equal to</pre>
M2DRO13	3	1		sample estimates:
M2DRO07	8	2		tau
M2DBO23	8	2		0.9264851
M2DRO28	15	4		0.0201001
M2DRO02	19	5		
M2DRO06	19	5		Kendall's rank correlation tau
M2DRO22	21	7		
M2DRO18	24	8		data: MIRAplus and TOPSIS
M2DRO03	28	9		z = 6.2051, p-value = 5.467e-10 alternative hypothesis: true tau is not equal to
M2DRO11	30	10		sample estimates:
M2DRO30	34	11		tau
M2DRO05	34	11		0.8860776
M2DRO10	34	11		
M2DRO17	37	14		
M2DRO24	44	15		Kendall's rank correlation tau
M2DRO29	44	15		data: MIRAplus and CoCoSo
M2DRO16	44	15		z = 6.402, p-value = 1.533e-10
M2DRO09	53	18		alternative hypothesis: true tau is not equal to
M2DRO15	53	18		sample estimates:
M2DRO01	56	20		tau
M2DRO14	56	20		0.9049727
M2DRO19	56	20		
M2DRO21	56	20		
M2DRO25	56	20		
M2DRO27	56	20		
M2DRO26	78	26		
M2DRO04	78	26		
M2DRO12	78	26		

Figure 26. Rank of M2 Law students by the MIRA⁺ method and its Kendall's correlation.

Discipline	Level	Accepted	Quota	Discipline	Level	Accepted	Quota
	L1	80	55	Anthronology	L1	8	6
Economic	L2	121	84	Anthropology	L2	10	7
Sciences	L3	71	49		L1	79	55
	M1	101	70		L2	62	43
Environmental	L1	29	20	Law	L3	43	30
Sciences and	L2	18	12		M1	77	53
Sustainable	L3	5	3		M2	28	19
Development	M1	9	6		L1	143	99
	L1	10	7	Management	L2	143	99
	L2	34	24	Science	L3	61	42
French studies	L3	7	5		M1	81	56
	M1	5	3	Mathematics,	L1	27	19
	M2	6	4	Computer	L2	26	18
	L1	49	34	Science and	L3	11	8
	L2	47	33	Applications	M1	16	11
Geography	L3	40	28	Medicine	L1	3	2
	M1	14	10		L1	41	28
	M2	11	8		L2	39	27
	L1	36	25	Philosophy	L3	31	21
	L2	39	27		M1	37	26
History	L3	41	28		M2	9	6
	M1	48	33	TOTAI		1804	1249
	M2	8	6				

Table 6. Student accommodation quota by discipline and quota.

Now in relation to the rank of students obtained by the MIRA⁺ method, SA-GeLogE will select the students receiving accommodation according to this accommodation quota. If we take the case of M2 Law students, the accepted requests number 28 while the quota of available accommodation is 19. Thus, SA-GeLogE extracts the list of the first 19 students according to the ranking carried out by the MIRA⁺ method. **Figure 27** below presents the list of these students for the case of M2 Law.



List of students receiving accommodation

Selection method : MIRA+

M2 I	law				
<u>Rank</u>	<u>Student</u>	Date of Birth	FIRST NAME	LAST NAME	
1	M2DRO13	15/04/1994			
2	M2DRO23	04/09/1993			
2	M2DRO07	30/ 1 2/1992			
4	M2DRO28	05/04/1994			
5	M2DRO06	08/09/1989			
5	M2DRO02	22/04/1994			
7	M2DRO22	25/03/1992			
8	M2DRO18	20 /10/19 92			
9	M2DRO03	3 1/1 0/1991			
10	M2DRO11	01/04/1995			
11	M2DRO05	01/03/1991			
11	M2DRO30	26/06/1992			
11	M2DRO10	12/01/1992			
14	M2DRO17	21/02/1992			
15	M2DRO16	20/07/1994			
15	M2DRO24	29/09/1995			
15	M2DRO29	30/08/1992			
18	M2DRO09	01/12/1993			
18	M2DRO15	21/01/1994			

Ended this list at the number of nineteen (19) students selecte

The Head of accommodation Service

Toamasina, the The Director of University Works

Figure 27. Selection of M2 Law students receiving accommodation by MIRA⁺ method.

6. Discussion and Conclusion

6.1. Discussion

Following our literature review, universities are using the classic technique to rank students to select them. This technique is simply the sum of the marks obtained by each student according to the value of the criteria chosen by the university. This means that the students with the highest marks are placed at the top. In the case of M2 Law students, we will rank them using the classic technique used by the university. **Table 7** below shows the student performance matrix followed by their rankings using the classic method, and MIRA⁺.

Student	Performance matrix					Rank	
	PC	DR	DC	PW	OP	University	MIRA
M2DRO13	10	1465	2	5	5	1	1
M2DRO07	5	1436	2	5	10	2	2
M2DRO23	5	923	2	10	5	3	2
M2DRO02	5	923	2	5	5	4	5
M2DRO06	5	923	2	5	5	4	5
M2DRO10	5	923	1	5	5	6	11
M2DRO03	5	605	2	5	5	7	9
M2DRO05	5	399	2	5	5	8	11
M2DRO30	5	399	2	5	5	8	11
M2DRO22	5	100	5	5	10	10	7
M2DRO18	5	100	3	5	10	11	8
M2DRO28	10	100	2	5	5	12	4
M2DRO11	5	100	1	5	10	13	10
M2DRO09	5	102	3	5	5	14	18
M2DRO15	5	102	3	5	5	14	18
M2DRO17	5	100	5	5	5	14	14
M2DRO16	5	100	4	5	5	17	15
M2DRO24	5	100	4	5	5	17	15
M2DRO29	5	100	4	5	5	17	15
M2DRO01	5	100	3	5	5	20	20
M2DRO14	5	100	3	5	5	20	20
M2DRO19	5	100	3	5	5	20	20
M2DRO21	5	100	3	5	5	20	20
M2DRO25	5	100	3	5	5	20	20
M2DRO27	5	100	3	5	5	20	20
M2DRO04	5	100	2	5	5	26	26
M2DRO12	5	100	2	5	5	26	26
M2DRO26	5	100	2	5	5	26	26

Table 7. Performance matrix and students' ranks.

The DR criterion relates to the distance by kilometer that the student lives from the university. We note that the ranking technique used by the university means that only students who live a long way from the university are placed at the top of the list, regardless of the value of the other criteria. However, a problem arises because the university's policy is to give priority to students with physical disabilities. In this table, this criterion is presented by CP. Normally, according to this policy, students with a CP value of 10 are given priority. However, here we see that the M2DRO28 student is ranked 12th according to the university's method. We can therefore say that this technique does not achieve the university's policy. On the other hand, using the MIRA⁺ method, it is not only students who live far from the university (the most important DR) who are ranked first. For example, MIRA⁺ was able to recover the M2DRO28 student in 4th place even though he lives close to the university (DR = 100) compared to the other students. We can say that MIRA⁺ is more favorable than the method used by the university because the student M2DRO28 has a physical disability (CP = 10) was prioritized. The main difference between the technique used by the university and the MIRA⁺ method is that the university method aggregates the value of the criteria and ranks the students, whereas MIRA+ first applies the multi-criteria decision-making methods and aggregates the ranks obtained by the MCDM. The advantage of using the MCDM is that it allows the criteria prioritization management policy to be applied using the criteria weighting technique. This is why MIRA⁺ applies MCDM to prioritize the weight of the criteria and then the value of the criteria.

SAGeLogE offers the freedom to the decision-maker to choose the method to use among those installed there. Thus, based on the accommodation quota by discipline and level of study, the decision-maker has the choice of selecting the students receiving accommodation according to the WSM or TOPSIS or CoCoSo or MIRA⁺ method. However, this choice of method must be decided at the start of each academic year. In this article we have just presented and recommended the selection by MIRA⁺ method.

6.2. Conclusions

The SAGeLogE experimentation showed us its capacity to handle the case of accommodation allocation for the case of 2026 accommodation requests received from the University of Toamasina for the 2018-2019 academic year. These requests come from different discipline and levels of study. Two steps are applied when processing accommodation requests, including testing the basic criteria and ranking according to social criteria. The first step gave us the results that 1804 students met the basic criteria. This is how SAGeLogE begins the second stage of processing accommodation requests with the aim of ranking these 1804 students using the MIRA⁺ method. To do this, calculating the weights of social criteria by applying the AHP method is essential. Then, SAGeLogE ranks these 1804 students using the multi-criteria decision-making methods WSM, TOPSIS and Co-CoSo. We obtained different ranks according to each of these methods. So, a correlation test of these ranks was carried out applying the Kendall's rank correlation coefficient. The result gave us coefficients of 78% to 90%, which means that the WSM, TOPSIS and CoCoSo methods have the same direction of correlation. Subsequently, the MIRA⁺ method was applied to aggregate these different ranks to obtain a new compromise rank between these three methods. We then checked the correlation of the MIRA⁺ ranks compared to WSM, TOPSIS and CoCoSo by the Kendall rank correlation coefficient. Respectively, the coefficient is 93%, 89% and 90%. Thus, the rank of the MIRA⁺ method is validated.

Note that for this academic year, 1249 accommodations are available, while the number of students meeting the basic criteria is 1804. So, the accommodation quota technique by discipline and level of study was applied to share equitably these 1249 student accommodations with different discipline and levels of study at the University of Toamasina. Once the accommodation quota by discipline and level of study is calculated, SAGeLogE will select the 1249 students receiving housing according to the rank obtained by the MIRA⁺ method. Throughout this article, we have presented the case of M2 Law students to illustrate the capacity of SAGeLogE. To facilitate the reading of this processing, SAGeLogE can extract summaries in the form of diagrams to provide a visualization of the results to decision-makers (Figure 28, Figure 29).

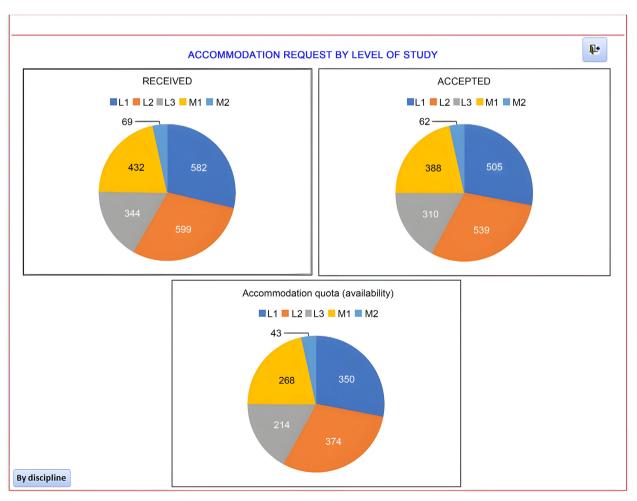


Figure 28. Summary of requests received, accepted and accommodation quota by level.

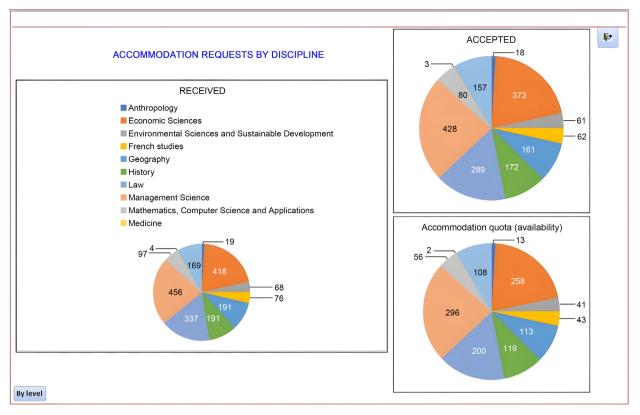


Figure 29. Summary of requests received, accepted and accommodation quota by discipline.

During this application, we noted the limit of the CoCoSo multi-criteria decision-making method. However, when one of the social criteria has the same value for all students, it is impossible to calculate the decision matrix. Also, when a student takes minimum values on all social criteria, it is impossible to obtain the assessment score k_{ib} . If one of these two cases exists, therefore the CoCoSo method can't rank the students. Thus, in the next research we will propose to correct the algorithm of the CoCoSo method.

Thus, in its future version, the newly developed method will be installed in SAGeLogE to introduce an extended version the CoCoSo method. Also, recommendation algorithms will be installed in SAGeLogE to recommend the student selection method based on the Kendall correlation coefficient.

Another prospect will be to allow decision-makers to choose the quota of student accommodation by discipline and level of study.

Conflicts of Interest

The authors declare no conflicts of interest regarding the publication of this paper.

References

- Massy, W.F. (1996) Resource Allocation in Higher Education. University of Michigan Press, Ann Arbor. <u>https://doi.org/10.3998/mpub.14347</u>
- [2] Savills (2018) Market Report 2018: Australian Student Accommodation.

https://www.savills.com.au/publications-pdf/s2ht-studentaccomreport-oct18-fa-we b.pdf

- Belghith, F., Ferry, O., Patros, T. and Tenret, E. (2021) Observation de la vie nationale étudiante: Repères 2020. <u>https://www.ove-national.education.fr/wp-content/uploads/2021/01/brochure_repe</u> res_2020-janvier-2022.pdf
- [4] Rasoanaivo, R.G. (2023) Système d'aide à la décision multicritère pour l'allocation de logements étudiants. PhD Thesis, Université de Toulouse, Toulouse. <u>https://hal.science/tel-04119898</u>
- Brown, L. (2022) Student Accommodation: National Student Accommodation Survey 2022—Results. https://www.savethestudent.org/accommodation/national-student-accommodation -survey-2022.html
- [6] Podunavac, I., Crnjac Milić, D. and Nenadić, K. (2019) Proposal for a Web Portal Managing Registration for Student Accommodation in a Dormitory. *Tehnički Glasnik*, 13, 75-80. <u>https://doi.org/10.31803/tg-20180629110602</u>
- [7] Calgary University (2015) Student Accommodation Policy of University of Calgary. https://www.ucalgary.ca/legal-services/sites/default/files/teams/1/Policies-Student-Accommodation-Policy.pdf
- Ulster University (2019) Allocation Criteria 2019/2020.
 <u>https://www.ulster.ac.uk/_____data/assets/pdf__file/0010/403759/allocation-criteria1920</u> .pdf
- [10] R.H. University of London (2018) Student Accommodation Allocation Policy 2019/20. <u>https://intranet.royalholloway.ac.uk/students/assets/docs/pdf/student-accommodati</u> on-allocation-policy-201920.pdf
- [11] Rakotoarivelo, J.-B. (2018) Aide à la décision multi-critère pour la gestion des risques dans le domaine financier. These de Doctorat, Toulouse 3, Toulouse. <u>http://www.theses.fr/2018TOU30067</u>
- [12] Nayak, V. (2018) A Survey on Multi-Criteria Decision Making Methods in Software Engineering. *International Journal of Innovative Science and Research Technology*, 3, 366-374.
 <u>https://www.academia.edu/35420903/a survey on multi criteria decision making</u> <u>methods and its applications</u>
- Hadikurniawati, W., Winarno, E. and Santoso, D.B. (2019) Purwatiningtyas: A Mixed Method Using AHP-TOPSIS for Dryland Agriculture Crops Selection Problem. 2019 3rd International Conference on Informatics and Computational Sciences (ICICos), Semarang, 29-30 October 2019, 1-5. https://doi.org/10.1109/ICICos48119.2019.8982415
- [14] Bagi, Y.S., Suyono, S. and Tomatala, M.F. (2020) Decision Support System for High Achieving Students Selection Using AHP and TOPSIS. 2020 2nd International Conference on Cybernetics and Intelligent System (ICORIS), Manado, 27-28 October 2020, 1-5. https://doi.org/10.1109/ICORIS50180.2020.9320823
- [15] Rasoanaivo, R.G. (2020) la méthode promethee pour l'aide à la décision multicritère: Application à la gestion d'attribution de logements universitaires. Report, Mémoire de dea en mathématiques, informatique et applications, Université de

Toamasina, Toamasina. https://hal.science/hal-04060112

- [16] Irfan, M., Elavarasan, R.M., Ahmad, M., Mohsin, M., Dagar, V. and Hao, Y. (2022) Prioritizing and Overcoming Biomass Energy Barriers: Application of AHP and G-TOPSIS Approaches. *Technological Forecasting and Social Change*, **177**, Article ID: 121524. <u>https://doi.org/10.1016/j.techfore.2022.121524</u>
- [17] Mojaver, M., Hasanzadeh, R., Azdast, T. and Park, C.B. (2022) Comparative Study on Air Gasification of Plastic Waste and Conventional Biomass Based on Coupling of AHP/TOPSIS Multi-Criteria Decision Analysis. *Chemosphere*, 286, Article ID: 131867. https://doi.org/10.1016/j.chemosphere.2021.131867
- [18] Tscheikner-Gratl, F., Egger, P., Rauch, W. and Kleidorfer, M. (2017) Comparison of Multi-Criteria Decision Support Methods for Integrated Rehabilitation Prioritization. *Water*, 9, Article No. 68. <u>https://doi.org/10.3390/w9020068</u>
- [19] Chourabi, Z., Khedher, F., Dhouib, A. and Cheikhrouhou, M. (2018) Multi-Criteria Decision Making in Workforce Choice Using AHP, WSM and WPM. *The Journal of the Textile Institute*, **110**, 1092-1101. https://doi.org/10.1080/00405000.2018.1541434
- [20] Fomba, S. (2018) Décision multicritère: Un système de recommandation pour le choix de l'opérateur d'agrégation. Theses, Université Toulouse 1 Capitole (UT1 Capitole), Toulouse. <u>https://hal.archives-ouvertes.fr/tel-03726764</u>
- [21] Safrizal, Tanti, L., Thanri, Y.Y., Adhar, D. and Fahrozi, W. (2019) Decision Support System Selection of Aviation Student Departments with TOPSIS Method. 2019 7th International Conference on Cyber and IT Service Management (CITSM), Jakarta, 6-8 November 2019, 1-6. https://doi.org/10.1109/CITSM47753.2019.8965375
- [22] Ulutaş, A., Popovic, G., Radanov, P., Stanujkic, D. and Karabasevic, D. (2021) A New Hybrid Fuzzy PSI-PIPRECIA-CoCoSo MCDM Based Approach to Solving the Transportation Company Selection Problem. *Technological and Economic Development of Economy*, 27, 1227-1249. <u>https://doi.org/10.3846/tede.2021.15058</u>
- [23] Choudhary, V. and Mishra, A. (2021) Analyzing the Critical Success Enablers of Industry 4.0 Using Hybrid Fuzzy AHP-CoCoSo Method. *Journal of Industrial Integration and Management*, 7, 493-514. <u>https://doi.org/10.1142/S2424862221500184</u>
- [24] Aragon, Y. (2005) Le logement étudiant à toulouse. Diagnostic. Droit et Ville, 59, 207-211. <u>https://doi.org/10.3406/drevi.2005.1879</u>
- [25] Dubet, F. and Sembel, N. (1994) Les étudiants, le campus et la ville. Le cas de bordeaux. Annales De La Recherche Urbaine, 62, 225-234. https://doi.org/10.3406/aru.1994.1798
- [26] Ducray, F. (2013) Gestion et place du crous dans le logement étudiant. These de Doctorat, Bordeaux 4, Bordeaux. <u>https://www.theses.fr/2013BOR40066</u>
- [27] Grignon, C. (2000) La vie matérielle: La question du logement. PUF. https://hal.inrae.fr/hal-02837325
- [28] Mayer, B. (2022) The Student Accommodation Sector around the World. HousingAnywhere. https://housinganywhere.com/student-accommodation-around-the-world
- [29] Spire, Z. (2018) Student Residential Accommodation and Student Engagement: A Study of Two Cases in England.
- [30] Tretiack, P. (2003) Logement étudiant: Un brin de grâce dans un monde de médiocrité.
- [31] Hammad, D., Musa, J., Rishi, A. and Ayuba, I. (2013) Criteria for the Selection of Students Accommodation Model in Nigeria Tertiary Institutions Using Analytic

Hierarchy Process. Academic Research International, 4, 550-556.

- [32] Simpeh, F. and Shakantu, W. (2020) An On-Campus University Student Accommodation Model. *Journal of Facilities Management*, 18, 213-229. <u>https://doi.org/10.1108/JFM-03-2020-0017</u>
- [33] Zhendong, J. and Moore, R. (2000) Specification of Software Systems for Managing Student Accommodation and a Research Laboratory Network. UNUIIST, Macau.
- [34] Scutariu, A. and Alexandrescu, A. (2015) Allocation Accommodation in a University Campus.
- [35] ANU (2021) Accommodation Guarantee at ANU. https://www.anu.edu.au/study/accommodation/accommodation-application-advice /accommodation-guarantee-at-anu
- [36] HKUST (2018) Hall Allocation Policy for Undergraduate Students (for Residential Year Residences). Student Housing and Residential Life, Stud. Hous. Resid. LIFE. https://shrl.hkust.edu.hk/admission-policy/ug
- [37] LSBU (2020) Accommodation Allocation Policy 2020-2021. <u>https://www.lsbu.ac.uk/__data/assets/pdf_file/0004/263146/Accommodation-Alloca____tion-Policy.pdf</u>
- [38] Oxford Brookes (2023) University Halls Allocation Policy. Oxford Brookes University, Oxford.
 <u>https://www.brookes.ac.uk/getmedia/7e658905-88ea-4fe8-b9a7-3918ea4e87d5/accommodation-allocation-policy.pdf</u>
- [39] Savills (2021) Operational Capital Markets: Australian Student Accommodation 2021. <u>https://pdf.savills.asia/asia-pacific-research/australian-research/australia-student-ac commodation/savills-student-accommodation-research-report-dec-2021.pdf</u>
- [40] Warwick (2022) Accommodation Allocation Policy 2022/2023. <u>https://warwick.ac.uk/services/accommodation/studentaccommodation/apply/22/n</u> <u>ew/allocation_policy_22.pdf</u>
- [41] York St John University (2023) Allocation Policy for Student Accommodation. https://www.yorksj.ac.uk/media/content-assets/accommodation/documents/23.24-Allocation-Policy.pdf
- [42] Rasoanaivo, R.G. and Zaraté, P. (2024) A Rank Aggregating Method Based on Several Multi-Criteria Methodologies "Minimum of Ranks": A Case Study for Student's Room Allocation. *International Journal of Decision Support Systems*, 5, 75-101. https://doi.org/10.1504/IIDSS.2024.137246
- [43] Jahan, A., Edwards, K.L. and Bahraminasab, M. (2016) 4. Multi-Criteria Decision-Making for Materials Selection. In: Jahan, A., Edwards, K.L. and Bahraminasab, M., Eds., *Multi-Criteria Decision Analysis for Supporting the Selection of Engineering Materials in Product Design*, 2nd Edition, Butterworth-Heinemann, Oxford, 63-80. <u>https://doi.org/10.1016/B978-0-08-100536-1.00004-7</u>
- [44] Saaty, T.L. (1977) A Scaling Method for Priorities in Hierarchical Structures. *Journal of Mathematical Psychology*, 15, 234-281. https://doi.org/10.1016/0022-2496(77)90033-5
- [45] Zadeh, L. (1963) Optimality and Non-Scalar-Valued Performance Criteria. *IEEE Transactions on Automatic Control*, 8, 59-60. https://doi.org/10.1109/TAC.1963.1105511
- [46] Hwang, C.-L. and Yoon, K. (1981) Multiple Attribute Decision Making. Springer, Berlin. <u>https://doi.org/10.1007/978-3-642-48318-9</u>

- [47] Hwang, C.-L., Lai, Y.-J. and Liu, T.-Y. (1993) A New Approach for Multiple Objective Decision Making. *Computers & Operations Research*, 20, 889-899. https://doi.org/10.1016/0305-0548(93)90109-V
- [48] Yazdani, M., Zaraté, P., Kazimieras Zavadskas, E. and Turskis, Z. (2019) A Combined Compromise Solution (CoCoSo) Method for Multi-Criteria Decision-Making Problems. *Management Decision*, 57, 2501-2519. https://doi.org/10.1108/MD-05-2017-0458
- [49] Kendall, M.G. (1938) A New Measure of Rank Correlation. *Biometrika*, **30**, 81-93. https://doi.org/10.1093/biomet/30.1-2.81
- [50] Sprague, R.H. (1980) A Framework for the Development of Decision Support Systems. *MIS Quarterly*, 4, 1-26. <u>https://doi.org/10.2307/248957</u>
- [51] Marakas, G.M. (2003) Decision Support Systems in the 21st Century. Prentice Hall, New York.
- [52] Eom, H.B. and Lee, S.M. (1990) Decision Support Systems Applications Research: A Bibliography (1971-1988). *European Journal of Operational Research*, **46**, 333-342. <u>https://doi.org/10.1016/0377-2217(90)90008-Y</u>

Biographical Notes

Rôlin Gabriel Rasoanaivo is a Doctor in Computer Science. He obtained his Master's degree in Mathematics, Computer Science and Applications in 2020 at the Université de Toamasina in Madagascar. He also obtained a second Master's degree in Management from the Nation Center or Tele-education of Madagascar (CNTEMAD) in 2021. His PhD in 2023 was delivered by the Université Toulouse Capitole in collaboration with the Laboratory "Institut de Recherche en Informatique de Toulouse" (IRIT) in France. His field of research focuses to the application of multi-criteria methods of decision-making, to the development of decision support systems and to recommendation systems.

Pascale Zaraté is a Professor at the Toulouse Capitole University, France. She conducts her research at the IRIT Laboratory and the Chair in the Artificial Intelligence Department. She holds a PhD at the University Paris Dauphine, Paris in 1991 and Habilitation to Conduct Research at the Institute National Polytechnic Toulouse. His current research interests include decision support systems, cooperative decision-making, and group decision making.