

Toward topology optimization of hybrid-excited electrical machines using recursive material interpolation Théodore Cherrière

▶ To cite this version:

Théodore Cherrière. Toward topology optimization of hybrid-excited electrical machines using recursive material interpolation. 15th International Conference on Scientific Computing in Electrical Engineering, Mar 2024, Darmstadt (Germany), France. hal-04501017

HAL Id: hal-04501017 https://hal.science/hal-04501017

Submitted on 12 Mar 2024

HAL is a multi-disciplinary open access archive for the deposit and dissemination of scientific research documents, whether they are published or not. The documents may come from teaching and research institutions in France or abroad, or from public or private research centers. L'archive ouverte pluridisciplinaire **HAL**, est destinée au dépôt et à la diffusion de documents scientifiques de niveau recherche, publiés ou non, émanant des établissements d'enseignement et de recherche français ou étrangers, des laboratoires publics ou privés.



Distributed under a Creative Commons Attribution 4.0 International License



Toward topology optimization of hybrid-excited electrical machines using recursive material interpolation

RICAMMANNICATIONAL AND APPLIED MATHEMATICS



Théodore Cherrière (theodore.cherriere@ricam.oeaw.ac.at)

Introduction

Topology optimization is a promising tool for designing innovative electromagnetic actuators, overcoming engineers' preconceptions [1]. A common approach relies on a so-called **density field** $\rho \in \mathcal{L}^{\infty}(\Omega)$, defining the material properties in each point of the design domain Ω through a differentiable interpolation as illustrated in Figure 1. The problem to solve is

$$\begin{array}{ll} \mathsf{Minimize} & f(a(\rho)) \\ \mathsf{Subject to} & \rho: \Omega \to \mathcal{D}, \end{array} \end{array} \tag{2}$$

with f the cost function that depends explicitly on the physical state $a \in \mathcal{H}_0^1(\Omega)$, which itself depends implicitly on the design variable ρ by solving the 2D magnetostatic equation [2]:

Numerical Experiments

The design region is **one magnetic pole** of the rotor. We consider 16 candidate materials: iron, air, positive and negative DC conductors, and 12 orientations of PM. Since hybrid excitation is a combination of PM and WF, we solve the following optimization problem:

Find
$$\rho^* = \max_{\rho \in \mathcal{D}} \frac{\gamma + 1}{2} \phi^+(a(\rho)) - \frac{\gamma - 1}{2} \phi^-(a(\rho)),$$
 (5)

with $\gamma \in [-1, 1]$ a **hybridization ratio**, ϕ^+ and ϕ^- the **outward fluxes** produced by the reter note when the feeding current is positive and possible respectively. The amplitude of

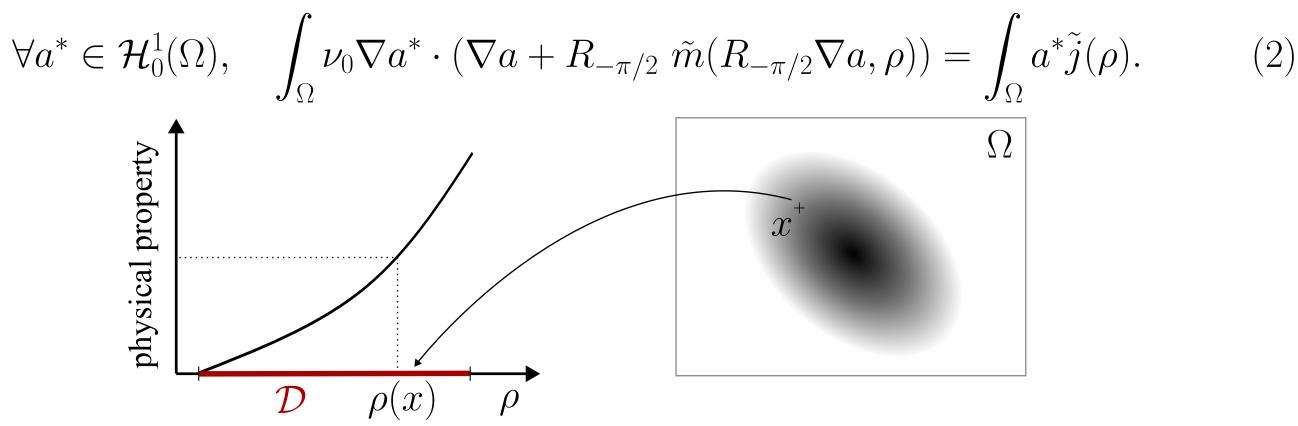


FIGURE 1: Principle of the density-based approaches: material property mapping.

This approach can handle multiple materials by **extending the dimension** of the interpolation domain \mathcal{D} . Available domains in the literature are **hypercubes** of any dimension [**3**], and **convex polytopes** up to dimension 3 that are necessary to optimize multiphased stators [**4**]. This dimension limit comes from the difficulty of imposing **box-type constraints** on non-rectangular domains. It prevents considering additional material natures as in **hybrid-excited electrical machines**, that aim to combine the flexibility of wound-field (WF) excitation with the efficiency of permanent magnets (PM) for traction applications [**5**].

Interpolation scheme

Each material *i* is associated with one of the n_m vertices of \mathcal{D} . The interpolations of the current density *j* and the field-dependent magnetic polarization *m* are built using **generalized barycentric coordinates** ω_i [4], verifying the partition of unity and linear completeness:

rotor pole when the feeding current is positive and negative, respectively. The amplitude of the current is set to $10 \,\text{A}/\text{mm}^2$ and the remanence of the PM to $1 \,\text{T}$. The optimizations are performed for several γ and 3 different interpolation domains represented in Figure 3.

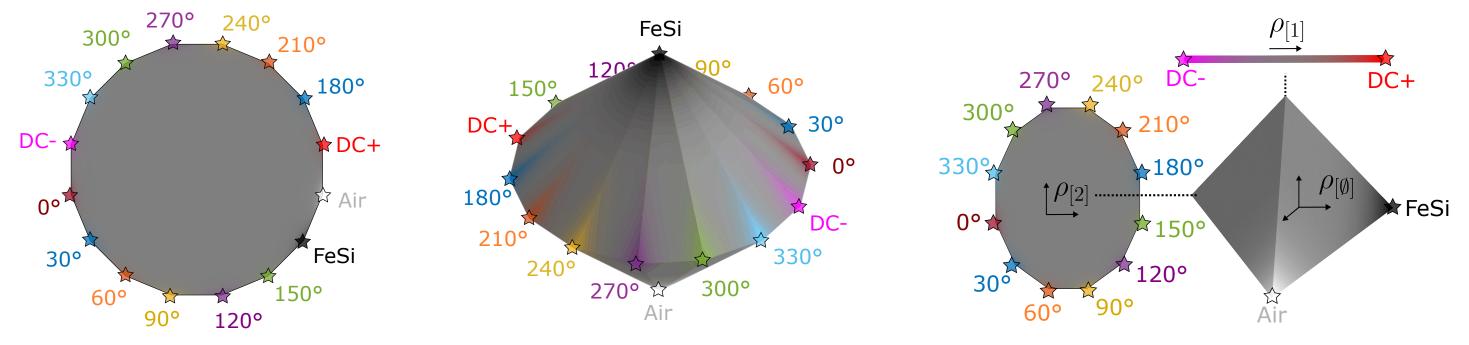
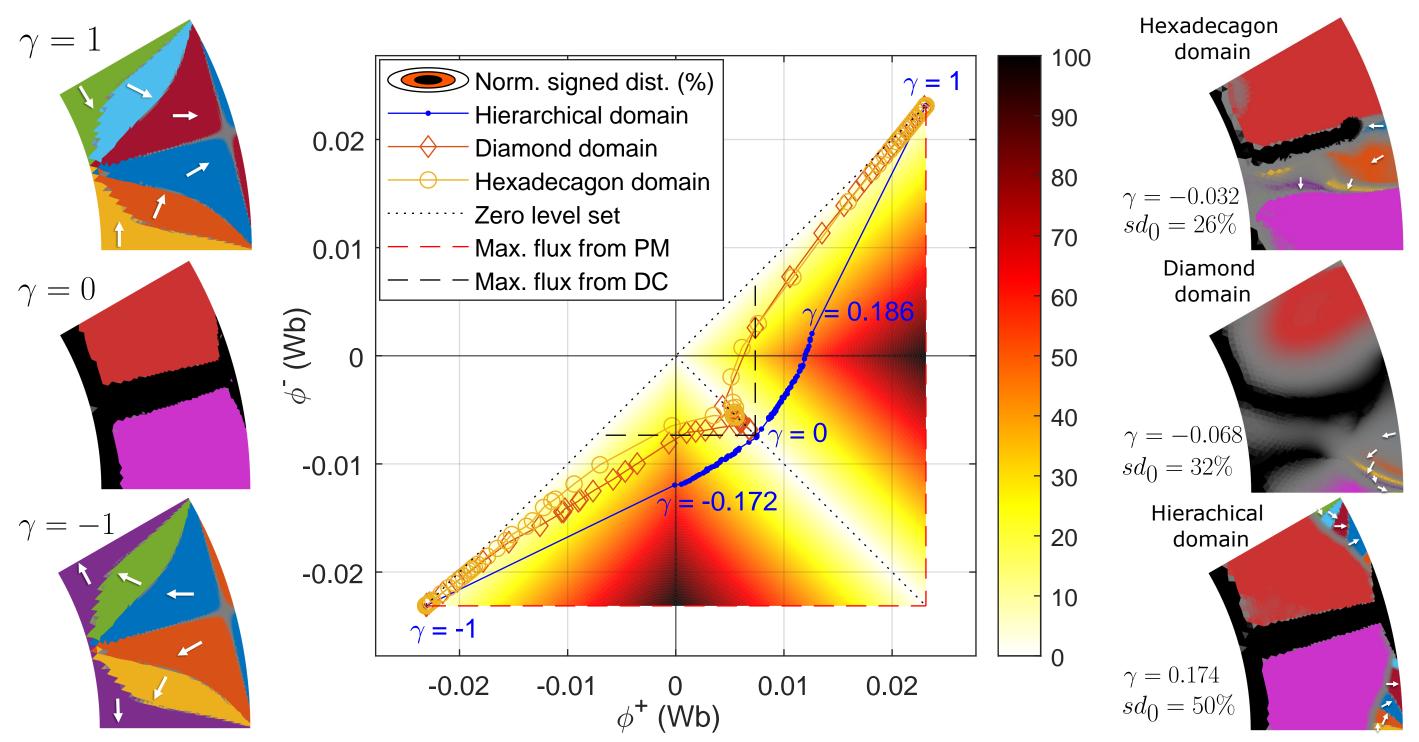


FIGURE 3: Different types of interpolation domains and their color scale: hexadecagon (left), diamond (center) and hierarchical domain (right).

As shown in Figure 4, the flux is maximized in only one direction when $\gamma = \pm 1$, leading to PM **Halbach arrays** [8]. When $\gamma = 0$, the flux is inverted with the DC current, so a **wound** rotor is obtained. Intermediate γ values lead to **parallel hybrid-excited** topologies. The normalized signed distance sd_0 to $|\phi^+| = |\phi^-|$ is used to assess the designs.



$$\tilde{j}(\rho) = \sum_{i=1}^{n_m} \omega_i(\rho) j_i, \qquad (3a) \qquad \qquad \tilde{m}(\rho, b) = \sum_{i=1}^{n_m} \omega_i(\rho) m_i(b). \qquad (3b)$$

This formalism can be extended to consider an *interpolation of interpolations*, i.e., to define a **hierarchy** of interpolation domains. The **projection** on such a structure comes down to the *projection on each subdomain*, which is easy to handle in a **projected gradient** scheme. From the computation side, this structure is a **rooted tree** \mathcal{T} , the branches being **products** by the shape functions and the nodes being **sums**. Using Neveu's labeling [**6**] as illustrated in Figure 2, we define $\mathcal{C}(l) = \{[l, n], n \in \mathbb{N}, [l, n] \in \mathcal{T}\}$ the set of the children of node l.

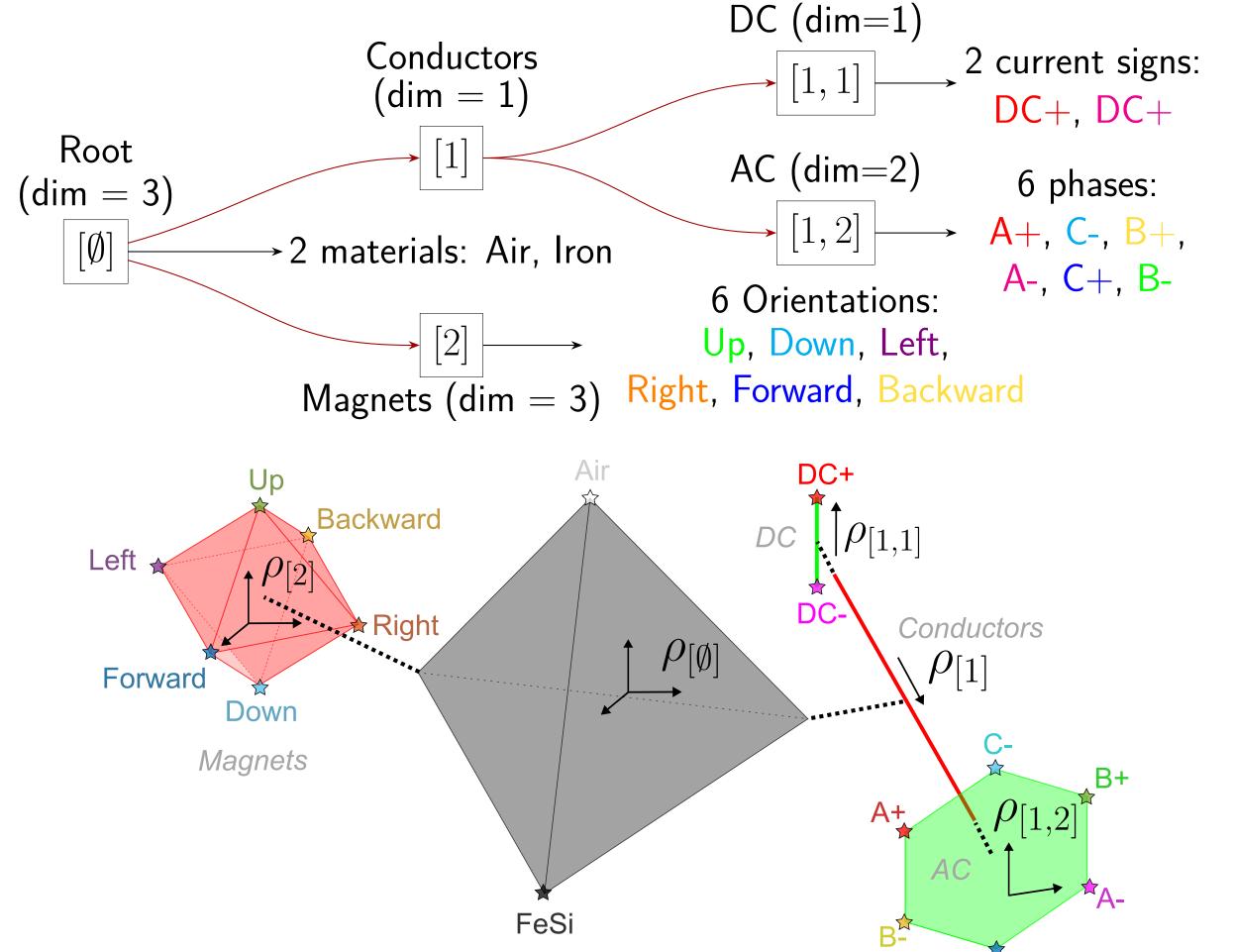


FIGURE 4: Optimized designs and performances: non-hybrid designs (left), Pareto front obtained for equally distributed γ (center), most hybridized designs with higher sd_0 (right).

The **hierarchical domain is more appropriate** since its optimized results perform better according to sd_0 , and contain fewer intermediate materials.

Conclusion and outlooks

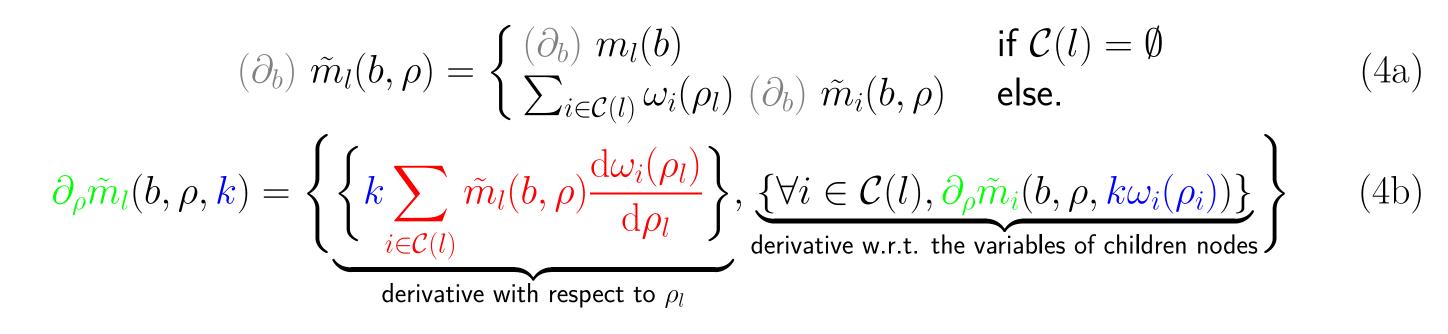
The proposed recursive domain provides **more flexibility** than the currently available domains in the literature and can be adapted to a wide variety of problems. Further research will consider the **mechanical integrity** of the rotor, as well as including **additional AC conductors** for applications such as hybrid-excited **flux-switching machines** [9].

References

[1] D. N. Dyck and D. A. Lowther, "Automated design of magnetic devices by optimizing material distribution,"

FIGURE 2: Example of a 10-D and 3-level interpolation domain between 16 materials.

Evaluating the interpolation \tilde{m}_l can be done **recursively** [7], initializing l to \emptyset and k to 1:



- IEEE Transactions on Magnetics, vol. 32, no. 3 PART 2, pp. 1188–1192, 1996.
- [2] T. Cherrière, T. Vancorsellis, S. Hlioui, et al., "A multimaterial topology optimization considering the pm nonlinearity," IEEE Transactions on Magnetics, vol. 59, no. 5, pp. 1–9, 2023.
- [3] T. Gao, W. Zhang, and P. Duysinx, "A bi-value coding parameterization scheme for the discrete optimal orientation design of the composite laminate," *International Journal for Numerical Methods in Engineering*, no. 91, pp. 98–114, 2012.
- [4] T. Cherrière, L. Laurent, S. Hlioui, *et al.*, "Multi-material topology optimization using Wachspress interpolations for designing a 3-phase electrical machine stator," *Structural and Multidisciplinary Optimization*, vol. 65, no. 352, 2022.
- [5] Z. Q. Zhu and S. Cai, "Hybrid Excited Permanent Magnet Machines for Electric and Hybrid Electric Vehicles," CES Trans. on Electrical Machines and Systems, vol. 3, no. 3, pp. 233–247, 2019.
- [6] J. Neveu, "Arbres et processus de Galton-Watson," *Annales de l'IHP Probabilités et statistiques*, vol. 22, no. 2, pp. 199–207, 1986.
- [7] T. Cherrière, "Hiped: Hierarchical Interpolation with Projection, Evaluation and Derivation," 2024.
- [**8**] Z. Q. Zhu and D. Howe, "Halbach permanent magnet machines and applications: A review," *IEE Proceedings: Electric Power Applications*, vol. 148, no. 4, pp. 299–308, 2001.
- [9] B. Gaussens, E. Hoang, M. Lecrivain, *et al.*, "A hybrid-excited flux-switching machine for high-speed DCalternator applications," *IEEE Transactions on Industrial Electronics*, vol. 61, no. 6, pp. 2976–2989, 2014.