

Synthesis, synthetic interests, and biological activities of β -substituted vinylphosphonates

Cécile Garzon, Mireille Attolini, Michel Maffei

▶ To cite this version:

Cécile Garzon, Mireille Attolini, Michel Maffei. Synthesis, synthetic interests, and biological activities of β -substituted vinylphosphonates. Phosphorus, Sulfur, and Silicon and the Related Elements, 2023, 199 (2), pp.112-128. 10.1080/10426507.2023.2281472. hal-04496370

HAL Id: hal-04496370 https://hal.science/hal-04496370

Submitted on 8 Mar 2024

HAL is a multi-disciplinary open access archive for the deposit and dissemination of scientific research documents, whether they are published or not. The documents may come from teaching and research institutions in France or abroad, or from public or private research centers. L'archive ouverte pluridisciplinaire **HAL**, est destinée au dépôt et à la diffusion de documents scientifiques de niveau recherche, publiés ou non, émanant des établissements d'enseignement et de recherche français ou étrangers, des laboratoires publics ou privés.



Phosphorus, Sulfur, and Silicon and the Related Elements

ISSN: (Print) (Online) Journal homepage: https://www.tandfonline.com/loi/gpss20

Synthesis, synthetic interests, and biological activities of β -substituted vinylphosphonates

Cécile Garzon, Mireille Attolini & Michel Maffei

To cite this article: Cécile Garzon, Mireille Attolini & Michel Maffei (2024) Synthesis, synthetic interests, and biological activities of β-substituted vinylphosphonates, Phosphorus, Sulfur, and Silicon and the Related Elements, 199:2, 112-128, DOI: 10.1080/10426507.2023.2281472

To link to this article: https://doi.org/10.1080/10426507.2023.2281472

1	1	1	(1
I				

Published online: 30 Jan 2024.



Submit your article to this journal 🕑

Article views: 20



View related articles 🗹



則 View Crossmark data 🗹

REVIEW ARTICLE

Taylor & Francis

Check for updates

Synthesis, synthetic interests, and biological activities of β -substituted vinylphosphonates

Cécile Garzon, Mireille Attolini, and Michel Maffei 向

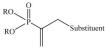
Institut des Sciences Moleculaires de Marseille (iSm2), Aix-Marseille University, CNRS, Centrale Marseille, Marseille, France

ABSTRACT

 β -Substituted vinylphosphonates constitute an original class of organophosphorus reagents of which several compounds exhibit attractive biological properties. The review exemplifies and discusses the different synthetic methods described for their synthesis, which involve well known reactions, but also more specifically designed methods. In addition, the uses as synthetic intermediates as well as the therapeutic uses of the title compounds are also summarized.

R = H, alkyl


GRAPHICAL ABSTRACT



Substituent = Alkyl, Alkenyl, Aryl, O-, N-, S-containing groups

ARTICLE HISTORY

Received 7 August 2023 Accepted 4 October 2023



1. Introduction

Vinylphosphonates have been known for more than sixty years.^[1–3] Among this class of compounds, β -substituted vinylphosphonates and their related acids (Figure 1) are frequently found as significant biologically active compounds. Therefore, numerous methods for their synthesis have been implemented.

The purpose of this article is to exemplify the different synthetic methods described for the synthesis of these compounds and to review their synthetic potential. Furthermore, their biological activities and their use for the synthesis of biologically active compounds is also addressed.

2. Synthetic methods

The different methodologies listed below appear mainly following the chronology of the corresponding reports.

2.1. Use of α -halogenomethylvinylphosphonates 1 and 2 as starting reagents

These compounds, namely dimethyl α -(bromomethyl)vinylphosphonate **1** and diethyl α -(bromomethyl)vinylphosphonate **2**, have been used repeatedly for the synthesis of β -substituted vinylphosphonates and may react as nucleophiles as well as electrophilic reagents depending on the strategy used.

They can be easily obtained through simple reactions (Scheme 1), i.e. the bromination of dimethyl α -methylvinyl-phosphonate **3** with *N*-bromosuccinimide (NBS), as described by Collard and Benezra^[4] leads to **1** with moderate yield, whereas **2** is prepared through bromination of

diethyl α -(hydroxymethyl)vinylphosphonate **4**,^[5] which in turn is obtained from tetraethyl methylenebisphosphonate using Villieras' method.^[6]

On the other hand, dimethyl α -(chloromethyl)vinylphosphonate **6** can be obtained in moderate yield in a two steps procedure,^[7] *via* **5**, starting with chlorophosphorylation of allyl chloride (Scheme 2).

2.1.1 α -Halogenomethylvinylphosphonates as nucleophiles Collard and Benezra^[4] in 1982 reported an original synthesis of phosphorus heterocycles, namely α -methylenephostones (by analogy with α -methylenelactones). This entails a Reformatzky reaction between dimethyl bromomethylvinylphosphonate **1** and ketones or aldehydes and involves an organozinc substituted vinylphosphonate **8** (Scheme 3).

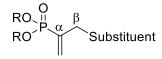
However, these α -methylenephostones were shown to possess very low biological activities.

Knochel and Normant^[8] later showed that the above organozinc reagents could add readily to alkynes, leading to phosphonyl substituted dienes **9** (Scheme 4).

It was further shown that the reaction of these same organozinc reagents can be used for the synthesis of phosphonate-containing carbohydrates **10** (Scheme 5).^[9] In this case, the zinc reagent was prepared from a zinc-silver alloy deposited on graphite.

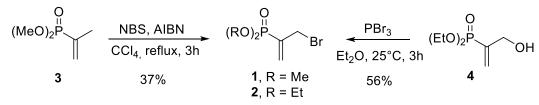
A similar indium related reagent was involved in a useful and short synthesis of phosphoryl substituted sialic acid analogues,^[10,11] (Scheme 6), which could even be carried out in aqueous solvent due to the stability of the organoindium phosphonate reagent.

CONTACT Michel Maffei Michel.maffei@univ-amu.fr P Institut des Sciences Moleculaires de Marseille (iSm2), Aix-Marseille University, CNRS, Centrale Marseille, Marseille, France.

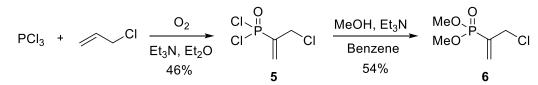


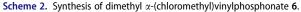
Substituent = alkyl, alkenyl, aryl, O-,N-,S-containing groups

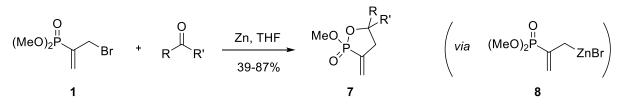
Figure 1. General structure for β -substituted vinylphosphonates.



Scheme 1. Syntheses of dimethyl α-(bromomethyl)vinylphosphonate 1 and diethyl α-(bromomethyl)vinylphosphonate 2.

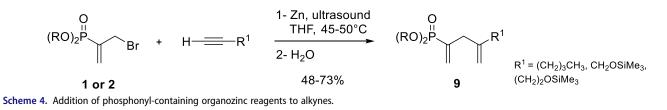


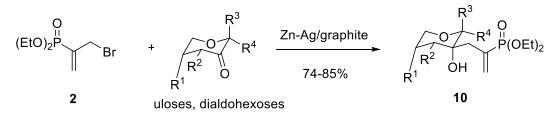




R, R' = H, CH₃, C₂H₅, C₅H₁₁, Ph, -(CH₂)₅-, -(CH₂)₆-, -(CH₂)₇-

Scheme 3. General synthesis of α -methylenephostones from 1.





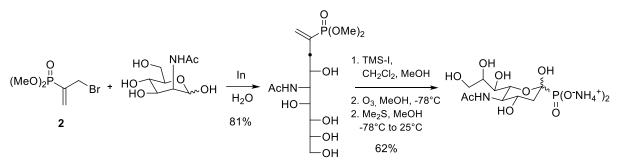
Scheme 5. Synthesis of phosphonate-containing carbohydrates 10 from 2.

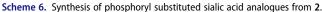
2.1.2 α-Halogenomethylvinylphosphonates as electrophiles

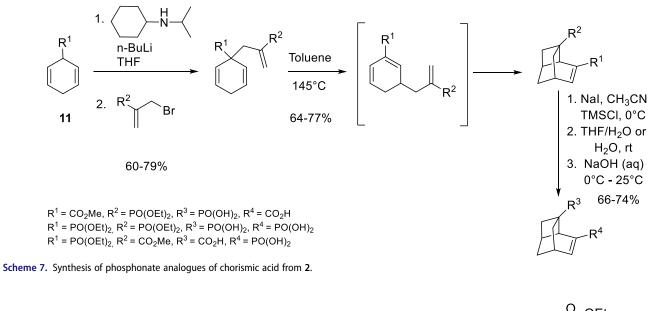
The electrophilic character of these reagents stems from the presence of the electron-withdrawing phosphonate group bound to the double bond as well as the leaving group at the allylic position. Therefore, a number of studies involve their reactions with different nucleophiles.

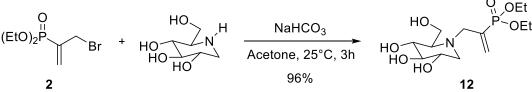
The first example was described by Ganem *et al.*^[12] in their elegant synthesis of phosphonate analogues of

chorismic acid¹. Thus, alkylation of **2** with the cyclohexadienyl ester **11** led to the intermediate vinylphosphonate which upon heating gave a Cope rearrangement followed by an intramolecular Diels-Alder reaction to yield the tricyclic derivative (Scheme 7). Final hydrolysis yielded the corresponding phosphonic acid which was shown to display interesting inhibitory activities toward the enzyme.









Scheme 8. Synthesis of deoxynojirimycin derivatives 12 from 2.

Fuchs^[13] reacted this same reagent with amines to prepare deoxynojirimycin derivatives **12**, for evaluation as potential agents in anti-retroviral studies (Scheme 8).

More recently, Alexakis^[14] reported the alkylation of **2** with zinc enolates under copper catalysis. The presence of chiral organophosphorus ligands allowed an efficient control of the enantioselectivity, leading to up to 99% enantiomeric excess for **13** (Scheme 9).

However, these very good results are hampered by the low yields encountered due to the side reaction between 2 and the zinc enolate, which transfers the R group instead of the enolate moiety, thus leading to the by-product 14.

Finally, the reactivity of dimethyl α -(chloromethyl)vinylphosphonate **6** with several carbon, nitrogen and oxygen based nucleophiles was extensively studied by Tebby *et al.*,^[7,15] (Scheme 10). The different products obtained in each example may be considered as useful starting material for the synthesis of more functionalized vinylphosphonates.

2.2. Mannich reaction starting from diethylphosphorylacetic acid

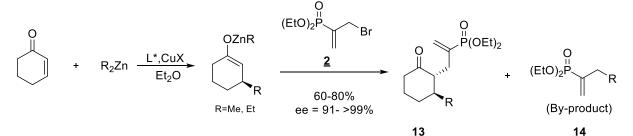
This title compound which was easily obtained by saponification of triethyl phosphonoacetate **15**, reacted with formaldehyde and a dialkyl amine to lead to the expected Mannich products **16**, namely β -aminovinylphosphonates^[16] (Scheme 11).

The mechanism involves a Mannich reaction between **15** and two equivalents of formaldehyde, and an amine, followed by amine elimination and decarboxylation.

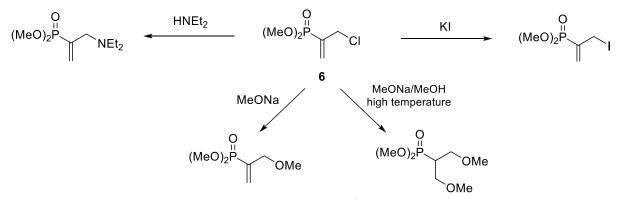
The reaction was further extended^[17] to the synthesis of β -alkoxyvinylphosphonates 17 by replacing the amine with an alcohol (Scheme 12), and in the presence of catalytic amounts of piperidine.

2.3. From N-tosylvinylsulfoximines

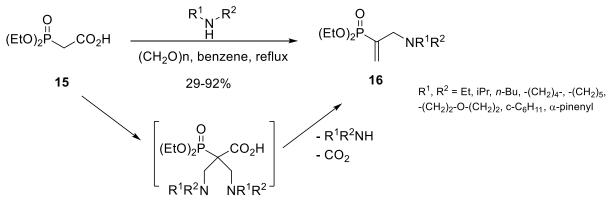
Because of the presence of the strong electron withdrawing *N*-tosylsulfonyl group, the title compounds are known as



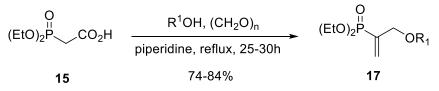
Scheme 9. Copper-catalyzed alkylation of 2 with zinc enolates.



Scheme 10. Several carbon, nitrogen and oxygen -substituted vinylphosphonates obtained from 6.



Scheme 11. β -aminovinylphosphonates from diethylphosphorylacetic acid using a Mannich reaction.



 R^1 = alkyl, CH_2 -CH = CH_2 , $H_2CC \equiv CH$

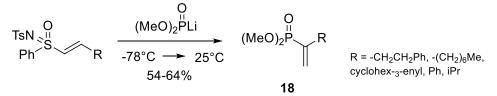
Scheme 12. β -alkoxyvinylphosphonates from diethylphosphorylacetic acid using a Mannich reaction.

valuable acceptors in the Michael addition. Jackson *et al.*^[18] described their reaction with lithium dimethyl phosphonate as nucleophile (Scheme 13), leading to α -alkylvinylphosphonates **18**.

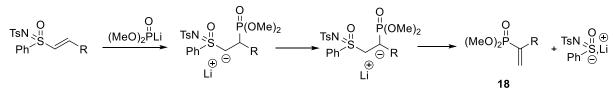
The reaction involves an addition/elimination mechanism since the incoming phosphonate group is also an electron withdrawing one, able to stabilize the negative charge created, thus inducing the loss of the sulfoxy group (Scheme 14).

2.4. Acid catalyzed rearrangement of phosphonate substituted aziridines

This methodology, reported in 2001 by Tardella,^[19] involves several steps starting from tetraethyl methylenebisphosphonate. Alkylation with iodomethyl trimethylsilyl silane, followed by Wadsworth-Emmons reaction with aldehydes, leads to the silyl substituted vinylphosphonate **19** which upon treatment with ethyl nosyloxycarbamate yields the



Scheme 13. Synthesis of α -alkylvinylphosphonates from N-tosylvinylsulfoximines.



Scheme 14. Proposed mechanism for the synthesis of α -alkylvinylphosphonates from N-tosylvinylsulfoximines.

aziridine **20**. Acidic treatment finally produces the expected aminovinylphosphonates **21** (Scheme 15).

2.5. Use of α -vinylphosphonate radicals

Minami *et al.*^[20] described the direct generation of synthetically useful α -phosphonovinyl radicals by treatment of α -phosphonovinyl halides **22** with a tributyltin radical in the presence of AIBN, followed by trapping with electron-rich olefins (Scheme 16). This gave access to highly functionalized vinylphosphonates **23**.

2.6. Baylis-Hillman reaction

This reaction consists in a carbon-carbon bond formation between the α -position of an activated alkene and an aldehyde, catalyzed by a nucleophilic species such as a secondary or a tertiary amine or a phosphine. Thus, the reaction of diethyl vinylphosphonate as starting activated alkene, in the presence diazabicyclooctane (DABCO) as catalyst,^[21] allowed the synthesis of β -substituted products **24** (Scheme 17) by use of different aldehydes. The reactions were found to occur with good yields, but with slow rates (completion occurs usually after 7 days to one month). The use of formaldehyde did not give access to the simplest homologue of the series, *i.e.* **4** (R = H).

Later, a Baylis-Hillman type reaction was developed by Tomioka,^[22] relying on the addition of Lithium diisopropylamide (LDA) on a vinylphosphonate, and subsequent aldoltype reaction of the resultant lithiated phosphonate with aldehydes or ketones, giving the elimination products **25** (Scheme 18). Thus, the overall transformation results formally in a Baylis-Hillman reaction.

2.7. By means of a claisen rearrangement

Diethyl 3-hydroxypropen-2-ylphosphonate **4**, which can be obtained only by the Villieras method,^[6] can enter a transesterification reaction with triethyl orthoacetate or dimethoxy-2,2-propane in the presence of propionic acid as catalyst and simultaneous removal of ethanol to produce intermediate **26**, which immediately enters a [3,3] sigmatropic

transposition (Scheme 19). This led to 1-alkenylphosphonates 27 in which the substituent β to the phosphonate group contains either a ketone or an ester function, respectively.^[23]

2.8. Using the Michaelis-Arbuzov reaction

This reaction is the most useful method for the preparation of dialkyl alkylphosphonates, in which an organic halide reacts with a trialkyl phosphite (Scheme 20).^[24]

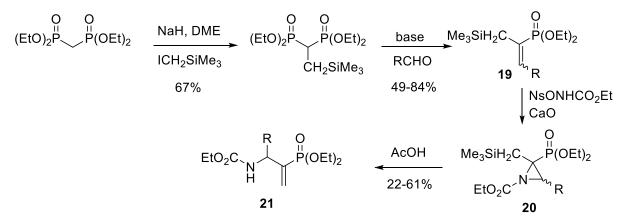
For the synthesis of the title compounds, Inokawa *et al.*^[25,26] reported a two steps procedure involving the Michaelis-Arbuzov reaction of trialkyl phosphites **28** with acyl chlorides, known to yield 1-oxo alkyl phosphonates (58–80% yield). Further Wittig olefination with methylene-triphenylphosphorane generated *in situ* led to α -alkylalkenylphosphonates **29**, with good to moderate overall yields (Scheme 21).

Another method consists in performing the Michaelis-Arbuzov reaction from a vinylic halide. However, it is known that these reagents are inert in this reaction, but the presence of NiCl₂ or NiBr₂ as catalysts may promote the reaction. Fadel *et al.*^[27] employed this methodology for the synthesis of β -aminopyrrolidinevinylphosphonates **32**, as outlined in Scheme 22.

Thus, the $S_N 2$ displacement of the allylic bromide **30** by oxazolidinones or tosylamide in the presence of a base (Cs₂CO₃ or NaH) constitutes the first step of the synthesis, and the vinylic bromide **31** thus obtained was further reacted with triethyl phosphite at 150 °C in the presence of a catalytic amount of nickel bromide. The resulting vinylphosphonates **32** were obtained in good yields.

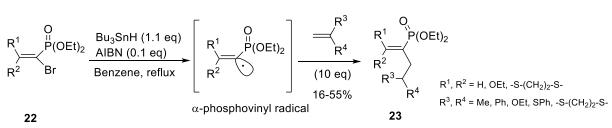
2.9. Metal-catalyzed additions of dialkyl phosphites to alkynes: hydrophosphorylation

This reaction results formally in the addition of a dialkyl phosphite onto the triple bond of an alkyne. It can be carried out under palladium- or nickel-catalysis.

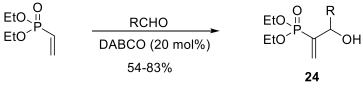


R= H, Me, n-C₅H₁₁, Ph

Scheme 15. Acid-catalyzed rearrangement of phosphonate-substituted aziridines.

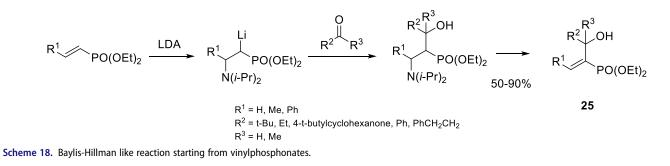


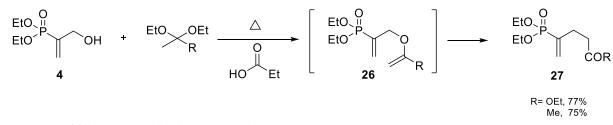
Scheme 16. Synthesis of β -substituted vinylphosphonates using α -phosphonovinyl radicals.



R= Me, Et, nPr, iPr, nBu, iBu

Scheme 17. Synthesis of β -hydroxy substituted vinylphosphonates through Baylis Hillman reaction.

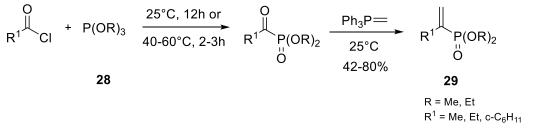




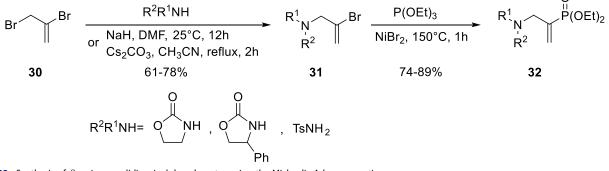
Scheme 19. Synthesis of β -substituted vinylphosphonates using a Claisen rearrangement.

 $(RO)_{3}P + R'-X \longrightarrow \begin{array}{c} O \\ RO \\ RO' \\ RO' \\ RO' \\ R' \end{array} + R-X$

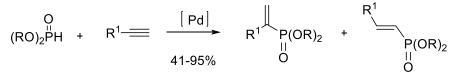
Scheme 20. General scheme for the Michaelis-Arbuzov reaction.



Scheme 21. Michaelis-Arbuzov reaction of trialkyl phosphites with acyl chlorides, followed by Wittig olefination.



Scheme 22. Synthesis of β -aminopyrrolidinevinylphosphonates using the Michaelis-Arbuzov reaction.



R¹= alkyl, aryl, alkenyl, SiMe₃

Scheme 23. Palladium-catalyzed hydrophosphorylation of alkynes.

2.9.1 Palladium-catalyzed hydrophosphorylation of alkynes The first example for this reaction was reported in 1996 by Tanaka,^[28] in which dialkyl phosphites add readily to alkynes in the presence of a catalytic amount of palladium catalysts (Scheme 23).

Among the different catalysts assessed, those possessing weakly basic ligands were found to be the most effective ones. The mechanism involves an oxidative addition of the dialkyl phosphite onto palladium to produce species A, which then inserts on the triple bond of the alkyne to give **B** and **B'**. Final reductive elimination of the metal leads to the product 33 or 34 (Scheme 24).

The reaction was found to produce two regioisomers among which the Markovnikov product **33** was the major one. However, more sterically hindered alkynes (*e.g.* trimethylsilyl acetylene R^1 =SiMe₃) led to the anti-Markovnikov product **34** as the major product. Interestingly, enynes give rise to a chemoselective reaction in which the triple bond reacts solely.

A similarly based reaction, named selenophosphorylation of alkynes^[29] was further described, allowing the simultaneous introduction of a phosphonate and a phenylselenide groups, starting from an alkyne and diphenyl phenylselenylphosphonate **35**, with complete regio- and stereoselectivity (Scheme 25), leading to products **36**.

Thiophosphorylation of alkynes^[30] occurred essentially under similar conditions, also with complete regio- and stereoselectivity, except in the case of aromatic alkynes, for which mixtures of stereoisomers were obtained (Scheme 26). The corresponding products **37** were obtained with satisfactory to very good yields.

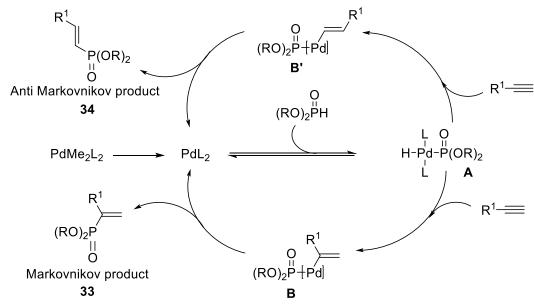
Finally, a more recent study by Beletskaya et al.^[31] describes their efforts to set up a novel catalytic system to accomplish the hydrophosphorylation of terminal and internal alkynes with high isolated yields (up to 96%) and excellent regio- and stereoselectivity (>99:1) in favor of the Markovnikov product. The key factor was to apply a low-ligated palladium/triphenylphosphane (1:2) catalytic system in the presence of a catalytic amount of trifluoroacetic acid (Scheme 27).

2.9.2 Nickel-catalyzed hydrophosphorylation of alkynes

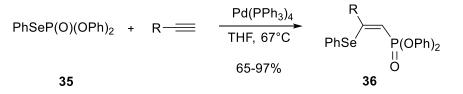
The replacement of noble metals by cheaper ones is highly desirable since it can directly lead to a large cost reduction for the preparation of the products, which is crucial for an industrial process. In this area, Han^[32] developed an alternative synthesis based on a similar reaction as the previous one, but using nickel complexes as catalysts (Scheme 28).

Here again, the mechanism involves an oxidative addition of the dialkyl phosphite on the metal, giving rise to the intermediate C which was evidenced by NMR and crystallographic data. Further insertion of the alkyne leads to a nickel intermediate, which undergoes reductive elimination to yield the final product (Scheme 29).

Although a mixture of regioisomers (Markovnikov and anti-Markovnikov products) was obtained from the above







R= alkyl, aryl, alkenyl,-CH₂OMe

Scheme 25. Selenophosphorylation of alkynes.

$$\begin{array}{c} O \\ PhSP(OPh)_2 + R \longrightarrow Pd(PPh_3)_4 \\ \hline Toluene, \ 100^{\circ}C \\ 60-94\% \\ \end{array} \xrightarrow{\mathsf{PhS}} P(OPh)_2 \\ PhS P(OPh)_2 \\ \hline O \\ 37 \end{array}$$

R= alkyl, aryl, alkenyl,-SiMe₃

Scheme 26. Thiophosphorylation of alkynes.

$$R^{1} \longrightarrow + (R^{2}O)_{2}PH \xrightarrow{\text{PH}} \frac{PPh_{3} (12\text{mol}\%)}{\text{THF, 50°C}} \xrightarrow{\text{P}(OR^{2})_{2}} P(OR^{2})_{2}$$

$$FFA \ 10\text{mol}\% \xrightarrow{\text{P}(OR^{2})_{2}} P(OR^{2})_{2}$$

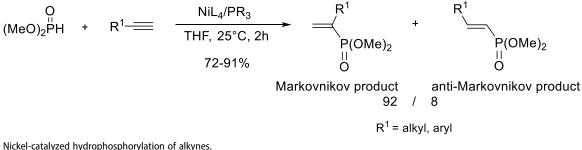
$$R^{1} = \text{alkyl, SiMe}_{3}, CMe_{2}OAc$$

 $R^2 = iPr, Bn, Ph, n-C_{12}H_{25}, -CH(CH_3)CH(CH_3)-$

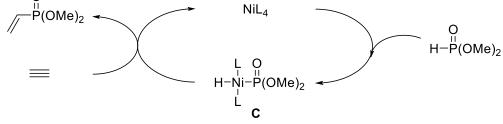
Scheme 27. Palladium-catalyzed hydrophosphorylation of alkynes leading to the Markovnikov product.

reactions, the authors found that, interestingly, selective generation of the Markovnikov product could be achieved *via* this single nickel-catalyzed reaction by slightly tuning the reaction conditions, *i.e.* by changing the nature of the phosphorus ligand in the nickel catalyst, or using diphenylphosphinic acid as additive (Scheme 30). The Markovnikov/anti-Markovnikov ratio was up to 94:6. Additionally, a similar addition reaction of dialkyl phosphites onto dialkyl acetylenedicarboxylates was reported by Keglevich et al.^[33] to yield mixtures of mono- and bis adducts **38** and **39**, respectively (Scheme 31).

Due to the activated character of the alkyne, the reaction could be performed under solvent-free and microwave conditions, without the need of a catalyst.



Scheme 28. Nickel-catalyzed hydrophosphorylation of alkynes.



Scheme 29. Proposed mechanism for the Nickel-catalyzed hydrophosphorylation of alkynes.

$$(MeO)_{2}PH + R \longrightarrow PhPMe_{2} (4mol\%)$$

$$(MeO)_{2}PH + R \longrightarrow Ph_{2}P(O)OH (2mol\%)$$

$$THF, 20°C \qquad \qquad How product of the set of$$

Scheme 30. Nickel-catalyzed hydrophosphorylation of alkynes leading to the Markovnikov product.

2.10. Organocatalytic reactions

Organocatalysis is a valuable alternative method to transition metal catalytic substitution reactions since it prevents the eventual presence of metal residue in the final product and avoids the use of expensive catalysts. Furthermore, the organocatalyst (usually a phosphine or an amine) is easily removed by simple aqueous washing or by chromatography. This methodology was used for the synthesis of numerous vinylphosphonates.

2.10.1 Organocatalytic cyclization of allenylphosphonates The cyclization of allenylphosphonates 40 with imines, α,β -unsaturated esters, and enones promoted by tributyl- or triphenylphosphine afforded pyrrolines, tetrahydropyridines 41 and cyclopentenes bearing phosphoryl functions^[34] (Scheme 32).

It was also shown that the use of a chiral phosphepine as catalyst provided an enantioselective variant of these cyclization reactions, and afforded enantiomeric excesses of up to 90%.

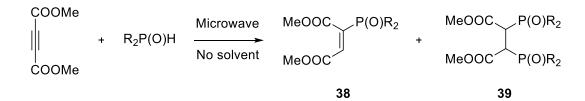
2.10.2 Organocatalytic displacement reactions

In this area, we and others have shown that acetoxyvinylphosphonates can enter organocatalytic substitution to yield aminovinylphosphonates. Thus, Krische^[35] reported the triphenylphosphine-catalyzed substitution of acetoxy group in 2-(diethylphosphonyl)-substituted allylic acetates 42 by 4,5dichlorophthalimide to afford (4,5-dichlorophthalimido)phosphonic acid esters 43 (Scheme 33). Several analogues were obtained but the reactions needed somewhat harsh conditions (refluxing toluene, two equivalents of nucleophile).

On the other hand, starting from acetoxyvinylphosphonate 44, easily obtained from hydroxyphosphonate 4, we were able^[36] to obtain several aminovinylphosphonates, using DABCO as organocatalyst. The reactions are easily performed at room temperature (Scheme 34).


It was also shown that the use of the organocatalyst was not necessary when using strongly nucleophilic amines. The reaction presumably proceeds via displacement of the acetoxy group in 44 by DABCO to generate intermediate D, whose further attack by the nucleophilic amine leads to the expected aminovinylphosphonate, together with organocatalyst regeneration and formation of acetic acid (Scheme 35).

However, the reaction cannot be extended to the use of less nucleophilic reagents, typically soft carbon nucleophiles (e.g. malonate derivatives), which may be rather considered as pronucleophiles, and therefore need activation before they can act as nucleophiles. This problem was resolved through the use of another reagent diethyl 3-tert-



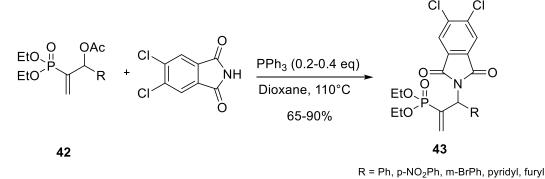
R = MeO, EtO, BuO, BnO, Ph

Scheme 31. Microwave-promoted addition reaction of dialkyl phosphites onto dialkyl acetylenedicarboxylates.

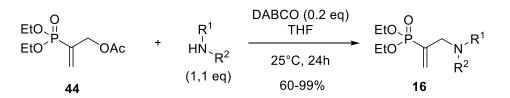


Ar = C_6H_5 , p-MeOC₆H₄, o-Me C₆H₄

Scheme 32. Organocatalyzed cyclization of allenylphosphonates.



Scheme 33. Triphenylphosphine-catalyzed substitution affording (4,5-dichlorophthalimido)phosphonates.



 R^1 , R^2 = Ph, p-MeOPh, benzyl, pyridyl, alkyl,...

Scheme 34. Organocatalyzed synthesis of β -aminovinylphosphonates from acetoxyvinylphosphonate 44.

butoxycarbonylpropen-2-ylphosphonate **45**,^[37] (Scheme 36), to provide vinylphosphonates **46**.

The reaction is thought to proceed *via* a mechanism similar to the previous one, but attack of DABCO on the substrate generates the *tert*-butoxy anion which activates the pronucleophile by deprotonation, thus allowing the reaction to occur (Scheme 37). This procedure allowed the synthesis of numerous aminovinylphosphonates since the reaction could be extended to different soft carbon nucleophiles and to dialkyl phosphites.

2.11. Ring closing metathesis

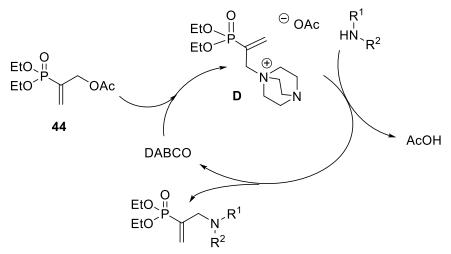
We made use of this well-known reaction for the synthesis of azaheterocyclic vinylphosphonates,^[38] starting from the

suitably protected aminovinylphosphonates **47** obtained as described above (section 2.16), using the Grubbs catalysts (Scheme 38).

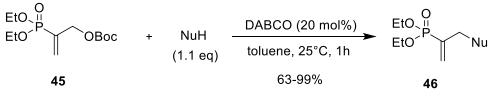
This allowed the synthesis of several five- and six-membered analogues **48**, which may exhibit interesting biological properties such as enzyme inhibitors, or may be used as synthons (see below).

3. Aminovinylphosphonates as synthons

Aminovinylphosphonates are presumably the most widely described β -substituted vinylphosphonates in the literature, and can be obtained through different methods, listed in this review, which rely on Mannich reaction (section 2.2), aziridines rearrangement (section 2.4), Michaelis-Arbuzov

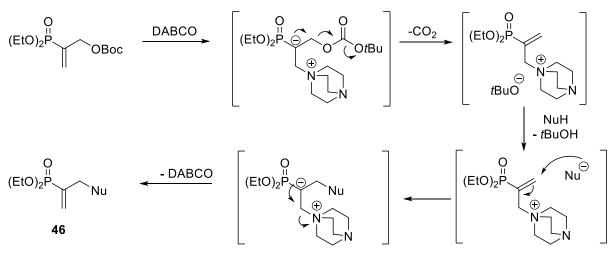






NuH = malonate, ketomalonate, nitroacetate, phosphonoacetate

Scheme 36. Organocatalyzed synthesis of β -substituted vinylphosphonates from diethyl 3-tert-butoxycarbonylpropen-2-ylphosphonate 45.



Scheme 37. Proposed mechanism for the organocatalyzed synthesis of β -substituted vinylphosphonates from 45.

reaction (section 2.8), organocatalytic reactions (section 2.10), and ring closing metathesis (section 2.11).

Additionally, Krawczyk^[39] reported the synthesis of the simplest aminovinylphosphonic acid **49** *via* a three steps procedure, starting from easily available reagents (Scheme 39).

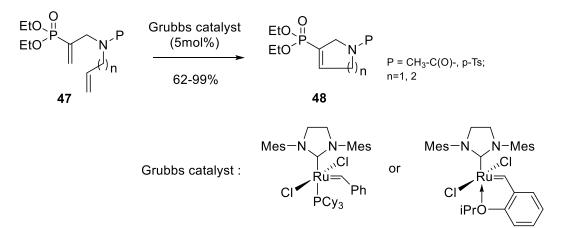
In 2002, Tardella^[19] described a two steps synthesis of α -hydroxy- β -amino-phosphonates **50** from aminovinyl-phosphonates (Scheme 40). Thus, ozonolysis of the double bond in **51**, followed by borohydride reduction led to the expected products with good yields.

The structure of the obtained products can be found in several known compounds exhibiting biological activities

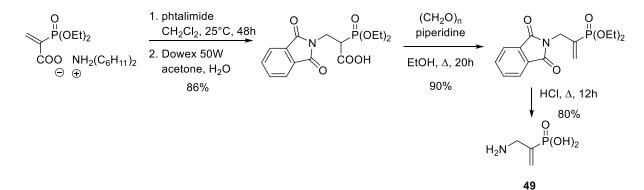
(*i.e.* Calpain I inhibitors,^[40] HIV protease transition state inhibitors,^[41] herbicide,^[42] human renin inhibitor,^[43]) (Figure 2), which might be synthesized *via* this method.

β-substituted vinylphosphonates as glutamate metabotropic receptors

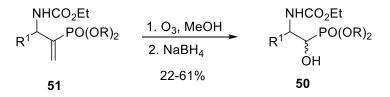
Glutamic acid is the most important neurotransmitter in the central nervous system. However, high concentrations of this aminoacid may promote neurone degeneration. 2-Amino-4-phosphonobutanoic acid (AP4) isosteres are known to be efficient activators of glutamic acid receptors,



Scheme 38. Synthesis of azaheterocyclic vinylphosphonates by ring closing metathesis.

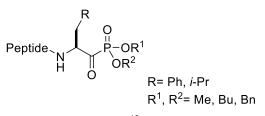


Scheme 39. Synthesis of aminovinylphosphonic acid 49.

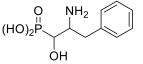


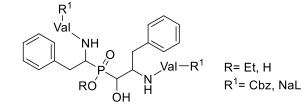
R = H, Me, Ph, $CH_3(CH_2)_4$

Scheme 40. Synthesis of α -hydroxy- β -amino-phosphonates **50** from aminovinylphosphonates.



Calpain I inhibitors⁴⁰





HIV protease transition state inhibitors⁴¹

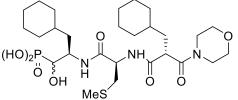




Figure 2. Several known hydroxy phosphonates exhibiting biological activities, which could be obtained from β -substituted vinylphosphonates.

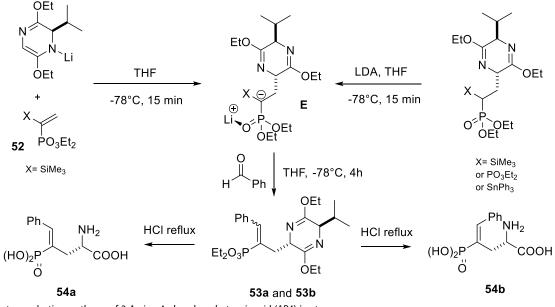




Table 1. β -Substituted vinylphosphonates known for biological activities.

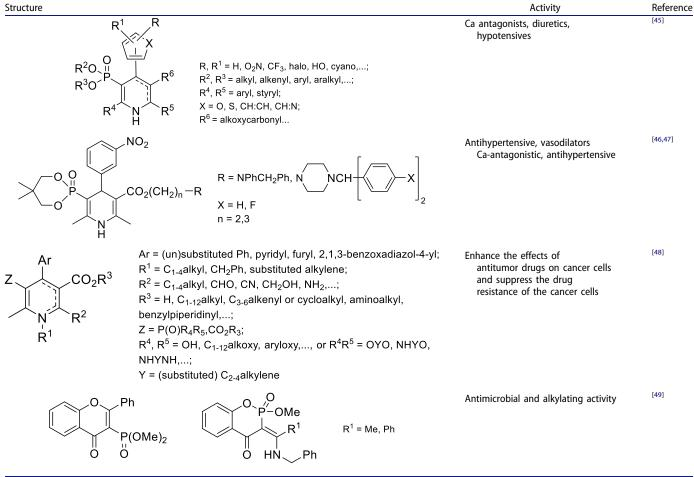






Table 1. Continued.		
Structure	Activity	Reference
$R \xrightarrow{O} O OAc$ $R \xrightarrow{O} O OAc$ $R \xrightarrow{O} O OAC$ $A \xrightarrow{O} OAC$	<i>In vitro</i> alkylating and <i>in vivo</i> antitumor activity	[50]
$R^{1} = CH_{3}, H;$ $R^{2} = CH_{3}, Ph, (CH_{2})_{2}P$ $R^{1} = CH_{3}, H;$ $R^{2} = CH_{3}, Ph, (CH_{2})_{2}P$ $R^{3} = CH_{3}, (CH_{2})_{2}OH, Bn$	Cytotoxic effects, alkylating properties	[51]
O = P = O = O = O = O = O = O = O = O =	Cytotoxic effects	[52]
$\begin{array}{c} R^{1} \\ R^{2} \\ R^{3} \end{array} \\ R^{4} \\ R^{1}, R^{2} = H, OH, alkoxy,; \\ R^{3} = H, NH_{2}, SH,; \\ R^{4} = NH_{2}, NH-alkyl, P(O)(OH)_{2}, \end{array}$	Modulator of cell proliferation	[53]
$\begin{array}{c} 0 & R^{2} \\ R^{1} & N & P(0)(OEt)_{2} \\ 0 & N & 0 & R^{3} \\ R^{1} & R^{1} & R^{1} & R^{2} \\ 0 & R^{2} & R^{1} = H, Me; \\ R^{2} = H, Et; \\ R^{3} = H, NH_{2}; \\ R^{1} & O & P(O)(OEt)_{2} \\ R^{4} = Me, OH \end{array}$	Antitumor activity	[54]
(MeO) ₂ P ^{''} O O I I I CO ₂ CH ₃	Inhibition of bladder and pancreatic cancer cell growth	[55]
$\begin{array}{c} R^{1} \\ R^{2} \\ R^{2} \\ R^{4} \end{array} \stackrel{O}{\underset{P(OEt)_{2}}{\overset{R^{1} = H, Br;}{\underset{R^{3} = C_{6}H_{5}, CH=CHC_{6}H_{5};}}{\underset{R^{4} = H, p-ClC_{6}H_{4}, COOEt, COOMe, CN, COOH, P(O)(OEt)_{2}}}$	Anti-osteoclastic bone resorption activity	[56]
$\begin{array}{cccccccccccccccccccccccccccccccccccc$	Cytotoxic activity	[57]

Table 1. Continued.

Structure	Activity	Reference
$R^{3} \xrightarrow{R^{2}} O \xrightarrow{O} O \xrightarrow{R^{3}} O \xrightarrow{R^{4}} O \xrightarrow{R^{4}} O \xrightarrow{R^{1} = H, OH, (un)substituted alkyl, aryl,;} R^{2} = (un)substituted formyl, carboxy, or phosphonate; R^{3} = NO_{2}, CN, O \xrightarrow{H, (un)substituted aryl,;} R^{4} = H; or R^{3} and R^{4} along with the atoms to which they are attached form an (un) substituted aryl or heteroaryl}$	Tak1 kinase inhibitors	[58]
$R^{1}O$ H $R^{2}O$ R^{1} R^{2} = H, Me, M (Li, Na, K, Zn, Mg), alkyl C ₁₋₆ R^{3} R^{3} = H, Ar	DNA intercalating properties and antitumor activity	[59,60]
$R^{2} \rightarrow Se \qquad R^{3} = C_{1-4}$ -alkyl-N-heterocyclyl	Antiproliferative agents	[61]
$R^{1} \xrightarrow{R^{2}}_{O} \xrightarrow{R^{2}}_{H} R^{3}$ $R^{1} = Me, OMe, F;$ $R^{2} = Ar, iPr, CO_{2}Et;$ $R^{3} = OEt, OiPr, Ph$	Antiproliferative Agents	[62]
$R = H, F, OMe;$ $R^{1} = Me;$ $R^{2} = Me;$ $R^{1}R^{2} = -CH_{2}CH_{2};$ $R^{3} = Et, n-propyl$	Antitumor activity	[63]

and may be active against this degenerative process. Their diastereoselective synthesis was described by Ojea et al.^[44] (Scheme 41).

Thus, Michael addition of a lithium azaenolate onto trimethylsilylvinylphosphonate 52 leads to a phosphorus-stabilized carbanion E which reacts with benzaldehyde in a Wadsworth-Emmons condensation to yield a mixture of two diastereomeric precursors 53a and 53b, which, after separation and hydrolysis, lead to enantiomerically pure AP4 homologues 54a and 54b.

5. Miscellaneous known compounds

Table 1 gathers the β -substituted vinylphosphonates reported for their biological properties. Thus, their structures, and the corresponding literature reference are listed.

6. Conclusions

Vinylphosphonates possessing diverse substituents at the β -position of the alkene structure have been shown to exhibit several biological properties. These might be related to the nature of these substituents, e.g. amino, keto, ester,

functions, as well as their peculiar phosphonate structure. Therefore, numerous synthetic methods involving well known organic reactions were designed for their synthesis, but also more specific reactions from the field of synthetic organophosphorus chemistry (e. g. Michaelis-Arbuzov or Mannich reactions) were also assessed. The considered compounds often possess stereogenic centers whose structures may influence their biological behavior. However, only few enantioselective syntheses have been reported. This might presumably become a future goal for this class of organophosphorus compounds through, for example, the use of enantioselective catalytic or organocatalytic based syntheses.

Note

1. Chorismic acid is the starting point for the biosynthesis of aromatic aminoacids via enzymatic catalysis by chorismate mutase. Therefore, inhibition of this enzyme is of interest for the design of new antibacterial agents.

Disclosure statement

No potential conflict of interest was reported by the author(s).

ORCID

Michel Maffei (i) http://orcid.org/0000-0001-8046-6692

References

- Minami, T.; Motoyoshiya, J. Vinylphosphonates in Organic Synthesis. Synthesis. 1992, 1992, 333–349. DOI: 10.1055/s-1992-26103.
- [2] Maffei, M. Transition Metal-Promoted Syntheses of Vinylphosphonates. COS. 2004, 1, 355–375. DOI: 10.2174/ 1570179043366558.
- [3] Dembitsky, V. M.; Al Quntar, A.; Haj-Yehia, A.; Srebnik, M. Recent Synthesis and Transformation of Vinylphosphonates. *MROC.* 2005, 2, 91–109. DOI: 10.2174/1570193052774090.
- [4] Collard, J.-N.; Benezra, C. α-Methylene-γ-Phostones"1 (5,5-Diand 5-Monoalkyl-2-Methoxy-3-Methylene-1,2-Oxaphospholan-2-Ones). A Phosphorus Analog of the One-Step Reformatsky Synthesis of α-Methylene-γ-Butyrolactones from Ketones and Aldehydes. *Tetrahedron Lett.* **1982**, *23*, 3725–3728. DOI: 10. 1016/S0040-4039(00)88668-2.
- [5] Knochel, P.; Normant, J. F. Synthèse de Diènes-1,4 Fonctionnalisés Par Addition de Zinciques Allyliques Fonctionnalisés Sur Des Alcynes Vrais et Leur Cyclisation en Hétérocycles ou Carbocycles. J. Organomet. Chem. 1986, 309, 1–23. DOI: 10.1016/S0022-328X(00)99569-X.
- [6] Rambaud, M.; Vecchio, A. D.; Villieras, J. Wittig-Horner Reaction in Heterogenous Media: V¹. An Efficient Synthesis of Alkene-Phosphonates and α L-Hydroxymethyl- α -Vinyl Phosphonate in Water in the Presence of Potassium Carbonate. *Synth. Commun.* **1984**, *14*, 833–841. DOI: 10.1080/ 00397918408075726.
- [7] Gurevich, I. E.; Tebby, J. C.; Dogadina, A. V.; Ionin, B. I. Dimethyl-3-Chloroprop-1-En-2-Ylphosphonate. Part 3.
 Alkylation of Anionic O and C Nucleophiles and Preparation of 1-Alkenyl-2-Phosphonates. *Phosphorus Sulfur Silicon Relat. Elem.* 1999, 148, 61–78. DOI: 10.1080/10426509908037001.
- [8] Knochel, P.; Normant, J. F. Addition of Functionalized Allylic Bromides to Terminal Alkynes. *Tetrahedron Lett.* 1984, 25, 1475–1478. DOI: 10.1016/S0040-4039(01)80190-8.
- [9] Csuk, R.; Schröder, C. Allylphosphonates by Heteroanalogous Zinc-Silver/Graphite Mediated Dreiding-Schmidt Reactions. J. Carbohydr. Chem. 1999, 18, 285–295. DOI: 10.1080/ 07328309908543996.
- [10] Gao, J.; Martichonok, V.; Whitesides, G. M. Synthesis of a Phosphonate Analog of Sialic Acid (Neu5Ac) Using Indium-Mediated Allylation of Unprotected Carbohydrates in Aqueous Media. J. Org. Chem. 1996, 61, 9538–9540. DOI: 10.1021/ jo961290y.
- [11] Chan, T.-H.; Xin, Y.-C.; von Itzstein, M. Synthesis of Phosphonic Acid Analogues of Sialic Acids (Neu5Ac and KDN) as Potential Sialidase Inhibitors. J. Org. Chem. 1997, 62, 3500– 3504. DOI: 10.1021/jo961891p.
- [12] Clarke, T.; Stewart, J. D.; Ganem, B. Transition-State Analogue Inhibitors of Chorismate Mutase. *Tetrahedron*. **1990**, *46*, 731– 748. DOI: 10.1016/S0040-4020(01)81357-0.
- [13] Arasappan, A.; Fuchs, P. L. Regiospecific 4,6-Functionalization of Pyranosides via Dimethylboron Bromide-Mediated Cleavage of Phthalide Orthoesters. J. Am. Chem. Soc. 1995, 117, 177–183. DOI: 10.1021/ja00106a021.
- [14] Rathgeb, X.; March, S.; Alexakis, A. One-Pot Asymmetric Conjugate Addition – Trapping of Zinc Enolates by Activated Electrophiles. J. Org. Chem. 2006, 71, 5737–5742. DOI: 10.1021/ j0060814j.
- [15] Gurevich, I. E.; Tebby, J. C. Dimethyl 3-Chloroprop-1-En-2-Ylphosphonate. Part 2. Alkylation of Amines, Phosphines and Phosphites. J. Chem. Soc., Perkin Trans. 1. 1995, 1259. DOI: 10. 1039/p19950001259.

- [16] Krawczyk, H. The Mannich Reaction of Diethyl Phosphonoacetic Acid. A Novel Route to 1-(N,N-Dialkylamino)Methylvinylphosphonates. Synth. Commun. 1994, 24, 2263–2271. DOI: 10.1080/00397919408019051.
- [17] Krawczyk, H. A Convenient Route to 1-Alkoxymethylvinylphosphonates. A Novel Reaction of Diethylphosphonoacetic Acid. *Phosphorus Sulfur Silicon Relat. Elem.* **1996**, *113*, 39–45. DOI: 10.1080/10426509608046375.
- [18] Bailey, P. L.; Jackson, R. F. W. Nucleophilic Addition-Elimination Reactions of N-(p-Tolylsulphonyl)Vinylsulphoximines: Preparation of α -Methylene Nitriles and Phosphonates. *Tetrahedron Lett.* **1991**, *32*, 3119– 3122. DOI: 10.1016/0040-4039(91)80705-B.
- [19] Loreto, M. A.; Pompili, C.; Tardella, P. A. α -Methylene β -Amino Phosphonic Ester Derivatives by Amination of (1-Trimethylsilanylmethyl-Vinyl) Phosphonic Esters. *Tetrahedron.* **2001**, *57*, 4423–4427. DOI: 10.1016/S0040-4020(01)00311-8.
- [20] Ageno, T.; Okauchi, T.; Minami, T.; Ishida, M. Generation of α -Phosphonovinyl Radicals and Development of a New Route to Highly Functionalized Vinylphosphonates and Vinylphosphonate-Incorporated Carbocyclic or Heterocyclic Compounds via a Radical Trapping Sequence. *Org. Biomol. Chem.* **2005**, *3*, 924–931. DOI: 10.1039/B416394J.
- [21] Amri, H.; El Gaied, M. M.; Villiéras, J. Hydroxyalkylation of Diethylvinylphosphonate in the Presence of DABCO. Synth. Commun. 1990, 20, 659–663. DOI: 10.1080/00397919008052307.
- [22] Nagaoka, Y.; Tomioka, K. Baylis Hillman-Type Carbon – Carbon Bond Formation of Alkenylphosphonates by the Action of Lithium Diisopropylamide. *J. Org. Chem.* 1998, 63, 6428–6429. DOI: 10.1021/jo981028k.
- [23] Koszuk, J. F. Preparation of New 1-Alkenylphosphonates and 2-Alkenylphosphonates by Claisen Rearrangement. Synth. Commun. 1995, 25, 2533–2543. DOI: 10.1080/ 00397919508011797.
- [24] Bhattacharya, A. K.; Thyagarajan, G. Michaelis-Arbuzov Rearrangement. Chem. Rev. 1981, 81, 415–430. DOI: 10.1021/ cr00044a004.
- [25] Kojima, M.; Yamashita, M.; Yoshida, H.; Ogata, T.; Inokawa, S. Useful Method for the Preparation of α , β -Unsaturated Phosphonates (1-Methylenealkanephosphonates). *Synthesis.* **1979**, *1979*, 147–148. DOI: 10.1055/s-1979-28597.
- Yamashita, M.; Kojima, M.; Yoshida, H.; Ogata, T.; Inokawa, S. New Synthesis and Hydroboration of Vinylphosphonates. *BCSJ*. 1980, 53, 1625–1628. DOI: 10.1246/bcsj.53.1625.
- [27] Rabasso, N.; Fadel, A. Synthesis of New β and γ -Aminopyrrolidinephosphonates via 1,3-Dipolar Cycloaddition of Substituted Vinylphosphonates. *Tetrahedron Lett.* **2010**, *51*, 60–63. DOI: 10.1016/j.tetlet.2009.10.087.
- [28] Han, L.-B.; Tanaka, M. Palladium-Catalyzed Hydrophosphorylation of Alkynes via Oxidative Addition of HP(O)(or)₂. J. Am. Chem. Soc. **1996**, 118, 1571–1572. DOI: 10. 1021/ja953690t.
- [29] Han, L.-B.; Choi, N.; Tanaka, M. Facile Oxidative Addition of the Phosphorous – Selenium Bond to Pd(0) and Pt(0) Complexes and Development of Pd-Catalyzed Regio- and Stereoselective Selenophosphorylation of Alkynes. J. Am. Chem. Soc. 1996, 118, 7000–7001. DOI: 10.1021/ja9608860.
- [30] Han, L.-B.; Tanaka, M. Novel Palladium-Catalyzed Thiophosphorylation of Alkynes with Phosphorothioate: An Efficient Route to (Z)-1-(Diphenoxyphosphinyl)-2-(Phenylthio)Alkenes. Chem. Lett. 1999, 28, 863–864. DOI: 10. 1246/cl.1999.863.
- [31] Ananikov, V.; Khemchyan, L.; Beletskaya, I. Celebrating 20 Years of SYNLETT – Special Essay: General Procedure for the Palladium-Catalyzed Selective Hydrophosphorylation of Alkynes. Synlett. 2009, 2009, 2375–2381. DOI: 10.1055/s-0029-1217739.
- [32] Han, L.-B.; Zhang, C.; Yazawa, H.; Shimada, S. Efficient and Selective Nickel-Catalyzed Addition of H P(O) and H S

Bonds to Alkynes. J. Am. Chem. Soc. 2004, 126, 5080-5081. DOI: 10.1021/ja0494297.

- [33] Keglevich, G.; Bálint, E.; Takács, J.; Drahos, L.; Huben, K.; Jankowski, S. The Addition of Dialkyl Phosphites and Diphenylphosphine Oxide on the Triple Bond of Dimethyl Acetylenedicarboxylate under Solvent-Free and Microwave Conditions. COS. 2014, 11, 161–166. DOI: 10.2174/ 1570179411999140304142747.
- [34] Panossian, A.; Fleury-Brégeot, N.; Marinetti, A. Use of Allenylphosphonates as New Substrates for Phosphane-Catalyzed [3+2] and [4+2] Annulations. *Eur. J. Org. Chem.* 2008, 2008, 3826–3833. DOI: 10.1002/ejoc.200800347.
- [35] Park, H.; Cho, C.-W.; Krische, M. J. Phosphine-Catalyzed Allylic Substitution of Morita – Baylis – Hillman Acetates: Synthesis of N-Protected β -Aminophosphonic Acid Esters. J. Org. Chem. **2006**, 71, 7892–7894. DOI: 10.1021/jo061218s.
- [36] Garzon, C.; Attolini, M.; Maffei, M. Synthesis of β -Aminovinylphosphonates by Organocatalytic Nucleophilic Displacement of Acetate with Amines. *Tetrahedron Lett.* **2010**, 51, 3772–3774. DOI: 10.1016/j.tetlet.2010.05.050.
- [37] Garzon, C.; Attolini, M.; Maffei, M. Organocatalyzed Synthesis of Alpha-(Substituted Methyl)Vinylphosphonates. *Synthesis*. 2011, 2011, 3109–3114. DOI: 10.1055/s-0030-1260176.
- [38] Garzon, C.; Attolini, M.; Maffei, M. Synthesis of Azaheterocyclic Vinylphosphonates by Ring-Closing Metathesis. *Eur. J. Org. Chem.* 2013, 2013, 3653–3657. DOI: 10.1002/ejoc. 201300375.
- [39] Krawczyk, H.; Albrecht, Ł.; Wojciechowski, J.; Wolf, W. M. Synthesis and Crystal Structure of 1-(Aminomethyl)Vinylphosphonic Acid. *Tetrahedron.* 2008, 64, 5051–5054. DOI: 10.1016/j.tet.2008.03.064.
- [40] Tao, M.; Bihovsky, R.; Wells, G. J.; Mallamo, J. P. Novel Peptidyl Phosphorus Derivatives as Inhibitors of Human Calpain I. J. Med. Chem. 1998, 41, 3912–3916. DOI: 10.1021/ jm980325e.
- [41] Stowasser, B.; Budt, K.-H.; Jian-Qi, L.; Peyman, A.; Ruppert, D. New Hybrid Transition State Analog Inhibitors of HIV Protease with Peripheric C2 Symmetry. *Tetrahedron Lett.* 1992, 33, 6625–6628. DOI: 10.1016/S0040-4039(00)61002-X.
- Zygmunt, J.; Gancarz, R.; Lejczak, B.; Wieczorek, P.; Kafarski,
 P. Stereoselective Synthesis of 2-Amino-1-Hydroxy-3-Phenylpropylphosphonic Acid. *Bioorg. Med. Chem. Lett.* 1996,
 6, 2989–2992. DOI: 10.1016/S0960-894X(96)00545-8.
- [43] Patel, D. V.; Rielly-Gauvin, K.; Ryono, D. E.; Free, C. A.; Rogers, W. L.; Smith, S. A.; DeForrest, J. M.; Oehl, R. S.; Petrillo, E. W. Alpha-Hydroxy Phosphinyl-Based Inhibitors of Human Renin. J. Med. Chem. 1995, 38, 4557–4569. DOI: 10. 1021/jm00022a022.
- [44] Fernández, M. C.; Ruiz, M.; Ojea, V.; Quintela, J. M. Diastereoselective Synthesis of 4-Alkylidene-2-Amino-4-Phosphonobutanoic Acids. *Tetrahedron Lett.* 2002, 43, 5909– 5912. DOI: 10.1016/S0040-4039(02)01275-3.
- [45] Seto, K.; Tanaka.; Sakuya; Sakota, R. Dihydropyridine-5-Phosphonate Derivatives Jpn. Patent n° JP60069089, 1985.
- [46] Seto, K.; Sakoda, R.; Tanaka, S. Dihydropyridine-5-Phosphonic Acid Cyclic Propylene Ester. US Patent US4839361, 1989.
- [47] Sakoda, R.; Kamikawaji, Y.; Seto, K. Synthesis of 1,4-Dihydropyridine-5-Phosphonates and Their Calcium-Antagonistic and Antihypertensive Activities. Novel Calcium-Antagonist 2-(Benzyl(Phenly)Amino)Ethyl 5-(5,5-Dimethyl-2-Oxo-1,3,2-Dioxaphosphorinan-2-Yl)-1,4-Dihydro-2,6-Dimethyl-4-(3-Nitrophenyl)-3-Pyridinecarboxylate Hydrochloride Ethanol(NZ-105) and Its Crystal Structure. *Chem. Pharm. Bull.* (*Tokyo*). **1992**, 40, 2362–2369. DOI: 10.1248/cpb.40.2362.
- [48] Sakoda, R.; Akiyama, S.-I.; Seto, K.; Shudo, N. S. Drug Effect-Enhancing Agent for Antitumor Drug. EP0353692A2, February 7, 1990.

- [49] Budzisz, E.; Nawrot, E.; Malecka, M. Synthesis, Antimicrobial, and Alkylating Properties of 3-Phosphonic Derivatives of Chromone. Arch. Pharm. Pharm. Med. Chem. 2001, 334, 381– 387. (200112). DOI: 10.1002/1521-4184.
- [50] Budzisz, E.; Graczyk-Wojciechowska, J.; Zieba, R.; Nawrot, B. A New Series of 2-Substituted 3-Phosphonic Derivatives of Chromone. New J. Chem. 2002, 26, 1799–1804. DOI: 10.1039/ b205800f.
- [51] Budzisz, E.; Brzezinska, E.; Krajewska, U.; Rozalski, M. Cytotoxic Effects, Alkylating Properties and Molecular Modelling of Coumarin Derivatives and Their Phosphonic Analogues. *Eur. J. Med. Chem.* **2003**, *38*, 597–603. DOI: 10. 1016/S0223-5234(03)00086-2.
- [52] Budzisz, E.; Krajewska, U.; Ró, M. Cytotoxic and Proapoptotic Effetcs of New Pd(II) and Pt(II)-Complexes with 2-Ehanimidoyl-2-Methoxy-2H-1,2-Benzoxaphosphinin-4-Ol-2-Oxide. Polish J. Pharmacol. 2004, 56, 473–478.
- [53] Roifman, C. M.; Demin, P.; Freywald, A.; Grunberger, T.; Rounova, O.; Sharfe, N. Preparation of Styrylacrylonitrile Derivatives as Modulators of Cell Proliferation, World Patent WO2005092904, 2005.
- [54] Abdou, W. M.; Salem, M. A. I.; Barghash, R. F. A Facile Access to Condensed and Spirosubstituted Pyrimidine Phosphor Esters. *Arkivoc.* 2007, 2007, 45–60. DOI: 10.3998/ark.5550190.0008.f06.
- [55] Chadalapaka, G.; Jutooru, I.; McAlees, A.; Stefanac, T.; Safe, S. Structure-Dependent Inhibition of Bladder and Pancreatic Cancer Cell Growth by 2-Substituted Glycyrrhetinic and Ursolic Acid Derivatives. *Bioorg. Med. Chem. Lett.* 2008, 18, 2633–2639. DOI: 10.1016/j.bmcl.2008.03.031.
- [56] Tabuchi, Y.; Ando, Y.; Kanemura, H.; Kawasaki, I.; Ohishi, T.; Koida, M.; Fukuyama, R.; Nakamuta, H.; Ohta, S.; Nishide, K.; Ohishi, Y. Preparation of Novel (Z)-4-Ylidenebenzo[b]Furo[3,2d][1,3]Oxazines and Their Biological Activity. *Bioorg. Med. Chem.* 2009, *17*, 3959–3967. DOI: 10.1016/j.bmc.2009.04.017.
- [57] Shidlovskii, A. F.; Peregudov, A. S.; Averkiev, B. B.; Bulychev, Y. N.; Antipin, M. Y.; Chkanikov, N. D. Three-Component Condensation of Trifluoromethyl-Substituted Cyanovinylphosphonates, Arylamines, and Ketones and Cytotoxic Activity of Products Thus Obtained. *Russ. Chem. Bull.* 2010, 59, 144–161. DOI: 10.1007/s11172-010-0057-8.
- [58] Davies, H.; Chennamadhavuni, S.; Bakin, A. Preparation of Dimethyl Phenylhexadienedioate Derivatives and Analogs for Use as Tak1 Kinase Inhibitors, World Patent n° 2013012998, 2013.
- [59] Balczewski, P.; Szczesna, D.; Nawrot, B.; Cieslak, M.; Kazmierczak-Baranska, J. E-3-Aryl-3-Oxoprop-1-Enyl-2-Phosphonic Acid and Its Derivatives, Methods for Their Preparation and Their Use. *European Patent n.* 2014, 2787001.
- [60] Szczesna, D.; Koprowski, M.; Różycka-Sokołowska, E.; Marciniak, B.; Bałczewski, P. Selective Horner-Wittig/Nazarov vs. Knoevenagel/Nazarov Reactions in the Synthesis of Biologically Active 3-Aryl-Substituted 1-Indanones. *Synlett.* 2017, 28, 113–116. DOI: 10.1055/s-0036-1588599.
- [61] Arsenjans, P.; Domraceva, I.; Paegle, E. Selenophenochromene Phosphonic Acids, Preparation and Use as Antiproliferative Agents. *World Patent WO*. 2021/038306 A1, 1–27.
- [62] del Corte, X.; López-Francés, A.; Villate-Beitia, I.; Sainz-Ramos, M.; Martínez de Marigorta, E.; Palacios, F.; Alonso, C.; de los Santos, J. M.; Pedraz, J. L.; Vicario, J. Multicomponent Synthesis of Unsaturated γ-Lactam Derivatives. Applications as Antiproliferative Agents through the Bioisosterism Approach: Carbonyl vs. Phosphoryl Group. *Pharmaceuticals (Basel).* 2022, 15, 511. DOI: 10.3390/ph15050511.
- [63] Neganova, M. E.; Aleksandrova, Y. R.; Nikolaeva, N. S.; Brel, V. K. Synthesis and Biological Testing of 3,5-Bis(Arylidene)-4-Piperidone Conjugates with 2,5-Dihydro-5H-1,2-Oxaphospholenes. *Bioorg. Med. Chem. Lett.* 2022, 74, 128940. DOI: 10.1016/j.bmcl.2022.128940.