Galaxy Small-Scale-Admin February 2024 Poll Results

Poll and Report Author: Vlad VISAN

Poll Respondents: Bernt, Matthias (UFZ, Leipzig, DE), Delisle, Lucille (EPFL, Lausanne, CH), Hotz, Hans-Rudolf (FMI, Basel, CH), Others

Table of Contents

I About the document	2
I.A How to read the document/how it was made	2
I.B Personal information	
I.C Limitations	
II Results starting from here: Galaxy instance characteristics	3
II.A Active users	3
II.B DB	3
II.C Computing	4
II.D Object store	
II.E Gravity	5
II.F Other comments	6
III Users - various	6
III.A End-user support	6
III.B User training	7
III.C User tool development	7
IV Admin – development	88
IV.A Why this section exists	
IV.B Admin workflow development	8
IV.C Admin tool development	9
IV.D Tool packaging	
V Admin – Galaxy upgrades	12
V.A DB schema migration	12
V.B Galaxy version upgrades	
VI Admin – other recurrent tasks	16
VI.A DB back-up	
VI.B Intentional Galaxy process restarts (for maintenance purposes)	17
VI.C Crashes	
VI.D Other recurrent admin tasks (not including tool dev, user assistance, upgrades, DB-backups,)	19
VII Total time, non-development admin tasks	20

I About the document

I.A How to read the document/how it was made

- A) Overall, I didn't change the question names nor the data
- B) But I did change a few values when I saw they were incoherent (ex: an answer of "0" that was meant to be "-1" (no answer) judging by the comment which clearly said "I don't know"). (However I did not systematically do this, I assume the answers to be correct).
- C) I also renamed and re-ordered a few questions for better clarity
- D) I removed a line entirely ("Comments" associated to end-user support) because it had 0 answers
- E) Next to each graph that had a "Comment "section, I put the (value/comments) combinations for only the values that had comments.
- F) The report includes Hans' answer from Feb. 20
- G) (Most of the graphs were generated by a R script I wrote)

I.B Personal information

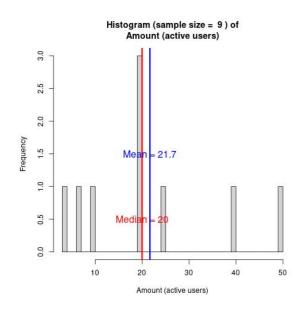
- A) I removed the names/emails before analysing
- B) I deleted the answers from the Framaforms website (after analysing them) since they contained names/emails.

I.C Limitations

- A) "Computing and Object Store should have been multiple-choice
- B) The "end-user support" question and comment was vague
 - Accidentally called it end-user assistance
 - But the numerical "avg. nb hours of end-user support per month" still got seemingly valid answers
 - The associated" Comment " field was misleading (it said " Comment (tool packaging) " because of a copy/paste mistake)
 - It got no answers because of this
- C) For the "Other recurrent admin. Tasks "question, I should have specified monthly/yearly.
 - As such, the apparent outliers might not actually be if divided by 12
 - \circ I was intentionally vague since the question was meant to be open-ended, but I should've still been more precise.
- D) Some arbitrariness in the time-length of some questions (week/month/year)
- E) Some arbitrariness in some questions' location
 - o "Do you use Ansible?" could've been grouped together with "Do you group Gravity"
 - $\circ\ \$ " Nb users " could have been in the " Users " section
- F) No doubt some missing questions
- G) Some potential overlap (e.g. "end-user support" and "other monthly admin.")
- H) Overall feeling that, question-wise, some sections were too detailed while others not enough, but I don't have enough Galaxy expertise to really fine-tune this.

II Results starting from here: Galaxy instance characteristics

II.A Active users

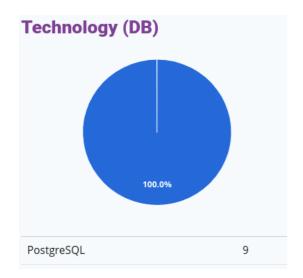


Amount (active users)	20	20	50	25	10
Comment (active users)	This number varies a lot, since there is a constant turnover at our instituteand not everybody who has attended the internal training sessions keeps on using Galaxy	Total 200	they're all students, generally they start/stop using the galaxy in batches of 20-30	There are about 5 times as many registered users as active users	total 84

Analysis:

- 3 categories : <10 // circa 20 // circa 50
- Active vs signed up: no problem having a lot more signed up than active users, no need to delete inactive users (in case they come back).

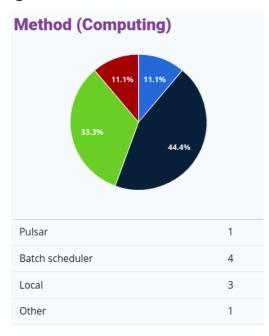
II.B DB



Technology (DB)	PostgreSQL
Comment (DB Technology)	Original, our server was run by a MySQL database, I have managed to do the transition (without loosing data) to PostgreSQL (see: https://galaxyproject.org/blog/2015-07-mysql-2-postgresql/)

Analysis: Necessarily PostgreSQL

II.C Computing

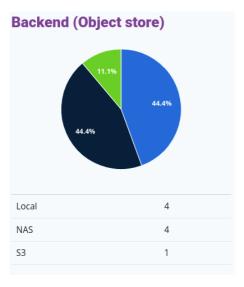


Analysis:

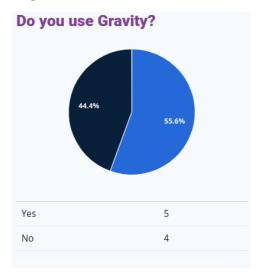
Multiple batch schedulers (usually HTCondor), sometimes with Pulsar, at least one on a separate machine from the batch scheduler, at least one on the same.

Method (Computing)	Local	Batch scheduler	Local	Batch scheduler	Pulsar	Batch scheduler	Other
Comment (Computing)	everything runs on a 28cores (double threaded) box	SLURM	sbatch scheduler on the same machine	Local HTCondor Deployment	HTCondor again, in addition to pulsar	Jobs run on a compute cluster provided by the university's central research IT team using a local custom job runner based around shared folders, to separate Galaxy from the cluster. Also, a script on the cluster head node submits the job to the cluster and writes files back to the directory indicating the job status. Essentially it's a file-based communication mechanism	mixture of custom job runner deploying to external resources and local

II.D Object store



II.E Gravity



Backend (Object store)	S3	NAS
Comment (Object	I mounted a s3 bucket locally that is	
store backend)	accessible through the data libraries.	Wish this was a multi-select, NAS + local files :)

Analysis: Usually local &/or NAS, a S3.

Do you use Gravity?	Yes	Yes	No
Details/ Comment (Gravity)	Yes but not directly, via Ansible	indirectly via Ansible	Not yet upgraded to a Galaxy version that requires use of Gravity

- About 50/50
- Recent versions seem to include it implicitly

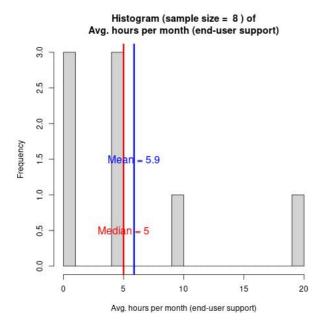
II.F Other comments

Other comments (cluster	Hardware: 16 cores (32 CPUs), 384GB	Mostly single-node machines	it was 3 nodes, one test, one prod, and one spare that ran other
characteristics)	RAM, 16TB storage		services + shared computational load

Analysis: Small clusters with, sometimes, a shared storage

III Users - various

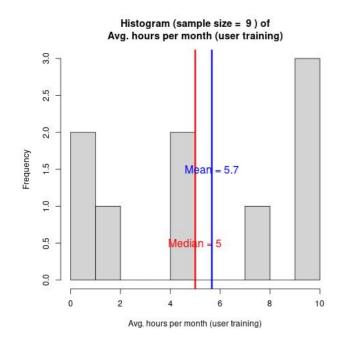
III.A End-user support



- 1 hour per week average end-user support
- Lots of training (though that's part of the next question)
- Lots of developing &/or debugging users' tools/workflows for them.

On average, hours per month (end-user support/assistance)	20	3	4
Comment (end-user support/assistance)	familiar with what tools are available or how to work with	Usually issues with Galaxy server not being available, tool failures, run out	Mostly fixing tools after tool error reports. Sometimes wrapping of new tools after requests.

III.B User training

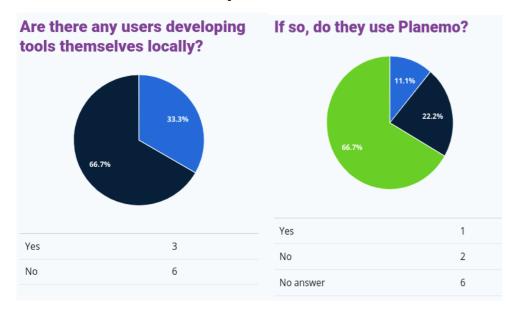


Nb. users	20	20	50	25	10
Avg. hours per month (user training)	5	10	10	0	5
Avg. hours training/user/ month	.25	.5	.2	0	.5
Comment (user training)	I give 2-3 courses (half day) a year using the GTN material.	This is the majority of my time. They do a tutorial, but then they need to do something different or special and I am the only one who can help debug workflow issues they encounter		No user training offered	A rarely do training classes. Preferred method is direct user assistance whenever help is required.

Analysis:

- 1 hour per week average user training
- Usually makes use of existing Galaxy tutorials, sometimes in-person
- The tutorials aren't always specific enough, requiring some custom Q&A

III.C User tool development



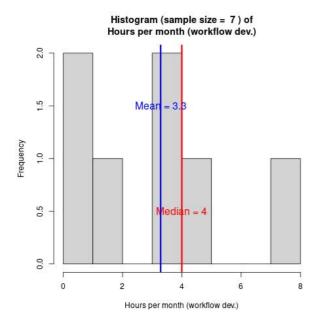
- Users developing their own tools is rare, and if they do, they rarely use Planemo, which I found surprising since I thought it was used to simplify tool dev.
- It turns out tool creation is mostly done through copy/pasting XMLs
- Planemo shines when it comes to tool testing, linting and publishing

IV Admin – development

IV.A Why this section exists

- I wanted to see how time-consuming and easy/difficulty developing tools/workflows was.
- I couldn't reach end-users directly, so I assumed some admins are also workflow/tool devs themselves
- Furthermore, I was curious how often tailor-made (or rather admin-made) tools/workflows were necessary for universities

IV.B Admin workflow development

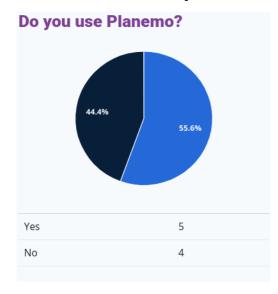


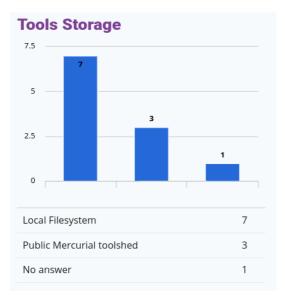
Hours per month (workflow dev.)		2
Comment (workflow dev.)	Very variable it can be 0 for months and then days	

Analysis:

• Average several hours a month, variable

IV.C Admin tool development





Analysis:

Amongst tool-developing admins, 5/7 use Planemo which shows it's a useful tool for tool testing, linting and publishing.

- Most tools are files on the same machine as Galaxy
- Some tools are used from public toolsheds
- No tools come from private toolsheds/repos
- For versioning, some admins load multiple versions locally e.g. tool_v1.1 and tool_v1.2 etc.
- Currently, admins write the tool, test & lint it with Planemo, then publish it locally
- Galaxy uses Mercurial internally, but one should forget this when developing tools
- All admins use git for their tools (maybe with git hooks to auto-copy a new version to a Galaxy tool folder?)

Histogram (sample size = 7) of Avg. hours per month (new tool dev.) Median = 6.4 Median = 4

10

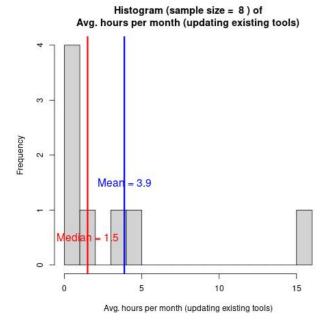
Avg. hours per month (new tool dev.)

15

20

On average, hours per month (new tool dev.)	20	3
Comment (new tool dev.)	I do not understand the question on Tools Storage? I only use tools via the public toolshed.	Very variable it can be 0 for months and then days

Analysis: Small (1 hour per week avg.) amount of tool dev per month.



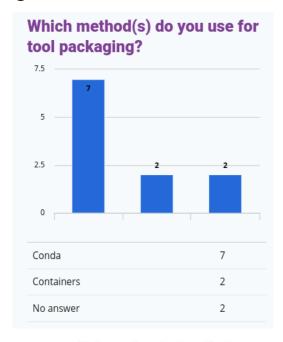
0

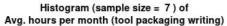
On average, hours per month (updating existing tools)	1	1
Cause/Comment (tool updates)	Could be 0 if I would automate it.	It's more likely to be 12 hours once a year than 1 hour a month every month for a year

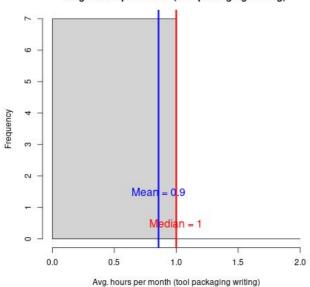
Analysis:

I wondered if tools became invalid because of non-backwards-compatible format changes, but that does not seem to be the case or someone would have mentioned it taking a lot of time (excluding the "16" value, which was anonymous so I cannot follow-up).

IV.D Tool packaging







Tool Packaging Method	Conda + Container
Comment (tool packaging method)	Conda only historic. I try to get rid of it.

Analysis:

Lots of Conda, a few containers.

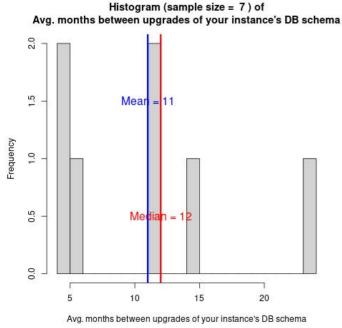
Avg. hours per month (tool packaging writing (Conda recipes/container config/))	1	1	
Comment (tool packaging cost)	We mostly used already packaged software	Should actually be "<1"	

Analysis:

Managing Conda envs for tools within Galaxy, doesn't take extra time compared to outside of Galaxy – I initially thought it might.

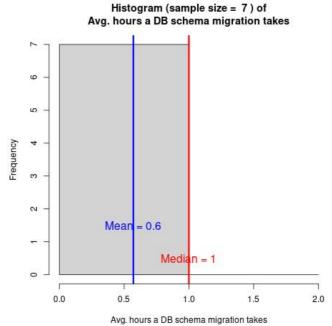
V Admin – Galaxy upgrades

V.A DB schema migration



Analysis

Happens on average once a year

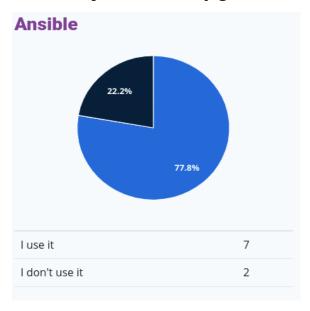


Analysis

Is very quick and transparent (assuming Ansible usage)

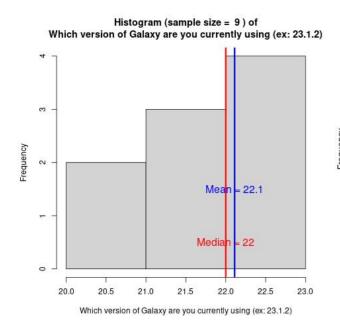
Avg. months between upgrades of your instance's DB schema	15	6	-1	4	4	24	-1
Avg. hours DB schema migration takes	0	0	-1	1	1	1	-:
Comment (DB Migration)	upgrading the database schema has not been a problem (except very long time ago) and happens within minutes (or even seconds)	I usually update to the previous version when the next release is published. DB migration is completely automatized don't think that admins need to worry about this.	The database migration is usually linked to the upgrade,	It's very fast thanks to Ansible. Upgrades of schemas only happen during galaxy releases which are like, kinda sorta 3x per year.	it's fine, thanks Ansible	Actually <1 (done as part of Galaxy version upgrades)	can't tell about migration time, sorry. This job is done by a sys admin

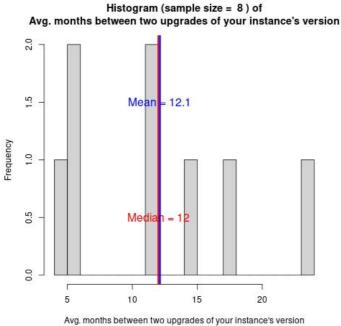
V.B Galaxy version upgrades



Analysis:

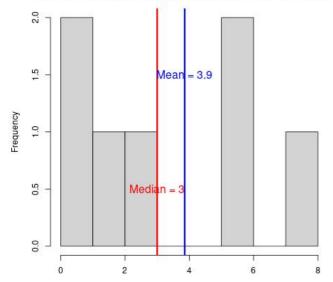
Is a highly-used (about 80%) tool that, according to the other sections, greatly simplifies admin.





- Half the respondents are able to continue using a version that is 2-3 years old, which means yearly updating isn't mandatory.
- But most update about once a year

Histogram (sample size = 7) of Avg. hours an upgrade takes (excluding DB Schema migration)



Avg. hours an upgrade takes (excluding DB Schema migration)

Nb. users	20	20	40	50	25	20	3
Avg. hours an upgrade takes	1	1	2	3	6	6	8

Analysis of the upgrade duration

- Avg 3 hours, big variance, which doesn't seem proportional to the amount of users, but rather other factors
- Apparently some updates are very simple (a few minutes) using Ansible, specifying a new "galaxy_commit_id" in the Ansible playbook. Conversely, those that don't use Ansible incur an extra cost.
- But other updates are long, for example 22.05, going from uWSGI to Gunicorn https://docs.galaxyproject.org/en/master/admin/migrating_to_gunicorn.html
 - Big infra/REST updates seem to happen about every 4 years based on historical-note, but maybe it's stabilised now? The transition to ASGI only happens once, after all.
- Some choose to update during summer holidays
- Some have multiples instances, potentially unsynchronised too
- Some have test deployments, which adds stability but take more time per update
- Some deploy on VMs, which induces some extra admin time (Vagrant/docker/Kubernetes,...)
- Custom plugins come with the risk of a yearly non-backwards-compatible change
 - This change is (usually, not always) easy to fix, but sometimes time-consuming to pinpoint.
 - Idea for easier pinpointing:
 - Documentation: Reading the plugin documentation and seeing what changed.
 - Diff: git difftool -t meld v22.05 v23.2.1 --dir-diff lib/galaxy/jobs/runners #specifically, __init.py__ BaseJobRunner
 - Should be less frequent over time as the plugin APIs mature

Avg. hours upgrade takes	6	1	NA	1	3	6	NA	2	8
		Get the newest	I would like to have all new features / new			Re motivations: keeping Galaxy current (easier to get			
		features and bug	datatypes into my instance. This is my		we try not to	help with newer version), some tool versions not			
What		fixes (minor).	motivation to upgrade.		change it	available for older Galaxy versions), get security and	can't tell		
are your		Some tools will	From 20.09 to 22.01 everything went		during the	bug fixes, get new features for users that are	about		better to do it
motivati	- new	only run with	smoothly I could upgrade in few minutes,		school year,	available on public instances	upgrade		voluntarily than
ons for	feature	recent versions.	simply by modifying the galaxy_commit_id in	S		10	time as		be forced at
an	S	The effort to	the playbook. But as 22.05 has a lot of	(minor)	new features	perform an upgrade and includes notifying users etc.	well.		some point as
upgrade	- trying	upgrade is usually	changes (the change from uWSGI to	mostly,	+ bugfixes	Time to prepare for upgrade (e.g. testing on Vagrant	This job		the latter will
?	to be	really small when	Gunicorn) I need to test the upgrade on a VM			, , ,	is done	Be	be more
	up-to-	not skipping	before running it for real. This requires a lot of	ally new			by a sys	up to	painful; access
	date	releases	time that I could not dedicate yet.	features.	break.	Galaxy release*** (continued next page)	admin	date	to new features

***(continued): Causes for this specific Galaxy admin (based on a follow-up conversation) are indicated below:

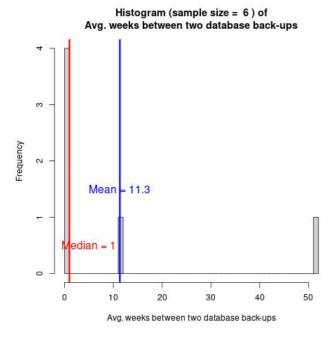
Major	Minor
 Custom job-runner plugin, with Galaxy upgrades (job-runner/job-wrapper base-class method body changes) inducing non-backwards-compatible changes in plugin behaviour, which can take a long time to pinpoint Not using the official Ansible uWSGI to Gunicorn (22.05) Separate test infrastructure/instance, as a precaution before every upgrade 	 Multiple instances Some non-Galaxy-related VM maintenance Not upgrading often => potentially bigger updates when the time comes Part time Galaxy admin => less time to dedicate

Analysis of the motivations for upgrading:

- New functionalities
- Minor bugfixes
- Easier to get assistance if on the most recent version
- Do it sooner rather than wait for a big cumulative update which may contain several issues.
 - Although some issues could "cancel each-other out" (e.g. if a part goes from tech A to B to C, then waiting could actually mean you only change from tech A to C directly).
- Some tools are only compatible with recent versions
 - Although, you can always just use a set older version of a tool ?
- Being compatible with Python versions
 - o Although for Galaxy's python there are workarounds https://docs.galaxyproject.org/en/latest/admin/python.html
 - And for tools' python versions, there is always Conda as a workaround

VI Admin – other recurrent tasks

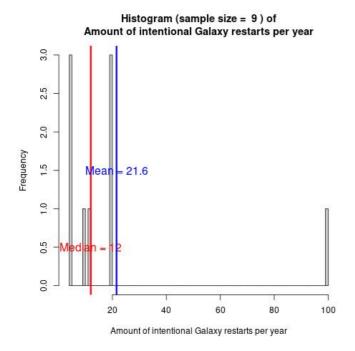
VI.A DB back-up



- Although not necessarily Galaxy related, I was curious about the best practices
- Avg. is 1 time per week, and instantaneous
- There is an Ansible role to automate your back-ups: galaxyproject.postgres:
 - https://galaxy.ansible.com/ui/standalone/roles/galaxyproject/postgresql/
 - https://github.com/galaxyproject/ansible-postgresql
- There is a tutorial that covers other aspects of the Galaxy DB admin tasks: https://training.galaxyproject.org/training-material/topics/admin/tutorials/backup-cleanup/tutorial.html

On average, weeks between two database								
back-ups	1	-1	1	1	1	12	-1	52
		Not sure.	The DB back-ups are	Ansible				
Method/	I do daily	Told my IT	automatically in the	automatically		Dump SQL to	I can't tell exactly but I	
Comment	backups (run	dept to do	Ansible playbook I	installed	Ansib	flat file and	would expect that it is	
(DB back-	as cronjob)	backups and	am running. The cron	database	le	gzip. Generally	routinously as the other	
ups)	using	never	job is set to run every	backups are	defaul	only done prior	datasets on file system on	rsync (yes, I know I need to
	'pg_dump'	checked :)	week.	what we use.	t	to upgrades	daily basis.	do it more often)

VI.B Intentional Galaxy process restarts (for maintenance purposes)



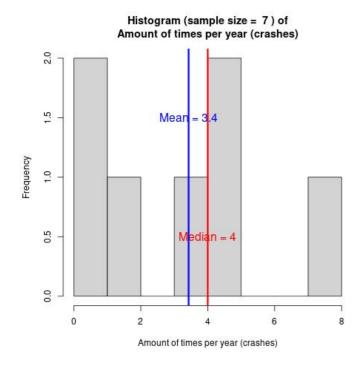
Context

- I had assumed restarts would heavily impact users, hence this question
- However, I was informed that restarts shouldn't interrupt existing jobs (be they local or on-cluster)
- Therefore, the only impact for a end-user should be a small 1-2 min website unavailability.
- Furthermore, I was told of the possibility of a gradual, one-by-one Galaxy service restart
 - Was this referring to graceful restarts? Or perhaps to graceful reloads?

- About once a month, although one admin manages to space it out to every 3 months
- The "100 times per year" answer: the respondent was anonymous, I could not follow-up on it, and since it's different from the others, maybe it can be, for now, ignored.
- "Change in tool version" But I was able to update (or add new) tools without restarting Galaxy.
- "Re-ordering of tools" I was able to do this without restarting Galaxy though?
- For applying system (Ubuntu, ...) updates
- "adding new reference data" I think this refers to having to restart Galaxy to add a new File Source, which I believe is the case.
- "tool that was not picked up" rare, hard-to-reproduce bug
- "config changes": I noticed some config files could be modified and taken into account, without restarting Galaxy. But others could not. I don't know if there is a clear list of these 2 categories of config files somewhere.
- For the TUS crashes details, see the next section (Crashes)
- Restart procedures:
 - see one of the answers in the next section (Crashes)
 - https://gravity.readthedocs.io/en/latest/subcommands.html#graceful
 - https://gravity.readthedocs.io/en/latest/advanced_usage.html#zerodowntime-restarts

Amount of intentional Galaxy restarts per year	12	4	4	10	20	20	4
Reason/Comment (restarts)	,	We have maintenance windows for our HPC every 3 month which I use for upgrades. I sometimes restart also unplanned which is no problem with a few dozen users (I just announce on short notice).	Server reboot for updates.	mostly for config tweaks or tools that didn't get picked up (rare & hard to reproduce)	config changes, testing out new	Generally done in response to addressing issues, don't normally restart otherwise	actually we have far more restarts (e.g. due to constant issues with the TUS service for upload)

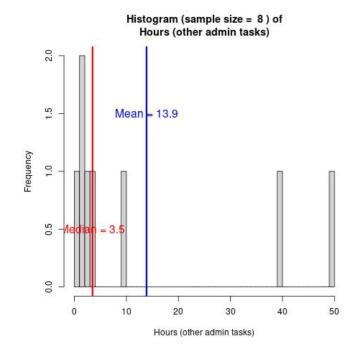
VI.C Crashes



- Avg. once every 3-4 months
- Should one have a back-up Galaxy instance just in case?
- Causes
 - Storage space full, or access rights problems
 - This causes secondary problems, such as PostgreSQL getting full, and Galaxy sometimes restarting over and over and filling the remaining space with logs
- Solutions:
 - https://github.com/usegalaxy-au/history-mailer ,
 https://galaxyproject.org/admin/config/performance/purge-histories-and-datasets/
 - Having a probe notify an admin if storage is nearly full
- TUS crashes specifically:
 - For a long time it was hard to reproduce/debug
 - But it was discovered, in April (after the poll), that it was because of some I/O delays, which can be fixed by setting the "retryDelays" TUS parameter: https://github.com/tus/tusd/issues/259
 - It does not seem like there is a way to change that parameter in the Galaxy Ansible for the built-in TUS
 - So, the respondent is considering solving this problem self-hosting a TUSD instance and connecting it to Galaxy

Amount of times per year (crashes)	8	2	4	5
Identified cause/Comment (crashes)	Usually caused by problems (file system) of the HPC	It was always storage issues. Then postgres fails to write and locks. Then Galaxy gets in a restart loop and generates logs filling whatever space was left.	Usually either disks full up or NFS problems	TUS upload service failing, storage issues, users overloading the resources (BLAST search with 500 MB sequence as query) Summarised follow-up of the TUS service failing: • After 22.05 update, did not work at all (solution: Apache → NGINX, & external LDAP → Galaxy-configured auth) • Even after fixing, stops working for all users, at seemingly random times every 3-6 months • File size does not seem to be a factor • The rest of Galaxy still works • Requires restarting Galaxy • Restart procedure: Stop jobs from dispatching first and inform Galaxy users per mail about unplanned maintenance -> check the job queue -> if empty, perform restart; in most cases are still jobs to run -> wait until all jobs have been finished before system restart • Restart procedure: no data loss till today (except for the broken uploads)

VI.D Other recurrent admin tasks (not including tool dev, user assistance, upgrades, DB-backups, ...)



- Some ambiguity monthly/yearly (I should've specified), but seems to be 3h per month avg. (assuming 10 & 40 are annual ;50 is specified as being such; and the others monthly)
- Cleaning " paused " jobs
 - I assume this refers to errored jobs that are infinitely "paused"
 - Could this be automated ?
- Adjusting user quotas & notifying users, see the "Solutions" sub-section of the "Crashes" section
- · Networking with other admins
- Troubleshooting tools (although already included in a previous section)
- Testing new Galaxy versions
- · Custom welcome-pages
- Working on workflows (although already included in a previous section)
- "Overview of (non-standard) resources " I assume this refers to adding custom File-sources
 - If so, could the users be allowed to do this themselves ?

Hours						
(other						
admin						
tasks)	10	3	2	4	50	2
	-interacting with our					
	sysadmins who are				I think over the year this might be	
	responsible for storage				a conservative estimate, tasks	
Descriptio	and system software of			automation again	include:	
n/	our server			(e.g. spent trying		
Comment	- following up on tool			to set up	- Managing user quotas	
(other	failure	Working on		automated "your	- Adding new users	
admin	- cleaning up 'paused'	automatizatio		account is too full"	- Adding/updating tools from	
tasks)	Galaxy jobs	n		emails., similar to	toolshed	Not sure whether this is included in user assistance already:
	- testing new galaxy	networking		https://github.com/	- Investigating issues reported by	setting up/updating Galaxy's institutes custom welcome page
	versions on our test and	with other	automa	usegalaxy-au/histo	users (tool failures, running out of	with tutorials, overview of plant reference genome resources
	development servers	admins	tions	<u>ry-mailer</u>)	space)	(all non-standard), setting up specialised workflows for users.

VII Total time, non-development admin tasks

Statistic (median)	Tasks	End-user support (partially counting user training twice)	User training	DB migration	Galaxy upgrade	DB back- up	Intentional restarts	Crashes	Other recurrent admin tasks	Total
Frequency (nb.	months)	.251	1	12	12	<1	1	3.5	1	NA
Hours taken		1.25 ²	5	<1	33	0	14	25	3	NA
Hours/month (divided by frequency if initially non-monthly)		5	5	0	.25	0	1	.57	3	14.82

¹ Estimated

² Calculated proportionally

 $^{^{3}}$ Lots of variance, for some admins much higher, also depends a lot on which update

⁴ Estimated

⁵ Estimated