

War and commercial exchanges in the late medieval Aegean: Investigating the metal provenance of the Chalcis Hoard

Emilie Bérard, Federico Carò, Philippe Dillmann

▶ To cite this version:

Emilie Bérard, Federico Carò, Philippe Dillmann. War and commercial exchanges in the late medieval Aegean: Investigating the metal provenance of the Chalcis Hoard. Journal of Archaeological Science: Reports, 2024, 54, pp.104465. 10.1016/j.jasrep.2024.104465. hal-04491761

HAL Id: hal-04491761 https://hal.science/hal-04491761

Submitted on 6 Mar 2024

HAL is a multi-disciplinary open access archive for the deposit and dissemination of scientific research documents, whether they are published or not. The documents may come from teaching and research institutions in France or abroad, or from public or private research centers. L'archive ouverte pluridisciplinaire **HAL**, est destinée au dépôt et à la diffusion de documents scientifiques de niveau recherche, publiés ou non, émanant des établissements d'enseignement et de recherche français ou étrangers, des laboratoires publics ou privés.

1	War and commercial exchanges in the late medieval
2	Aegean: investigating the metal provenance of the Chalcis
3	hoard
4	Emilie Bérard ^{1,2*} , Federico Carò ² , Philippe Dillmann ¹
5 6 7 8 9	1: Laboratoire Archéomatériaux et Prévision de l'Altération : IRAMAT UMR7065 CNRS and NIMBE UMR3685 CEA/CNRS, Université Paris-Saclay, CEA Saclay, Gif-sur-Yvette, France. 2: Department of Scientific Research, The Metropolitan Museum of Art, 1000 Fifth Avenue, New York, NY 10028, USA.
10	*corresponding author:
11	e-mail: <u>eberard33@gmail.com</u>
12	Present address: Université Paris-Saclay, CNRS, ICMMO, Orsay 91400, France
13 14	Abstract
15	At the end of the Middle Ages the Aegean was an active trade area, connected to numerous exchange
16	networks. Arms and armor were strategic products, exchanged over extra-regional distance through
17	the Mediterranean trade. To shed light both on military goods manufacturing and Aegean trade
18	networks, this paper focuses on the archaeometric examination of thirteen medieval pieces of armor
19	found in Chalcis (Euboea Island, Greece), then a Venetian hub. Our aim was to perform a provenance
20	study of the metal, based on the LA-ICP-MS analysis of trace rare earth elements in the slag inclusions
21	of the metal artefacts, combined with statistical approaches to compare the chemical signatures with
22	published reference groups. Until now most of these objects were considered imported from northern
23	Italy, whereas the chemical approach highlighted several subsets. Seven samples have a chemical
24	signature compatible with a reference group of Italian style defenses, while others present different
25	chemical tracers such as high Titanium content, that could indicate the use of regional metal resources
26	(Macedonia). These results bring new insight into the Aegean trade network opening the door to more
27	extensive studies in the area.
28	Keywords : Archaeometallurgy, iron artefacts, arms and armor, provenance study, Middle Ages
29	
30	

31 **1. Introduction**

32

33 The late medieval Aegean was marked by multiple conflicts for the control of land and sea territories 34 and saw encounters between various communities (Byzantine, Latin, Turkish...). In this context, arms 35 and armor were commodities of crucial importance, exchanged through the Mediterranean trade but 36 also through the looting and reuse of weapons collected by the soldiers on the battlefield. While 37 written sources provide crucial information on the trade routes (Sprandel, 1970; Valérian, 2017), they 38 remain insufficient to assess the importance of these exchanges on a regional scale. Hence artefacts 39 are precious witnesses, whose study is essential to detail the morphology of exchange networks. 40 Although archaeometric investigations have been performed on European armor for several decades (Bérard, 2019; Bérard et al., 2020; Böhne, 1961; Brewer, 1981; Imiołczyk et al., 2020; Kraner et al., 41 42 2019; Leever, 2005; Williams, 2011, 2003; Williams et al., 2012; Williams and De Reuck, 1995), few 43 were made on medieval ones. Hence, the hundreds of armor discovered at Chalcis (Ffoulkes and 44 Traquair, 1911; Kontogiannis, 2012) constitute valuable evidence to document the eastern Mediterranean network exchanges and the history of armor making. 45

46 This set of artefacts includes over 400 objects, the majority of which are typo-chronological dated to 47 the 14th and early 15th centuries. The set was discovered in 1840 in the ancient fortress of Chalcis 48 (Euboea Island) when, according to the historian Jean-Alexandre Buchon, a wall (whose present 49 location is unknow) collapsed. At the end of the Middle Ages, Chalcis was a Venetian hub named 50 Negroponte. The terminus ante quem of the hoard is dated to 1470, when the city fell to the Turks 51 (Ffoulkes and Traquair, 1911; Kontogiannis, 2012). Soon after their discovery they were first stored in 52 Athens in the Ethnological Museum where in 1919-1920, Bashford Dean, curator at the Metropolitan 53 Museum of Art (New York), acquired about two hundred pieces (Dean, 1925). Following his death in 54 1928 they were kept in the MET. Today the hoard is dispersed among several collections, most of the 55 pieces being kept in the MET and in the National Historical Museum (Athens).

56 The majority of the pieces were originally identified by scholars as of western European manufacture 57 (Dean, 1925). Of important interest are the armorers marks still preserved on some pieces, attributed to Italian workshops (see an example Figure 1, "A" showing a mark attributed to the Milanese Missaglia 58 59 workshop), leading to assume that almost all of the hoard was Italian made and imported by the 60 Venetians. Nevertheless, this Italian-centric perspective needs to be reexamined. Some of the marks 61 applied has not been linked to any known workshop or armorer. Furthermore, the mobility of skilled Italian craftsmen is attested in many parts of Europe (La Rocca, 2017; Painsonneau, 2004, p. 25; Reppel, 62 2008) but also in the Aegean, notably in Genoese and Venetian territories (Balard, 1978; Racine, 1995; 63

64 Thiriet, 1975). In addition, it is possible that Italian-style objects not bearing marks were made by local 65 craftsmen reproducing the Italian style. Part of the artefacts shows particular stylistic features only 66 known from Chalcis and other Aegean sites, that do not fit an Italian-style, (such as the two pieces sallet shown on Figure 1, "C"). Their distinctive morphology and multi-piece assemblage have led to 67 the assumption of a regional production, especially in Dalmatia (Blair, 1982), while some objects of 68 Turkish style (kept at the National Historical Museum in Athens) would rather suggest a Middle East 69 70 origin (Kontogiannis, 2012). The complexity of the hoard also underlines its historical importance, as it 71 reflects war practices (such as looting), the mobility of weapons and soldiers and the variety of 72 communities involved in the medieval Aegean.

73 Investigations of the ferrous alloys can provide answers to these open questions. Although a first 74 metallographic examinations has been already published on a few Chalcis samples (Williams, 2003), 75 crucial questions regarding the nature and origin of the metal used remains unexplored. Several 76 methodologies have been proposed to shed light on the metal provenance based on the comparison 77 of isotopic signature (Brauns et al., 2020, 2013; Degryse et al., 2007; Dillmann et al., 2017; Milot et al., 78 2021, 2016; Schwab et al., 2006), major (Blakelock et al., 2009; Buchwald and Wivel, 1998; Charlton et 79 al., 2012) and lithophile trace elements ratios (Coustures et al., 2006, 2003; Desaulty et al., 2009; Disser 80 et al., 2016; Leroy et al., 2012, 2011; L'Héritier et al., 2020, 2016; Pagès et al., 2022) in slag inclusions (SI). The latter approach is based on the follow-up of the chemical signature from the initial ore to the 81 82 SI that remains entrapped in the metal artefact. During the bloomery process used to transform ore 83 into metal, some of the chemical elements ("non reduced compound' NRC) are not reduced and 84 remain in the same proportion in the slag left as a waste at the ironmaking site. This chemical signature 85 is also preserved in the small parts of the slag entrapped in the metallic matrix, under the form of 86 inclusions. Thus, by determining the chemical composition of SI both in terms of major and lithophile 87 trace elements and by comparing it with available reference data, it is possible to evaluate the 88 compatibility of the ferrous alloys. Several analytical techniques have been used, tailored to those SI 89 (< 30μm, see Figure 2) found in armor, such as μ-XRF (Leroy et al., 2011) and LA-ICP-MS (Bérard et al., 90 2020). The latter methodology has recently allowed to quantify about fifteen trace elements in armor 91 samples, highlighting ancient exchange networks and trade, such as in Lombardy, a reputed area of 92 steel and arms and armor manufacture(Bérard et al., 2020), and from which some of the Chalcis pieces 93 may have been produced.



95

Figure 1 – Examples of armor from Chalcis examined, "A" upper arm defense with an Italian mark detail (Milanese Missaglia
 workshop) shown on the reverse side (MMA 29.150.57), "B" brigandine plate (MMA 29.150.90ii) with a mark M surmounted
 by a star, "C" Helmet defense (MMA 29.158.42) with specific stylistic features different from Italian-style armor of the same
 period and a mark S surmounted by a crown

In this paper, we present a first provenance study of thirteen armor from Chalcis in the collection of The Metropolitan Museum of Art (New York), based on the analysis of lithophile trace elements in SI, combined with statistical approaches. Our aim is to estimate the variability of the supply sources through the investigation of the metal and compare their chemical signature with reference sets of European armor previously defined (Bérard et al., 2022, 2020).

105

106 **2.** Set of artefacts

107

108 Thirteen artifacts were selected for analysis (see Table 1), according to the condition of their metal 109 surfaces. Three of the marks applied on the pieces studied (MMA 29.150.57, MMA 29.150.18, .115, and MMA 50.160) have been identified in the literature devoted to Italian armor (Boccia, 1982). The 110 111 others remain unidentified but the brigandine breastplates marks (MMA 29.150.90ii, MMA 29.150.90oo, MMA 29.150.90t) and mark on piece MMA 29.158.42 are assume to be of Lombard origin 112 113 (Eaves, 2014; Boccia et al., 1980). Piece MMA 29.150.18, .115 is a composite piece of the lower vambrace (forearm defense) 29.150.18 and the couter (elbow defense) 29.150.115. The two elements 114 115 belonging to the Chalcis hoard were united in the MET.

As ancient ferrous alloys can be heterogeneous and likely to present several chemical families of SI, sampling size and location were chosen to ensure a minimum alteration for the artefact while guaranteeing the representativeness of the results. Thus, delamination areas on the plates have been avoided and sample size was fixed to about 6mm long and 2mm wide, the thickness of the sample corresponds to that of the armor plate. Samples were collected with a small rotary cutting tool and a diamond-coated blade.

122

Table 1 – Pieces selected for study

Identification Number	Category	Sub- category	Date	Type of mark	Sample(s) number	Additional information	
MMA 2005.466.4	Torso defence	Small plate from brigandine	ca. 1450	-	2005-466-4		
MMA 29.150.105	Torso defence	Coat of Plates, or Brigandine	ca. 1400	-	29-150-105		
MMA 29.150.18, .115	Arm defence	Forearm defense (Vambrace)	15th century	Split cross with double S	29-150-18.22		
WIWA 25.150.16, .115	Arm defence	Elbow defense (Couter)	15th century		29-150-18.1		
MMA 29.150.57	Arm defence	Upper arm defense (Rerebrace)	ca. 1430–40	M with cross and split leg (attributed to Missaglia)	29-150-57		
MMA 29.150.90ii	Torso defence	Large plate from brigandine	1400– 1450	M surmounted by a star	29-150-90ii		
MMA 29.150.90oo	Torso defence	Large plate from brigandine	1400– 1450	M surmounted by a star	29-150-9000		
MMA 29.150.90t	Torso defence	Large plate from brigandine	1400– 1450	Letter B mark	29-150-90t		
MMA 29.158.42	Head defence	Great sallet	possibly 1420–50	S surmounted by a crown	29-158-42	stylistic features only known from Chalcis and the Aegean	
MMA 49.120.7	Head defence	Lower plate of a bascinet	early 15th century	-	49-120-7	stylistic features only known from Chalcis and the Aegean	
MMA 50.160	Arm defence	Left vambrace	ca. 1400	YO with cross and split leg	50-160g		
MMA 49.120.5	Head defence	Lower plate of a bascinet	early 15th century	-	49-120-5	stylistic features only known from Chalcis and the Aegean	
MMA 49.120.8	Head defence	Lower plate of a bascinet	early 15th century	-	49-120-8	stylistic features only known from Chalcis and the Aegean	

MMA unacc#1	Torso defence	Small plate from brigandine	ca. 1450	-	unacc1	

600 μm

124

123

- 125 Figure 2 Optical micrograph of a sample cross section (29.150.90t) showing slag inclusions entrapped in the metallic matrix.
- 126

3. Materials and methods

127 128

129 Samples were embedded in epoxy resin and studied in cross section. They were grinded using abrasive papers (MICRO-MESH[™] REGULAR, grade 1800-4000). Final polishing was performed using diamond 130 polishing media of 9µm, 3µm and 1µm. The major compositions of the SI were determined using 131 132 Energy Dispersive Spectrometry (EDX with silicon drift detector) coupled with a Scanning Electron 133 Microscope (SEM-FEG JEOL 7001-F) at the LAPA-IRAMAT-NIMBE laboratory (France). A probe current 134 of about 8 nA and a 15 kV accelerating voltage were used. To pursue a provenance study using 135 lithophile elements in SI, it is necessary to determine the major elements compositions of a statistically 136 representative number of SI (a minimum of 40 SI is recommended (Dillmann and L'Héritier, 2007)). In 137 our case, this condition was met by analyzing the chemical composition of the SI on the entire cross 138 section of the samples. The protocol described in Bérard et al., (Bérard et al., 2020) was followed to 139 both detect the SI by image analysis using the Aztec particle analysis software (Oxford company), and 140 estimate the compositions of each SI on the whole surface of the sample. Concentrations were 141 determined after normalization of the total signal (considered to be 100%), of the set of elements 142 known as major components of iron slags (O, Na, Mg, Al, Si, P, S, Cl, K, Ca, Ti, V, Cr, Fe, Mn).

Phosphorus is a strong chemical marker frequently found in ancient iron alloys (L'Héritier et al., 2019;
J. W. Stewart et al., 2000, 2001). Its presence in significant amount (> 0.1 wt.%) in the metal matrices
was checked on samples showing significantly elevated levels in some SI (> 2wt.%), using a microprobe
with a wavelength dispersive X-rays spectrometer (SX 100 CAMECA, accelerating voltage 15kV, current
probe about 200nA, ICMPE, Thiais, France).

In Europe, during the late Middle Ages, two main ironmaking processes were used: the direct (single step: bloomery furnace) and indirect (two steps : blast furnace and finery) processes. However, no provenance study based on the analysis of lithophile trace elements in SI can be pursue for metal

151 associated with the indirect process, as the NRC-based signature of the ore (smelting system) is lost 152 during the separation between the metallic phase and the blast furnace slag during smelting. (Dillmann 153 and L'Héritier, 2007; Disser et al., 2014). In order to determine if the SI families related to the smelting 154 slag have a composition compatible with the bloomery process, the procedure proposed by Dillmann 155 and L'Héritier (Dillmann and L'Héritier, 2007) and completed by Disser et al., (Disser et al., 2014), was followed. Contrary to other inclusion families generated by the use of fluxes during forging or by 156 157 fragmentation of the SI, SI related to the smelting slag are characterized by constant NRC ratios 158 (Dillmann and L'Héritier, 2007) (in particular %Al2O₃/%SiO₂, %MgO/%Al₂O₃, %K₂O/%CaO).

Recycling practices, by welding several pieces of metal, also need to be addressed. Recent work has shown that, in cases where the metal is derived from the direct reduction process, recycling does not irreparably alter the chemical signature of the objects, thus allowing provenance studies to be carried out (M. L'Héritier and P. Dillmann, 2009). Such practices can be identified by the presence of spatially distinct SI families in the sample. Hence, the following procedure has been applied for each SI family identified in the samples, representative of one or more smelting slags in case of welding.

After selecting SI coming from the smelting stage, an average weighted major element content was
calculated for each sample (Desaulty et al., 2009; Dillmann and L'Héritier, 2007; Leroy et al., 2012).
This transformation evaluates a "surface weighted average composition" of all the inclusions analysed
on a cross section to facilitate comparisons between the samples.

169
$$\% E^* = \sum_{i=1}^n (\% Ei \times \frac{Si}{St})$$

170 Where % Ei is the composition of a given inclusion, Si the surface of the inclusion analysed, St the 171 sum of all the inclusion surfaces.

Discrimination between the two smelting processes (bloomery or indirect process) was made using a
 reference database (see Supplementary materials) (Dillmann and L'Héritier, 2007; Disser et al., 2014).

174 For each sample compatible with the bloomery process, a dozen of the biggest SI was chosen for 175 analysis by LA-ICP-MS. Analyses were made at the Centre Ernest- Babelon-IRAMAT (Orleans) with a 176 sector field ICPMS Element XR (Thermo Scientific) coupled to an excimer laser (ArF*, 193 nm, 177 RESolution S155-E, Resonetics). The methodology published in Bérard et al., (Bérard et al., 2020), was 178 followed to calculate relative concentrations of trace elements in small slag inclusions (<30µm) found 179 in armor samples, especially Y, Nb, Ba, La, Ce, Nd, Sm, Eu, Yb, Hf, Th, U. SI containing at least one of 180 these elements below the quantification limit (10 × SD) were excluded for provenance analysis 181 comparison by statistical approaches (Bérard et al., 2020).

Iron oxides are differentially reduced during smelting, according to the thermodynamic conditions in the furnace. Therefore, their absolute concentrations in the slag and in the SI being variable, they cannot be directly compared, and a transformation of the data is required. We have chosen to apply a log-ratio data transformation already used for the purpose of ancient ferrous alloys provenance study (Dillmann et al., 2017; Disser et al., 2016; Leroy et al., 2012).

187
$$X_{E} = Log([E]) - \frac{1}{N} \sum_{k=1}^{N} Log([E_{k}])$$

188 Where:

189 X_E is the transformed value for each element

190 [*E*] is the measured concentration for each element

191

192 Finally, chemical signatures were compared by combining unsupervised multivariate approach 193 (Principal Component Analysis, PCA, and PCA combined with Hierarchical Clustering Analysis, HCA) and 194 a supervised approach (Linear Discriminant Analyses, LDA), using R software (MASS FactoMineR and 195 ggdendro packages). The potential advantages and drawbacks of each method for provenance analysis 196 in archaeometallurgy have been widely discussed previously (Disser et al., 2016; Leroy et al., 2012; 197 Tomczyk et al., 2023). PCA analysis aims at representing the global dispersion of multidimensional 198 clusters and provide information regarding the influence and relations of the variables on the cloud 199 projection. As the last principal components are likely to contain noise, PCA can be combined with HCA 200 to consider only the principal components that contain relevant information (approximately 90% of 201 the total variance) (Disser et al., 2016). In this study we choose to conduct HCA based on Euclidian 202 distance using the Ward method of agglomeration, as advised by previous studies focusing on iron 203 provenance (Dillmann et al., 2017; Disser et al., 2016). Nevertheless, PCA results may be dominated by 204 variables or dataset with highest variance, leading to an important overlapping. On the contrary, 205 supervised analysis such as LDA may improve discrimination between the clusters, providing that 206 reference data of chemical signatures have been thoroughly established (Disser et al., 2016; Leroy et 207 al., 2012). L'Héritier et al., 2020 (L'Héritier et al., 2020) showed the interest to cross several approaches 208 (supervised and unsupervised) to discriminate between several hypotheses in the case of ferrous alloys 209 provenance study. Building on this work we choose to compare the results given by both LDA, PCA and 210 PCA-HCA approaches to establish three levels of provenance compatibility between two clusters:

high compatibility: clusters are not separable by both PCA and LDA approaches;

compatibility probable (clusters presenting chemical similarities) : clusters separable by a LDA
 approach but not with PCA approach;

incompatibility: clusters separable by both LDA, PCA and PCA-HCA approaches.

215

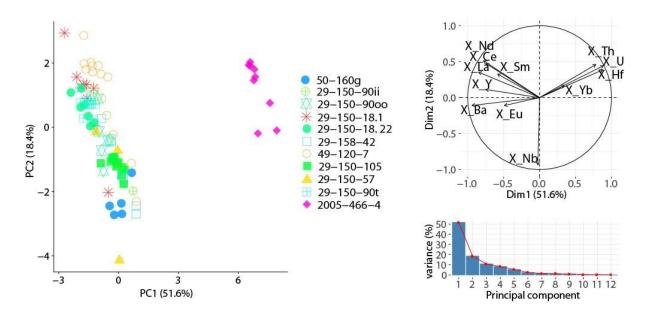
4. Results and discussion

216 217

First, we will consider the major elements chemical tracers such as phosphorus and manganese. As shown in Table 2, phosphoric iron was evidenced for two samples (unacc1 and 49-120-5). The majority of the samples are characterized by low phosphorus content (%wt.P*<0.5) and high manganese content (%wt.Mn*>1) in the SI. Two samples (unacc1, 2005-466-4) are also distinguished by a high titanium content (%w.Ti* > 1)

Trace element ratios were compared for samples compatible with the bloomery process and exempt from values below the quantification limit (10 × SD) for each measured trace element (dataset are available in Supplementary materials). Thus samples 49-120-5, unacc1 and 49-120-8 that did not meet these conditions are excluded in the following.

A Principal Component Analysis made on the transformed value of the trace elements concentration confirmed that one sample (2005-466-4), present a different chemical signature from the other samples, in particular in terms of Th, U and Hf contents (see Figure 3). The other principal components are shown in Supplementary materials.



231

Figure 3 - PCA carried out on the transformed data of SI originating from Chalcis armor projected onto PC1 and PC2 (other
 components are available in Supplementary materials)

As the majority of the Chalcis armor was assumed to be of Italian manufacture, their chemical signature has been compared with a reference dataset of Italian-style armor analyzed by Bérard et al., (Bérard et al., 2020). The chemical signature of this group has been fully characterized and constitutes a first 237 reference set associated with an Italian armor style. Except for two samples, PCA results show that the 238 Chalcis armor and the reference dataset of Italian-style armor overlap into the same cluster, suggesting a common provenance of the metal. Sample 2005-466-4 is clearly isolated and characterized by the 239 240 presence of X_Th, X_U and X_Hf, opposed to X_Ba variable(see Figure 3). After excluding sample 2005-241 466-4, sample 29-150-90t is slightly detached from the reference dataset of Italian-style armor, 242 particularly by the X_Hf variable (see Figure 5). To confirm this observation, a HCA was made on the 243 principal components of the PCA that cumulate about 90% of the variance, using the Ward's method. Sample 29-150-90t is isolated on one main branch (see Figure 6). 244

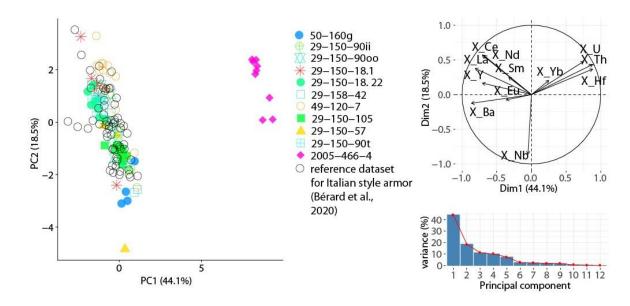


Figure 4 - PCA carried out on the transformed data of SI originating from Chalcis armor and the reference dataset for Italian
 style armor (Bérard et al., 2020) projected onto PC1 and PC2

248

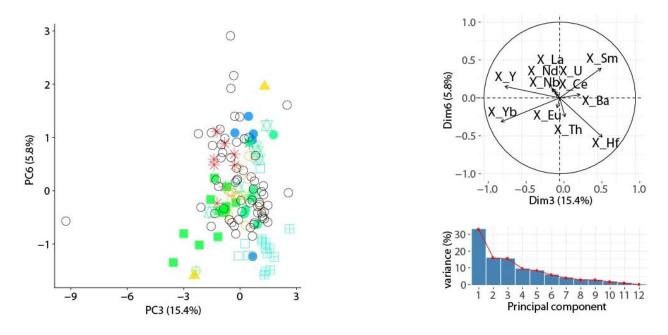


Figure 5 - PCA carried out on the transformed data of SI originating from Chalcis armor (sample 2005-466-4 excluded) and
 the reference dataset for Italian style armor (Bérard et al., 2020) projected onto PC3 and PC6

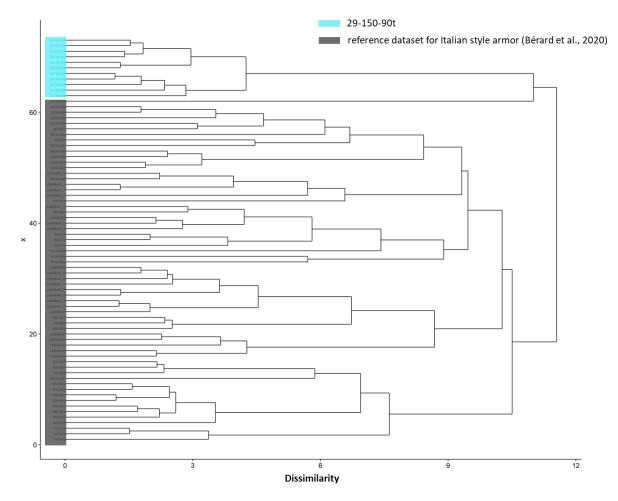


Figure 6 - dendrogram showing the clustering performed on the results of the PCA on sample 29-150-90t and the reference
 dataset for Italian style armor, by taking into account the first seven PC which express 90% of the variance.

LDA confirms these observations. Inclusion of each sample was individually compared with the reference dataset for Italian style armor (Figure 7). Sample 2005-466-4 is the most distant from the reference dataset, followed by sample 29-150-90t. Two other samples are clearly separated from the reference set by LDA: samples 29-150-18.1 and 29-150-57. On the contrary other samples cannot be separated from the reference dataset for Italian style armor. A summary of the provenance compatibility considering both LDA and PCA-HCA results is presented in Table 2.

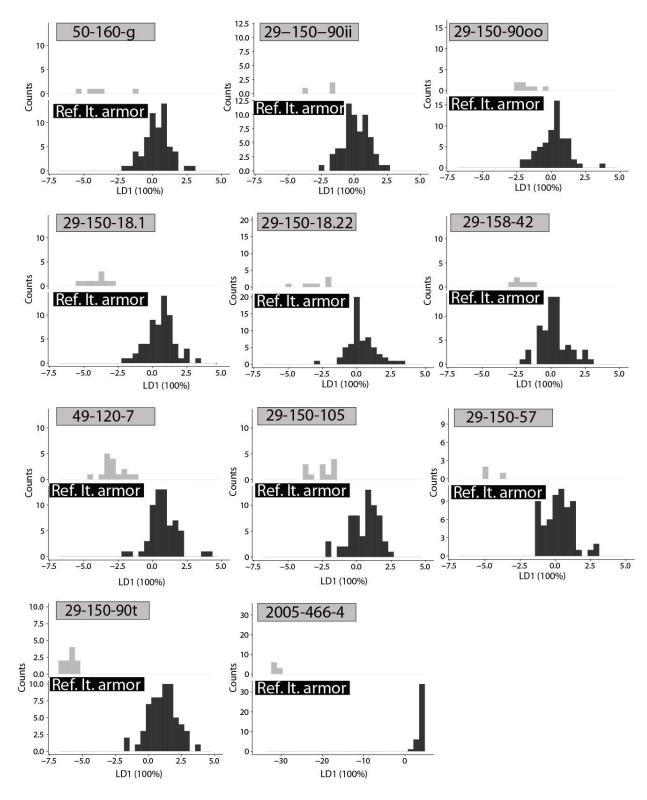




Figure 7 - LDA carried out on the transformed data of SI originating from Chalcis armor plates and from the reference dataset of Italian style armor published in Bérard et al. 2020.

- 267 Table 2 Summary of the provenance study: LDA and PCA approach comparison, Comparison of average weighted Mn, P
- and Ti content (E* see Methodology) of the SI originating from the Chalcis armor, phosphorus presence in significant amount
 (>0.1 wt.%) in the metallic matrix.
- 270 Colum 6 : High compatibility with reference dataset of Italian style armor (not separable by a LDA or PCA approach)
- 271 Colum 7 : Chemical similarities with reference dataset of Italian style armor : compatibility probable (Separable by a LDA
- 272 approach but not with PCA approach)
- 273 Colum 8 : Not compatible with reference dataset of Italian style armor (Separable by a LDA and PCA approaches or
- 274 composed of phosphoric iron)

Sample number	%wt. Mn*	%wt. P*	%wt. Ti*	Phosphoric iron (%wt.P > 0.1 in metallic matrix)	Colum 6	Colum 7	Colum 8
50-160g	5.4	0.6	0.1		х		
29-150-90ii	6.3	0.1	<ld< th=""><th></th><th>Х</th><th></th><th></th></ld<>		Х		
29-150-9000	5.5	<ld< th=""><th>0.2</th><th></th><th>Х</th><th></th><th></th></ld<>	0.2		Х		
29-150-18.1	10.6	0.2	0.3			х	
29-150-18.22	1.5	<ld< th=""><th>0.2</th><th></th><th>Х</th><th></th><th></th></ld<>	0.2		Х		
29-158-42	6.7	0.6	0.2		Х		
49-120-7	4.6	<ld< th=""><th>0.2</th><th></th><th>Х</th><th></th><th></th></ld<>	0.2		Х		
29-150-105	3.7	0.2	0.1		Х		
29-150-57	5.9	0.2	0.2			х	
29-150-90t	2.0	<ld< th=""><th>0.2</th><th></th><th></th><th></th><th>Х</th></ld<>	0.2				Х
2005-466-4	0.4	0.2	2.8				Х
unacc1	0.6	2.5	1.4	Х			Х
49-120-5	7	0.2	0.1	Х			Х
49-120-8	0.2	0.8	0.2				

276 The provenance study conducted here strengthens the hypothesis of an Italian manufacture for five 277 marked armor elements (MMA 50.160.g, MMA 29.150.90ii, MMA 29.150.90oo, MMA 29.150.18, .115 278 forearm defense, MMA 29.158.42), as they share a common chemical signature, compatible with a 279 reference dataset for Italian style armor according both to PCA and LDA analysis. Two other pieces, 280 unmarked, have also a chemical signature compatible with this group (MMA 49.120.7, MMA 29.150.105), while two pieces (sample 29-150-57 and sample 29-150-18.1), show chemical similarities 281 with this group (PCA compatibility), consequently their compatibility was deemed probable. This slight 282 283 difference in chemical signature for piece MMA. 29.150.57, bearing a Missaglia mark (Milanese 284 workshop) could illustrate the chemical variability of the Lombard iron-making production area. The variation of chemical signature for samples 29-150-18.22 and 29-150-18.1 is in good accordance with 285 286 the history of the whole piece (MMA 29.150.18, .115). As specified in the "Set of Artefact" section, piece MMA 29.150.18, .115 is an assemblage of two Chalcis pieces: a forearm bearing an Italian mark
(sample 29-150-18.22), whose chemical signature have a high compatibility with the reference dataset
of Italian style armor and an unmarked couter (sample 29-150-18.1).

290 Further research is needed to identify precisely the provenance of the metal, although several 291 hypotheses can be made. Chalcis being a strategic location for Venice in the Aegean, the city received 292 war material from the Republic particularly during the expansion phase of the Ottoman Empire 293 (Braunstein, 1966; Mazou, 2018). The manufacture and commercial exchanges of weaponry was a 294 twofold challenge for Venice. Their sale was highly lucrative, encouraging trade that was not, however, 295 in line with the imperatives of defense. Venice imported iron from various regions, in particular for the 296 Arsenal's imposing needs. Iron from regional resources (in particular Belluno, Zoldano and Agordino) 297 and more distant iron-producing areas such as Styria and Carinthia manufactured in Frioul, are 298 mentioned in historical sources (Braunstein, 1965). During the 15th century, Venice also extended its 299 influence over the valuable Lombardy iron resources of Bergamo and Brescia, which produced highly-300 quality steel (Braunstein, 2001). The Republic encouraged the development of metallurgical and arms 301 and armor manufacturing activities in the area to secure regular supplies of iron and military 302 equipment (Gaier, 1995). Northern Italy constituted an important arms and armor manufacturing 303 area, Milan being the most renowned, but in competition with Brescia, especially under Venetian 304 influence. Milanese and Brescia arms manufacturers had a privileged relationship with Lombardy's iron 305 producers (Braunstein, 2001; Menant, 1988; Pyhrr et al., 1998; Verna, 2001). One of the most 306 important outlets for Lombardy steel was the arms industry, nevertheless, supplies coming from 307 elsewhere may have been used by Italian armorers.

308 Styria, Carinthia and Italian Alps are iron-making areas where the practice of direct reduction is 309 attested, exploited manganese-rich deposits (Dillmann et al., 2011; Sprandel, 1968). In addition, 310 Lombardy is characterized by high levels of manganese (average: 5 wt%), barium (average: 4690 µg.g 311 -1) but also low phosphorus content (average <0.3 wt%) ores (Bérard et al., 2020; Leroy, 2010). Those 312 chemical tracers were also highlighted by the provenance study of the Chalcis pieces compatible with 313 the reference dataset of Italian style armor (see and Table 2). Therefore, Lombardy is a prime candidate 314 for iron supply of those Chalcis pieces, testifying to Venice's influence in northern Italy and the shipment of military equipment from this region to the Venetian Aegean territories. 315

The statistical approaches highlighted two isolated chemical signatures (MMA 2005.466.4 and MMA 29.150.90t), whereas armor MMA 29.150.90t shows some chemical similarities with the reference dataset of Italian style armor. If the attribution of the pieces' mark to an Italian workshop is correct, the provenance study could illustrate the use of metal supplies outside Lombardy by Italian craftsmen, derived from manganese rich ores. The other piece (MMA 2005.466.4) is characterized by specific chemical tracers very different from Italy, such as high amount of Ti in SI (>2%wt) as well as by X_Hf, 322 X U and X Th variables (see Figure 3). Important quantities of Ti were also found in another small plate 323 brigandine (MMA unacc#1). The use of titanium-rich magnetite sands as iron ore source for bloomery 324 furnaces were already reported. Most of the references point to Africa and Asia (Ige and Rehren, 2003; 325 Iles and Martinó N-Torres, 2009; Killick and Miller, 2014; Park and Rehren, 2011) the Black Sea 326 (Tylecote, 1981) and to northern Greece (Nerantzis, 2009; Nerantzis et al., 2022; Photos, 1987), suggesting Ti as a chemical tracer in the SI. Studies of northern Greece black sands mineralogy have 327 328 highlighted the enrichment of certain elements (Filippidis et al., 1997; Peristeridou et al., 2022), such as Hf, Th, U and Ti (several hundreds of µg.g⁻¹ for Th, U and 5076 µg. Hf g⁻¹ in zircon mineral fraction 329 (Filippidis et al., 1997)). These chemical tracers, also observed in sample 2005.466.4, could constitute 330 331 a first indication of provenance. In the late Byzantine period, magnetite sands were important iron 332 sources (Photos, 1987). Numerous slag heaps in the Vrontou attest to the continuation of iron mining 333 and smelting activities in Macedonia during the Ottoman period (Nerantzis, 2009; Photos, 1987). 334 Therefore, Macedonia could be potential candidate for iron supply for those pieces. Further analyses, 335 involving the comparison of trace elements, currently lacking for the Macedonian iron slags will be 336 required to validate this hypothesis and attest the use of Balkans ores resources in the production of 337 these pieces. If confirmed it would give new insights on arms manufacturing activities in the Balkans 338 and the Aegean, far less documented than those in Western Europe during the late Middle Ages. Iron 339 smelting activities continued in Macedonia during Ottoman times therefore an oriental origin should 340 not be excluded, especially since Turkish style pieces (kept at the National Historical Museum in 341 Athens) are reported among the Chalcis Hoard (Ffoulkes and Traquair, 1911; Kontogiannis, 2012). If 342 confirmed, it could testify not only to the mobility of armor and soldiers, but also to the reuse of 343 military equipment as war-booty by late Middle Ages armies.

344 Among the Chalcis pieces studied, four helmets (MMA 49.120.5, MMA 49.120.7, MMA 49.120.8, MMA 345 29.158.42) share common morphological features, known only from Chalcis and other Aegean sites, 346 leading to suspicion of a common provenance. Claude Blair suggested a Dalmatian origin for those 347 pieces supported by the comparison of a high relief in Sibenik showing helmets with similar 348 morphological features. He pointed out the importance of Dubrovnik manufacturing center, 349 renowned for its firearms production, to support his hypothesis (Blair, 1982; Petrovic, 1975). Based on 350 the composition of the metal and the provenance analysis, one single piece (MMA 49.120.5) is made 351 with phosphoric iron derived from the use of a phosphoric ore. Two of them (MMA 49.120.7 and MMA 352 29.158.42) shows a chemical signature with the reference dataset of Italian style armor. (Bérard et al., 353 2020). The last piece of this group, MMA 49.120.8, did not met the conditions to pursue a provenance 354 study based on the comparison of trace elements ratios but may also have a different provenance 355 characterized by low manganese content (<1wt.%). Despite having common morphological features, 356 the provenance study demonstrates that these four helmets were not made with the same raw 357 material. It may suggest that they were made in a workshop using various metal supplies or in different 358 workshops. Further research would be needed to decipher whether a Dalmatian provenance for those 359 pieces, as suggested by Claude Blair, could be confirmed. The presence of phosphorus, as chemical 360 tracer for piece MMA 49.120.5, could be a first indication in the future for dataset comparison. 361 Furthermore, the compatibility with reference dataset of Italian style armor for pieces MMA 49.120.7 362 and MMA 29.158.42 could point to Italian workshops or could also evidence a use of Italian metal 363 supply in the Aegean or Balkan areas. Italian merchants, in particular Venetians, had indeed a very 364 active role in the eastern Mediterranean iron trade routes (Sprandel, 1970). The provenance study 365 brings thus new insight on the medieval network's exchanges in this region.

5. Conclusions

366 367

The provenance study of the Chalcis armor reinforces the hypothesis of the existence of different 368 subsets within the large medieval Chalcis defense hoard and suggest that several manufacturing 369 370 workshops or areas were involved. Seven samples have a common chemical signature compatible with 371 a reference dataset for Italian style armor. This result strengthens the hypothesis of an Italian 372 manufacture for these pieces, whose two of which are unmarked. Lombardy appears to be a prime 373 candidate for the metal's origin underlining the influence of Venice in this area. Another sample taken 374 from small plate brigandines show a different chemical signature characterized by high Ti content. 375 Comparison with literature indicate that Ti-rich iron sources occur in northern Greece (Macedonia) 376 suggesting the possible use of local ores in the production of these pieces. If confirmed, it would 377 constitute a first step towards future research aiming at understanding workshop practices, arms 378 manufacture and trade in the Aegean region during the Middle Ages. To that end, these first results 379 will serve as a basis for a more extensive study on the Chalcis Hoard which will gather a thorough 380 investigation on the nature, heat treatments and origin of the metal combined with other type of 381 historical sources.

382

383 Acknowledgements

This work was supported by an Andrew W. Mellon Foundation Conservation Fellowship - the Metropolitan Museum of Art. We would like especially to thank Nikos D. Kontogiannis (Dumbarton Oaks, Trustees for Harvard University), Pierre Terjanian (Arms and Armor, the MET), Donald J. La Rocca (Arms and Armor, the MET), Edward Hunter (Arms and Armor, the MET), Sean Belair (Arms and Armor, the MET), Stuart W. Pyhrr (Arms and Armor, the MET), Marco Leona (Scientific Research, the MET),

- 389 the staff of Arms and Armor and Scientific Research Departments, and reviewers whose remarks
- 390 greatly improved the quality of the manuscript.

6. References

- Balard, M., 1978. La Romanie génoise (XIIe Début du XVe siècle). Bibliothèque des Écoles françaises d'Athènes et de Rome 235. https://doi.org/10.3406/BEFAR.1978.1262
- Bérard, E., 2019. L'armure du XIIIe au XVIIe siècle en Europe : une approche matérielle. Production, nature et circulation du métal (PhD thesis). Université de Cergy-Pontoise.
- Bérard, E., Dillmann, P., Renaudeau, O., Verna, C., Toureille, V., 2022. Fabrication of a suit of armour at the end of Middle Ages: An extensive archaeometallurgical characterization of the armour of Laval. J Cult Herit 53, 88–99. https://doi.org/10.1016/J.CULHER.2021.11.008
- Bérard, E., Pécheyran, C., Dillmann, P., Leroy, S., Vega, E., Williams, A., Verna, C., Toureille, V., 2020.
 Ancient armour provenance by LA-ICP-MS analysis of microscopic slag inclusions. J Anal At Spectrom 35, 2582–2593. https://doi.org/10.1039/D0JA00259C
- Blair, C., 1982. Notes on Armour from Chalcis, in: The International Arms & Armour Exposition. pp. 7–14.
- Blakelock, E., Martinón-Torres, M., Veldhuijzen, H.A., Young, T., 2009. Slag inclusions in iron objects and the quest for provenance: an experiment and a case study. J Archaeol Sci 36, 1745–1757.
- Boccia, L.G., 1982. Le armature di S.Maria delle Grazie di curtatone di Mantova e l'armatura lombarda del '400, Bramante. ed. Busto Arsizio.
- Boccia, L.G., Rossi F., Morin M., 1980. Army e Armature Lombarde. Electa Editrice, Milan.
- Böhne, C. von, 1961. Werkstofftechnische Fragen bei deutschen Plattnerarbeiten. Waffen und Kostümkunde 1, 47–53.
- Brauns, M., Schwab, R., Gassmann, G., Wieland, G., Pernicka, E., 2013. Provenance of Iron Age iron in southern Germany: a new approach. J Archaeol Sci 40, 841–849. https://doi.org/http://dx.doi.org/10.1016/j.jas.2012.08.044
- Brauns, M., Yahalom-Mack, N., Stepanov, I., Sauder, L., Keen, J., Eliyahu-Behar, A., 2020. Osmium isotope analysis as an innovative tool for provenancing ancient iron: A systematic approach. PLoS One 15, 1–16.
- Braunstein, P., 2001. L'acier de Brescia à la fin du XIVe siècle : l'apport d'une correspondance d'affaires, in: Braunstein, P. (Ed.), La sidérurgie alpine en Italie (XIIe - XVIIe Siècle). École française de Rome, Rome, pp. 455–479.
- Braunstein, P., 1966. Le commerce du fer à Venise au XVe siècle. Studi Veneziani 8, 267–302.
- Braunstein, P., 1965. Les entreprises minières en Vénétie au XVe siècle. Mélanges d'archéologie et d'histoire 77, 529–607.
- Brewer, C.W., 1981. Metallographic examination of medieval and post-medieval iron armour. Historical metallurgy 15, 1–8.
- Buchwald, V.F., Wivel, H., 1998. Slag analysis as a method for the characterization and provenancing of ancient iron objects. Mater Charact 40, 73–96.
- Charlton, M., Blakelock, E., Martinón-Torres, M., Young, T., 2012. Investigating the production provenance of iron artifacts with multivariate methods. J Archaeol Sci 39, 2280–2293.

- Coustures, M.P., Béziat, D., Tollon, F., Domergue, C., Long, L., Rebiscoul, A., 2003. The use of trace element analysis of entrapped slag inclusions to establish ore - Bar iron links: examples from two Gallo-Roman iron-making sites in France (Les Martys, Montagne noire, and les Ferrys, Loiret). Archaeometry 45, 599–613.
- Coustures, M.-P., Rico, C., Béziat, D., Djaoui, D., Long, L., Domergue, C., Tollon, F., 2006. La provenance des barres de fer romaines des Saintes-Maries-de-la-Mer (Bouches-du-Rhône). Gallia 63, 243–261.
- Dean, B., 1925. Early Gothic Armor. The Metropolitan Museum of Art Bulletin 20, 132–134. https://doi.org/10.2307/3254767
- Degryse, P., Schneider, J., Kellens, N., Waelkens, M., Muchez, P.H., 2007. Tracing the Resources of Iron Working at Ancient Sagalassos (South-West Turkey): A Combined Lead and Strontium Isotope Study on Iron Artefacts and Ores. Archaeometry 49, 75–86. https://doi.org/10.1111/j.1475-4754.2007.00288.x
- Desaulty, A.-M., Dillmann, P., L'Héritier, M., Mariet, C., Gratuze, B., Joron, J.-L., Fluzin, P., 2009. Does it come from the Pays de Bray? Examination of an origin hypothesis for the ferrous reinforcements used in French medieval churches using major and trace element analyses. J Archaeol Sci 36, 2445– 2462.
- Dillmann, P., L'Héritier, M., 2007. Slag inclusion analyses for studying ferrous alloys employed in French medieval buildings: supply of materials and diffusion of smelting processes. J Archaeol Sci 34, 1810– 1823.
- Dillmann, P., Pérez, L., Verna, C., 2011. Les aciers avant Bessemer, in: Dillmann, P., Pérez, L., Verna, C. (Eds.), L'acier en Europe avant Bessemer. CNRS-Université de Toulouse-Le Mirail, Toulouse, pp. 6–56.
- Dillmann, P., Schwab, R., Bauvais, S., Brauns, M., Disser, A., Leroy, S., Gassmann, G., Fluzin, P., 2017.
 Circulation of iron products in the North-Alpine area during the end of the first Iron Age (6th-5th c. BC): A combination of chemical and isotopic approaches. J Archaeol Sci 87, 108–124.
 https://doi.org/10.1016/j.jas.2017.10.002
- Disser, A., Dillmann, P., Bourgain, C., L'Héritier, M., Vega, E., Bauvais, S., Leroy, M., 2014. Iron reinforcements in Beauvais and Metz Cathedrals: from bloomery or finery? The use of logistic regression for differentiating smelting processes. J Archaeol Sci 42, 315–333.
- Disser, A., Dillmann, P., Leroy, M., L'Héritier, M., Bauvais, S., Fluzin, P., 2016. Iron supply for the building of Metz cathedral: new methodological development for provenance studies and historical considerations. Archaeometry 59, 493–510.
- Eaves, I., 2014. Two early examples of armour of proof in the collections of the Metropolitan Museum of Art, in: The Armorer's Art: Essays in Honor of Stuart Pyhrr. Mowbray Publishing, pp. 33–42.
- Ffoulkes, C., Traquair, R., 1911. On Italian Armour from Chalcis in the Ethnological Museum at Athens. Archaeologia 62, 381–390. https://doi.org/DOI: 10.1017/S0261340900008225
- Filippidis, A., Misaelides, P., Clouvas, A., Godelitsas, A., Barbayiannis, N., Anousis, I., 1997. Mineral, chemical and radiological investigation of a black sand at Touzla Cape, near Thessaloniki, Greece. Environ Geochem Health 19, 83–88. https://doi.org/10.1023/A:1018498404922/METRICS
- Gaier, C., 1995. Le commerce des armes en Europe au XVe siècle, in: Joris, A. (Ed.), Armes et Combats Dans l'univers Médiéval. Tome I. De Boeck, Bruxelles, pp. 243–255.

- Ige, A., Rehren, T., 2003. Black sand and iron stone: iron smelting in Modakeke, Ife, south western Nigeria. IAMS 23, 15–20.
- Iles, L., Martinó N-Torres, M., 2009. Pastoralist iron production on the Laikipia Plateau, Kenya: wider implications for archaeometallurgical studies. Journal of Archeological Science 36, 2314–2326. https://doi.org/10.1016/j.jas.2009.06.023
- Imiołczyk, E., Żabiński, G., Goryczka, T., Aniołek, K., Balińska, A., Miśta-Jakubowska, E., 2020. An Armour from a finery?—a late medieval couter from Ogrodzieniec Castle in the Kraków-Częstochowa Jura. Archaeol Anthropol Sci 12, 1–20.
- Killick, D., Miller, D., 2014. Smelting of magnetite and magnetite–ilmenite iron ores in the northern Lowveld, South Africa, ca. 1000 CE to ca. 1880 CE. J Archaeol Sci 43, 239–255. https://doi.org/10.1016/J.JAS.2013.12.016
- Kontogiannis, N.D., 2012. Euripos-Negroponte-Egriboz:Material Culture and Historical Topography of Chalcis from Byzantium to the End of the Ottoman Rule. Jahrbuch der Österreichischen Byzantinistik 62, 29–56.
- Kraner, J., Lazar, T., Zorc, B., Fajfar, P., Knap, M., 2019. Archaeometallurgical characterization of a 16th century suit of armour made by Valentin Siebenbürger. J Cult Herit 39, 49–56. https://doi.org/https://doi.org/10.1016/j.culher.2019.02.013
- La Rocca, D., 2017. How to Read European Armor. The Metropolitan Museum of Art, New York.
- Leever, S., 2005. For show or safety? A study on structure, ballistic performance and authenticity of seventeenth century breastplates (Master thesis) Delft, University of Technology.
- Leroy, S., 2010. Circulation au moyen âge des matériaux ferreux issus des Pyrénées ariégeoises et de la Lombardie. Apport du couplage des analyses en éléments traces et multivariées (PhD thesis). Université Technologie Belfort-Montbeliard.
- Leroy, S., Cohen, S.X., Verna, C., Gratuze, B., Téreygeol, F., Fluzin, P., Bertrand, L., Dillmann, P., 2012. The medieval iron market in Ariège (France). Multidisciplinary analytical approach and multivariate analyses. J Archaeol Sci 39, 1080–1093.
- Leroy, S., Simon, R., Bertrand, L., Williams, A., Foy, E., Dillmann, P., 2011. First examination of slag inclusions in medieval armours by confocal SR-μ-XRF and LA-ICP-MS. J Anal At Spectrom 26, 1078– 1087.
- L'Héritier, M., Dillmann, P., Sarah, G., 2020. Deciphering the Iron Provenance on a Medieval Building Yard: The Case of Bourges Cathedral. Minerals 10, 1131. https://doi.org/10.3390/min10121131
- L'Héritier, M., Guillot, I., Dillmann, P., 2019. Microstructural Characterization and Mechanical Properties of Iron Reinforcements in Buildings from the Medieval and Modern Periods in France. International Journal of Architectural Heritage 0, 1–13.
- L'Héritier, M., Leroy, S., Dillmann, P., Bernard Gratuze, 2016. Characterization of Slag Inclusions in Iron Objects, in: Dussubieux, L., Golitko, M., Gratuze, B. (Eds.), Recent Advances in Laser Ablation ICP-MS for Archaeology. Springer, Berlin, pp. 213–228.
- Mazou, S., 2018. "Hic sunt leones" : défendre l'empire vénitien, 1453-1503 (PhD thesis). Université de Toulouse- Jean Jaurès.

- Menant, F., 1988. La métallurgie Lombarde au Moyen Âge, in: Benoit, P., Cailleaux, D. (Eds.), Hommes et Travail du métal dans les villes médiévales. Association pour l'édition et la diffusion des études historiques, Paris, pp. 127–161.
- Milot, J., Coustures, M.P., Poitrasson, F., Baron, S., 2021. Investigating the provenance of iron bars from Les Saintes-Maries-de-la-Mer Roman shipwrecks (south-east France) with iron isotopes. Archaeometry. https://doi.org/10.1111/ARCM.12715
- Milot, J., Poitrasson, F., Baron, S., Coustures, M.-P., 2016. Iron isotopes as a potential tool for ancient iron metals tracing. J Archaeol Sci 76, 9–20. https://doi.org/10.1016/J.JAS.2016.10.003
- Nerantzis, N., 2009. Using Mills to Refine Metals: Iron Smelting Technology of the Transitional Byzantine to Ottoman Period in Macedonia, Greece, in: Kienlin, T.L., Roberts, B.W. (Eds.), Metals and Societies. pp. 443–451.
- Nerantzis, N., Arrington, N., Tasaklaki, M., 2022. Iron Working in Aegean Thrace during Antiquity: New Evidence for Smelting Activity of the 4th Century BC at the City on the Molyvoti Peninsula. Scientific Culture 8, 105–123. https://doi.org/10.5281/zenodo.6640260
- Pagès, G., Dillmann, P., Vega, E., Berranger, M., Bauvais, S., Long, L., Fluzin, P., 2022. Vice-versa: The iron trade in the western Roman Empire between Gaul and the Mediterranean. PLoS One 17, e0268209.
- Painsonneau, S., 2004. Fabrication et commerce des armures l'armurerie tourangelle au XVe siècle. Association pour l'édition et la diffusion des études historiques, Paris.
- Park, J.S., Rehren, T., 2011. Large-scale 2nd to 3rd century AD bloomery iron smelting in Korea. J Archaeol Sci 38, 1180–1190. https://doi.org/10.1016/j.jas.2010.12.007
- Peristeridou, E., Melfos, V., Papadopoulou, L., Kantiranis, N., Voudouris, P., 2022. Mineralogy and Mineral Chemistry of the REE-Rich Black Sands in Beaches of the Kavala District, Northern Greece. Geosciences 2022, Vol. 12, Page 277 12, 277. https://doi.org/10.3390/GEOSCIENCES12070277
- Petrovic, D., 1975. Fire-arms in the Balkans on the Eve of and after the Ottoman conquest of the fourteenth and fifteenth centuries, in: Parry, V.J., Yapp, M.E. (Eds.), War, Technology and Society in the Middle East. London.
- Photos, E., 1987. Early extractive iron metallurgy in N. Greece : a unified approach to regional archaeometallurgy (PhD thesis). University of London, London.
- Pyhrr, S.W., Godoy, J.-A., Leydi, S., 1998. Heroic armor of the Italian Renaissance Filippo Negroli and his contemporaries. The Metropolitan Museum of Art, New York.
- Racine, P., 1995. Hommes d'affaires et artisans de l'Italie intérieure en méditérannée orientale (vers 1250-1350), in: Balard, M., Ducellier, A. (Eds.), Coloniser Au Moyen Âge. Armand Colin, Paris, pp. 142–160.
- Reppel, E., 2008. Minorités et circulations techniques : la confection des armures à Tours (XVe-XVIe siècles). Documents pour l'histoire des techniques 24–31.
- Schwab, R., Heger, D., Höppner, B., Pernicka, E., 2006. The provenance of iron artefacts from Manching: a multi-technique approach. Archaeometry 48, 433–452.
- Sprandel, R., 1970. Le commerce du fer en Méditerranée orientale au Moyen âge. Sociétés et compagnies de commerce en Orient et dans l'Océan Indien, Mollat, Paris, pp 387-392.
- Sprandel, R., 1968. Das Eisengewerbe im Mittelalter. A. Hiersemann, Stuttgart.

- Stewart, J.W., Charles, J.A., Wallach, E.R., 2000. Iron–phosphorus–carbon system: Part 2 Metallographic behaviour of Oberhoffer's reagent. Materials Science and Technology 16, 283–290. https://doi.org/10.1179/026708300101507848
- Stewart, J.-W., Charles, J.A., Wallach, E.-R., 2000. Iron-Phosphorus-Carbon system part 3 Metallography of low carbon iron phosphorus alloys. Materials science and technology 16, 291–303.
- Stewart, J.W., Charles, J.A., Wallach, E.-R, 2001. Iron-Phosphorus-Carbon system part I Mechanical properties of low carbon iron phosphorus alloys. Materials science and technology 16, 275–282.
- Thiriet, F., 1975. La Romanie vénitienne au Moyen âge : le développement et l'exploitation du domaine colonial vénitien. Ecole Française de Rome, Paris.
- Tomczyk, C., Żabiński, G., 2023. A PCA-AHC Approach to Provenance Studies of Non-Ferrous Metals with Combined Pb Isotope and Chemistry Data. Journal of Archaeological Method and Theory 2023 1–51. https://doi.org/10.1007/S10816-022-09598-Y
- Tylecote, R.F., 1981. Iron Sands from the Black Sea. Anatolian Studies 137–139.
- Valérian, D., 2017. Le commerce entre l'Italie et l'Orient entre Xe et XIIIe siècle : nouvelles polarités et reconfiguration des réseaux d'échanges. Cahiers d'études italiennes 25, 1–12. https://doi.org/10.4000/CEI.3476
- Verna, C., 2001. Le temps des moulines: Fer, technique et société dans les Pyrénées centrales, XIIIe-XVIe siècles. Publications de la Sorbonne, Paris.
- Williams, A., 2011. Further metallurgical studies on Early Armour from Churburg, in: Hošek, J., Cleere, H., Mihok, L. (Eds.), The Archaeometallurgy of Iron. Recent Developments in Archaeological and Scientific Research. Dedicated to Professor Radomir Pleiner. Institute of Archaeology of the ASCR, Praha, pp. 163–172.
- Williams, A., 2003. The knight and the blast furnace: a history of the metallurgy of armour in Middle Ages and the Early Modern period. Brill, London.
- Williams, A., De Reuck, A., 1995. The Royal Armoury at Greenwich, 1515-1649 a history of its technology. Trustees of the Royal Armouries, London.
- Williams, A., Edge, D., Capwell, T., Stanzl-Tschegg, S., 2012. A technical note on the armour and equipment for jousting. Gladius 32, 139–184.