

The influence of water-saturation on the strength of volcanic rocks and the stability of lava domes

Michael J Heap, Claire Harnett, Jamie Farquharson, Patrick Baud, Marina Rosas-Carbajal, Jean-Christophe Komorowski, Marie E.S. Violay, H. Albert Gilg, Thierry Reuschlé

▶ To cite this version:

Michael J Heap, Claire Harnett, Jamie Farquharson, Patrick Baud, Marina Rosas-Carbajal, et al.. The influence of water-saturation on the strength of volcanic rocks and the stability of lava domes. Journal of Volcanology and Geothermal Research, 2023, 444, pp.107962. 10.1016/j.jvolgeores.2023.107962. hal-04484137

HAL Id: hal-04484137 https://hal.science/hal-04484137v1

Submitted on 29 Feb 2024

HAL is a multi-disciplinary open access archive for the deposit and dissemination of scientific research documents, whether they are published or not. The documents may come from teaching and research institutions in France or abroad, or from public or private research centers.

L'archive ouverte pluridisciplinaire **HAL**, est destinée au dépôt et à la diffusion de documents scientifiques de niveau recherche, publiés ou non, émanant des établissements d'enseignement et de recherche français ou étrangers, des laboratoires publics ou privés.

- 1 The influence of water-saturation on the strength of volcanic rocks
- 2 and the stability of lava domes

- 4 Michael J. Heap^{1,2}*, Claire Harnett³*, Jamie Farquharson^{4,5}, Patrick Baud¹, Marina
- 5 Rosas-Carbajal⁶, Jean-Christophe Komorowski⁶, Marie E.S. Violay⁷, H. Albert Gilg⁸,
- 6 and Thierry Reuschlé¹

7

- 8 ¹ Université de Strasbourg, CNRS, Institut Terre et Environnement de Strasbourg, UMR 7063,
- 9 5 rue René Descartes, Strasbourg F-67084, France
- 10 ² Institut Universitaire de France (IUF), Paris, France
- 11 ³ School of Earth Sciences, University College Dublin, Dublin, Ireland
- 12 ⁴ Institute for Research Administration, Niigata University, Ikarashi 2-8050, Nishi-ku,
- 13 Niigata 950-2181, Japan
- 14 ⁵ Research Institute for Natural Hazards and Disaster Recovery, Niigata University, Ikarashi
- 15 2-8050, Nishi-ku, Niigata 950-2181, Japan
- 16 ⁶ Université de Paris Cité, Institut de Physique du Globe de Paris, CNRS, F-75005 Paris,
- 17 France
- 18 ⁷ Laboratory of Experimental Rock Mechanics, Ecole Polytechnique Fédérale de Lausanne,
- 19 Lausanne, Switzerland
- 20 ⁸ TUM School of Engineering and Design, Technical University of Munich, Arcisstrasse 21,
- 21 *80333 Munich, Germany*

- 23 *Corresponding authors: Michael Heap (heap@unistra.fr) and Claire Harnett
- 24 (claire.harnett@ucd.ie)

26 Abstract

27

28

29

30

31

32

33

34

35

36

37

38

39

40

41

42

43

44

45

46

47

48

49

50

The rocks forming a volcanic edifice or dome are typically saturated or partiallysaturated with water. However, most experiments aimed at better understanding the mechanical behaviour of volcanic rocks have been performed on dry samples, and therefore most large-scale models designed to explore volcano stability have used parameters representative for dry rock. Here, we present a combined laboratory and modelling study in which we (1) quantified the influence of water-saturation on the mechanical behaviour of variably altered dome rocks from La Soufrière de Guadeloupe (Eastern Caribbean) and (2) used these new data to investigate the influence of water on dome stability. Our laboratory data show that the ratio of wet to dry uniaxial compressive strength (UCS) and Young's modulus are $\sim 0.30-0.95$ and $\sim 0.10-1.00$, respectively. In other words, the dome rocks were all mechanically weaker when water-saturated. Further, the ratio of wet to dry UCS decreased with increasing alteration (the wt% of secondary minerals in the rocks). Micromechanical modelling suggests that the observed water-weakening is the result of a decrease in fracture toughness (K_{IC}) in the presence of water. The ratio of wet to dry K_{IC} also decreases with increasing alteration, explaining why water-weakening increased as a function of alteration. To explore the influence of water-saturation on lava dome stability, we numerically generated lava domes in Particle Flow Code using the experimental data corresponding to unaltered and altered rock under dry conditions. The strength of the dome-forming rocks was then reduced to values corresponding to wet conditions. Our modelling shows that, although the stability of the unaltered dome was not influenced by water-saturation, larger displacements were observed for the wet altered dome. Additional simulations in which we modelled a buried alteration zone within an otherwise unaltered dome showed that higher displacements were observed when the dome was water-saturated. We conclude that (1) the water-saturation reduces the UCS and Young's modulus of volcanic rock, (2) larger decreases in UCS in the

presence of water are observed for altered rocks, and (3) the stability of a dome can be compromised by the presence of water if the dome is altered, or contains an altered zone. These conclusions highlight that the degree of alteration and water-saturation should be mapped and monitored at active volcanoes worldwide, and that large-scale models should use values for water-saturated rocks when appropriate.

56

58

57 Highlights

- Water-saturation reduces the strength of volcanic rocks.
- Strength reduction in the presence of water is higher for altered volcanic rocks.
- Strength reduction in the presence of water can be explained by a reduction in fracture
 toughness.
 - The stability of altered flanks and domes, or those containing altered zones, is jeopardised by water-saturation.

64

62

63

- 65 **Keywords:** hydrothermal alteration; uniaxial compressive strength; Young's modulus;
- 66 fracture toughness; dome collapse

1 Introduction

68

69

70

71

72

73

74

75

76

77

78

79

80

81

82

83

84

85

86

87

88

89

90

91

92

The short- and long-term strength of rock is influenced not only by pore fluid pressures, but also by the presence of water within the void space (e.g., Baud et al., 2000; Brantut et al., 2013). Based on experiments and micromechanical analyses, reductions to the strength of rock associated with the presence of water are thought to be the result of a decrease in specific surface energy, friction coefficient, and fracture toughness (e.g., Baud et al., 2000; Noël et al., 2021), the presence of clay minerals (e.g., Hawkins and McConnell, 1992; Heap et al., 2019), adsorption pressures (e.g., Risnes et al., 2005), and/or an increase in the efficiency of sub-critical crack growth (e.g., Atkinson, 1984; Kranz et al., 1982; Masuda, 2001; Brantut et al., 2013; Tang et al., 2018). Although water-weakening (the ratio of wet to dry strength) is reasonably welldocumented for sedimentary rocks such as sandstone (e.g., Rutter and Mainprice, 1978; Chest and Logan, 1986; Hawkins and McConnell, 1992; Baud et al., 2000; Duda and Renner, 2013; Wasantha and Ranjith, 2014; Baud et al., 2015; Heap et al., 2019; Noël et al., 2021), carbonate rocks (e.g., Risnes et al., 2005; Baud et al., 2016; Nicolas et al., 2016; Castagna et al., 2018), and gypsum (e.g., Caselle et al., 2022), few data exist for volcanic rocks. For example, the onset of inelastic compaction in tuff from Alban Hills (Italy) was reduced by the presence of water (Zhu et al., 2011). The uniaxial compressive strength of tuffs containing alunite (Heap et al., 2015) and zeolites and clay minerals (Heap et al., 2018) was also lower in the presence of water. Zhu et al. (2016) found that the compressive strength of a basalt from Mt Etna (Italy) was reduced in the presence of water. Finally, the uniaxial compressive strength and Young's modulus of lava from Mount Unzen (Japan) (Kendrick et al., 2021) and the uniaxial compressive strength of lavas from Mt. Etna, Volvic (France), Kumamoto (Japan), and Volcán de Colima (Mexico) and a block-and-ash flow from Mt. Meager (Canada) (Heap and Violay, 2021) were reduced when saturated with water. While wet to dry

strength ratios in these lavas, which were relatively unaltered, were typically on the order of ~0.9, this ratio in tuffs can reach ~0.2 when the tuffs are characterised by high zeolite and clay mineral contents (Heap and Violay, 2021).

93

94

95

96

97

98

99

100

101

102

103

104

105

106

107

108

109

110

111

112

113

114

115

116

The importance of understanding the influence of water on the strength and mechanical behaviour of volcanic rocks is threefold. First, volcanoes are often saturated or partially-saturated and, in the case of subaerial, ocean-island, and coastal volcanoes, their saturation state also varies as a function of space and time (Hurwitz et al., 2003; Join et al., 2005; Aizawa et al., 2009; Delcamp et al., 2016). Volcanoes can be saturated, or partiallysaturated, with meteoric water (approximately 45% of the world's active volcanoes lie in the Tropics and are therefore prone to intense periods of precipitation; Matthews et al., 2002), magmatic fluids, and, in the case of submarine, ocean-island, and coastal volcanoes, seawater. Second, modelling has shown that the mechanical properties of dome- and edifice-forming rock plays a first-order role in dictating their stability and therefore the risk of collapse and associated hazards (Apuani et al., 2005; Reid et al., 2001; Moon et al., 2009; Borselli et al., 2011; Schaefer et al., 2013; Heap et al., 2021a, b; Harnett and Heap, 2021; Wallace et al., 2022; Mordensky et al., 2022; Harnett et al., 2022; Carr et al., 2022; Heap et al., 2023a) and so, if water-saturation reduces rock strength, it must also decrease dome and edifice stability. As a result, volcano stability models should, where and when appropriate, use the mechanical properties for water-saturated volcanic rocks. Third, the frequency of landslides and the failure and collapse of volcanic slopes and domes increases following heavy rainfall (Kerle and van Wyk de Vries, 2001; Matthews et al., 2002; Matthews and Barclay, 2004; Elsworth et al., 2004; Simmons et al., 2004; Taron et al., 2007; Saucedo et al., 2008; Hicks et al., 2010; Vázquez et al., 2022), which will likely be exacerbated by the increase in heavy rainfall expected given the current trend in global warming (Farquharson and Amelung, 2022).

The paucity of laboratory data aimed at understanding water-weakening in volcanic rocks therefore hinders our ability to accurately assess the stability of volcanic domes and flanks. Further, not only does hydrothermal alteration, a very common process at active volcanoes worldwide, influence the physical and mechanical properties of volcanic rocks (e.g., Frolova et al., 2014; Pola et al., 2014; Wyering et al., 2014; Mordensky et al., 2018; Coats et al., 2018; Heap et al., 2021a, 2021b; Darmawan et al., 2022; Kanakiya et al., 2021, 2022; Schaefer et al., 2023), but altered rocks can also contain the minerals (e.g., alunite and clay minerals) that are thought to promote water-weakening in volcanic rocks, and so it is of particular importance to assess the influence of hydrothermal alteration on water-weakening in volcanic rocks. Indeed, a deadly debris avalanche at Casita volcano (Nicaragua) in 1998 was thought to be the combined result of hydrothermal alteration and heavy rainfall (van Wyk de Vries et al., 2000; Kerle and van Wyk de Vries, 2001; Kerle et al., 2003; Opfergelt et al., 2006), and a landslide on the northeastern side of the dome at Soufrière de Guadeloupe (Eastern Caribbean) that followed extreme rainfall exposed a collapse scar characterised by intensely hydrothermally altered materials (Figure 1b).

Here, therefore, we present the results of (1) experiments designed to assess the influence of water-saturation on the mechanical properties of variably-altered volcanic rocks and (2) large-scale numerical modelling in Particle Flow Code (PFC), informed by the experimental data, that investigates the influence of water on the stability of a volcanic dome. For the purpose of this study, we will use La Soufrière de Guadeloupe as a case study.

2 Case Study: La Soufrière de Guadeloupe (Eastern Caribbean)

La Soufrière de Guadeloupe is an active andesitic stratovolcano located on the French island of Guadeloupe in the Eastern Caribbean (Komorowski et al., 2005; Moretti et al., 2020; Figure 1a). Volcanic unrest at La Soufrière de Guadeloupe has been steadily increasing in the

last three decades, manifest as an increase in the number of acid chloride-sulfate springs and steam-dominated fumaroles, an increase in the heat output from the dome, an expansion of the outgassing area at the top of the dome, an increase in flank and summit displacement rates, and an abundance of shallow seismicity (including the largest felt tectonic earthquake since the last eruption in 1976–1977, and frequent earthquake swarms that include several hundreds of microearthquakes generated in few days and located within 1 km below the surface) (Brombach et al., 2000; Villemant et al., 2005; Tamburello et al., 2019; Moretti et al., 2020; Heap et al., 2021a; Jessop et al., 2021; Moune et al., 2022). Historically, partial edifice collapse has been common at La Soufrière de Guadeloupe: at least nine flank collapses have occurred in the last 9150 years (Boudon et al., 2008; Komorowski et al., 2005; Legendre, 2012; Peruzzetto et al., 2019), the most recent of which occurred in 1530 CE. Extensive hydrothermal alteration has been identified as having a key role in these events, based on the abundance of altered materials within the associated debris avalanche deposits (Komorowski et al., 2005; Le Friant et al., 2006; Salaün et al., 2011; Rosas-Carbajal et al., 2016; Peruzzetto et al., 2019; Heap et al., 2021a). The existence of hydrothermal fluid reservoirs (Brothelande et al., 2014; Rosas-Carbajal et al., 2016, 2017), perched aguifers (Lesparre et al., 2014), and the presence of listric-shaped, low-strength layers formed by the superposition of flankcollapse slip surfaces within and below the La Soufrière de Guadeloupe dome are anticipated to control the dynamics of future flank collapses and other mass-wasting phenomena (Rosas-Carbajal et al., 2016; Peruzzetto et al., 2019). Meteoric fluid input is also significant at La Soufrière de Guadeloupe; for example,

142

143

144

145

146

147

148

149

150

151

152

153

154

155

156

157

158

159

160

161

162

163

164

165

166

Meteoric fluid input is also significant at La Soufrière de Guadeloupe; for example, fumarole analysis by de Bremond d'Ars and Gibert (2022) highlights that meteoric input exerts an importance control on the otherwise seemingly stochastic dynamics of the shallow hydrothermal system. The volcano consistently receives over 5 m of rainfall annually at its summit (Dessert et al., 2015), with as much as 30% of meteoric input infiltrating into the

groundwater (Rad et al., 2007). As a result, frequent smaller mass-wasting events at La Soufrière de Guadeloupe have been directly related to intense rainfall events (Lesparre et al., 2014), including landslides concurrent with the passage of storms and hurricanes (Allemand et al., 2014); one such example is shown in Figure 1b. Very recently, parts of the *Chemin des* Dames, a tourist path on the west flank of the dome, required repair following small-volume, rain-induced landslides. This link between geohazards and the high-rainfall tropical climate echoes a broader trend of rainfall-induced hazards observed at volcanoes elsewhere in the Caribbean, including dome collapses (Matthews et al., 2002; Matthews and Barclay, 2004; Carn et al., 2004) and seismicity (Matthews et al., 2009). In a comparative analysis of global climate models, Farquharson and Amelung (2022) showed that models consistently project an increase in heavy rainfall across the volcanic areas of the Caribbean over the next eight decades. In Figure 1c, we plot projected change in heavy rainfall over La Soufrière de Guadeloupe obtained from the MRI-CGCM3 general circulation model of Japan's Meteorological Research Institute: clearly, the propensity for heavy rainfall events is set to increase in the near future (see also Cantet et al., 2014), even under the most ambitious climate change mitigation strategies (i.e. RCP 2.6).

Together, these factors highlight that La Soufrière de Guadeloupe represents an ideal natural laboratory to study the influence of water-saturation on the physical and mechanical properties of volcanic rock and volcano stability.

167

168

169

170

171

172

173

174

175

176

177

178

179

180

181

182

183

184

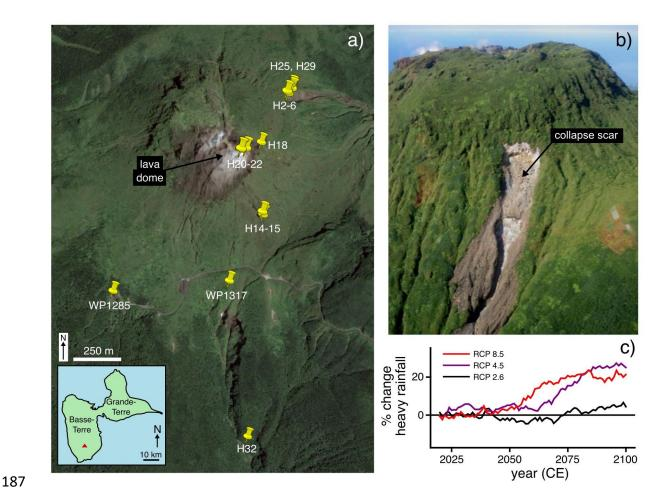


Figure 1. (a) Google Earth image (Google Maxar Technologies CNES / Airbus) of La Soufrière de Guadeloupe showing the sampling locations for the 17 rock blocks collected for this study. Inset shows a map of Guadeloupe in which the location of La Soufrière de Guadeloupe is indicated by a red triangle. (b) Photograph of the 2009 landslide scar on the northeastern flank of the dome (taken on 12 December 2009; photo credit: J.-B. de Chabalier, IPGP-OVSG). (c) Percentage change in heavy rainfall predicted for La Soufrière de Guadeloupe. Data are from the MRI-CGCM3 General Circulation Model results, provided by the Meteorological Research Institute, Japan, via the Earth System Grid Federation servers (https://esgf-node.llnl.gov/search/cmip5/). The change in projected heavy rainfall is resampled from monthly results corresponding to the 1.121 × 1.125 degree spatial grid containing La Soufrière de Guadeloupe, plotted as a function of time. For clarity, data are smoothed (15-year rolling mean) and normalised to 2023. Results are shown for three separate future

climate scenarios: a high emissions scenario (RCP 8.6), an intermediate emissions scenario (RCP 4.5), and a "very stringent" pathway, whereby global carbon dioxide emissions decrease to zero within 80 years (RCP 2.6). Further details are given in Farquharson and Amelung (2022).

3 Materials and Methods

3.1 Experimental materials

A suite of 17 variably altered andesite blocks from La Soufrière de Guadeloupe were used for this study (sampling locations are shown in Figure 1a). Eight of the 17 blocks were collected from a collapse scar to the northeast of dome summit (blocks H2A, H2B, H3, H4A, H5A, H6, H25, and H29). Four blocks were collected from the dome summit: one block from the wall of the Lacroix Supérieur outgassing fracture on the lava dome (H18), and three blocks from the lava spines that protrude the top of the current dome (one block from Cratère Sud Central, H20, and two blocks from an adjacent site, H21 and H22). A block was collected to the southwest of dome summit from a collapse scar into a highly fractured lava that forms the core of a paleo-collapse mega-block of the former volcanic edifice (WP1285). Blocks were also collected from the West wall of the fault "Faille du 30 août" on the lava dome (H14 and H15), and from a thick lava adjacent to the Galion waterfall (H32). The final block is a volcanic non-juvenile bomb from the dome that was ejected during the 1976–1977 explosive eruption (Komorowski et al., 2005) and landed on the roof of a small disused thermal bathhouse to the south of the dome summit (WP1317). We climbed on the roof of the

These 17 blocks, previously described by Heap et al. (2021a, 2022a, b, c, 2023a, b), are porphyritic andesites characterised by a microcrystalline groundmass containing phenocrysts of dominantly plagioclase and pyroxene (orthopyroxene and clinopyroxene). The

mineral assemblage present in each block was identified by a combination of optical microscopy, Raman spectroscopy, and X-ray powder diffraction (XRPD), and quantitative phase analysis was performed using the XRPD data and the Rietveld approach (for more details see Heap et al., 2021a). The XRPD data show that all of the rocks contain variable quantities of secondary (alteration) minerals: kaolinite, alunite or natro-alunite, silica polymorphs (quartz, cristobalite, tridymite, and opal-A), hematite, pyrite, gypsum, and talc (Heap et al. 2021a, 2022a, b, c; Table 1). In this contribution, we quantify alteration as the wt % of secondary minerals in each block. The predominant hydrous alteration phases are kaolinite, natro-alunite, and opal-A (Table 1), suggesting fluid-rock interaction with acidic sulfate-chloride-rich fluids at relatively low temperatures (< 150–200 °C) (Inoue, 1995; Zimbelman et al., 2005; Scher et al., 2013; Fulignati, 2020; Heap et al., 2021a).

1	2	c
Z	3	o

Mineral	H2A	H2B	Н3	H4A	H5A	Н6	H14	H15	H18	H20	H21	H22	H25	H29	H32	WP1285	WP1317
Plagioclase	56.7	12.3	46.6	23.3	41.3	30.0	60.7	22.5	61.2	28.7	24.2	59.5	38.7	62.4	64.4	64.7	61.6
Clinopyroxene	8.7	3.4	5.6	4.9	5.2	6.4	6.3	7.3	8.4	8.9	12.4	8.9	5.3	7.8	9.5	5.2	5.9
Orthopyroxene	10.8	9.5	11.8	11.8	11.1	10.8	8.6	9.2	12.2	15.0	19.3	13.6	10.2	11.2	15.1	13.2	15.6
(Ti-) Magnetite	0.7	-	0.8		-	-	0.8	-	2.9	2.4	3.1	0.8	-	2.7	4.9	3.5	0.7
Quartz*	1.0	0.5	0.6	0.6	0.5	0.5	1.7	0.7	0.7	0.3	0.2	0.6	0.3	0.4	0.3	0.2	0.7
Cristobalite*	11.3	12.8	10.6	11.8	13.0	11.1	13.5	10.2	11.7	11.4	11.7	10.6	9.8	12.4	5.7	-	-
Tridymite*	-	-	-		-	-	-	0.7	-	-	-	-	-	-	-	13.2	13.2
Hematite*	-	-	-		-	-	3.4	-	2.8	-	-	-	-	3.1	-	-	
Pyrite*	3.5	-	3.8	2.3	-	-	-	-	-	-	0.4	3.1	0.6	-	-	-	-
Alunite*	-	-	-	-	-	-	-	-	-	-	-	-	-	-	-	-	2.4
Na-Alunite*	1.4	1.6	2.8	1.3	5.4	5.1	5.1	15.0	-	0.5	0.5	-	9.8	-	-	-	-
Gypsum*	-	-	-	0.7	-	-	-	-	-	0.8	1.2	-	-	-	-	-	-
Kaolinite*	6	59.7	17.4	43.3	23.5	36.0	< 1	34.3	-	2.0	2.0	< 1	25.3	-	-	-	-
Talc*	-	-	-	-	-	-	-	-	-	-	-	2.9	-	-	-	-	-
Opal-A*	-	-	-		-	-	-	-	-	30	25	-	-	-	-	-	-

Table 1. Mineral contents of the 17 rock blocks from La Soufrière de Guadeloupe measured by X-ray powder diffraction. Values in wt%. Asterisk denotes a secondary mineral (i.e. alteration mineral). Data from Heap et al. (2021a, 2022a, b, c). The relative uncertainties in the quantification are in the order of 5–10%. Sample locations are provided in Figure 1a.

3.2 Experimental methods

Cylindrical samples were prepared from each of the blocks to a diameter of 20 mm and then cut and precision-ground to a nominal length of 40 mm. The cylindrical samples

cored from a particular block were assumed to have the same mineral contents as the parent block (i.e. those listed in Table 1). The samples were first washed using tapwater and then dried in a vacuum-oven at 40 °C for at least 48 h. The connected porosity of all the samples was calculated using the bulk sample volume and the skeletal (solid) sample volume of the oven-dry samples measured by a helium pycnometer. Relative uncertainties of measurements of connected porosity are < 2%.

Dry uniaxial compressive strength was measured on multiple oven-dry samples from all 17 blocks in a uniaxial load frame located in the laboratory at the Strasbourg Institute of Earth & Environment (ITES, France) (Figure 2a). Samples were deformed under ambient laboratory pressure and temperature at a constant axial strain rate of 10⁻⁵ s⁻¹ until macroscopic failure. Axial displacement and axial load were measured using a linear variable differential transducer and a load cell, respectively. Axial displacement (minus the displacement accumulated within the load chain) and axial load were converted to axial strain and axial stress using the sample dimensions. Relative uncertainties of measurements of uniaxial compressive strength are < 1%. The static Young's modulus was determined from the elastic portion of the uniaxial stress-strain curves (Heap et al., 2020a). Relative uncertainties of measurements of Young's modulus are < 2%. The uniaxial compressive strength and Young's modulus of the samples deformed dry were previously published in Heap et al. (2021a) (with the exception of samples from block H32).

Water-saturated (wet) uniaxial compressive strength, data unique to this contribution, was measured on multiple samples from all 17 blocks using the same uniaxial load frame, inside a water bath (Figure 2b). The samples to be deformed under saturated conditions were specifically selected so that their appearance and connected porosity was the same, or very similar, to the samples deformed under dry conditions from the same block (so that their dry and wet uniaxial compressive strength and Young's modulus can be compared directly). To do

so, multiple samples were prepared from each block and only those with a similar appearance and porosity were selected for experimentation. Using this approach, the porosity difference between each sample pair was in the range 0.00-0.03, which we consider to be sufficient to allow for direct comparisons between the dry and wet uniaxial compressive strength and Young's modulus of each of the blocks. Prior to deformation, the samples were vacuumsaturated in de-aired, deionised water. The water-saturation procedure was as follows. (1) The samples were placed inside a glass container, which was then placed within a bell jar. (2) The samples were vacuumed inside the bell jar for at least 12 h at room temperature. (3) Maintaining the vacuum inside the bell jar, de-aired, deionised water was introduced into the glass container until the samples were completely submerged. (4) The samples were left submerged within the vacuumed bell jar for at least 6 h, after which the vacuum was released and the glass container containing the samples was removed from the bell jar. (5) The samples remained submerged in de-aired, deionised water until deformed. As for the dry experiments, the static Young's modulus was then determined from the elastic portion of the uniaxial stress-strain curves. Samples from block H32, too strong to measure in the uniaxial load frame at the ITES, were measured at the Laboratory of Experimental Rock Mechanics at the Ecole Polytechnique Fédérale de Lausanne (EPFL, Switzerland) using a similar uniaxial setup. We consider the dry samples deformed in Heap et al. (2021a) to have a water saturation of 0%, and the wet samples deformed herein to have a water saturation of 100%.

271

272

273

274

275

276

277

278

279

280

281

282

283

284

285

286

287

288

289

290

291

292

293

294

295

Although rock strength and Young's modulus will increase as a function of pressure (or depth) in the brittle regime, we highlight that lava domes are typically only a few hundred metres high (the lava dome at La Soufrière de Guadeloupe, for example, is about 250–300 m high) and that rock physical and mechanical properties (e.g., uniaxial compressive strength and Young's modulus) will not change significantly under pressures representative of a depth of a few hundred metres.

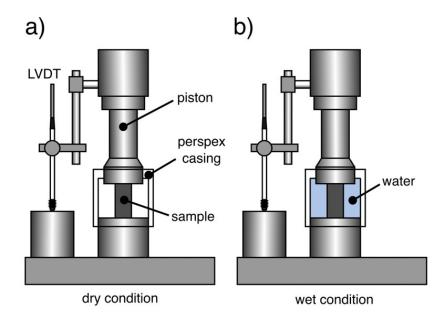


Figure 2. Schematic diagrams of the uniaxial compression apparatus at the Strasbourg Institute of Earth & Environment (ITES). (a) Setup for the dry experiments. (b) Setup for the wet experiments.

3.3 Numerical modelling

To explore the effect of water-saturation on dome stability, we used 2D Discrete Element Method (DEM) models created in Particle Flow Code (PFC; Itasca Consulting Group Ltd), following the methods outlined by Harnett et al. (2018) and Harnett and Heap (2021). PFC has been previously used to successfully model the mechanical behaviour of rock (e.g., Potyondy and Cundall, 2004) and, recently, to model dome growth and collapse (Husain et al., 2014, 2018; Harnett et al., 2018; Husain et al., 2019; Harnett and Heap, 2021; Harnett et al., 2022; Walter et al., 2022; Heap et al., 2023a). These DEM models consider a particle-based material in which circular particles interact at interparticle contacts. Contact behaviour is primarily governed by stiffness and cohesion. At the boundary between the particles and walls (i.e. the ground surface), the contact behaviour is cohesionless and governed by friction.

The particle size in the model is not representative of individual crystals, grains, or rock blocks, but rather represents discretisation of the medium for the purpose of computation.

313

314

315

316

317

318

319

320

321

322

323

324

325

326

327

328

329

330

331

332

333

334

335

336

337

First, we numerically generated two fully solid domes (see Harnett and Heap, 2021) containing 9745 circular particles and 22710 contacts. The contact properties were guided by our experimental data for dry unaltered and altered dome rocks (uniaxial compressive strength, tensile strength, and Young's modulus). An iterative calibration procedure was required to relate contact parameters to bulk rock parameters, whereby uniaxial compression tests are reproduced in PFC (see Harnett and Heap (2021) for details). Using these calibrated parameters, we created initially stable dry unaltered and altered domes. These stable domes will not deform unless perturbed in some way. To explore the effect of water-saturation on the stability of these domes, we modified the mechanical properties of the contacts in the domes to represent wet unaltered and altered dome rocks, also guided by our experimental data. The model then provided the displacement within the dome resulting from water-saturation. Finally, we generated another initially stable fully solid dome using properties representative of dry unaltered rock. In the first scenario, we perturbed the dome by including a dry altered zone within the dome (as in Harnett et al., 2022). In the second scenario, we also included the buried altered zone within the dome, but, instead, we used properties representative of wet unaltered and altered rock. We highlight that, although we use properties representative of uniaxial conditions in our models and, therefore, we do not explicitly consider an increase in strength with depth in the model, the models have an inherent depth-dependence of mechanical properties through the inclusion of gravity: the contact forces at the base of the dome are much higher than those at the surface of the dome. Further, as mentioned above, we also do not expect rock physical and mechanical properties (e.g., uniaxial compressive strength and Young's modulus) to change significantly under pressures representative of a depth of a few hundred metres. For the modelling of much larger, or deeper, features, we

recommend that triaxial deformation experiments are performed to understand how rock physical and mechanical properties evolve as a function of pressure (depth).

4 Results

Representative uniaxial stress-strain curves for dry and wet samples are shown in Figure 3 (for block H6). We highlight that the connected porosity of the dry and wet H6 samples shown in Figure 3 is 0.18 and 0.16, respectively (Table 2). These curves show that the uniaxial compressive strength and the Young's modulus (the slope of the stress-strain curve in the pseudo-linear elastic regime) are lower when the sample is wet. We also note that the axial strain at the peak stress is slightly lower for the wet sample than for the dry sample (Figure 3).

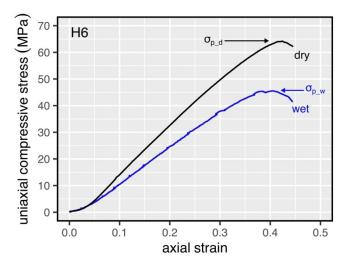


Figure 3. Representative stress-strain curves for dry (black curve) and wet (blue curve) samples from block H6 from La Soufrière de Guadeloupe (Eastern Caribbean). The dry, σ_{p_a} , and wet, σ_{p_w} , uniaxial compressive strengths are indicated on the curves.

Dry (black circles) and wet (blue squares) uniaxial compressive strength data are plotted as a function of connected porosity and the wt% of secondary minerals in Figures 4a

and 4b, respectively (data available in Table 2). These data show that uniaxial compressive strength decreases as a function of connected porosity and the wt% of secondary minerals. For example, strength decreased from ~270 MPa to only a couple of MPa as porosity decreased from ~0.05 to > 0.4 (Figure 4a). These data also show that, for a given porosity, the strength of wet samples is typically lower than the strength of dry samples. Block H2B (porosity ~0.45; alteration 75 wt%; Table 2) and block H2A (porosity ~0.18; alteration 23 wt%) are characterised by the lowest and highest ratio of wet to dry strength, respectively.

We also show dry (black circles) and wet (blue squares) Young's modulus as a function of connected porosity and the wt% of secondary minerals in Figures 4c and 4d, respectively (data available in Table 2). Similar to the strength data of Figure 4a and 4b, the data of Figure 4c and 4d show that (1) Young's modulus decreases as a function of connected porosity and the wt% of secondary minerals and (2) for a given porosity, the Young's modulus of wet samples is typically lower than the Young's modulus of dry samples. For example, Young's modulus decreased from ~40 GPa to only a couple of GPa as porosity increases from ~0.05 to > 0.4 (Figure 4c) or as the wt% of secondary minerals increases from ~15 to ~75 wt% (Figure 4d). Block H2B (porosity ~0.45; alteration 75 wt%; Table 2) and block WP1317 (porosity ~0.14; alteration 16 wt%) are characterised by the lowest and highest ratio of wet to dry Young's modulus, respectively.

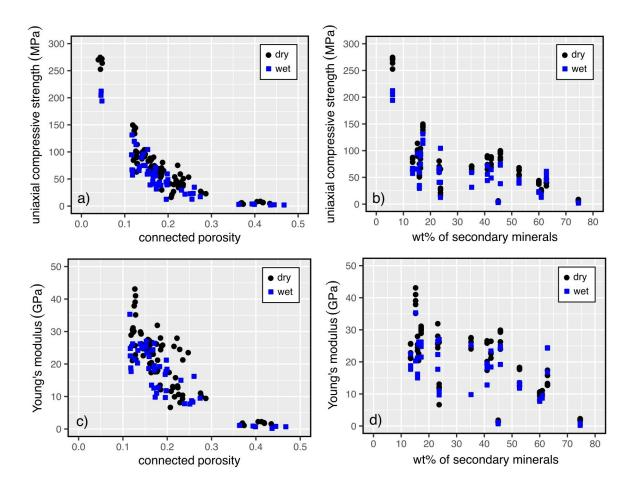


Figure 4. Uniaxial compressive strength of dry (black circles) and wet (blue squares) samples from La Soufrière de Guadeloupe (Eastern Caribbean) as a function of (a) connected porosity and (b) the wt% of secondary minerals. Young's modulus of dry and wet samples from La Soufrière de Guadeloupe as a function of (c) connected porosity and (d) the wt% of secondary minerals. Dry data (apart from data for H32) are from Heap et al. (2021a). The relative uncertainties of the connected porosity, uniaxial compressive strength, and Young's modulus are < 2%, < 1%, and < 2%, respectively; the uncertainties are therefore captured by the symbol size. The relative uncertainties in the quantification of the mineral contents (Table 1)

To better highlight the difference between wet and dry strength and Young's modulus, the ratio of wet to dry strength and the ratio of wet to dry Young's modulus are plotted as a

are on the order of 5–10%.

function of connected porosity and the wt% of secondary minerals in Figure 5 (data available in Table 3). This ratio is obtained by organising the samples from the same block deformed under dry and wet conditions into pairs, and then dividing the data for the sample deformed under saturated conditions with the data for their corresponding dry counterpart. As mentioned above, the samples deformed under saturated conditions were specifically selected so that their appearance and porosities were the same, or very similar, to those deformed under dry conditions. A ratio of one therefore corresponds to the scenario in which the dry and wet properties are exactly the same, and a ratio below and above one indicates that the sample property is lower or higher when wet, respectively. Figure 5a shows that all of the samples have a wet to dry strength lower than one, indicating that all samples were weaker when saturated with water. These data also show that the wet to dry strength ratio appears to decrease as a function of increasing porosity (Figure 5a) and wt% of secondary minerals (Figure 5b). Figure 5c shows that the majority of the samples have a wet to dry Young's modulus ratio below one. Although the wet to dry Young's modulus ratio appears to decrease as a function of increasing porosity (Figure 5c), there appears to be no discernible trend as a function of increasing wt% of secondary minerals (Figure 5d), although we highlight that the samples with the lowest wet to dry Young's modulus ratio contain the highest proportion of secondary minerals (Figure 5d).

389

390

391

392

393

394

395

396

397

398

399

400

401

402

403

404

405

406

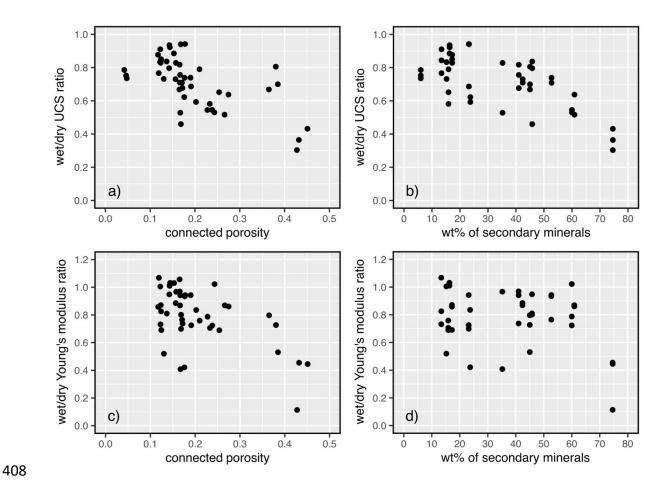


Figure 5. Ratio of wet to dry uniaxial compressive strength (UCS) for samples from La Soufrière de Guadeloupe (Eastern Caribbean) as a function of (a) connected porosity and (b) the wt% of secondary minerals. Ratio of wet to dry Young's modulus for samples from La Soufrière de Guadeloupe as a function of (c) connected porosity and (d) the wt% of secondary minerals. The relative uncertainties of the connected porosity, uniaxial compressive strength, and Young's modulus are < 2%, < 1%, and < 2%, respectively; the uncertainties are therefore captured by the symbol size. The relative uncertainties in the quantification of the mineral contents (Table 1) are on the order of 5–10%.

Sample	Weight percentage of secondary minerals	Connected porosity	Condition	Uniaxial compressive strength (MPa)	Young's modulus (GPa)
H2A_2	23	0.18	Dry	63.7	31.9
H2A_5	23	0.19	Dry	80.5	25.5
H2A_6	23	0.19	Dry	65.4	25.8
H2A_11	23	0.19	Dry	59.3	24.4

H2A_12	23	0.18	Dry	70.4	28.0
H2A_7	23	0.17	Wet	66.3	26.4
H2A 10	23	0.16	Wet	59.9	22.3
H2A 14	23	0.20	Wet	40.7	17.7
H2B 3	75	0.42	Dry	6.6	1.8
H2B 10	75	0.42	Dry	6.4	1.9
H2B 11	75	0.41	Dry	8.7	2.3
H2B 12	75	0.41	Dry	8.1	2.3
H2B 15	75	0.43	Dry	4.6	1.6
H2B 7	75	0.44	Wet	2.0	0.2
H2B 9	75	0.47	Wet	2.0	0.7
H2B 13	75	0.44	Wet	2.4	0.8
H3_3	35	0.16	Dry	70.3	27.3
H3_7	35	0.16	Dry	69.9	24.9
H3_8	35	0.16	Dry	64.8	27.5
H3_11	35	0.16	Dry	59.7	24.0
H3_13	35	0.16	Dry	71.2	26.2
H3_14	35	0.17	Wet	31.5	9.8
H3_15	35	0.15	Wet	59.0	25.3
H4A_2	60	0.23	Dry	40.3	10.4
H4A_4	60	0.23	Dry	42.0	10.6
H4A_6	60	0.23	Dry	43.9	8.1
H4A 8	60	0.23	Dry	37.2	9.3
H4A 9	60	0.22	Dry	40.4	9.9
H4A_5	60	0.25	Wet	22.9	.7.7
H4A_7	60	0.26	Wet	23.3	8.3
H4A 10	60	0.24	Wet	22.0	7.8
H5A_2	42	0.16	Dry	88.3	26.4
H5A 3	42	0.16	Dry	86.6	22.8
H5A 5	42	0.16	Dry	83.9	22.5
H5A_8	42	0.18	Dry	68.8	21.2
H5A 10	42	0.17	Dry	74.5	23.0
H5A 4	42	0.20	Wet	48.8	18.4
H5A 9	42	0.20	Wet	64.5	23.4
	53			55.1	
H6_6		0.18	Dry		13.5
H6_9	53	0.18	Dry	68.0	18.0
H6_9	53	0.18	Dry	53.0	12.5
H6_12	53	0.18	Dry	64.2	17.6
H6_13	53	0.18	Dry	63.0	18.3
H6_2	53	0.16	Wet	45.5	13.5
H6_3	53	0.20	Wet	39.2	11.8
H6_5	53	0.17	Wet	40.7	12.6
H14_2	24	0.18	Dry	65.4	26.1
H14_3	24	0.21	Dry	21.1	11.6
H14_5	24	0.21	Dry	26.8	13.1
H14_6	24	0.19	Dry	29.8	12.1
H14_10	24	0.21	Dry	16.1	6.6
H14_8	24	0.20	Wet	12.5	9.7
H14_11	24	0.18	Wet	40.7	11.0
H15 3	61	0.28	Dry	24.6	10.0
H15 4	61	0.28	Dry	27.1	11.0
H15 5	61	0.29	Dry	22.8	9.4
H15 6	61	0.27	Wet	17.3	9.5
H15 7	61	0.25	Wet	12.7	8.7
H18 3	15	0.13	Dry	101.3	37.9
H18 4	15	0.13	Dry	89.8	39.1
H18_5	15	0.13	•	98.8	41.0
			Dry		
H18_6	15	0.13	Dry	93.2	43.1

			1	1	
H18_7	15	0.13	Dry	113.7	35.1
H18_11	15	0.13	Wet	65.7	20.3
H18_14	15	0.12	Wet	94.7	35.3
H20_2	45	0.37	Dry	4.8	1.2
H20_3	45	0.37	Dry	4.4	1.3
H20 7	45	0.37	Dry	4.6	1.4
H20 8	45	0.37	Dry	6.1	1.8
H20 10	45	0.37	Dry	3.4	1.1
H20 5	45	0.39	Wet	3.9	0.9
H20 6	45	0.40	Wet	3.1	0.7
H20 11	45	0.36	Wet	3.1	1.1
H21 3	41	0.17	Dry	90.2	26.6
H21 8	41	0.16	Dry	65.2	17.4
H21 11	41	0.16	Dry	86.9	25.8
H21 12	41	0.16	Dry	73.8	19.2
H21 13	41	0.16	Dry	87.2	20.1
H21 4	41	0.17	Wet	71.3	
					19.5
H21_6	41	0.18	Wet	44.1	12.8
H21_15	41	0.17	Wet	55.8	18.1
H22_2	17	0.12	Dry	145.7	29.7
H22_3	17	0.12	Dry	144.3	30.1
H22_4	17	0.12	Dry	139.1	30.5
H22_5	17	0.12	Dry	149.7	28.9
H22_6	17	0.12	Dry	133.6	31.1
H22_7	17	0.12	Wet	119.6	26.2
H22_14	17	0.12	Wet	131.3	24.8
H22_15	17	0.13	Wet	113.6	21.5
H25_2	46	0.14	Dry	99.9	29.3
H25_4	46	0.14	Dry	97.7	29.3
H25_5	46	0.14	Dry	94.2	26.2
H25_9	46	0.14	Dry	87.1	29.9
H25_12	46	0.15	Dry	83.1	24.0
H25_3	46	0.18	Wet	38.2	19.2
H25_10	46	0.13	Wet	72.9	24.2
H25 14	46	0.14	Wet	75.0	24.9
H29 2	16	0.22	Dry	53.9	25.4
H29 8	16	0.23	Dry	59.1	24.5
H29 9	16	0.22	Dry	75.2	27.9
H29 12	16	0.25	Dry	53.4	23.5
H29 16	16	0.24	Dry	50.7	21.3
H29 3	16	0.20	Wet	59.4	21.2
H29 6	16	0.26	Wet	34.8	24.2
H29 13	16	0.23	Wet	29.5	24.9
H32 1	6	0.04	Dry	270.1	-
H32 4	6	0.05	Dry	263.9	_
H32_5	6	0.05	Dry	271.9	_
H32_6	6	0.04	Dry	274.5	-
H32 7	6	0.04	Dry	252.6	-
H32 8	6	0.05	Wet	194.1	<u> </u>
H32 9	6	0.05	Wet	204.6	
H32 10	6	0.03	Wet	212.2	<u>-</u>
WP1285 2	13	0.13	Dry	78.5	22.8
WP1285_2 WP1285_8	13	0.13	· · · · · · · · · · · · · · · · · · ·	63.0	
			Dry		25.7
WP1285_10	13	0.13	Dry	78.3	21.4
WP1285_11	13	0.12	Dry	87.2	21.1
WP1285_15	13	0.12	Dry	84.6	25.6
WP1285_4	13	0.12	Wet	66.1	17.7
WP1285 6	13	0.12	Wet	57.3	18.8

WP1285_9	13	0.12	Wet	66.8	22.5
WP1317_2	16	0.16	Dry	67.3	20.4
WP1317_6	16	0.16	Dry	84.5	24.7
WP1317_7	16	0.15	Dry	91.5	22.6
WP1317_8	16	0.15	Dry	95.8	25.9
WP1317_12	16	0.15	Dry	104.0	24.7
WP1317_10	16	0.15	Wet	74.8	25.5
WP1317_13	16	0.14	Wet	89.6	26.2
WP1317_15	16	0.14	Wet	95.9	25.5

Table 2. Experimental condition (dry or wet), connected porosity, uniaxial compressive strength, Young's modulus, and the percentage of secondary minerals (i.e. alteration) for the samples prepared for this study. Sample locations are provided in Figure 1a. Dry data (apart from data for H32) are from Heap et al. (2021a). The relative uncertainties of the connected porosity, uniaxial compressive strength, and Young's modulus are < 2%, < 1%, and < 2%, respectively. The relative uncertainties in the quantification of the mineral contents (Table 1) are on the order of 5–10%.

Sample	Weight percentage of secondary minerals	Connected porosity	wet/dry UCS ratio	wet/dry Young's modulus ratio
H2A	23	0.17	0.94	0.70
H2A	23	0.18	0.94	0.94
H2A	23	0.19	0.69	0.73
H2B	75	0.45	0.43	0.45
H2B	75	0.43	0.30	0.11
H2B	75	0.43	0.36	0.45
Н3	35	0.17	0.53	0.41
H3	35	0.16	0.83	0.97
H4A	60	0.23	0.54	0.79
H4A	60	0.24	0.55	0.72
H4A	60	0.24	0.53	1.02
H5A	42	0.16	0.73	0.89
H5A	42	0.17	0.71	0.87
Н6	53	0.17	0.71	0.77
Н6	53	0.19	0.74	0.94
Н6	53	0.18	0.74	0.93
H14	24	0.20	0.59	0.84
H14	24	0.18	0.62	0.42
H15	61	0.27	0.64	0.86
H15	61	0.27	0.52	0.87
H18	15	0.12	0.83	1.01
H18	15	0.13	0.73	0.52
H20	45	0.38	0.81	0.73
H20	45	0.38	0.70	0.53

H20	45	0.36	0.67	0.80
H21	41	0.17	0.82	0.97
H21	41	0.17	0.68	0.74
H21	41	0.17	0.76	0.94
H22	17	0.12	0.85	0.69
H22	17	0.12	0.88	0.86
H22	17	0.12	0.83	0.87
H25	46	0.14	0.80	0.95
H25	46	0.14	0.84	0.81
H25	46	0.17	0.46	0.80
H29	16	0.21	0.79	0.76
H29	16	0.25	0.65	0.69
H29	16	0.23	0.58	0.71
H32	6	0.05	0.74	-
H32	6	0.05	0.75	-
H32	6	0.04	0.79	=
WP1285	13	0.12	0.77	1.07
WP1285	13	0.12	0.91	0.73
WP1285	13	0.12	0.84	0.83
WP1317	16	0.14	0.92	1.03
WP1317	16	0.14	0.93	1.01
WP1317	16	0.15	0.89	1.03

Table 3. Percentage of secondary minerals (i.e. alteration), average connected porosity, the ratio of wet to dry uniaxial compressive strength, and the ratio of wet to dry Young's modulus for the samples prepared for this study. Sample locations are provided in Figure 1a. The relative uncertainties of the connected porosity, uniaxial compressive strength, and Young's modulus are < 2%, < 1%, and < 2%, respectively. The relative uncertainties in the quantification of the mineral contents (Table 1) are on the order of 5–10%.

5 Discussion

5.1 Water-weakening in volcanic rocks: the influence of porosity

Our data show that the uniaxial compressive strength and Young's modulus of variably-altered dome lavas from La Soufrière de Guadeloupe are reduced when water-saturated (Figures 4 and 5), in agreement with previous studies on volcanic rocks (Zhu et al., 2011; Heap et al., 2015; Zhu et al., 2016; Heap et al., 2018; Kendrick et al., 2021; Heap and Violay, 2021).

We plot the ratio of wet to dry strength and the ratio of wet to dry Young's modulus as a function of connected porosity for our new data alongside published data for volcanic rocks in Figures 6a and 6b, respectively. Figures 6a and 6b show that, based on previously published data for andesite, basalt, dacite, and welded block-and-ash flow, one would conclude that water-weakening in volcanic rocks does not appear to vary systematically with porosity. Previous studies have also shown that porosity does not appear to influence waterweakening in sandstones (Heap et al., 2019), limestones (Baud et al., 2016), and tuffs (Zhu et al., 2011; Heap et al., 2018; Frolova et al., 2021). Our new data for hydrothermally altered andesites from La Soufrière de Guadeloupe, however, suggest that porosity exerts influence on their water-weakening behaviour (Figures 6a and 6b). This may be because the porosity range studied in previous contributions was insufficient to observe a trend (the most porous sample from the previously published dataset is a dacite with a porosity of ~ 0.3 , whereas the maximum porosity in our dataset is ~0.45; Figures 6 and 6b). Although we conclude that porosity appears to exert influence on water-weaking in our sample suite, we suggest that more data for high-porosity volcanic rocks are now required to make firm conclusions as to the influence of porosity on water-weakening in volcanic rocks (based on reasoning discussed in the next subsection).



442

443

444

445

446

447

448

449

450

451

452

453

454

455

456

457

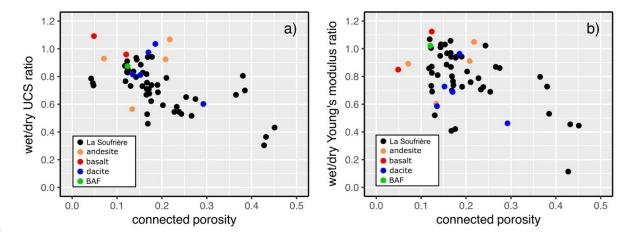


Figure 6. Ratio of wet to dry (a) uniaxial compressive strength and (b) Young's modulus for samples from La Soufrière de Guadeloupe (Eastern Caribbean) as a function of connected porosity (black circles). Data for andesite (orange circles), basalt (red circles), and block-and-ash flow (BAF; green circles) from Heap and Violay (2021). Data for dacite (blue circles) from Kendrick et al. (2021). For the data for the samples from La Soufrière de Guadeloupe, the relative uncertainties of the connected porosity, uniaxial compressive strength, and Young's modulus are < 2%, < 1%, and < 2%, respectively; the uncertainties are therefore captured by the symbol size.

5.2 Water-weakening in volcanic rocks: the influence of alteration

We first note that the uniaxial compressive strength (Figure 4b) and Young's modulus (Figure 4d) of water-saturated andesites from La Soufrière de Guadeloupe are reduced as a function of increasing wt% of secondary minerals. Previously, hydrothermal alteration has been shown to either decrease (e.g., Frolova et al., 2014; Pola et al., 2014; Wyering et al., 2014; Mordensky et al., 2018, 2019; Heap et al., 2021a; Darmawan et al., 2022; Schaefer et al., 2023) or increase the strength of volcanic rocks (e.g., Frolova et al., 2014; Pola et al., 2014; Wyering et al., 2014; Coats et al., 2018; Heap et al., 2020b, 2021b). These studies, and others, have shown that whether or not hydrothermal alteration decreases or increases strength depends on the type of alteration and/or whether the alteration results in increases or decreases to porosity.

In the case of hydrothermally altered dome rocks from La Soufrière de Guadeloupe, Heap et al. (2021a, 2022) concluded that alteration had reduced their uniaxial compressive strength and Young's modulus. However, these authors also noted that there is a relationship between porosity and alteration (Figure 7). As discussed by these authors, it is difficult to unravel the influence of porosity and alteration on the strength of these materials because it is

unclear whether alteration increased the porosity of the samples or whether the more porous samples are more altered due to their higher fluid-rock ratios. However, based on the presence of abundant clays and dissolution textures in these samples, Heap et al. (2021a, 2022) concluded uniaxial compressive strength and Young's modulus were likely reduced by hydrothermal alteration. We conclude the same here, although we highlight that the main focus of this contribution is to study the influence of water-saturation on the mechanical properties of hydrothermally altered dome rocks, discussed below.

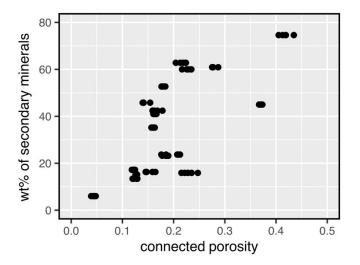


Figure 7. The wt% of secondary minerals as a function of connected porosity for samples from La Soufrière de Guadeloupe (Eastern Caribbean).

Our data suggest that the wet to dry strength ratio decreases as a function of increasing wt% of secondary minerals (Figure 5b), although there appears to be no discernible trend in the wet to dry Young's modulus ratio as a function of increasing wt% of secondary minerals (Figure 5d). In other words, these data suggest that the reduction in strength due to the presence of water increases as a function of the degree of hydrothermal alteration and, therefore, the abundance of secondary (alteration) minerals. These results are in agreement with the previous laboratory data for tuff, which suggest that the presence of alunite (Heap et

al., 2015) and zeolites and clay minerals (Heap et al., 2018) may be responsible for the reduction in uniaxial compressive strength in the presence of water. Expansive clay minerals, for example, can mechanically degrade as a function of increasing water content (Nara et al., 2012). The fact that alteration increases the observed water-weakening (Figure 5b) and that alteration increases as a function of connected porosity for these rocks (Figure 7) also suggests that the observed trends as a function of porosity (Figures 6a and 6b) could be because the high-porosity rocks are more altered, and it is the alteration that is dictating the observed water-weakening. As stated above, more experiments are now required to make firm conclusions as to the influence of porosity on water-weakening in volcanic rocks.

To further investigate the influence of alteration on water-weakening, we replot the ratio of wet to dry uniaxial compressive strength and Young's modulus as a function of a subset of the alteration minerals (alunite, Na-alunite, gypsum, kaolinite, and talc only; i.e. excluding cristobalite, tridymite, hematite, pyrite, and opal-A) in Figure 8. We include those minerals that have previously been considered to reduce the strength of rock upon water-saturation. We highlight that the coefficients of determination for simple linear fits to the data shown in Figure 8 are very similar to those for the data shown in Figures 5b and 5d. Therefore, these data suggest that the selected alteration minerals (alunite, Na-alunite, gypsum, kaolinite, and talc) are likely those influencing the uniaxial compressive strength of these rocks in the presence of water (Figure 8a).

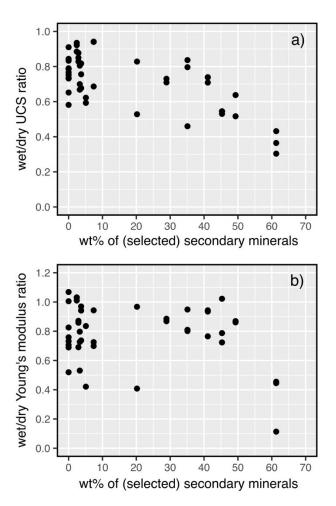


Figure 8. Ratio of wet to dry (a) uniaxial compressive strength and (b) Young's modulus as a function of the wt% of a subset of the secondary minerals for samples from La Soufrière de Guadeloupe (Eastern Caribbean). The alteration minerals included are alunite, Na-alunite, gypsum, kaolinite, and talc only (i.e. excluding cristobalite, tridymite, hematite, pyrite, and opal-A). The relative uncertainties of the uniaxial compressive strength and Young's modulus are < 1% and < 2%, respectively; the uncertainties are therefore captured by the symbol size. The relative uncertainties in the quantification of the mineral contents (Table 1) are on the order of 5–10%.

To investigate the mechanism responsible for the observed weakening in the presence of water, and the increase in water-weakening as a function of alteration (Figures 4b, 5b, and

8a), we use the analytical approximation of Sammis and Ashby's (1986) pore-emanating crack micromechanical model provided by Zhu et al. (2010):

539

537

538

540
$$UCS = \frac{1.325}{\phi^{0.414}} \frac{K_{IC}}{\sqrt{\pi r}} (1).$$

541

542

543

544

545

546

547

548

549

550

551

552

553

554

555

556

557

558

559

560

The pore-emanating crack model of Sammis and Ashby (1986) has been widely used to investigate the mechanical behaviour of porous volcanic rocks (see Heap and Violay (2021) for a review). The pore-crack model describes a two-dimensional elastic medium populated with circular pores of a uniform radius. In the model, cracks can propagate in a direction parallel to the maximum principal stress when the stress at the tip of a crack on the curved surface of the pore reaches the fracture toughness of the material, K_{IC} (the resistance of a brittle material to the propagation of cracks under an applied stress). Eventually, the cracks grow long enough to interact and ultimately coalesce, resulting in the macroscopic failure of the medium. Although the andesites studied here contain microcracks, their microstructure can be well approximated by this inclusion model (i.e. pores within a groundmass; Heap et al., 2021a), although we highlight that the model assumes a uniform pore radius. In the analytical solution to the model (Equation (1)), uniaxial compressive strength (UCS) is a function of K_{IC} , porosity, ϕ , and pore radius, r. The two unknowns in Equation (1) are $K_{\rm IC}$ and r. We can estimate r using microstructural analysis. To do so, we calculated the average equivalent macropore diameter (excluding pores with a diameter < 30 μm) of each block using scanning electron microscope images and open-source image analysis software ImageJ (data available in Table 4). The average equivalent macropore diameter, 2r, was calculated using $2r=3/2(d_F)$, where d_F is the average macropore Feret diameter. An example of how the average equivalent macropore diameter was determined is available as Supplementary

Information. Values of dry and wet K_{IC} were then estimated using Equation (1), taking the average values of dry and wet UCS for each block (Table 2). Dry and wet K_{IC} , and the wet to dry K_{IC} ratio, are plotted as a function of alteration in Figures 9a and 9b, respectively (data available in Table 4). The data of Figure 9 highlight that (1) wet K_{IC} is lower than dry K_{IC} and (2) the reduction in K_{IC} in the presence of water is increased as a function of increasing alteration. Using this approach, the wet to dry K_{IC} ratio for the andesites studied herein is estimated to be between 0.32 and 0.93 (Figure 9). For the most part, these values are lower than those typically reported in published studies. For example, ratios for a suite of sandstones were measured to be between 0.65 and 0.95 (Noël et al., 2021), and the ratio for an unaltered andesite (Kumamoto andesite) was measured to be 0.87 (Nara et al., 2012). We emphasise that the values of K_{IC} provided in Figure 9 and Table 4 are estimates made using the pore-emanating crack model (Equation (1)), and not measured values of K_{IC} as in Noël et al. (2021) and Nara et al. (2012).

A reduction in the K_{IC} of rocks in the presence of water has been observed by many experimental studies and has been attributed to several, potentially coeval, factors: a reduction in surface energy due to water adsorption (Baud et al., 2000; Noël et al., 2021), crack-tip capillary forces (Nara et al., 2012), grain-contact lubrication (Guha Roy et al., 2017), stress corrosion cracking (Kataoka et al., 2015), mineral dissolution (Maruvanchery and Kim, 2019), and the presence of clay minerals (Wang et al., 2007; Nara et al., 2012). The reduction in K_{IC} in the presence of water observed here (Figure 9a), is likely due to a combination of these mechanisms; although, given that we provide here the short-term mechanical strength (UCS experiments performed at a strain rate of 10^{-5} s⁻¹), we anticipate only minor contributions from stress corrosion cracking and mineral dissolution. We consider that the increase in the reduction in K_{IC} in the presence of water as alteration increases (Figure 9b) is most likely explained by the increasing abundance of hydrophilic minerals, such as alunite

and clay minerals, as a function of increasing alteration (Table 1). Hydrophilic minerals expand upon saturation with water, resulting in a reduction in their mechanical resistance (Nara et al., 2012). We further note that, if hydrophilic minerals expand upon saturation and reduce ϕ and/or r, then the K_{IC} estimated for the altered rocks using Equation (1) would be even lower than our estimations presented in Table 4 and Figure 9.

We conclude, therefore, that the water-weakening in the dome rocks measured herein (i.e. the reduction in UCS; Figures 4, 5, 6, and 8) is likely due to a reduction in K_{IC} in the presence of water (Figure 9a). The increase in water-weakening as a function of alteration (Figure 5b) can be explained by the decrease in the wet to dry K_{IC} ratio as the degree of alteration (i.e. the abundance of hydrophilic minerals) increases (Figure 9b). The higher the wt% of secondary minerals such as alunite and clay minerals, the more K_{IC} is reduced when the rock is wet, and the greater the macroscopic water-weakening.

כ	9	ŏ	

Sample	Weight percentage of secondary minerals	Average equivalent macropore diameter, r	Dry K _{IC} (MPa·m ^{-1/2})	Wet K_{IC} (MPa·m ^{-1/2})	Wet/dry K_{IC} ratio
		(µm)			
H2A	23	179	0.43	0.35	0.82
H2B	75	173	0.06	0.02	0.31
Н3	35	174	0.39	0.26	0.68
H4A	60	153	0.26	0.15	0.57
H5A	42	161	0.45	0.32	0.71
Н6	53	145	0.34	0.24	0.70
H14	24	156	0.26	0.16	0.62
H15	61	180	0.19	0.11	0.60
H18	15	137	0.47	0.38	0.81
H20	45	167	0.04	0.03	0.74
H21	41	157	0.45	0.32	0.71
H22	17	88	0.53	0.46	0.88
H25	46	182	0.52	0.31	0.60
H29	16	204	0.43	0.35	0.81
H32	6	101	0.73	0.46	0.63
WP1285	13	69	0.26	0.21	0.79
WP1317	16	84	0.35	0.32	0.93

Table 4. Percentage of secondary minerals (i.e. alteration), average equivalent macropore diameter, wet fracture toughness (K_{IC}), dry K_{IC} , and the wet to dry K_{IC} ratio for the samples prepared for this study. Sample locations are provided in Figure 1b. Values of K_{IC} are estimated using the analytical approximation of Sammis and Ashby's (1986) pore-emanating crack micromechanical model provided by Zhu et al. (2010) (Equation (1)). The relative uncertainties in the quantification of the mineral contents (Table 1) are on the order of 5–10%.



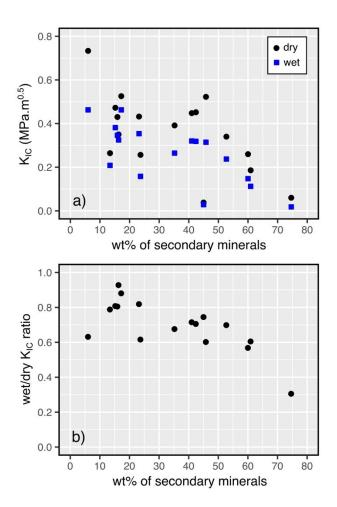


Figure 9. (a) Fracture toughness (K_{IC}) and (b) the wet to dry K_{IC} ratio as a function of the wt % of secondary minerals (i.e. alteration) for samples from La Soufrière de Guadeloupe (Eastern Caribbean). Values of K_{IC} are estimated using the analytical approximation of Sammis and Ashby's (1986) pore-emanating crack micromechanical model provided by Zhu

et al. (2010) (Equation (1)). The relative uncertainties in the quantification of the mineral contents (Table 1) are on the order of 5–10%.

We highlight that we have performed experiments on completely dry and completely water-saturated samples. However, in nature, the rocks forming a volcanic edifice or dome likely exist between these two end-members (i.e. partially-saturated). Previous experimental work has shown that the water-weakening observed at 100% saturation in sandstones can be observed at saturation levels as low as 10%, whereas the compressive strength of shale decreased almost linearly as a function of increasing saturation level (Schmitt et al., 1994). Systematic uniaxial compressive strength measurements on partially-saturated volcanic rocks, which preserve different porosities and alteration intensities, are now required to understand whether the water-weakening observed here at 100% saturation (Figure 5) is also observed at lower levels of saturation. Finally, we note that we have used deaired, deionised water for our experiments. However, hydrothermal fluids, for example, are often characterised by low values of pH (e.g., Delmelle et al., 2000) which can influence the short-term strength of rock (e.g., Singh et al., 1999). Future experimental studies should also explore the influence of fluid composition and pH on the short-term strength of variably porous and variably altered volcanic rock.

5.3 The influence of water-saturation on dome stability

We performed numerical simulations in PFC to better understand the influence of water-saturation on dome stability. As explained in our methods section above, we first prepared initially stable dry unaltered and altered domes, guided by our experimental data (Table 2). For the dry unaltered dome, we determined the contact bond parameters required to give uniaxial compressive strength, tensile strength, and Young's modulus values of 100 MPa,

10 MPa, and 25 GPa, respectively (Figure 10a). These values were chosen to represent the samples in our dataset that are characterised by low levels of alteration (e.g., samples H18, H22, WP1317). For the dry altered dome, we determined the contact bond parameters required to give uniaxial compressive strength, tensile strength, and Young's modulus values of 10 MPa, 1 MPa, and 2 GPa, respectively (Figure 10c). These values were chosen to represent the samples in our dataset that are characterised by high levels of alteration (e.g., sample H2B). We used a bulk density of 2400 and 1500 kg/m³ for unaltered and altered dry rocks, respectively, as guided by our experimental data. To investigate the influence of watersaturation at the dome scale, we then changed all of the contact bond parameters in the model to those representative of wet rocks (i.e. a completely water-saturated dome). Guided by our experimental data (Figures 5b and 5d), we assumed wet to dry uniaxial compressive strength and Young's modulus ratios for unaltered and altered dome rocks of 0.9 and 0.4, respectively. Therefore, we determined the contact bond parameters required to give uniaxial compressive strength, tensile strength, and Young's modulus of 90 MPa, 9 MPa, and 20 GPa, respectively, for the unaltered dome (Figure 10b) and, for the altered dome, we used values of 4 MPa, 0.4 MPa, and 1 GPa, respectively (Figure 10d). We also note that, similar to the experimental data shown in Figure 3, the strain required for failure in the model is also reduced upon saturation with water. Guided by our experimental data, we used a bulk density of 2550 and 1900 kg/m³ for unaltered and altered wet rocks, respectively. Finally, we highlight that, although alteration is thought to have reduced the strength of the dome rocks from La Soufrière de Guadeloupe (Figure 4b; see also discussions in Heap et al., 2021a, 2022a), alteration has also been observed, or inferred, to increase the strength of volcanic rocks (e.g., Frolova et al., 2014; Pola et al., 2014; Wyering et al., 2014; Coats et al., 2018; Heap et al., 2020b, 2021b; Kanakiya et al., 2021, 2022). Although the rocks in these studies contain minerals such as kaolinite and alunite, minerals that may promote water-weakening, it is unclear at present

637

638

639

640

641

642

643

644

645

646

647

648

649

650

651

652

653

654

655

656

657

658

659

660

whether volcanic rocks that exhibit a strengthening resulting from alteration would be, as seen for the rocks from La Soufrière de Guadeloupe (Figures 4, 5, 6, and 8), weaker in the presence of water. As a result, until new experimental data are available, the numerical modelling presented herein should be considered applicable for scenarios in which alteration reduces strength.

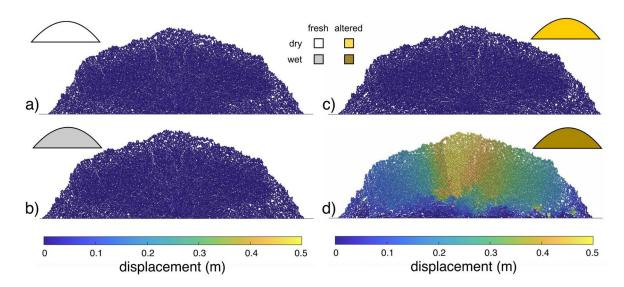


Figure 9. A stable (i.e. no displacement) dome generated in Particle Flow Code (PFC) for a (a) dry unaltered dome and (c) dry altered dome. (b) The displacement in the dome shown in (a) resulting from changing the mechanical properties of the contacts in the stable dome to represent wet unaltered rock. (d) The displacement in the dome shown in (c) resulting from changing the mechanical properties of the contacts to represent wet altered rock. Blue - low displacement; yellow - high displacement.

The results of the modelling show that displacements across the unaltered dome are essentially zero when the dome is water-saturated (Figure 10b), suggesting that water-saturation alone does not significantly influence the stability of an unaltered dome. By contrast, displacements are high (up to 0.5 m) when the altered dome is water-saturated, with the highest displacements concentrated at the centre of the dome (Figure 10d). Therefore, if

an altered dome becomes saturated by, for example, heavy rainfall or rising hydrothermal fluids, the stability of the dome could be compromised, potentially promoting mass-wasting events (e.g., partial dome collapse). We highlight that the propensity for such an altered water saturated dome to collapse will likely be significantly enhanced if the dome is resting on a sloping substratum (see, for example, Harnett and Heap, 2021) or comprises listric low-strength layers from previous partial flank collapses that are opened in the direction of maximum slope.

681

682

683

684

685

686

687

688

689

690

691

692

693

694

695

696

697

698

699

700

701

702

703

704

705

The scenarios shown in Figure 10 represent end-member scenarios in which the dome is either completely unaltered or completely altered. In nature, hydrothermal alteration is likely to be heterogeneously distributed within a dome (e.g., along permeable discontinuities). Therefore, we performed additional modelling in which we included a buried altered zone within an otherwise unaltered dome (Figure 11). In the first scenario, both the unaltered and altered regions were dry (Figure 11b). In this scenario, only minor displacement is observed within and above the buried altered zone (Figure 11b). In the second scenario, both the unaltered and altered regions were water-saturated (Figure 11c). In this scenario, larger displacements are observed within the altered zone, and notable displacements are also observed on the half of the dome containing the buried alteration zone (Figure 11c). In other words, dome instability was exacerbated following saturation in the presence of hydrothermally altered materials. Therefore, the stability of a dome can be compromised by water-saturation (e.g., heavy rainfall, changes to the hydrothermal system, and/or influx of seawater) even when only a small portion of the dome is hydrothermally altered. It is likely, in this scenario, that dome stability would be compromised more by alteration zones at or near the base of the dome, rather than at the top of the dome.

The results of our modelling (Figures 10 and 11) may help explain why the frequency of landslides and the failure and collapse of volcanic slopes and domes increases following

heavy rainfall (Kerle and van Wyk de Vries, 2001; Matthews et al., 2002; Matthews and Barclay, 2004; Elsworth et al., 2004; Simmons et al., 2004; Taron et al., 2007; Saucedo et al., 2008; Hicks et al., 2010; Vázquez et al., 2022).



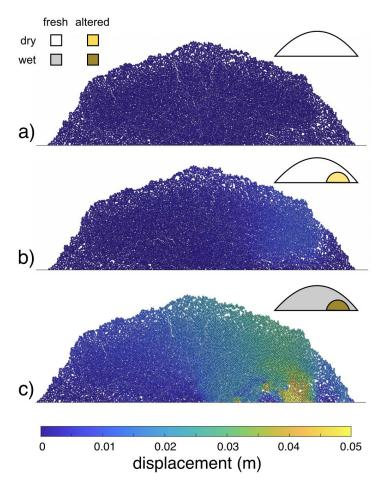


Figure 11. (a) Stable (i.e. no displacement) dry altered dome generated in Particle Flow Code (PFC). (b) The displacement in the dome shown in (a) resulting from adding a buried dry alteration zone within a dry unaltered dome (as in Harnett et al., 2022). (c) The displacement in the dome shown in (a) resulting from adding a buried wet alteration zone within a wet unaltered dome. Blue - low displacement; yellow - high displacement.

Extreme or heavy rainfall has been linked to multiple volcanic hazards (McKee et al., 1981; Matthews et al., 2002; Barclay et al., 2006), with theorised mechanisms that range from

deep-seated saturation and stress perturbations (McBirney, 1955; Violette et al., 2001; Farguharson and Amelung, 2020; Sahoo et al., 2022) to shallow-seated processes operating in the dome or upper edifice. Of these, the latter is often explained in terms of volumetric expansion of liquids as a function of fuel-coolant interactions (Elsworth et al., 2004; Simmons et al., 2004; Taron et al., 2007), with dome pressurisation and/or weakening driven by thermal stress mechanisms (i.e. contraction of the dome carapace; Mastin, 1994; Yamasato et al., 1998; Elsworth et al., 2004), or the stress on surrounding host-rock caused by the rapid growth of a dome or cryptodome at shallow depth (Voight et al., 1981, 2002; Young et al., 2002). More broadly, the saturation state of the edifice is thought to play an important role in volcano destabilisation (McGuire, 1996; Day, 1996; Delcamp et al., 2016; Ball et al., 2018; Finn et al., 2018; Heap et al., 2021b) and other failure processes, such as the failure of magma reservoirs (Albino et al., 2018). Large-scale sector collapse events are also thought to be facilitated by precipitation-induced retrogressive headward erosion and the weakening of former partial flank collapse slip surfaces following precipitation (Kerle and van Wyk de Vries, 2001; Kerle et al., 2003; Capra, 2006; Tost and Cronin, 2016; Romero et al., 2021). Our new data presented here points to an additional role of dome or edifice rock saturation in promoting volcano instability, in that saturation with water results in a reduction of rock strength of ~10–60% (Figure 5a).

719

720

721

722

723

724

725

726

727

728

729

730

731

732

733

734

735

736

737

738

739

740

741

742

743

The distribution and degree of hydrothermal alteration throughout a volcanic edifice is also thought to be key in determining the potential for collapse-related hazards. Commonly occurring hydrothermal mineral assemblages are thought to have a deleterious effect on volcano stability (López and Williams, 1993; Watters et al., 2000; van Wyk de Vries et al., 2000; Reid et al., 2001; Voight et al., 2002; Reid, 2004; Cecchi et al., 2004; Salaün et al., 2011; Ball et al., 2015; Detienne et al., 2017; Norini et al., 2020; Heap et al., 2021a), as supported by geomechanical studies on the role of hydrothermal alteration in reducing the

strength of volcanic materials (in both natural and laboratory settings; Moon and Jayawardane, 2004; de Potro and Hürlimann, 2009; Pola et al., 2014; Wyering et al., 2014; Farquharson et al., 2019; Mordensky et al., 2019; Heap et al., 2021a, 2022a; Darmawan et al., 2022). Indeed, structural failure is often spatially coincident with hydrothermal alteration (Siebert et al., 1987; Delmelle et al., 2015); for example, Zimbelman (1996) notes the association of alteration minerals—including alunite, jarosite, and other sulphates—with exposed collapse scars, and Zimbelman et al. (2005) link collapse events at andesitic arc volcanoes to veins of alteration minerals resulting from the mixing of magmagenic sulphate and meteoric water. Indeed, Voight et al. (2002) found varicoloured hydrothermally altered materials within avalanche deposits at Soufrière Hills volcano (Montserrat, Eastern Caribbean). This link is congruent with observations at La Soufrière de Guadeloupe, where avalanche deposits and material ejected during phreatic explosions were found to contain various parts of the active and ancient hydrothermal systems of the volcano (as evidenced by an acid-sulphate mineral assemblage; Salaün et al., 2011; Heap et al., 2021a), and collapse events have revealed visibly altered material beneath (see Figure 1b). La Soufrière de Guadeloupe is characterised by a vigorous hydrothermal system (Komorowski et al., 2005; Villemant et al., 2005; Nicollin et al., 2006; Coutant et al., 2012; Lesparre et al., 2012; Brothelande et al., 2014; Villemant et al., 2014; Rosas-Carbajal et al., 2016, 2017; Moretti et al., 2020; Gibert et al., 2022) and, notably, weathering fluxes on the volcano are among the highest recorded in tropical volcanic settings (Dessert et al., 2015). Our new data underscore the importance of this hydrothermal alteration on the mechanical properties of dome-forming rocks (Figure 5b), with UCS decreasing by as much as ~60% upon water-saturation for highly altered materials (i.e. with a high proportion of secondary minerals). These data further highlight how and why hydrothermal alteration and water (meteoric, hydrothermal, or seawater) conspire to destabilise volcanic structures, as outlined in disastrous effect by the

744

745

746

747

748

749

750

751

752

753

754

755

756

757

758

759

760

761

762

763

764

765

766

767

768

1998 collapse at Casita volcano (van Wyk de Vries et al., 2000; Kerle and van Wyk de Vries,
2001; Kerle et al., 2003; Opfergelt et al., 2006) and several large rain-triggered collapses
during the period of active dome growth at Soufrière Hills volcano (Elsworth et al., 2004;
Simmons et al., 2004; Taron et al., 2007).

773

774

775

776

777

778

779

780

781

782

783

784

785

786

787

788

789

790

791

792

793

Based on observations of rainfall-induced dome instability at Soufrière Hills volcano, previous research has focussed on developing mechanistic models of dome collapse as a function of local rainfall rate (Elsworth et al., 2004; Matthews and Barclay, 2004; Taron et al., 2007; see also Harnett et al., 2019) thereby—directly or indirectly—accounting for the saturation state. In contrast, numerous studies that model the influence of alteration on dome or flank stability do not consider the presence or absence of interstitial fluids on the mechanical properties of the dome-forming materials. Critically, our modelling results (Figures 10 and 11) demonstrate that mechanical failure is promoted when both hydrothermal alteration and water-saturation operate in tandem. We emphasise that mechanical waterweakening is an important additional mechanism that has generally not been considered in existing stability modelling of domes, but that can facilitate collapse, particularly in the likely scenario when alteration is also present (Figures 10 and 11). We suggest that, when appropriate and where available, volcano stability models use data relevant for watersaturated volcanic rocks. We consider this especially relevant for submarine, coastal, and ocean-island volcanoes. For the modelling of coastal and ocean-island volcanoes, it is likely important to not only consider the partially saturated subaerial part of the volcano, but also the saturated submarine part (the importance of not neglecting the submarine portion of a coastal volcano is discussed in Urlaub et al., 2018).

We also highlight that the link between mechanical water-weakening and hydrothermal alteration may also be further exacerbated when hot gases and rising hydrothermal/magmatic fluids interact with water-saturated altered zones at shallow levels

within a dome or volcano, generating large volumes of steam and elevated fluid pore pressures. Indeed, previous modelling has shown that elevated pore pressure negatively impacts volcano stability (Reid, 2004; Heap et al., 2021b). The rise of large volumes of hydrothermal fluids due to major heat pulses was observed during all phreatic unrest and eruptions at La Soufrière of Guadeloupe (Komorowski et al., 2005; Rosas-Carbajal et al., 2016) and Mount Pelée in 1902 (Tanguy, 1994), and is characteristic of the ongoing unrest at La Soufrière of Guadeloupe (Moretti et al., 2020), underscoring the importance of incorporating these phenomena into future, more complex volcano stability models.

794

795

796

797

798

799

800

801

802

803

804

805

806

807

808

809

810

811

812

813

814

815

816

817

818

By combining our experimental results with analytical and numerical mechanical modelling, we link the micro-scale effects of hydrothermal alteration on the fracture mechanics to the scale of the dome. These considerations are particularly important in light of projected climate futures (Aubry et al., 2022). As circulation models results in Figure 1c highlight, La Soufrière de Guadeloupe is projected to receive increasing amounts of heavy rainfall over the next 80 years (see also Cantet et al., 2014), even given widespread adoption of stringent climate change mitigation policies. Accordingly, the propensity for rainfallinduced collapse events will likely increase as well, and detecting where potential collapse events may occur becomes ever more crucial, especially given the absence of detectable geophysical signals preceding such events (Matthews et al., 2002). Our model results highlight that identifying zones of (potentially concealed) hydrothermal alteration may prove to be key in mitigating such hazards (Darmawan et al., 2022; Harnett et al., 2022). Moreover, our results emphasise that close monitoring of domes and slopes during and following heavy rainfall is essential: we echo the call of Barclay et al. (2006) for routine incorporation of meteorological data into monitoring praxis. Finally, direct knowledge of the state of edifice or dome saturation could be invaluable for future stability monitoring. Our new data and models add a new importance to the 3D characterisation of water saturation in volcanic edifices, as

well as its evolution over time, using geophysical methods. For example, geophysical methods such as electrical resistivity tomography (e.g. Rosas-Carbajal et al., 2016) and muon tomography (Rosas-Carbajal et al., 2017; Bajou et al., 2023) are sensitive to water content and could be repeatedly employed to assess the distribution of water in the upper parts of the volcanic edifice. Both seismic noise interferometry (Sens-Schönfelder and Wegler, 2006), a method increasingly used to monitor water level variations, and the satellite-based monitoring of groundwater (Rodell et al., 2009) could also be powerful tools to track edifice or dome saturation. Finally, borehole dilatometers and piezometers (Hurwitz and Johnston, 2003) could provide punctual and precise data to calibrate numerical models and interpret geophysical imaging.

While La Soufrière de Guadeloupe has been chosen as a case study herein, for the reasons outlined in section two, we emphasise that our conclusions are much more broadly applicable. Volcanoes exhibiting zones of intense alteration and/or vigorous hydrothermal systems (Africano and Bernard, 2000; Zimbelman et al., 2005; Rodríguez and van Bergen, 2017; Yilmaz et al., 2021), as well as those with persistent acid lakes (van Hinsberg et al., 2010; Rouwet et al., 2014; Delmelle et al., 2015), will likely be particularly prone to extensive water-weakening, and therefore heightened instability, in the event of edifice and/or dome saturation. In tropical environments, increasingly frequent bouts of intense precipitation (not only during the so-called hurricane or rainy season but also at other times of the year in the Tropics) may directly trigger mass-wasting events (as observed elsewhere in the Caribbean: Matthews et al., 2002; Carn et al., 2004; Taron et al., 2007; Matthews et al., 2009 and in other settings: Yamasato et al., 1998; Elsworth et al., 2004), or facilitate other internal or external trigger mechanisms such as magma movement (Reid et al., 2010), pressurisation (Reid, 2004; Heap et al., 2021b), or basal spreading (van Wyk de Vries and Francis, 1997). For the majority of subaerial volcanoes, climate models project an increase in such meteorological

events (Farquharson and Amelung, 2022). In the context of water-weakening and related hazards, climate change may also be important in terms of sea level rise. Analysis of drill cores from offshore Montserrat shows that Soufrière Hills volcano underwent periods of heightened instability during periods of rapid sea level rise, with all three large collapse events at the volcano being correlated with sea level changes of > 5 m/ka (Coussens et al., 2016); those authors also highlight that this phenomenon appears to echo a broader trend across other island arc volcanoes. We further posit that variation in edifice saturation due to sea level rise could also promote instability in coastal or island arc volcanoes.

6 Conclusions

The goal of this study, using dome stability models informed by experimental data, was to investigate whether water-saturation alone can jeopardise the stability of a lava dome. Our experiments show that water-saturation reduced the strength of variably-altered dome rocks, and that water-weakening increased as the degree of alteration increased. Micromechanical modelling suggested that the observed water-weakening was the result of a decrease in fracture toughness, K_{IC} , in the presence of water. The ratio of wet to dry K_{IC} also decreased with increasing alteration, explaining the trend of increasing water-weakening with increasing alteration. Dome stability modelling, informed by our experimental data, showed that the stability of a lava dome can be compromised by water-saturation if the dome is altered, or contains an altered zone (even without the compounding exacerbating effects of volcanic unrest, such as seismicity, deformation, high heat fluxes, and rising fluids). The models presented herein may therefore help explain why the frequency of landslides and the failure and collapse of altered volcanic slopes and dome increases following heavy rainfall. Our study highlights, and especially in the light of predicted increases in heavy rainfall due to climate change, that the degree of alteration and water-saturation should be monitored at

active volcanoes worldwide, volcanic domes and slopes should be closely monitored following heavy rainfall, and that large-scale volcano stability models should use values for water-saturated rocks where and when appropriate.

872

873

874

875

876

877

878

879

880

881

882

883

884

885

886

887

888

889

890

891

892

893

869

870

871

Acknowledgements

This work was supported by ANR grant MYGALE ("Modelling the phYsical and chemical Gradients of hydrothermal ALteration for warning systems of flank collapse at Explosive volcanoes"; ANR-21-CE49-0010). M. Heap also acknowledges support from the Institut Universitaire de France (IUF). We thank Tomaso Esposti Ongaro and Lucille Carbillet for help in the field, Laurent Gastaldo and Bertrand Renaudie for help in the laboratory, and all those working at the Observatoire Volcanologique et Sismologique de Guadeloupe (OVSG). This research was also supported by two Hubert Curien Partnership (PHC) grants: a Germaine de Staël grant awarded to M. Heap and M. Violay (grant number 47712SB) and a Ulysses grant awarded to M. Heap and C. Harnett (grant number 47199ZM). The Germaine de Staël grant is implemented by the Ministry for Higher Education, Research, and Innovation (MESRI) and the Ministry for Europe and Foreign Affairs (MEAE) in France, and by the State Secretariat for Education, Research, and Innovation (SERI) and the Swiss Academy of Technical Sciences (SATW) in Switzerland. The Ulysses grant is implemented by the MEAE and the MESRI in France, and by the Irish Research Council (IRC) in Ireland. This research also benefitted from European Research Council Starting Grant BEFINE (ERC-2017-STG), awarded to M. Violay. We thank the IPGP for general funding for the Observatoires Volcanologiques et Sismologiques (OVS), INSU-CNRS for the funding provided to the Service National d'Observation en Volcanologie (SNOV), and the Ministère pour la Transition Ecologique (MTE) for financial support for the monitoring of the unstable flank of La Soufrière de Guadeloupe. We are grateful to the Parc National de la Guadeloupe for

- 894 allowing us to carry out geological fieldwork on La Soufrière de Guadeloupe. Finally, we
- 895 thank The Fleet (Dublin, Ireland) for their hospitality. The constructive comments of Shane
- 896 Cronin, Ludmila Adam, and Anthony Lamur helped improve this manuscript.

897

898

904 905

906

925

926 927

928

References

- Africano, F., & Bernard, A. (2000). Acid alteration in the fumarolic environment of Usu volcano, Hokkaido, Japan. Journal of Volcanology and Geothermal Research, 97(1-4), 475-495.
- Aizawa, K., Ogawa, Y., & Ishido, T. (2009). Groundwater flow and hydrothermal systems within volcanic edifices: Delineation by electric self-potential and magnetotellurics. Journal of Geophysical Research: Solid Earth, 114(B1).
 - Albino, F., Amelung, F., & Gregg, P. (2018). The role of pore fluid pressure on the failure of magma reservoirs: insights from Indonesian and Aleutian arc volcanoes. Journal of Geophysical Research: Solid Earth, 123(2), 1328-1349.
- Allemand, P., Delacourt, C., Lajeunesse, E., Devauchelle, O., & Beauducel, F. (2014). Erosive effects of the storm Helena (1963) on Basse Terre Island (Guadeloupe—Lesser Antilles Arc). Geomorphology, 206, 79-86.
- Apuani, T., Corazzato, C., Cancelli, A., & Tibaldi, A. (2005). Stability of a collapsing volcano (Stromboli, Italy):
 Limit equilibrium analysis and numerical modelling. Journal of Volcanology and Geothermal Research,
 144(1-4), 191-210.
- 913 Atkinson, B. K. (1984). Subcritical crack growth in geological materials. Journal of Geophysical Research: Solid 914 Earth, 89(B6), 4077-4114.
- Aubry, T. J., Farquharson, J. I., Rowell, C. R., Watt, S. F., Pinel, V., Beckett, F., ... & Sykes, J. S. (2022). Impact of climate change on volcanic processes: current understanding and future challenges. Bulletin of Volcanology, 84(6), 58.
- 918 Bajou, R., Rosas-Carbajal, M., Tonazzo, A., & Marteau, J. (2023). High-resolution structural imaging of volcanoes using improved muon tracking. Geophysical Journal International, 235(2), 1138-1149.
- Ball, J. L., Stauffer, P. H., Calder, E. S., & Valentine, G. A. (2015). The hydrothermal alteration of cooling lava
 domes. Bulletin of Volcanology, 77, 1-16.
- 922 Ball, J. L., Taron, J., Reid, M. E., Hurwitz, S., Finn, C., & Bedrosian, P. (2018). Combining multiphase 923 groundwater flow and slope stability models to assess stratovolcano flank collapse in the Cascade Range. 924 Journal of Geophysical Research: Solid Earth, 123(4), 2787-2805.
 - Barclay, J., Johnstone, J. E., & Matthews, A. J. (2006). Meteorological monitoring of an active volcano: implications for eruption prediction. Journal of volcanology and geothermal research, 150(4), 339-358.
 - Baud, P., Zhu, W., & Wong, T. F. (2000). Failure mode and weakening effect of water on sandstone. Journal of Geophysical Research: Solid Earth, 105(B7), 16371-16389.
- Baud, P., Reuschlé, T., Ji, Y., Cheung, C. S., & Wong, T. F. (2015). Mechanical compaction and strain
 localization in Bleurswiller sandstone. Journal of Geophysical Research: Solid Earth, 120(9), 6501-6522.
- Baud, P., Rolland, A., Heap, M., Xu, T., Nicolé, M., Ferrand, T., ... & Conil, N. (2016). Impact of stylolites on the mechanical strength of limestone. Tectonophysics, 690, 4-20.
- Borselli, L., Capra, L., Sarocchi, D., & De la Cruz-Reyna, S. (2011). Flank collapse scenarios at Volcán de Colima, Mexico: a relative instability analysis. Journal of Volcanology and Geothermal Research, 208(1-2), 51-65.
- 936 Boudon, G., Komorowski, J. C., Villemant, B., & Semet, M. P. (2008). A new scenario for the last magmatic 937 eruption of La Soufrière of Guadeloupe (Lesser Antilles) in 1530 AD Evidence from stratigraphy 938 radiocarbon dating and magmatic evolution of erupted products. Journal of Volcanology and Geothermal 939 Research, 178(3), 474-490.
- 940 Brantut, N., Heap, M. J., Meredith, P. G., & Baud, P. (2013). Time-dependent cracking and brittle creep in crustal rocks: A review. Journal of Structural Geology, 52, 17-43.
- Brombach, T., Marini, L., & Hunziker, J. C. (2000). Geochemistry of the thermal springs and fumaroles of Basse-Terre Island, Guadeloupe, Lesser Antilles. Bulletin of Volcanology, 61, 477-490.
- 944 Brothelande, E., Finizola, A., Peltier, A., Delcher, E., Komorowski, J. C., Di Gangi, F., ... & Legendre, Y. 945 (2014). Fluid circulation pattern inside La Soufrière volcano (Guadeloupe) inferred from combined

- electrical resistivity tomography, self-potential, soil temperature and diffuse degassing measurements.

 Journal of Volcanology and Geothermal Research, 288, 105-122.
- de Bremond d'Ars, J., & Gibert, D. (2022). Multiscale external rainfall forcing from high-resolution temperature time series of fumaroles at La Soufrière de Guadeloupe volcano. Frontiers in Earth Science, 9, 1364.

950

951 952

966 967

968

975

976

977

978

982

983 984

- del Potro, R., & Hürlimann, M. (2009). The decrease in the shear strength of volcanic materials with argillic hydrothermal alteration, insights from the summit region of Teide stratovolcano, Tenerife. Engineering Geology, 104(1-2), 135-143.
- Cantet, P., Déqué, M., Palany, P., & Maridet, J. L. (2014). The importance of using a high-resolution model to study the climate change on small islands: the Lesser Antilles case. Tellus A: Dynamic Meteorology and Oceanography, 66(1), 24065.
- Capra, L. (2006). Abrupt climatic changes as triggering mechanisms of massive volcanic collapses. Journal of Volcanology and Geothermal Research, 155(3-4), 329-333.
- Carn, S. A., Watts, R. B., Thompson, G., & Norton, G. E. (2004). Anatomy of a lava dome collapse: the 20 March 2000 event at Soufrière Hills Volcano, Montserrat. Journal of Volcanology and Geothermal Research, 131(3-4), 241-264.
- Carr, B. B., Lev, E., Vanderkluysen, L., Moyer, D., Marliyani, G. I., & Clarke, A. B. (2022). The stability and collapse of lava domes: Insight from photogrammetry and slope stability models applied to Sinabung volcano (Indonesia). Frontiers in Earth Science, 10, 813813.
- Caselle, C., Baud, P., Kushnir, A. R. L., Reuschlé, T., & Bonetto, S. M. R. (2022). Influence of water on deformation and failure of gypsum rock. Journal of Structural Geology, 163, 104722.
 - Castagna, A., Ougier-Simonin, A., Benson, P. M., Browning, J., Walker, R. J., Fazio, M., & Vinciguerra, S. (2018). Thermal damage and pore pressure effects of the Brittle-Ductile transition in comiso limestone. Journal of Geophysical Research: Solid Earth, 123(9), 7644-7660.
- Cecchi, E., van Wyk de Vries, B., & Lavest, J. M. (2004). Flank spreading and collapse of weak-cored volcanoes. Bulletin of Volcanology, 67, 72-91.
- Chester, F. M., & Logan, J. M. (1986). Implications for mechanical properties of brittle faults from observations
 of the Punchbowl fault zone, California. Pure and Applied Geophysics, 124, 79-106.
- Coats, R., Kendrick, J. E., Wallace, P. A., Miwa, T., Hornby, A. J., Ashworth, J. D., ... & Lavallée, Y. (2018). Failure criteria for porous dome rocks and lavas: a study of Mt. Unzen, Japan. Solid Earth, 9, 1299-1328.
 - Coussens, M., Wall-Palmer, D., Talling, P. J., Watt, S. F., Cassidy, M., Jutzeler, M., ... & Stinton, A. J. (2016). The relationship between eruptive activity, flank collapse, and sea level at volcanic islands: A long-term (> 1 Ma) record offshore Montserrat, Lesser Antilles. Geochemistry, Geophysics, Geosystems, 17(7), 2591-2611.
- Coutant, O., Bernard, M. L., Beauducel, F., Nicollin, F., Bouin, M. P., & Roussel, S. (2012). Joint inversion of P-wave velocity and density, application to La Soufrière of Guadeloupe hydrothermal system. Geophysical Journal International, 191(2), 723-742.
 - Darmawan, H., Troll, V. R., Walter, T. R., Deegan, F. M., Geiger, H., Heap, M. J., ... & Müller, D. (2022). Hidden mechanical weaknesses within lava domes provided by buried high-porosity hydrothermal alteration zones. Scientific Reports, 12(1), 3202.
- Day, S. J. (1996). Hydrothermal pore fluid pressure and the stability of porous, permeable volcanoes. Geological Society, London, Special Publications, 110(1), 77-93.
- Delcamp, A., Roberti, G., & van Wyk de Vries, B. (2016). Water in volcanoes: evolution, storage and rapid release during landslides. Bulletin of Volcanology, 78, 1-12.
- Delmelle, P., Bernard, A., Kusakabe, M., Fischer, T. P., & Takano, B. (2000). Geochemistry of the magmatic hydrothermal system of Kawah Ijen volcano, East Java, Indonesia. Journal of Volcanology and Geothermal research, 97(1-4), 31-53.
- Delmelle, P., Henley, R. W., Opfergelt, S., & Detienne, M. (2015). Summit acid crater lakes and flank instability in composite volcanoes. Volcanic lakes, 289-305.
- Dessert, C., Lajeunesse, E., Lloret, E., Clergue, C., Crispi, O., Gorge, C., & Quidelleur, X. (2015). Controls on chemical weathering on a mountainous volcanic tropical island: Guadeloupe (French West Indies). Geochimica et Cosmochimica Acta, 171, 216-237.
- Detienne, M., Delmelle, P., Guevara, A., Samaniego, P., Opfergelt, S., & Mothes, P. A. (2017). Contrasting origin of two clay-rich debris flows at Cayambe Volcanic Complex, Ecuador. Bulletin of Volcanology, 79, 1-14.
- Duda, M., & Renner, J. (2013). The weakening effect of water on the brittle failure strength of sandstone. Geophysical Journal International, 192(3), 1091-1108.
- Elsworth, D., Voight, B., Thompson, G., & Young, S. R. (2004). Thermal-hydrologic mechanism for rainfall-triggered collapse of lava domes. Geology, 32(11), 969-972.

- Farquharson, J. I., Wild, B., Kushnir, A. R., Heap, M. J., Baud, P., & Kennedy, B. (2019). Acid-induced dissolution of andesite: evolution of permeability and strength. Journal of Geophysical Research: Solid Earth, 124(1), 257-273.
- Farquharson, J. I., & Amelung, F. (2020). Extreme rainfall triggered the 2018 rift eruption at Kīlauea Volcano.

 Nature, 580(7804), 491-495.
- Farquharson, J. I., & Amelung, F. (2022). Volcanic hazard exacerbated by future global warming-driven increase in heavy rainfall. Royal Society Open Science, 9(7), 220275.
- Finn, C. A., Deszcz-Pan, M., Ball, J. L., Bloss, B. J., & Minsley, B. J. (2018). Three-dimensional geophysical mapping of shallow water saturated altered rocks at Mount Baker, Washington: Implications for slope stability. Journal of Volcanology and Geothermal Research, 357, 261-275.
- Frolova, J., Ladygin, V., Rychagov, S., & Zukhubaya, D. (2014). Effects of hydrothermal alterations on physical and mechanical properties of rocks in the Kuril–Kamchatka island arc. Engineering Geology, 183, 80-95.
- Frolova, J. V., Chernov, M. S., Rychagov, S. N., Ladygin, V. M., Sokolov, V. N., & Kuznetsov, R. A. (2021).

 The influence of hydrothermal argillization on the physical and mechanical properties of tuffaceous rocks: a case study from the Upper Pauzhetsky thermal field, Kamchatka. Bulletin of Engineering Geology and the Environment, 80, 1635-1651.
- Fulignati, P. (2020). Clay minerals in hydrothermal systems. Minerals, 10(10), 919.
- Gibert, D., de Bremond d'Ars, J., Carlus, B., Deroussi, S., Ianigro, J. C., Jessop, D. E., ... & Rosas-Carbajal, M. (2022). Observation of the Dynamics of Hydrothermal Activity in La Soufrière of Guadeloupe Volcano with Joint Muography, Gravimetry, Electrical Resistivity Tomography, Seismic and Temperature Monitoring. Muography: Exploring Earth's Subsurface with Elementary Particles, 55-73.
- Guha Roy, D., Singh, T. N., Kodikara, J., & Talukdar, M. (2017). Correlating the mechanical and physical properties with mode-I fracture toughness of rocks. Rock Mechanics and Rock Engineering, 50, 1941-1027 1946.
- Harnett, C. E., Thomas, M. E., Purvance, M. D., & Neuberg, J. (2018). Using a discrete element approach to model lava dome emplacement and collapse. Journal of Volcanology and Geothermal Research, 359, 68-1030 77.
- Harnett, C. E., Kendrick, J. E., Lamur, A., Thomas, M. E., Stinton, A., Wallace, P. A., ... & Lavallée, Y. (2019).

 Evolution of mechanical properties of lava dome rocks across the 1995–2010 eruption of soufrière hills volcano, Montserrat. Frontiers in Earth Science, 7, 7.
- Harnett, C. E., & Heap, M. J. (2021). Mechanical and topographic factors influencing lava dome growth and collapse. Journal of Volcanology and Geothermal Research, 420, 107398.
- Harnett, C. E., Heap, M. J., Troll, V. R., Deegan, F. M., & Walter, T. R. (2022). Large-scale lava dome fracturing as a result of concealed weakened zones. Geology, 50(12), 1346-1350.
- Hawkins, A. B., & McConnell, B. J. (1992). Sensitivity of sandstone strength and deformability to changes in moisture content. Quarterly Journal of Engineering Geology, 25(2), 115-130.
- Heap, M. J., Kennedy, B. M., Pernin, N., Jacquemard, L., Baud, P., Farquharson, J. I., ... & Dingwell, D. B. (2015). Mechanical behaviour and failure modes in the Whakaari (White Island volcano) hydrothermal system, New Zealand. Journal of Volcanology and Geothermal Research, 295, 26-42.
- Heap, M. J., Farquharson, J. I., Kushnir, A. R., Lavallée, Y., Baud, P., Gilg, H. A., & Reuschlé, T. (2018). The influence of water on the strength of Neapolitan Yellow Tuff, the most widely used building stone in Naples (Italy). Bulletin of Volcanology, 80, 1-15.
- Heap, M. J., Villeneuve, M., Kushnir, A. R., Farquharson, J. I., Baud, P., & Reuschlé, T. (2019). Rock mass strength and elastic modulus of the Buntsandstein: an important lithostratigraphic unit for geothermal exploitation in the Upper Rhine Graben. Geothermics, 77, 236-256.
- Heap, M. J., Villeneuve, M., Albino, F., Farquharson, J. I., Brothelande, E., Amelung, F., ... & Baud, P. (2020a).
 Towards more realistic values of elastic moduli for volcano modelling. Journal of Volcanology and
 Geothermal Research, 390, 106684.
- Heap, M. J., Gravley, D. M., Kennedy, B. M., Gilg, H. A., Bertolett, E., & Barker, S. L. (2020b). Quantifying the
 role of hydrothermal alteration in creating geothermal and epithermal mineral resources: The Ohakuri
 ignimbrite (Taupō Volcanic Zone, New Zealand). Journal of Volcanology and Geothermal Research, 390,
 106703.
- Heap, M. J., Baumann, T. S., Rosas-Carbajal, M., Komorowski, J. C., Gilg, H. A., Villeneuve, M., ... & Reuschlé, T. (2021a). Alteration-Induced Volcano Instability at La Soufrière de Guadeloupe (Eastern Caribbean). Journal of Geophysical Research: Solid Earth, 126(8), e2021JB022514.
- Heap, M. J., Baumann, T., Gilg, H. A., Kolzenburg, S., Ryan, A. G., Villeneuve, M., ... & Clynne, M. A. (2021b). Hydrothermal alteration can result in pore pressurization and volcano instability. Geology, 49(11), 1348-1352.
- Heap, M. J., & Violay, M. E. (2021). The mechanical behaviour and failure modes of volcanic rocks: a review.

 Bulletin of Volcanology, 83(5), 33.

- Heap, M. J., Harnett, C. E., Wadsworth, F. B., Gilg, H. A., Carbillet, L., Rosas-Carbajal, M., ... & Moretti, R. (2022a). The tensile strength of hydrothermally altered volcanic rocks. Journal of Volcanology and Geothermal Research, 428, 107576.
- Heap, M. J., Jessop, D. E., Wadsworth, F. B., Rosas-Carbajal, M., Komorowski, J. C., Gilg, H. A., ... & Moretti, R. (2022b). The thermal properties of hydrothermally altered andesites from La Soufrière de Guadeloupe (Eastern Caribbean). Journal of Volcanology and Geothermal Research, 421, 107444.
- Heap, M. J., Troll, V. R., Harris, C., Gilg, H. A., Moretti, R., Rosas-Carbajal, M., ... & Baud, P. (2022c). Wholerock oxygen isotope ratios as a proxy for the strength and stiffness of hydrothermally altered volcanic rocks. Bulletin of Volcanology, 84(8), 74.
- Heap, M. J., Harnett, C. E., Nazarbayov, T., Heng, Z., Baud, P., Xu, T., ... & Komorowski, J. C. (2023a). The influence of heterogeneity on the strength of volcanic rocks and the stability of lava domes. Bulletin of Volcanology, 85(9), 49.
- Heap, M. J., Wadsworth, F. B., & Jessop, D. E. (2023b). The thermal conductivity of unlithified granular volcanic materials: The influence of hydrothermal alteration and degree of water saturation. Journal of Volcanology and Geothermal Research, 107775.
- Hicks, P. D., Matthews, A. J., & Cooker, M. J. (2010). Triggering of a volcanic dome collapse by rainwater infiltration. Journal of Geophysical Research: Solid Earth, 115(B9).
- Hurwitz, S., Kipp, K. L., Ingebritsen, S. E., & Reid, M. E. (2003). Groundwater flow, heat transport, and water table position within volcanic edifices: Implications for volcanic processes in the Cascade Range. Journal of Geophysical Research: Solid Earth, 108(B12).

1084

1085 1086

1098

1099 1100

- Husain, T., Elsworth, D., Voight, B., Mattioli, G., & Jansma, P. (2014). Influence of extrusion rate and magma rheology on the growth of lava domes: Insights from particle-dynamics modeling. Journal of volcanology and geothermal research, 285, 100-117.
- Husain, T., Elsworth, D., Voight, B., Mattioli, G., & Jansma, P. (2018). Influence of conduit flow mechanics on magma rheology and the growth style of lava domes. Geophysical Journal International, 213(3), 1768-1784.
- Husain, T., Elsworth, D., Voight, B., Mattioli, G., & Jansma, P. (2019). Morphologic variation of an evolving dome controlled by the extrusion of finite yield strength magma. Journal of Volcanology and Geothermal Research, 370, 51-64.
- Inoue, A. (1995). Formation of clay minerals in hydrothermal environments. Origin and Mineralogy of Clays: Clays and the Environment, 268-329.
- Jessop, D. E., Moune, S., Moretti, R., Gibert, D., Komorowski, J. C., Robert, V., ... & Burtin, A. (2021). A multi-decadal view of the heat and mass budget of a volcano in unrest: La Soufrière de Guadeloupe (French West Indies). Bulletin of Volcanology, 83, 1-19.
 - Join, J. L., Folio, J. L., & Robineau, B. (2005). Aquifers and groundwater within active shield volcanoes. Evolution of conceptual models in the Piton de la Fournaise volcano. Journal of Volcanology and Geothermal Research, 147(1-2), 187-201.
- Kanakiya, S., Adam, L., Rowe, M. C., Lindsay, J. M., & Esteban, L. (2021). The role of tuffs in sealing volcanic conduits. Geophysical Research Letters, 48(20), e2021GL095175.
- Kanakiya, S., Adam, L., Rowe, M. C., Esteban, L., Lerner, G. A., & Lindsay, J. M. (2022). Petrophysical and elastic properties of altered lavas from Mt. Taranaki: Implications for dome stability. Journal of Volcanology and Geothermal Research, 432, 107693.
- Kataoka, M., Obara, Y., & Kuruppu, M. (2015). Estimation of fracture toughness of anisotropic rocks by semicircular bend (SCB) tests under water vapor pressure. Rock Mechanics and Rock Engineering, 48, 1353-1367.
- Kendrick, J. E., Schaefer, L. N., Schauroth, J., Bell, A. F., Lamb, O. D., Lamur, A., ... & Kennedy, B. M. (2021).
 Physical and mechanical rock properties of a heterogeneous volcano: the case of Mount Unzen, Japan.
 Solid Earth, 12(3), 633-664.
- Kerle, N., & De Vries, B. V. W. (2001). The 1998 debris avalanche at Casita volcano, Nicaragua—investigation of structural deformation as the cause of slope instability using remote sensing. Journal of Volcanology and Geothermal Research, 105(1-2), 49-63.
- 1115 Kerle, N., van Wyk de Vries, B., & Oppenheimer, C. (2003). New insight into the factors leading to the 1998 flank collapse and lahar disaster at Casita volcano, Nicaragua. Bulletin of volcanology, 65, 331-345.
- 1117 Komorowski, J.-C., Boudon, G., Semet, M., Beauducel, F., Anténor-Habazac, C., Bazin, S., & Hammmouya, G. (2005). Guadeloupe. In J. Lindsay, R. Robertson, J. Shepherd, & S. Ali (Eds.), Volcanic Atlas of the lesser Antilles (pp. 65–102). University of the French West Indies, Seismic Research Unit.
- 1120 Kranz, R. L., Harris, W. J., & Carter, N. L. (1982). Static fatigue of granite at 200 C. Geophysical Research 1121 Letters, 9(1), 1-4.

- Le Friant, A., Boudon, G., Komorowski, J. C., Heinrich, P., & Semet, M. P. (2006). Potential flank-collapse of Soufriere Volcano, Guadeloupe, lesser Antilles? Numerical simulation and hazards. Natural hazards, 39, 381-393.
- Legendre, Y. (2012). Reconstruction fine de l'histoire éruptive et scénarii éruptifs à la Soufrière de Guadeloupe : vers un modèle intégré de fonctionnement du volcan (Doctoral dissertation, Université Paris 7-Denis Diderot; Institut de Physique du Globe de Paris).
- Lesparre, N., Gibert, D., Marteau, J., Komorowski, J. C., Nicollin, F., & Coutant, O. (2012). Density muon radiography of La Soufriere of Guadeloupe volcano: comparison with geological, electrical resistivity and gravity data. Geophysical Journal International, 190(2), 1008-1019.
- Lesparre, N., Grychtol, B., Gibert, D., Komorowski, J. C., & Adler, A. (2014). Cross-section electrical resistance tomography of La Soufrière of Guadeloupe lava dome. Geophysical Journal International, 197(3), 1516-1133
- López, D. L., & Williams, S. N. (1993). Catastrophic volcanic collapse: relation to hydrothermal processes.
 Science, 260(5115), 1794-1796.
- Maruvanchery, V., & Kim, E. (2019). Effects of water on rock fracture properties: Studies of mode I fracture toughness, crack propagation velocity, and consumed energy in calcite-cemented sandstone.

 Geomechanics and Engineering, 17(1), 57-67.
- Mastin, L. G. (1994). Explosive tephra emissions at Mount St. Helens, 1989-1991: The violent escape of magmatic gas following storms? Geological Society of America Bulletin, 106(2), 175-185.
- Masuda, K. (2001). Effects of water on rock strength in a brittle regime. Journal of Structural Geology, 23(11), 1653-1657.
- Matthews, A. J., Barclay, J., Carn, S., Thompson, G., Alexander, J., Herd, R., & Williams, C. (2002). Rainfallinduced volcanic activity on Montserrat. Geophysical Research Letters, 29(13), 22-1.
- Matthews, A. J., & Barclay, J. (2004). A thermodynamical model for rainfall-triggered volcanic dome collapse.

 Geophysical Research Letters, 31(5).
- Matthews, A. J., Barclay, J., & Johnstone, J. E. (2009). The fast response of volcano-seismic activity to intense precipitation: triggering of primary volcanic activity by rainfall at Soufrière Hills Volcano, Montserrat.

 Journal of Volcanology and Geothermal Research, 184(3-4), 405-415.
- McBirney, A. R. (1955). Thoughts on the eruption of the Nicaraguan Volcano Las Pilas. Bulletin Volcanologique, 17(1), 113-117.
- McGuire, W. J. (1996). Volcano instability: a review of contemporary themes. Geological Society, London, Special Publications, 110(1), 1-23.
- McKee, C. O., Wallace, D. A., Almond, R. A., & Talai, B. (1981). Fatal hydro-eruption of Karkar volcano in
 1979: Development of a maar-like crater. In Cooke-Ravian Volume of Volcanological Papers (Vol. 10,
 pp. 63-84). Port Moresby, Papua New Guinea: Geological Survey of Papua New Guinea.
- Mordensky, S. P., Villeneuve, M. C., Kennedy, B. M., Heap, M. J., Gravley, D. M., Farquharson, J. I., & Reuschlé, T. (2018). Physical and mechanical property relationships of a shallow intrusion and volcanic host rock, Pinnacle Ridge, Mt. Ruapehu, New Zealand. Journal of Volcanology and Geothermal Research, 359, 1-20.
- Mordensky, S. P., Heap, M. J., Kennedy, B. M., Gilg, H. A., Villeneuve, M. C., Farquharson, J. I., & Gravley, D.
 M. (2019). Influence of alteration on the mechanical behaviour and failure mode of andesite: implications for shallow seismicity and volcano monitoring. Bulletin of Volcanology, 81, 1-12.
- Mordensky, S. P., Villeneuve, M. C., Kennedy, B. M., & Struthers, J. D. (2022). Hydrothermally induced edifice
 destabilisation: The mechanical behaviour of rock mass surrounding a shallow intrusion in andesitic
 lavas, Pinnacle Ridge, Ruapehu, New Zealand. Engineering Geology, 305, 106696.
- Moretti, R., Komorowski, J. C., Ucciani, G., Moune, S., Jessop, D., de Chabalier, J. B., ... & Chaussidon, M. (2020). The 2018 unrest phase at La Soufrière of Guadeloupe (French West Indies) andesitic volcano: Scrutiny of a failed but prodromal phreatic eruption. Journal of Volcanology and Geothermal Research, 393, 106769.
- Moon, V., & Jayawardane, J. (2004). Geomechanical and geochemical changes during early stages of weathering of Karamu Basalt, New Zealand. Engineering geology, 74(1-2), 57-72.
- Moon, V., Bradshaw, J., & de Lange, W. (2009). Geomorphic development of White Island Volcano based on slope stability modelling. Engineering geology, 104(1-2), 16-30.
- Moune, S., Moretti, R., Burtin, A., Jessop, D. E., Didier, T., Robert, V., ... & Buscetti, M. (2022). Gas monitoring of volcanic-hydrothermal plumes in a tropical environment: the case of La Soufriere de Guadeloupe unrest volcano (Lesser Antilles). Frontiers in Earth Science, 10, 17.
- Nara, Y., Morimoto, K., Hiroyoshi, N., Yoneda, T., Kaneko, K., & Benson, P. M. (2012). Influence of relative humidity on fracture toughness of rock: implications for subcritical crack growth. International Journal of Solids and Structures, 49(18), 2471-2481.

- Nicolas, A., Fortin, J., Regnet, J. B., Dimanov, A., & Guéguen, Y. (2016). Brittle and semi-brittle behaviours of a carbonate rock: influence of water and temperature. Geophysical Journal International, 206(1), 438-456.
- Nicollin, F., Gibert, D., Beauducel, F., Boudon, G., & Komorowski, J. C. (2006). Electrical tomography of La Soufrière of Guadeloupe Volcano: Field experiments, 1D inversion and qualitative interpretation. Earth and Planetary Science Letters, 244(3-4), 709-724.
- Noël, C., Baud, P., & Violay, M. (2021). Effect of water on sandstone's fracture toughness and frictional parameters: Brittle strength constraints. International Journal of Rock Mechanics and Mining Sciences, 147, 104916.
- Norini, G., Bustos, E., Arnosio, M., Baez, W., Zuluaga, M. C., & Roverato, M. (2020). Unusual volcanic instability and sector collapse configuration at Chimpa volcano, central Andes. Journal of Volcanology and Geothermal Research, 393, 106807.
- Opfergelt, S., Delmelle, P., Boivin, P., & Delvaux, B. (2006). The 1998 debris avalanche at Casita volcano, Nicaragua: Investigation of the role of hydrothermal smectite in promoting slope instability. Geophysical Research Letters, 33(15).
- Peruzzetto, M., Komorowski, J. C., Le Friant, A., Rosas-Carbajal, M., Mangeney, A., & Legendre, Y. (2019).

 Modeling of partial dome collapse of La Soufrière of Guadeloupe volcano: implications for hazard assessment and monitoring. Scientific Reports, 9(1), 13105.
- Pola, A., Crosta, G. B., Fusi, N., & Castellanza, R. (2014). General characterization of the mechanical behaviour of different volcanic rocks with respect to alteration. Engineering Geology, 169, 1-13.
- Potyondy, D. O., & Cundall, P. A. (2004). A bonded-particle model for rock. International Journal of Rock Mechanics and Mining Sciences, 41(8), 1329-1364.
- Rad, S. D., Allègre, C. J., & Louvat, P. (2007). Hidden erosion on volcanic islands. Earth and Planetary Science Letters, 262(1-2), 109-124.
- Reid, M. E., Sisson, T. W., & Brien, D. L. (2001). Volcano collapse promoted by hydrothermal alteration and edifice shape, Mount Rainier, Washington. Geology, 29(9), 779-782.
- Reid, M. E. (2004). Massive collapse of volcano edifices triggered by hydrothermal pressurization. Geology, 32(5), 373-376.
- Reid, M. E., Keith, T. E., Kayen, R. E., Iverson, N. R., Iverson, R. M., & Brien, D. L. (2010). Volcano collapse promoted by progressive strength reduction: new data from Mount St. Helens. Bulletin of volcanology, 72, 761-766.
- Risnes, R., Madland, M. V., Hole, M., & Kwabiah, N. K. (2005). Water weakening of chalk—Mechanical effects of water–glycol mixtures. Journal of Petroleum Science and Engineering, 48(1-2), 21-36.
- Rodell, M., Velicogna, I., & Famiglietti, J. S. (2009). Satellite-based estimates of groundwater depletion in India.
 Nature, 460(7258), 999-1002.
- Rodríguez, A., & van Bergen, M. J. (2017). Superficial alteration mineralogy in active volcanic systems: An example of Poás volcano, Costa Rica. Journal of Volcanology and Geothermal Research, 346, 54-80.
- Romero, J. E., Polacci, M., Watt, S., Kitamura, S., Tormey, D., Sielfeld, G., ... & Polanco, E. (2021). Volcanic lateral collapse processes in mafic arc edifices: a review of their driving processes, types and consequences. Frontiers in Earth Science, 9, 639825.
- Rosas-Carbajal, M., Komorowski, J. C., Nicollin, F., & Gibert, D. (2016). Volcano electrical tomography unveils edifice collapse hazard linked to hydrothermal system structure and dynamics. Scientific reports, 6(1), 29899.
- Rosas-Carbajal, M., Jourde, K., Marteau, J., Deroussi, S., Komorowski, J. C., & Gibert, D. (2017). Threedimensional density structure of La Soufrière de Guadeloupe lava dome from simultaneous muon radiographies and gravity data. Geophysical Research Letters, 44(13), 6743-6751.
- Rouwet, D., Tassi, F., Mora-Amador, R., Sandri, L., & Chiarini, V. (2014). Past, present and future of volcanic lake monitoring. Journal of volcanology and geothermal research, 272, 78-97.
- Rutter, E. H., & Mainprice, D. H. (1978). The effect of water on stress relaxation of faulted and unfaulted sandstone. Rock Friction and Earthquake Prediction, 634-654.
- Sahoo, S., Tiwari, D. K., Panda, D., & Kundu, B. (2022). Eruption cycles of Mount Etna triggered by seasonal climatic rainfall. Journal of Geodynamics, 149, 101896.
- Salaün, A., Villemant, B., Gérard, M., Komorowski, J. C., & Michel, A. (2011). Hydrothermal alteration in andesitic volcanoes: trace element redistribution in active and ancient hydrothermal systems of Guadeloupe (Lesser Antilles). Journal of Geochemical Exploration, 111(3), 59-83.
- Sammis, C. G., & Ashby, M. F. (1986). The failure of brittle porous solids under compressive stress states. Acta metallurgica, 34(3), 511-526.
- Saucedo, R., Macías, J. L., Sarocchi, D., Bursik, M., & Rupp, B. (2008). The rain-triggered Atenquique volcaniclastic debris flow of October 16, 1955 at Nevado de Colima Volcano, Mexico. Journal of Volcanology and Geothermal Research, 173(1-2), 69-83.

- Schaefer, L. N., Oommen, T., Corazzato, C., Tibaldi, A., Escobar-Wolf, R., & Rose, W. I. (2013). An integrated field-numerical approach to assess slope stability hazards at volcanoes: the example of Pacaya, Guatemala. Bulletin of Volcanology, 75, 1-18.
- Schaefer, L. N., Kereszturi, G., Kennedy, B. M., & Villeneuve, M. (2023). Characterizing lithological, weathering, and hydrothermal alteration influences on volcanic rock properties via spectroscopy and laboratory testing: a case study of Mount Ruapehu volcano, New Zealand. Bulletin of Volcanology, 85(8), 43.
- Scher, S., Williams-Jones, A. E., & Williams-Jones, G. (2013). Fumarolic activity, acid-sulfate alteration, and high sulfidation epithermal precious metal mineralization in the crater of Kawah Ijen Volcano, Java, Indonesia. Economic Geology, 108(5), 1099-1118.
- Schmitt, L., Forsans, T., & Santarelli, F. J. (1994). Shale testing and capillary phenomena. International Journal of Rock Mechanics and Mining Sciences & Geomechanics Abstracts, 31, No. 5, 411-427.
- Sens-Schönfelder, C., & Wegler, U. (2006). Passive image interferometry and seasonal variations of seismic velocities at Merapi Volcano, Indonesia. Geophysical Research Letters, 33(21).
- Siebert, L., Glicken, H., & Ui, T. (1987). Volcanic hazards from Bezymianny-and Bandai-type eruptions.

 Bulletin of Volcanology, 49, 435-459.
- Simmons, J., Elsworth, D., & Voight, B. (2004). Instability of exogenous lava lobes during intense rainfall.

 Bulletin of volcanology, 66, 725-734.
- Singh, T. N., Singh, S. K., Mishra, A., Singh, P. K., & Singh, V. K. (1999). Effect of acidic water on physicomechanical behaviour of rock. Indian Journal of Engineering and Materials Sciences, 6, 66-72.
- Tamburello, G., Moune, S., Allard, P., Venugopal, S., Robert, V., Rosas-Carbajal, M., ... & Moretti, R. (2019).

 Spatio-temporal relationships between fumarolic activity, hydrothermal fluid circulation and geophysical signals at an arc volcano in degassing unrest: La Soufrière of Guadeloupe (French West Indies).

 Geosciences, 9(11), 480.
- Tang, S. B., Yu, C. Y., Heap, M. J., Chen, P. Z., & Ren, Y. G. (2018). The influence of water saturation on the short-and long-term mechanical behavior of red sandstone. Rock Mechanics and Rock Engineering, 51, 2669-2687.
- Tanguy, J-C. (1994). The 1902-1905 eruptions of Montagne Pelée, Martinique: anatomy and retrospection.

 Journal of Volcanology and Geothermal Research, 60: 87-107.
- Taron, J., Elsworth, D., Thompson, G., & Voight, B. (2007). Mechanisms for rainfall-concurrent lava dome collapses at Soufrière Hills Volcano, 2000–2002. Journal of volcanology and geothermal research, 160(1-271) 2), 195-209.
- Tost, M., & Cronin, S. J. (2016). Climate influence on volcano edifice stability and fluvial landscape evolution surrounding Mount Ruapehu, New Zealand. Geomorphology, 262, 77-90.
- Urlaub, M., Petersen, F., Gross, F., Bonforte, A., Puglisi, G., Guglielmino, F., ... & Kopp, H. (2018).
 Gravitational collapse of Mount Etna's southeastern flank. Science Advances, 4(10), eaat9700.
- van Hinsberg, V., Berlo, K., van Bergen, M., & Williams-Jones, A. (2010). Extreme alteration by hyperacidic brines at Kawah Ijen volcano, East Java, Indonesia: I. Textural and mineralogical imprint. Journal of Volcanology and geothermal Research, 198(1-2), 253-263.
- van Wyk de Vries, B., & Francis, P. W. (1997). Catastrophic collapse at stratovolcanoes induced by gradual volcano spreading. Nature, 387(6631), 387-390.
- van Wyk de Vries, B., Kerle, N., & Petley, D. (2000). Sector collapse forming at Casita volcano, Nicaragua. Geology, 28(2), 167-170.
- Vazquez, R., Macias, J. L., Alcala-Reygosa, J., Arce, J. L., Jimenez-Haro, A., Fernandez, S., ... & Sanchez Nunez, J. M. (2022). Numerical modeling and hazard implications of landslides at the Ardillas Volcanic
 Dome (Tacana Volcanic Complex, Mexico-Guatemala). Natural Hazards, 113(2), 1305-1333.
- Villemant, B., Hammouya, G., Michel, A., Semet, M. P., Komorowski, J. C., Boudon, G., & Cheminée, J. L. (2005). The memory of volcanic waters: shallow magma degassing revealed by halogen monitoring in thermal springs of La Soufrière volcano (Guadeloupe, Lesser Antilles). Earth and Planetary Science Letters, 237(3-4), 710-728.
- Villemant B., Komorowski, J.-C., Dessert C., Michel A., Crispi O., Hammouya G., Beauducel F., De Chabalier,
 (2014). Evidence for a new shallow magma intrusion at La Soufrière of Guadeloupe (Lesser Antilles).
 Insights from long-term geochemical monitoring of halogen-rich hydrothermal fluids. Journal of
 Volcanology and Geothermal Research, 285, 247-277.
- Violette, S., De Marsily, G., Carbonnel, J. P., Goblet, P., Ledoux, E., Tijani, S. M., & Vouille, G. (2001). Can rainfall trigger volcanic eruptions? A mechanical stress model of an active volcano: Piton de la Fournaise', Reunion Island. Terra Nova, 13(1), 18-24.
- Voight, B., Glicken, H., Janda, R. J. & Douglass, P. M. (1981). Catastrophic rockslide avalanche of May 18. In:
 Lipman, P. W. & Mullineaux, D. R. (eds) The 1980 Eruptions of Mount St Helens, Washington, US
 Geological Survey, Professional Papers, 1250, 347-378.

- Voight, B., Komorowski J.-C., Norton, G.E., Belousov, A.B., Belousova, M., Boudon, G., Francis, P.W., Franz,
 W., Heinrich, P., Sparks, R.S.J. & Young, S.R. (2002) The 1997 Boxing Day Sector Collapse and Debris
 Avalanche, Soufriere Hills Volcano, Montserrat, W.I. In: T.H. Druitt, B.P. Kokelaar (Eds), The eruption
 of Soufrière Hills Volcano, Montserrat, from 1995 to 1999, Geological Society, London Memoirs, 21,
 363-407.
- Wallace, C. S., Schaefer, L. N., & Villeneuve, M. C. (2022). Material properties and triggering mechanisms of an andesitic lava dome collapse at Shiveluch Volcano, Kamchatka, Russia, revealed using the finite element method. Rock Mechanics and Rock Engineering, 55(5), 2711-2728.
- Walter, T. R., Zorn, E. U., Harnett, C. E., Shevchenko, A. V., Belousov, A., Belousova, M., & Vassileva, M. S.
 (2022). Influence of conduit and topography complexity on spine extrusion at Shiveluch volcano,
 Kamchatka. Communications Earth & Environment, 3(1), 169.
- Wang, J. J., Zhu, J. G., Chiu, C. F., & Zhang, H. (2007). Experimental study on fracture toughness and tensile strength of a clay. Engineering Geology, 94(1-2), 65-75.
- Wasantha, P. L., & Ranjith, P. G. (2014). Water-weakening behavior of Hawkesbury sandstone in brittle regime. Engineering Geology, 178, 91-101.
- Watters, R. J., Zimbelman, D. R., Bowman, S. D., & Crowley, J. K. (2000). Rock mass strength assessment and significance to edifice stability, Mount Rainier and Mount Hood, Cascade Range volcanoes. Pure and Applied Geophysics, 157, 957-976.
- Wyering, L. D., Villeneuve, M. C., Wallis, I. C., Siratovich, P. A., Kennedy, B. M., Gravley, D. M., & Cant, J.
 L. (2014). Mechanical and physical properties of hydrothermally altered rocks, Taupo Volcanic Zone,
 New Zealand. Journal of Volcanology and Geothermal Research, 288, 76-93.
- Yamasato, H., Kitagawa, S., Komiya, M. (1998). Effect of rainfall on dacitic lava dome collapse at Unzen volcano, Japan. Papers in Meteorology and Geophysics, 48(3), 73-78.
- Yilmaz, T. I., Wadsworth, F. B., Gilg, H. A., Hess, K. U., Kendrick, J. E., Wallace, P. A., ... & Dingwell, D. B. (2021). Rapid alteration of fractured volcanic conduits beneath Mt Unzen. Bulletin of Volcanology, 83, 1-14.
- Young, S., Voight, B., Barclay, J., Herd, R.A., Komorowski, J-C., Miller, A.D., Sparks, R.S.J., Stewart, R.C. (2002). Hazard implications of small-scale edifice instability and sector collapse: a case history from Soufriere Hills volcano, Montserrat. In: T.H. Druitt, B.P. Kokelaar (eds), The eruption of Soufrière Hills Volcano, Montserrat, from 1995 to 1999, Geological Society, London, Memoirs, 21, 349-361
- Zimbelman, D. R. (1996). Hydrothermal alteration and its influence on volcanic hazards--Mount Rainier,
 Washington, a case history. University of Colorado at Boulder.
- Zimbelman, D. R., Rye, R. O., & Breit, G. N. (2005). Origin of secondary sulfate minerals on active andesitic
 stratovolcanoes. Chemical Geology, 215(1-4), 37-60.
- Zhu, W., Baud, P., & Wong, T. F. (2010). Micromechanics of cataclastic pore collapse in limestone. Journal of
 Geophysical Research: Solid Earth, 115(B4).
- Zhu, W., Baud, P., Vinciguerra, S., & Wong, T. F. (2011). Micromechanics of brittle faulting and cataclastic
 flow in Alban Hills tuff. Journal of Geophysical Research: Solid Earth, 116(B6).
- Zhu, W., Baud, P., Vinciguerra, S., & Wong, T. F. (2016). Micromechanics of brittle faulting and cataclastic
 flow in Mount Etna basalt. Journal of Geophysical Research: Solid Earth, 121(6), 4268-4289.