

Energetic Valorization of the Innovative Building Envelope

Eléa Oudot, Kawtar Gholmane, Damien Ali Hamada Fakra, Riad Benelmir

HAL Id: hal-04483119 https://hal.science/hal-04483119

Preprint submitted on 29 Feb 2024

HAL is a multi-disciplinary open access archive for the deposit and dissemination of scientific research documents, whether they are published or not. The documents may come from teaching and research institutions in France or abroad, or from public or private research centers. L'archive ouverte pluridisciplinaire **HAL**, est destinée au dépôt et à la diffusion de documents scientifiques de niveau recherche, publiés ou non, émanant des établissements d'enseignement et de recherche français ou étrangers, des laboratoires publics ou privés.

▶ To cite this version:

Eléa Oudot, Kawtar Gholmane, Damien Ali Hamada Fakra, Riad Benelmir. Energetic Valorization of the Innovative Building Envelope: The world population increased from 1 billion in 1800 to around 8 billion today. The Population Division of the United Nations predicts a global population of approximately 10.4 billion people by the end of the century. That represents over 2 billion more people. Moreover, the global community is currently experiencing a precarious state due to the enduring repercussions of the COVID-19 pandemic across all sectors, including energy. Given the rising global population and the limited availability of primary energy resources, we must reach a balance between the demands of a growing human population and the planet's carrying capacity. The dreadful conflict in Ukraine has precipitated an enormous energy crisis. This crisis served as a warning to the world population of how much they depend on this resource to survive. In France, building sectors (i.e., residential and tertiary) alone consume 45% of the final energy disposable. It is the first energy consumer of the country and one of the most polluting (i.e.; about 34% of CO2 emitted by France). Consequently, we must consider alternative energy resource forms (i.e.; substitution energy forms). Harvesting energy from the building envelope may be a viable technique for partially satisfying the electricity demands of building users. In this context, scientific research offers considerable potential for developing more innovative and efficient systems. This article aims to review the state of the art of advances on the subject to orient and further optimize energy production systems, particularly electricity. This work will address several points of view: Discusses the overall backdrop of the present study and introduces the subject; details the research strategy and procedures used to produce this paper; develops state of the art on the potential for generating or recovering power from the building envelope; presents the SWOT analysis of the earlier-described systems. And finally, it concludes by offering findings and viewpoints. 2024. hal-04483119



Review

Not peer-reviewed version

Energetic Valorization of the Innovative Building Envelope: An Overviews of the Electric Production System Optimization

Eléa OUDOT, Kawtar GHOLMANE, Damien Ali Hamada FAKRA^{*}, Riad BENELMIR

Posted Date: 5 January 2024

doi: 10.20944/preprints202401.0468.v1

Keywords: systems; power; building enveloppe; innovation; assembly; technology



Preprints.org is a free multidiscipline platform providing preprint service that is dedicated to making early versions of research outputs permanently available and citable. Preprints posted at Preprints.org appear in Web of Science, Crossref, Google Scholar, Scilit, Europe PMC.

Copyright: This is an open access article distributed under the Creative Commons Attribution License which permits unrestricted use, distribution, and reproduction in any medium, provided the original work is properly cited. Disclaimer/Publisher's Note: The statements, opinions, and data contained in all publications are solely those of the individual author(s) and contributor(s) and not of MDPI and/or the editor(s). MDPI and/or the editor(s) disclaim responsibility for any injury to people or property resulting from any ideas, methods, instructions, or products referred to in the content.

Review

Energetic Valorization of the Innovative Building Envelope : An Overviews of the Electric Production System Optimization

Eléa OUDOT ^{1,‡}, Kawtar GHOLMANE ¹, Damien Ali Hamada FAKRA ^{1,*,†,‡}, and Riad BENELMIR ^{1,†}

- ¹ University of Lorraine, Sciences and Technologies Faculty of Nancy, Campus Aiguillettes BP 70239 / 54506 Vandoeuvre-Les-Nancy (FRANCE)
- * Correspondence: damien.fakra@univ-lorraine.fr; Tel.: +33-7-8111-3532 (D.F.)
- + Current address: Laboratory for Studies and Research on Wood Materials (LERMAB), University of Lorraine
- ‡ These authors contributed equally to this work.

Abstract: The world population increased from 1 billion in 1800 to around 8 billion today. The Population Division of the United Nations predicts a global population of approximately 10.4 billion people by the end of the century. That represents over 2 billion more people. Moreover, the global community is currently experiencing a precarious state due to the enduring repercussions of the COVID-19 pandemic across all sectors, including energy. Given the rising global population and the limited availability of primary energy resources, we must reach a balance between the demands of a growing human population and the planet's carrying capacity. The dreadful conflict in Ukraine has precipitated an enormous energy crisis. This crisis served as a warning to the world population of how much they depend on this resource to survive. In France, building sectors (i.e., residential and tertiary) alone consume 45% of the final energy disposable. It is the first energy consumer of the country and one of the most polluting (i.e.; about 34% of CO₂ emitted by France). Consequently, we must consider alternative energy resource forms (i.e.; substitution energy forms). Harvesting energy from the building envelope may be a viable technique for partially satisfying the electricity demands of building users. In this context, scientific research offers considerable potential for developing more innovative and efficient systems. This article aims to review the state of the art of advances on the subject to orient and further optimize energy production systems, particularly electricity. This work will address several points of view: Discusses the overall backdrop of the present study and introduces the subject ; details the research strategy and procedures used to produce this paper ; develops state of the art on the potential for generating or recovering power from the building envelope ; presents the SWOT analysis of the earlier-described systems. And finally, it concludes by offering findings and viewpoints.

Keywords: systems; power; building envelope; innovation; assembly

1. Introduction

(cc) (i)

In the face of a rapidly expanding global population and the finite nature of primary energy resources, it is imperative to reconcile the burgeoning human demands with the Earth's energy production capacity. Principal concerns arise from the inadequacy of energy supplies to meet the escalating global demand and the accompanying environmental ramifications associated with fossil fuel utilization. The data from the Agence de la Transition Écologique (ADEME) and the Ministère de la Transition Écologique in FRANCE reveal that the building sector, encompassing residential and tertiary structures, singularly accounts for 45% of final energy consumption in France [1] [2]. Furthermore, the United Nations Environment Programme (UNEP) reports that this sector contributes 38% of carbon dioxide (CO₂) emissions, positioning it as the primary energy consumer and one of the most environmentally harmful sectors in the country. In light of contemporary environmental expectations and objectives for sustainable development, concrete measures are imperative to curtail

energy consumption within the building sector. These measures necessitate a dual approach to reducing energy consumption and incorporating more renewable and sustainable energy sources. Given its prominent position among the most polluting and energy-intensive sectors, the building sector represents a focal point for potential improvements. Addressing the need for enhanced energy efficiency in buildings and the obligation to meet the energy demands of a burgeoning global populace underscores the relevance of bolstering our infrastructures and innovations. Central to this endeavour is integrating energy production systems, particularly those generating electricity, into the building envelope. Within this context, scientific research emerges as a formidable avenue for developing innovative and efficient systems. This article comprehensively reviews state-of-the-art advancements in this domain to guide funders and designers in optimizing electrical production systems integrated into the building envelope. An exhaustive search and selection process was undertaken to conduct this review, encompassing all scientific articles about the study of direct electricity generation systems within buildings and any form of energy potentially convertible into electricity. The inquiry spanned prominent publication platforms, including Elsevier, ResearchGate, Google Scholar, MDPI, and Taylor & Francis. Additionally, a scrutiny of patents filed for relevant technologies was conducted through Google Patents.

2. State of art

The literature search was conducted with only focus on the three components forming a building envelope: glazing, walls, and roofing. The ground component will not be considered in the bibliography due to the absence of any electricity-generating system utilizing it. The technologies, according to consideration, can generate electricity through either direct or indirect means (e.g., with the conversion of thermal energy to electrical energy). As a result, we exclude technologies that generate energy other than electricity from the bibliography.

2.1. Roofs technologies

2.1.1. Photovoltaic and thermal panels integrated in the roof

Solar thermal systems (STSs) have significantly improved efficiency compared to their earlier versions. The driving force behind the advancement of STSs lies in the expanding research on alternative energy sources, recognized as an integral component of low-carbon energy systems essential for generating affordable and reliable electricity [3]. This section delves into the latest developments in STS applications, mainly focusing on PV/T or "photovoltaic/thermal" systems—currently the most widely employed green energy technology for power production. This hybrid system seamlessly integrates the output of both thermal and electrical energy. The PV/T system capitalizes on the photovoltaic (PV) effect, which generates electric energy through solar irradiation [4]. It finds applications in BIPV (building-integrated photovoltaic), replacing traditional construction materials [4,5]. PVs can be incorporated as BIPV or building-attached photovoltaic (BAPV) systems. Although BAPV systems yield more electricity, BIPV systems excel in overall building performance due to better control over solar gain. The standard definition for available roof space in BIPV deployment is 40% of the ground-level size. Most solar cells are suitable for BIPV roof applications [6]. Beyond photovoltaic (PV) energy, which directly converts solar radiation into electrical energy, thermal energy can also be harnessed for electricity generation. One promising method involves using thermoelectric generators (TEG) [7]. Utilizing the Seebeck effect, thermoelectric generators (TEGs) demonstrate their capability to convert thermal energy directly into electrical energy. Consequently, combining PV and TE to enhance electricity production becomes a viable option [8]. This hybrid system incorporates thermoelectric generators attached to a solar panel. Notably, the photovoltaic panels absorb heat and store thermal energy during operation. Applying this technique to the opposite face of the thermoelectric generators on solar panels efficiently recovers the underutilized thermal energy in conventional panels [7]. It

constitutes a hybrid photovoltaic and thermoelectric (PV-TE) module that concurrently leverages the photovoltaic and Seebeck effects.

2.1.2. Photobioreactors roofs

In the pursuit of advancing renewable and sustainable energy sources, the cultivation of algae presents intriguing possibilities. Due to their rapid growth compared to most other plants, algae can yield substantial biomass. Two primary facilities for algae cultivation exist: open ponds and photobioreactors. Open ponds, which do not apply to buildings, are excluded from this study. Photobioreactors, though more costly, boast superior yields and consist of transparent closed tanks filled with water. Microalgae within these reactors can thrive in various water sources, including seawater, wastewater, and harsh water. The cultivation process involves harnessing daylight, carbon dioxide, and organic carbon simultaneously for energy production [9]. A pump circulates water by introducing CO₂-enriched air bubbles into the system. While laboratory studies typically enrich the air with CO_2 using gas canisters, real-world applications aim to capture CO_2 from the surrounding air or recover on-site combustion gases, as demonstrated by the BIQ building and its cogenerator [10]. Regular stirring is essential for proper distribution [11]. An automated anaerobic digestion (AD) unit meets nutrient requirements [12]. The resulting microalgae biomass can be valorized as biomass and/or oil. Microalgae strains also hold potential as a source of H_2 energy, as they can split water into H_2 and O_2 using solar energy [13]. In the AD unit, algae biomass is converted into biogas, such as methane, which powers a biogas generator for electricity and heat production [11]. This biomass can alternatively be transformed into pellets, generating power through combustion [9], or processed to extract lipids for biofuel production, subsequently used in a biofuel generator for electricity [9] [14]. Building rooftops can be effectively utilized by integrating these photobioreactors. The choice between tubular and flat panel PBRs (see Figure 1) within both horizontally and vertically oriented buildings presents options. Vertical tubular PBRs, due to their geometry, don't require a specific orientation for optimal solar exposure, while flat panels slightly outperform vertical tubular PBRs [11]. Innovative designs like I. Berzin's triangular airlift PBR blend bubble column principles with built-in static mixers [15]. Despite the technical viability of such systems, the economic aspect raises concerns. A. Bender's findings suggest that producing electricity from algae biomass on a building's roof may not be economically feasible [11]. While the energy production potential from microalgae remains promising, efficiency improvements are essential, given the myriad factors influencing performance [16]. S. Wilkinson and colleagues delve into the various challenges associated with algae building technology, offering perspectives for enhancement [17] [18].




Figure 1. Tubular PBR (to the left) and Flat panel PBR (to the right) Source : Schott, 2015 [19]

2.1.3. Building-integrated wind turbines

The development of photovoltaic and wind fields has become evident in recent years. While the feasibility of integrating photovoltaic (PV) panels into building envelopes is well-established, the same cannot be said for wind turbines. Public acceptance of wind turbines is hindered, primarily due to concerns about visual and auditory disturbances they may cause. Unlike rural areas where wind energy systems are commonplace, harnessing wind as an energy source in urban settings is challenging. Studies have revealed that urban wind flows are predominantly characterized by low speeds, particularly in city centers [20]. Nevertheless, specific urban locations, such as rooftops of large buildings less susceptible to turbulence, exhibit significant potential for wind energy production [21]. Integrating wind turbines with the aerodynamic designs typical of rural areas is often impractical or impossible. Two main types of wind turbines exist classic horizontal axis wind turbines (HAWTs) and vertical axis wind turbines (VAWTs). A study by M. Casini delves into various VAWTs, exploring their advantages, disadvantages, and potential applications in urban building contexts [22]. In the context of building integration, wind turbines can be strategically placed on rooftops, between buildings, within through-building openings, or incorporated into the building skin (see Figure 2) [23]. Rooftop installations are standard, capitalizing on unused space where wind speeds are often optimal at higher elevations. Installing turbines between two buildings requires careful planning during the design phase, ensuring structure compatibility. Integration within building openings and envelopes represents relatively unexplored territory. Noteworthy advancements in building-integrated wind turbines have emerged. 2015, Park et al. proposed a wind wall turbine system integrated into facades, incorporating guide panels and small rotors for electricity generation. Computational fluid dynamics (CFD) analyses were conducted to optimize rotor shapes, and the system demonstrated the capability to meet 6.3% of a residential structure's electricity demands [24]. Subsequently, in 2017, Hassanli et al. introduced a double skin facade (DSF) wind turbine system, proving its feasibility through CFD simulations [23]. Although research in this area is limited, recent studies present promising prospects for advancing building-integrated wind turbine technology.

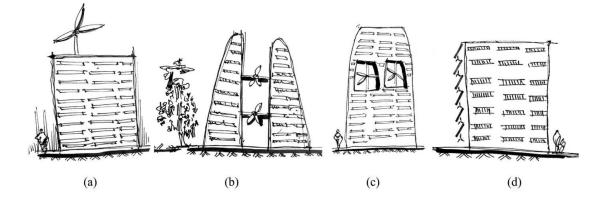


Figure 2. Different wind turbine systems : (a) on the roof, (b)between two buildings, (c) inside through-building openings, (d) into building's skin Source : Hassanli and al. 2017 [23]

2.1.4. Hybrid solar-wind systems

This section proposes a distinctive hybrid system that synergizes thermoelectric materials, wind turbines, and solar collectors. Initially, solar heat is absorbed by the collector's absorber plate above the thermoelectric generators. The temperature difference between the hot absorber plate and a stream of fresh air is harnessed to produce energy. The thermoelectric generators heat the fresh air, causing it to ascend due to buoyancy force and the chimney effect, passing through the vertical chimney and slanted collector. Upon reaching the turbine blades, the rising air induces rotation, generating electricity generation [25]. This system encompasses a solar air collector, solar chimney, thermoelectric generators, and a Savonius wind turbine. Its integration occurs in a near-zero energy building in St. Petersburg, Russia [26]. Another employed hybrid system involves a combination of a wind turbine, PV solar panels, a tank, a compressor, a PEMEC (Proton Exchange Membrane Electrolyzer Cell) for hydrogen produced hydrogen into power during production deficiencies [27]. In the PEMEC, the consumption of power facilitates the conversion of water into hydrogen and oxygen. The hydrogen and oxygen generated undergo a reaction, producing water and electricity. Yet another hybrid system utilizes both photovoltaic (PV) and wind technologies. This system automatically switches between

photovoltaic and wind production modes based on weather conditions. It functions as a 2-in-1 wind system, featuring a device with two flexible photovoltaic panels managed by a bending mechanism. This mechanism enables the device to have two profiles [28]. In its flat and extended rectangular shape, the device maximizes sunlight absorption during the sun's dominance, producing clean electricity in PV mode. Conversely, in a half-cylindrical shape (concave and convex), it emulates the Savonius wind turbine blades' structure during wind dominance, continuing electricity production in wind mode. The device operates autonomously through an embedded electronic and artificial intelligence system. When the wind is favourable, the electro-mechanical system flexes the PV panels to transition to a semi-cylindrical mode. The PV panels extend to a flat shape in the presence of sunlight. This invention pertains to a renewable energy bi-converter system that enhances electricity generation.

2.2. Facades technologies

2.2.1. Solar paint wall

Hydrogen presents a compelling solution to the current energy crisis and environmental challenges due to its high energy density and eco-friendly nature as a carbon-free energy source [29]. One promising method for hydrogen production is photocatalytic hydrogen evolution (PHE), a process that utilizes solar energy to split water molecules [30–32]. In this light-assisted catalysis, a newly developed solar paint exhibits the capability to split and absorb water vapor, producing hydrogen [31]. The innovative substance within the paint, synthetic molybdenum-sulfide, functions akin to silica gel but with added benefits. Unlike traditional silica gel, this novel substance acts as a semiconductor, catalyzing the separation of water molecules into hydrogen and oxygen. The subsequent step involves converting hydrogen into electricity using hydrogen fuel cells, which generate electrical energy through the combination of hydrogen and oxygen atoms [30]. The emerging class of inorganic coordination polymers, sulfur-rich molybdenum sulfides $MoS_x(x=3^2/3)$, holds significant promise for catalytic applications [30], particularly in hydrogen production. Researchers have explored the material's potential as an electrocatalyst, leveraging its quick moisture uptake and high conductivity. A catalytic ink was developed for electrolyte-free hydrogen production, avoiding the need for external power sources or complex fluid-handling machinery. To enhance water splitting efficiency, MoS_x's was combined with $TiO_2(P25)$ due to the former's small band gap [30]. Additionally, well-defined photocatalysts, including Al-doped SrTiO₃(SrTiO₃:Al) loaded with a RhCrO_x and CoO_yco-catalyst, were employed in a batch phase reactor using actual air samples or water vapor dosed into N₂gas [31]. Zinc indium sulfide $(ZnIn_2S_4)$ has garnered attention in PHE applications [32] owing to its outstanding semiconductor features, such as non-toxicity, a reasonable band gap, and high stability. Through electrochemical processes, fuel cells facilitate the conversion of hydrogen and oxygen's chemical energy into direct current electrical energy.

2.2.2. Photobioreactors facade panels

Previously, we discussed the utilization of photobioreactors (PBRs) employing microalgae for electricity production. This technology can be seamlessly integrated into building facades and even windows, as outlined in [18]. The technology resembles rooftop PBRs and can manifest in various forms, as indicated in [33]. Numerous studies have highlighted the additional benefits of incorporating PBRs into facades, serving purposes such as glazing panels [16], thermal insulation, sun-shading [10], and significantly contributing to air purification by converting CO_2 into O_2 The vertical flat panels serve as a double skin facade and facilitate natural ventilation, as noted in [33]. Despite theoretical models and simulations, the practical application of this technology is challenging due to inherent problems described in [34] and [10]. However, there is a noteworthy real-scale application—the BIQ (Bio-Intelligent Quotient) Building, constructed in 2013, stands as the first microalgae-powered building (see Figure 3) [17] [33]. By installing vertical flat panels on two facades, the BIQ Building partially meets its energy needs [18]. Additionally, research by G. M. Elrayies et al. indicates that the

Process Zero project covers 9% of the GSA office building's requirements by installing tubular PBR front panels [10]. Furthermore, integrating PBRs on both roofs and facades presents an opportunity to enhance energy production [10]. Hybrid PBRs, combining the strengths of different types, offer another avenue for maximizing benefits, as discussed in [13].




Figure 3. The BIQ Building by Arup (Colt International, Arup Deutschland, SSC GmbH) Source : Elrayies and al. (2018) [10]

2.2.3. Microbial biophotovoltaic wall technology

Microalgae have demonstrated significant potential in biotechnologies, yet they are not the sole contributors to electricity generation. Cyanobacteria, a type of bacteria, have proven to possess the ability to generate power. A specific type of microbial fuel cell, a Biophotovoltaic (BPV) cell, harnesses this capability. Using water as an electron source, BPVs can convert light energy into electrical output. Unlike traditional photovoltaic (PV) systems, BPV devices can produce electricity in light and darkness, making them more sustainable. Typically, the production of BPVs involves collecting cells in a liquid culture and then applying them to an electrode. However, this approach has drawbacks, primarily associated with the liquid phase. Some cyanobacterial and microalgal species, as indicated in previous studies [35], have demonstrated the ability to grow on a conducting anode without needing any organic substrate for electron transfer. The work of M. Sawa et al. highlights a breakthrough in the field by showcasing the feasibility of fully printing a bioelectrode using a conventional inkjet printer [36]. The prototype featured a thin-film paper-based biophotovoltaic cell composed of a layer of cyanobacterial cells on a carbon nanotube conducting surface. A unit of nine BPVs successfully powered a digital commercial clock, cycling between 30-minute "ON" periods and 30-minute "OFF" intervals to recover BPV devices. Additionally, the prototype demonstrated the ability to power an LED for 60 seconds with one pulse every 2.5 seconds, providing sufficient electricity to illuminate the LED. This innovative technology is promising as a bio-solar panel during daylight hours and transforms into a bio-battery at night. The potential applications could be expanded through large-scale printing, such as creating wallpapers that generate electricity by harnessing solar energy captured during the day.

2.3. Windows technologies

2.3.1. Photovoltaic glasses

The potential of fenestration systems can be significantly heightened by integrating photovoltaic (PV) technology into windows. Modern technologies utilize semi-transparent thin-film solar cells on windows, a recently developed technique that enhances daylight and thermal performance while augmenting energy generation capacity [6]. A new type of photovoltaic shutter system, known as the louvred photovoltaic window, has been introduced. This system allows for adjusting inclination angle

and spacing based on solar altitude angle and weather conditions in different months [37]. Building Integrated Photovoltaics (BIPVs) can also be implemented on Windows, offering the advantage of electricity generation [5]. Another potential strategy for enhancing the power output of solar cells incorporated into building windows is the Building Integrated Concentrating Photovoltaic (BICPV) window. An innovative concept, the BICPV smart window generates energy and regulates the entry of solar heat and visible light into buildings. It features an optically switchable thermotropic layer with integrated PV cells [38]. A novel Concentrating Photovoltaic/Thermal Glazing system (CoPVTG), developed at the University of Ulster's Center for Sustainable Technologies in Belfast, UK, presents cutting-edge technology. This system consists of two glazed panels, one externally shaped to create lenses that focus solar energy onto photovoltaic cell lines. The unique characteristics of these lenses allow solar radiation to enter interior spaces during winter and be directed onto photovoltaic cells during summer, reducing solar gains while providing electricity to the building. The double-glazed panel structure of CoPVTG and CoPEG devices makes them versatile components for building glazing. The external glass panel is designed to create concentrating lenses that focus solar energy onto PV cell stripes built into the windows. Notably, the CoPVTG system facilitates heat recovery through air flowing through the air cavity, simultaneously cooling down the PV temperature and enhancing its electrical performance. Additionally, the thermal energy produced by PVs can be converted into electrical energy, with thermoelectric generators (TEG) being one possible strategy [7].

2.3.2. Triboelectric nanogenerators glasses

Solar energy is commonly harnessed for electricity generation through renewable sources. Yet, an alternative approach involves tapping into mechanical energy generated by rain, mainly through utilising triboelectric nanogenerators (TENGs). The research on TENGs, incredibly transparent ones that can be integrated into Windows, has gained significant traction. In the single-electrode mode, the friction between positively charged raindrops and the negatively charged TENG surface creates an electric current by establishing a potential difference between the system's two electrodes [39]. This technology can be coupled with a contact-mode TENG, assembled with elastic springs, to convert wind energy into electricity. This innovative approach results in a dual-mode TENG comprising a raindrop-TENG and a wind-powered-TENG, enhancing efficiency in terms of operating conditions and electrical output [40]. Two interfaces are considered: solid/solid or solid/liquid. Water (positive charge) directly contacts the SLIPS surface (negative charge) in the solid-liquid structure. On the other hand, the solid-solid system involves a triboelectric material (positive charge) getting the SLIPS (negative charge) when waterdrops interface with it. The liquid-solid TENG boasts a simple structure but tends to have a lower friction coefficient than the solid-solid system, which uses water as the friction material [41]. Z. Chen et al.'s work [42] demonstrates that incorporating a slippery lubricant-infused porous surface (SLIPS) into the system enhances its resilience, allowing the TENG to withstand humidity and extreme temperatures better, contributing to prolonged durability. Although the power generated by this system remains relatively low, Q. Zhou et al.'s study revealed that it can produce enough energy to light eight LEDs in series. Furthermore, after tapping on the translucent TENGs for 2.5 hours, a 1000 µF capacitor was charged with a working voltage of 3 V—sufficient to power an electronic transducer for a single temperature/humidity test [43]. This transparent TENG could be a self-powered raindrop detection sensor, automatically controlling window closure during inclement weather.

3. Discussion: SWOT analysis systems coupling in the building envelope

To summarize the outcomes of this extensive literature review, we conducted a meticulous analysis employing SWOT analyses for each system under investigation. This strategic methodology offers an insightful view of the existing research landscape and enables a nuanced representation of both progress and obstacles. As a result, it yields valuable perspectives on the complexities essential for future studies, be they related to internal dynamics or external factors impacting the system.

Strengths	Weaknesses	Opportunities	Threats
Multi-purpose: Both the electricity and heat energy can be obtained from the same system [44]		Improving the optical properties of the working fluid can improve efficiency [8] The better the performance of the PVT	
PVT system has better efficiency than the PV system [8] Flexible and efficient [44] Can help reduce fossil fuel consumption [3] Has wide application area [44] Inexpensive and convenient [44] It keeps the architectural	The cost of installation can be relatively high [44] The absence of the sun at night and cloudy days [47] PV/T systems have a intermittent energy production depending on weather [3] Need for an energy storage system	system, the higher the transmittance of visible light and solar infrared rays absorbed. [8] The thermal energy generated by the system can be convert to electrical energy by the Peltier effect [33] It can be integrated into a building and forms a part of the building (BIPVT) [48]	Planning of site and orientation [4] Exposure to the elements and risk of premature deterioration [46] The efficiency of the modules varies significantly depending on weather
uniformity on roofs [45] Installation cost may be reduced for the need of only one system to be installed instead of two systems [45] Lower space utilization than	to address the issues of intermittency and meet local energy needs [4] Accumulated dust can reduce power output and therefore system efficiency [4]	PV/T systems integrated into the building envelope avoid additional land use [5] Can be integrated with other energy sources for enhanced efficiency [3] Can be coupled to another electricity	conditions, climate, and the presence shading effects. [6] and [46] Thermal losses within the photovolta panel [33] Overproduction of electricity [46]
the two systems alone [45] Reduce the temperature of the		production system [33] Applying PV systems to the roof can	
photovoltaic panels and take advantage of the excess heat [8] Abundance of raw materials [46]		markedly decrease the heat flux through the roof [6]	

Table 1. S.W.O.T. analysis of the photovoltaic and thermic panels.

Strengths	Weaknesses	Opportunities	Threats
Generate energy [9]			
Algae can grow in seawater, wastewater, or harshwater [9]			
Algae have a high rate of growth (higher than most other productive crops) [9]			
More microalgae species can be developed (compared to an open pond) [9]			A necessity to adapt algae species according to climate and location [18]
Can produce 5 to 10 times higher yields per aerial footprint (than open pond) [9]	An ideal temperature range is required for algae to bloom (being 16 to 27°C) [9]	Algae production can be used for wastewater treatment [50]	Specific and tight regulations for real-lif building [18]
Biogas production [33] [9]	Required indirect, middle-intensity light	Oxygen production [50]	Need to study the lifetime of the system [18]
Significantly decrease the building's energy demands [33]	levels [9] Nutrients required (salinity, CO ₂ , ammonia,	CO ₂ capture capacity (absorbing as much as 85% of CO ₂ content) [50]	Need to study the maintenance and cleaning requirements [18]
Biomass production high-efficiency (compared to open pond) [33] [9]	phosphate) [9] Specific pH required (7-9 is ideal) [9]	The yield of oil production far exceeds that of soybeans (by 60 times) or palm (by 5	Higher investment and production cos (compared to an open pond) [18]
Preventing culture evaporation [33]	Air circulation need (harvest CO_2) [9]	times) [50]	Not economically viable for the momen
Effective light distribution [33]	Initially require a higher investment	Heat production (biogas-to-electricity conversion in the generator) [11]	
Climate change resistance [33]	(compared to an open pond) [49]	Recovering waste heat as steam supply [11]	Oxygen in the water affect directly the cultivation [9]
Tubular PBRs do not need a specific orientation for good exposure to solar light [10]	Required a high control of algae cultivation [49]	Able to produce food grade biomass (compared to open pond) [9]	Excessive light intensity can inhibit the photosynthesis process [33]
Lower environmental impact than solar	Lack of experience in building applications	Able to produce by-products [33]	
panel [9]	[18]	Can produce light energy [33]	Face a lack of natural light during the nig that causes biomass losses (25%) [33]
Need less area (compared to an open pond)	Negative net present values (NPV) after 15 years [11]	Provide thermal insulation [33]	Risks of poor, or, non-performance [17]
Lower water consumption (compared to an open pond)		riovide dieman noundon [00]	Other renewables produce more energ [17]
Less weather dependent (compared to an open pond)			Human health risks with some algae
Work also during the night			species [17]
Avoid bacterial and dirt contamination [49]			
PBR design permits more effective use of			

Table 2. S.W.O.T. analysis of the photobioreactors.

PBR design permits more effective use of light (compared to open ponds) [49]

Strengths	Weaknesses	Opportunities	Threats
Reduced wind farms needs (off-grid system) [9]		Small wind turbines may be coupled to	
Limiting cables connection and infrastructure for electricity delivery		street lighting systems (smart lighting) [22]	
[9]		Can be paired with a photovoltaic system Can contribute to aesthetic	Wind turbines have a negative response from the public [52]
Decrease energy losses (off-grid system) [9]	Vibration and noise problems [22]	design for the buildings (in double skin facade for instance) [22]	Visual pollution [52]
Wind wall are flexible systems (wind harvesting panels are demountable)	Classic HAWTs need to be always aligned to the wind direction [22]	VAWTs can be located nearer the ground [22]	Turbulent and low-velocity wind conditions in urban areas [52]
[51] VAWTs wind walls are able to	VAWTs have decreased efficiency (than common HAWTs) [22]	VAWTs may be built at locations where taller structures are prohibited [22]	Adjacent buildings can cause wind shadow [53]
capture incoming wind from any direction (unlike HAWTs) [22]	VAWTs have rotors located close to the ground where wind speeds are lower	Wind walls minimizing glare circulating	Urban terrain roughness is high [53]
VAWTs wind walls do not need to be oriented [22]	[22] VAWTs cannot take advantage of higher	air [51] Wind walls control radiation [51]	If close to the ground, turbines between 2 buildings may cause discomfort for
VAWTs wind walls can take	wind speeds above [22]	Wind walls provide insulation [51]	pedestrians (high wind speed) [23]
advantage of turbulences [22]	Intermittent energy production depending on weather [22]	Wind walls collection of heat [51]	Heat effects may affect the turbine (buoyancy needs to be considered) [23]
The noise is almost zero for normal winds and even for low winds with VAWTs [22]	1 0 11	Wind walls generate energy [51]	Turbines between 2 buildings need early urban planning in the design of
For VAWTs no yaw mechanisms are		Wind walls sequester emissions [51]	neighboring buildings [23]
needed [22]		Wind walls provide aesthetic [51]	
VAWTs have lower wind startup speeds than typical HAWTs [22]		Wind walls increase property value [51]	

Table 3. S.W.O.T. analysis of the building-integrated wind turbines.

Strengths	Weaknesses	Opportunities	Threats
Produce electricity [25] [26] [27]			
Does not require any fossil fuel [25]			
Has greater potential to reduce carbon dioxide emissions than the 2 systems alone [27] [25] [26]		Coupled with a solar chimney, using mirrors can increase the heat gain of the system [25]	
Lower climate condition dependence than the 2 systems alone [27]	Require a larger initial investment than a unique system (solar panels, wind	Add a wind turbine and a solar chimney to a PV/T panels system reduce payback period [25]	
Need less area than 2 separated systems	turbines and energy storage) [27] Climate condition dependence[27]	Add a wind turbine and a solar chimney to a PV/T panels system increase the	May not be sufficient to cover all needs [26]
Better LCOE (Levelized cost of electricity) [27]	Intermittent production [27]	potential to reduce CO ₂ emissions [25]	May not fit into areas with limited space
More environmental-friendly	Need more area than a unique solar or	Low operation and maintenance cost [25]	[27]
than the 2 systems alone [26] [25]	wind system [27]	Produce low noise [25]	
Better in terms of payback time than the 2 systems alone [27]		Can be equipped with a storage system for electricity and heat [25]	
More efficient than the 2 separated systems [27]		Excess power can be sold [26]	
The wind turbine can also rotate during the nighttime and improve the economics of the system by more electricity generation [25]			

Table 4. S.W.O.T. analysis of the hybrid solar-wind systems.

Strengths	Weaknesses	Opportunities	Threats
High conversion efficiency [54]			
Produce clean energy [31]			
Gas phase water splitting is predicted to require less energy [31]			
Efficient light absorption with minimal light scattering [30]		A large moisture adsorption capacity for binding water molecules [30]	
Adaptable to many surfaces [30][55]		It should be a semiconductor with good conductivity [30]	Competition with more efficient and reliable traditional solar cells [58]
Provide aesthetic integration into the building envelope [30][55]	Very low efficiency [58]	Providing light adsorption capabilities [30]	
Easy and quick application with a simple brush [56]	Doubt regarding the sustainability of this technology [55]	Feature high catalytic activity [30]	Very recent technology that necessitate additional studies to ascertain its viability [58]
Low cost technology [55]		Utilize the standard inverter technology employed by traditional solar cells for	
It deliver an adjustable electrochemical performance [57]		connecting to the electricity grid network [55]	
Environmentally friendly and emits no ozone-depleting substances after use [55]			

Table 5. S.W.O.T. analysis of the solar paint.

Reduce wind effects [33]

Strengths	Weaknesses	Opportunities	Threats
		Slidable PBR panels create a thermally controlled microclimate around the building [17][51]	
Generate energy [9]			
Algae can grow in seawater, wastewater, or harsh water [9]		Slidable PBR panels reduce unwanted external sound transmission [17][51]	
Algae have a high rate of growth	Higher facade costs (multiplied by 10 for the BIQ Building) [33]	Provide dynamic shading [17] [51]	
(higher than most other productive crops) [9]	An ideal temperature range is required for algae to bloom (being 16 to 27°C) [9]	Increase the energy-saving potential of the building [?]	
Several levels of valorization (biogas, biofuel, bioethanol) [9]	Required indirect, middle intensity light	Maximizing daylight [51]	Need to study its adaptability to face
Work also during the night [33]	levels [9]	Providing view [51]	natural and fire hazard [33]
Biomass production [33]	Nutrients required (salinity, CO ₂ , ammonia, phosphate) [9]	Circulating air [51]	Design affects the microalgae growth and productivity (orientation, thickness
Biogas production [33]	Specific pH required (7-9 is ideal) [9]	Control radiation [51]	material, temperature, light intensity, CO ₂ , nutrient, and water) [10]
Significantly decrease the building's	Air circulation need (harvest C_2) [9]	Rejection of heat [51]	Real performances likely unknown (onl
energy demands [33]	Required a high control of algae	Sequestrating emissions [51]	one experimental application: BIQ Building)
Preventing culture evaporation [33]	cultivation [49]	Absorbing emissions [51]	0,
Effective light distribution [33]	Lack of experience in building applications [18]	Provide aesthetic [51]	
Climate change resistance [33]		Increase property value [51]	
Lower environmental impact than a solar panel [9]		Bioluminescent algae can replace artificial lighting by night [59]	

Table 6. S.W.O.T. analysis of the photobioreactors facade panels.

Strengths	Weaknesses	Opportunities	Threats
Very great capacity for growth [36]			
Work in the dark (for several hours even if the range is lower) [36]		Feasibility of using an inexpensive commercial inkjet printer without (really) affecting cell viability [36]	
Improving water-use efficiency (considering the minor volume of		Paper is an inexpensive widespread material and biodegradable [36]	
starting culture) [36] Using a gel (which replaces the liquid reservoir normally used in conventional BPV devices [36]	Low electricity production [36] Damage possibility of cyanobacteria cells during printing [36]	The potential of miniaturization for cyanobacteria culture [36] Use of high-performance CB could increase the power output [36]	Solar energy is an intermittent energy source (inevitably drops in low light) [36]
Great power output compared with conventional liquid culture-based BPV devices [36]	Power output is less in the dark that in the light [36] Printed CNT cathode is a limiting factor in microbial fuel cell performance [36]	Use of desert CB might reduce the material and energy costs of scale-up [36]	Production depends greatly on externa conditions (location, weather, time of th day, and seasons of the year) [36]
Electrical output can be sustained for more than 100 hours (paper-based MFCs can only operate for 1 h) [36]		Could be developed for bioenergy wallpaper [36]	Optimizing cell design [36]
Can provide a short burst of power [36]		Hydrogel between anode and cathode would improve the power output (by exposing the cathode to more air) [36]	
Disposable and environmentally friendly power [36]		exposing the cathode to more any [50]	

Table 7. S.W.O.T. analysis of the microbial biophotovoltaic technology.

Strengths	Weaknesses	Opportunities	Threats
It obtains clean electric energy [37]			
Realizing active energy saving of windows [60]			
The implementation of PV glazing and shading devices has the potential to decrease lighting loads and electricity consumption [6]		Providing adequate ventilation (BIPV windows) [4]	
Sustainable electricity production system [6]		Reduce building cooling load or heat load [60][6]	
Integrated glazing reduces the environmental and economic impact of buildings [5] The CoPVTG device results to provide always the highest energy yield [61] Provide a uniform daylight distribution [6] Provide solar contribution control [6] Economically feasible [6]	The performance of BIPV depends highly on the climate and location site [6] Intermittent electricity production depending on weather conditions [6] Building orientation affect performances of the system [6]	Can be installed as a facade window and balustrade or sloped as an exterior element [5] They are capable to insulate the building [61] PV windows demonstrated superior energy-saving performance compared to conventional insulating glass windows [62] PV insulating glass units have greater energy saving potential than PV double skin facades [62]	Colored modules can lead to significat efficiency losses depending on the materials and colors used [5] The timeframe for recovering energy investment and the associated uncertainty in greenhouse gas emissio remains unclear [5] Competition with traditional roof PV systems
It can meet the needs of natural lighting while satisfying architectural aesthetics [37]		Low-E coatings have the potential to minimize heat transfer through radiation [6]	
CoPVTG devices provide higher energy yield than CoPEG [61]			
CoPVTG systems provide exploitable hot air [61]			

Table 8. S.W.O.T. analysis of the photovoltaic glasses.

Strengths	Weaknesses	Opportunities	Threats
Convert ambient mechanical energy (from wind impact and water droplets) into electricity [39]			
Can be used for a self-powered smart window system [39]			
TENGs are transparent (don't cover or sacrifice surface area window) [39]			
High transmittance of over 60% [39]			
Low water contact angle hysteresis with SLIPS addition [41]	V	Act as a rain-sensor to prevent rainwater from entering the house [41]	
More efficient energy conversion with SLIPS addition [41][42]	Very low power output compared to conventional systems such as PV panels and wind turbines [41]	Integrating an electrochromic device (ECD) (change color or opacity) [39]	Lower durability [65]
Anti-fouling, anti-icing, and drag reduction with SLIPS addition [41][42]	Climate conditions dependence [39] Temperature and humidity may affect the performances of this system [39]	Can be paired with other electricity production system such as PV glasses [64]	Limited short circuit output current [65 Competition with more efficient and reliable systems
Sustainable and renewable energy [63]		Can be used as a sensor for self-powered window closing system [41]	
Low cost [63]			
Lightweight [63]			
Take advantage of both wind and rain [39]			
Solid–solid/liquid–solid convertible TENG increases the conditions under which energy can be produced [40]			

Table 9. S.W.O.T. analysis of the triboelectric nanogenerators.

Strengths	Weaknesses	Opportunities	Threats
Energy production on sunny days and rainy days [64]			
PV/TENG hybrid systems represent a great potential to complement vulnerable aspects of individual PV and TENG components [64]			
Good transparency (visible light ransmittance (VLT) of 23.49%), color rendering (CRI of 92), and window nsulation [64]			
Convert ambient mechanical		Shading effects [64]	
energy (from water droplets) into electricity [39]	Very low power output [41]	Hampered the heat transfer [64]	Climatic conditions dependence [65]
,		Decreased the air temperature [64]	Lower durability [65]
Low water contact angle hysteresis with SLIPS addition [41]	Specific transmittance (blue layer) [64]	Greenhouse applications (high plant	Limited short circuit output current [65
More efficient energy conversion with SLIPS addition [41]		growth factor of 25.3%) [64]	
Anti-fouling, anti-icing, and drag reduction with SLIPS addition [41]			
Sustainable and renewable energy [63]			
Low cost [63]			
Lightweight [63]			

Table 10. S.W.O.T. analysis of the photovoltaic and triboelectric nanogenerator hybrid system.

4. Conclusions

The building envelope element ensures structural stability, resilience, and protection from external elements. Despite its primary functions, an opportunity exists to enhance the building's energy balance without additional surfaces. Often overlooked, the roof presents untapped potential, offering ample space and optimal exposure to harness various energy sources such as solar, rain, and wind. This makes it ideal for incorporating energy recovery devices like PV/T panels, wind turbines, and PBRs for algae cultivation. In specific contexts, hybrid systems prove advantageous, generating more energy, optimizing space, and mitigating the limitations of standalone systems. Beyond energy production, specific systems offer additional functionalities; for example, algae-based systems exhibit prowess in wastewater treatment and carbon dioxide capture. Conversely, facades and windows are susceptible to climatic factors, necessitating modulating and regulating systems. Technologies like PBRs facade panels and wind walls generate electricity and provide thermal and acoustic insulation, shading effects, and ventilation, contributing to reduced energy consumption. However, many of these systems require refinement and further development to validate their viability and effectiveness. Some technologies discussed in this study generate limited electrical currents, pose implementation challenges, or exist only in theoretical or simulated forms. In summary, integrating electricity production systems into the building envelope taps into the potential of existing surfaces and aligns with the imperative of meeting growing energy needs sustainably. The combination of building envelopes and energy production holds promise for creating more resilient, efficient, and environmentally conscious structures.

References

- 1. Agence de l'Environnement et de la Maîtrise de l'Énergie. *Climat Air et Énergie;* ADEME Editions, 2018. https://librairie.ademe.fr/changement-climatique-et-energie/1725-climat-air-et-energie-9791029712005.html.
- 2. Ministères Écologie Énergie Territoires. Energie dans les bâtiments, 2021. https://www.ecologie.gouv.fr/ energie-dans-batiments.
- Olabi, A.G.; Shehata, N.; Maghrabie, H.M.; Heikal, L.A.; Abdelkareem, M.A.; Rahman, S.M.A.; Shah, S.K.; Sayed, E.T. Progress in Solar Thermal Systems and Their Role in Achieving the Sustainable Development Goals. *Energies* 2022, *15*, 9501. doi:10.3390/en15249501.
- 4. Vodapally, S.N.; Ali, M.H. A Comprehensive Review of Solar Photovoltaic (PV) Technologies, Architecture, and Its Applications to Improved Efficiency. *Energies* **2023**, *16*, 319. doi:10.3390/en16010319.
- Kuhn, T.E.; Erban, C.; Heinrich, M.; Eisenlohr, J.; Ensslen, F.; Neuhaus, D.H. Review of technological design options for building integrated photovoltaics (BIPV). *Energy and Buildings* 2021, 231, 110381. doi:10.1016/j.enbuild.2020.110381.
- Taşer, A.; Koyunbaba, B.K.; Kazanasmaz, T. Thermal, daylight, and energy potential of building-integrated photovoltaic (BIPV) systems: A comprehensive review of effects and developments. *Solar Energy* 2023, 251, 171–196. doi:10.1016/j.solener.2022.12.039.
- Farhani, R.; Ennawaoui, C.; Hajjaji, A.; Boughaleb, Y.; Rivenq, A.; El Hillali, Y. Photovoltaic-thermoelectric (PV-TE) hybrid system for thermal energy harvesting in low-power sensors. *Materials Today: Proceedings* 2022. doi:10.1016/j.matpr.2022.04.644.
- Maythem, A.; Al-Shamani, A.N. Using Hybrid System Photovoltaic Thermal/Phase Change Materials/Thermoelectric (PVT/PCM/TE): A Review. *Forest Chemicals Review* 2022, pp. 1365–1400. http://www.forestchemicalsreview.com/index.php/JFCR/article/view/1241.
- 9. Biloria, N.; Thakkar, Y. Integrating algae building technology in the built environment: A cost and benefit perspective. *Frontiers of Architectural Research* **2020**, *9*, 370–384. doi:10.1016/j.foar.2019.12.004.
- Elrayies, G.M. Microalgae: prospects for greener future buildings. *Renewable and Sustainable Energy Reviews* 2018, *81*, 1175–1191. doi:10.1016/j.rser.2017.08.032.
- Bender, A. Cost and Benefit Analysis of Implementing Photobioreactor System for Self-Sustainable Electricity Production from Algae. *Master work* 2017. doi:10.13140/RG.2.2.11353.36969.

- Bohutskyi, P.; Bouwer, E. Biogas production from algae and cyanobacteria through anaerobic digestion: a review, analysis, and research needs. *Advanced biofuels and bioproducts* 2013, pp. 873–975. doi:10.1007/978-1-4614-3348-4_36.
- Sirohi, R.; Pandey, A.K.; Ranganathan, P.; Singh, S.; Udayan, A.; Awasthi, M.K.; Hoang, A.T.; Chilakamarry, C.R.; Kim, S.H.; Sim, S.J. Design and applications of photobioreactors-A review. *Bioresource technology* 2022, p. 126858. doi:10.1016/j.biortech.2022.126858.
- Schenk, P.M.; Thomas-Hall, S.R.; Stephens, E.; Marx, U.C.; Mussgnug, J.H.; Posten, C.; Kruse, O.; Hankamer,
 B. Second generation biofuels: high-efficiency microalgae for biodiesel production. *Bioenergy research* 2008, 1, 20–43. doi:10.1007/s12155-008-9008-8.
- 15. I. Berzin. Photobioreactor and process for biomass production and mitigation of pollutants in flue gases, 2002. https://patents.google.com/patent/US20050260553A1/en?oq=+patent+US+20050260553.
- 16. Araji, M.T.; Shahid, I. Symbiosis optimization of building envelopes and micro-algae photobioreactors. *Journal of Building Engineering* **2018**, *18*, 58–65. doi:10.1016/j.jobe.2018.02.008.
- 17. Wilkinson, S.; Biloria, N.; Ralph, P. The technical issues associated with algae building technology. *International Journal of Building Pathology and Adaptation* **2020**, *38*, 673–688. doi:10.1108/IJBPA-02-2020-0012.
- 18. Öncel, S.; Köse, A.; Öncel, D. Façade integrated photobioreactors for building energy efficiency. In *Start-Up Creation*; Elsevier, 2016; pp. 237–299. doi:10.1016/B978-0-08-100546-0.00011-X.
- Schott, A. Tubular Glass Photobioreactors: Bringing Light to Algae. SCHOTT, Mitterteich 2015. https://media.schott.com/api/public/content/3975a579843c4251a9d4777201b19fb2?v=b60e4a2c& download=true.
- 20. Drew, D.; Barlow, J.; Cockerill, T. Estimating the potential yield of small wind turbines in urban areas: A case study for Greater London, UK. *Journal of Wind Engineering and Industrial Aerodynamics* **2013**, *115*, 104–111. doi:10.1016/j.jweia.2013.01.007.
- 21. Yang, A.S.; Su, Y.M.; Wen, C.Y.; Juan, Y.H.; Wang, W.S.; Cheng, C.H. Estimation of wind power generation in dense urban area. *Applied Energy* **2016**, *171*, 213–230. doi:10.1016/j.apenergy.2016.03.007.
- 22. Casini, M. Small vertical axis wind turbines for energy efficiency of buildings. *Journal of Clean Energy Technologies* **2016**, *4*, 56–65. doi:10.7763/JOCET.2016.V4.254.
- 23. Hassanli, S.; Hu, G.; Kwok, K.C.; Fletcher, D.F. Utilizing cavity flow within double skin façade for wind energy harvesting in buildings. *Journal of Wind Engineering and Industrial Aerodynamics* **2017**, *167*, 114–127. doi:10.1016/j.jweia.2017.04.019.
- 24. Park, J.; Jung, H.J.; Lee, S.W.; Park, J. A new building-integrated wind turbine system utilizing the building. *Energies* **2015**, *8*, 11846–11870. doi:10.3390/en81011846.
- 25. Kazemi, K.; Ebrahimi, M.; Lahonian, M.; Babamiri, A. Micro-scale heat and electricity generation by a hybrid solar collector-chimney, thermoelectric, and wind turbine. *Sustainable Energy Technologies and Assessments* **2022**, *53*, 102394. doi:10.1016/j.seta.2022.102394.
- 26. Deymi-Dashtebayaz, M.; Baranov, I.V.; Nikitin, A.; Davoodi, V.; Sulin, A.; Norani, M.; Nikitina, V. An investigation of a hybrid wind-solar integrated energy system with heat and power energy storage system in a near-zero energy building-A dynamic study. *Energy Conversion and Management* **2022**, *269*, 116085. doi:10.1016/j.enconman.2022.116085.
- Shahverdian, M.H.; Sohani, A.; Pedram, M.Z.; Sayyaadi, H. An optimal strategy for application of photovoltaic-wind turbine with PEMEC-PEMFC hydrogen storage system based on techno-economic, environmental, and availability indicators. *Journal of Cleaner Production* 2023, 384, 135499. doi:10.1016/j.jclepro.2022.135499.
- Lahlou, Y.; Abdelghani, H.; Mohammed, A.; Mohammed, I. Système compact de production d'énergie renouvelable hybride PV-Eolien, 10, 2021. https://patentscope.wipo.int/search/fr/detail.jsf?docId= WO2021137680.
- 29. Elçiçek, H. Determination of critical catalyst preparation factors (cCPF) influencing hydrogen evolution. *International Journal of Hydrogen Energy* **2023**, *48*, 3824–3837. doi:10.1016/j.ijhydene.2022.10.267.
- Daeneke, T.; Dahr, N.; Atkin, P.; Clark, R.M.; Harrison, C.J.; Brkljaca, R.; Pillai, N.; Zhang, B.Y.; Zavabeti,
 A.; Ippolito, S.J.; others. Surface water dependent properties of sulfur-rich molybdenum sulfides: electrolyteless gas phase water splitting. ACS nano 2017, 11, 6782–6794. doi:10.1021/acsnano.7b01632.

- 31. Shearer, C.J.; Hisatomi, T.; Domen, K.; Metha, G.F. Gas phase photocatalytic water splitting of moisture in ambient air: Toward reagent-free hydrogen production. *Journal of Photochemistry and Photobiology A: Chemistry* **2020**, *401*, 112757. doi:10.1016/j.jphotochem.2020.112757.
- 32. Zheng, X.; Song, Y.; Liu, Y.; Yang, Y.; Wu, D.; Yang, Y.; Feng, S.; Li, J.; Liu, W.; Shen, Y.; others. ZnIn2S4-based photocatalysts for photocatalytic hydrogen evolution via water splitting. *Coordination Chemistry Reviews* **2023**, 475, 214898. doi:10.1016/j.ccr.2022.214898.
- 33. Talaei, M.; Mahdavinejad, M.; Azari, R. Thermal and energy performance of algae bioreactive façades: A review. *Journal of Building Engineering* **2020**, *28*, 101011. doi:10.1016/j.jobe.2019.101011.
- Talaei, M.; Mahdavinejad, M. Probable cause of damage to the panel of microalgae bioreactor building façade: Hypothetical evaluation. *Engineering Failure Analysis* 2019, 101, 9–21. doi:10.1016/j.engfailanal.2019.02.060.
- 35. McCormick, A.J.; Bombelli, P.; Scott, A.M.; Philips, A.J.; Smith, A.G.; Fisher, A.C.; Howe, C.J. Photosynthetic biofilms in pure culture harness solar energy in a mediatorless bio-photovoltaic cell (BPV) system. *Energy & Environmental Science* **2011**, *4*, 4699–4709. doi:10.1039/C1EE01965A.
- 36. Sawa, M.; Fantuzzi, A.; Bombelli, P.; Howe, C.J.; Hellgardt, K.; Nixon, P.J. Electricity generation from digitally printed cyanobacteria. *Nature communications* **2017**, *8*, 1–10. doi:10.1038/s41467-017-01084-4.
- 37. Chen, H.; Cai, B.; Yang, H.; Wang, Y.; Yang, J. Study on natural lighting and electrical performance of louvered photovoltaic windows in hot summer and cold winter areas. *Energy and Buildings* **2022**, 271, 112313. doi:10.1016/j.enbuild.2022.112313.
- Liu, X.; Wu, Y. Design, development and characterisation of a Building Integrated Concentrating Photovoltaic (BICPV) smart window system. *Solar Energy* 2021, 220, 722–734. doi:10.1016/j.solener.2021.03.037.
- 39. Yeh, M.H.; Lin, L.; Yang, P.K.; Wang, Z.L. Motion-driven electrochromic reactions for self-powered smart window system. *ACS nano* **2015**, *9*, 4757–4765. doi:10.1021/acsnano.5b00706.
- 40. Chung, J.; Cho, H.; Yong, H.; Heo, D.; Rim, Y.S.; Lee, S. Versatile surface for solid–solid/liquid–solid triboelectric nanogenerator based on fluorocarbon liquid infused surfaces. *Science and technology of advanced materials* **2020**, *21*, 139–146. doi:10.1080/14686996.2020.1733920.
- 41. Zeng, Y.; Luo, Y.; Lu, Y.; Cao, X. Self-powered rain droplet sensor based on a liquid-solid triboelectric nanogenerator. *Nano Energy* **2022**, *98*, 107316. doi:10.1016/j.nanoen.2022.107316.
- 42. Chen, Z.; Lu, Y.; Li, R.; Orlando, R.J.; Manica, R.; Liu, Q. Liquid-solid triboelectric nanogenerators for a wide operation window based on slippery lubricant-infused surfaces (SLIPS). *Chemical Engineering Journal* **2022**, *439*, 135688. doi:10.1016/j.cej.2022.135688.
- Zhou, Q.; Park, J.G.; Kim, K.N.; Thokchom, A.K.; Bae, J.; Baik, J.M.; Kim, T. Transparent-flexible-multimodal triboelectric nanogenerators for mechanical energy harvesting and self-powered sensor applications. *Nano Energy* 2018, 48, 471–480. doi:10.1016/j.nanoen.2018.03.074.
- Ilhan Volkan, Ö.; YEŞİLYURT, M.K.; YILMAZ, E.Ç.; ÖMEROĞLU, G. Photovoltaic thermal (PVT) solar panels. *International journal of new technology and research* 2016, 2, 13–16. https://www.academia.edu/ 30641980/Photovoltaic_Thermal_PVT_Solar_Panels.
- 45. Jia, Y.; Alva, G.; Fang, G. Development and applications of photovoltaic–thermal systems: A review. *Renewable and Sustainable Energy Reviews* **2019**, *102*, 249–265. doi:10.1016/j.rser.2018.12.030.
- 46. Segura, E.; Belmonte, L.M.; Morales, R.; Somolinos, J.A. A Strategic Analysis of Photovoltaic Energy Projects: The Case Study of Spain. *Sustainability* **2023**, *15*, 12316. doi:10.3390/su151612316.
- 47. Allouhi, A.; Rehman, S.; Buker, M.S.; Said, Z. Recent technical approaches for improving energy efficiency and sustainability of PV and PV-T systems: A comprehensive review. *Sustainable Energy Technologies and Assessments* **2023**, *56*, 103026. doi:10.1016/j.seta.2023.103026.
- 48. Yu, G.; Yang, H.; Yan, Z.; Ansah, M.K. A review of designs and performance of façade-based building integrated photovoltaic-thermal (BIPVT) systems. *Applied thermal engineering* **2021**, *182*, 116081. doi:10.1016/j.applthermaleng.2020.116081.
- 49. SCHOTT. Open Raceway Pond, Plastic Bags or Glass Tube Photobioreactor, 2018. https://knowledge.schott.com/art_resource.php?sid=qhwy.2rri80a.
- 50. Proksch, G. Growing sustainability-integrating algae cultivation into the built environment. *Edinburgh Architectural Research Journal* **2013**, *33*, 147–162. doi:10.1016/j.foar.2019.12.004.

- Habibi, S.; Valladares, O.P.; Peña, D.M. Sustainability performance by ten representative intelligent Façade technologies: A systematic review. *Sustainable Energy Technologies and Assessments* 2022, 52, 102001. doi:10.1016/j.seta.2022.102001.
- 52. Yi, Y.K.; Kang, B. Integrating a wind turbine into a parking pavilion for generating electricity. *Journal of Building Engineering* **2020**, *32*, 101471. doi:10.1016/j.jobe.2020.101471.
- 53. Walker, S.L. Building mounted wind turbines and their suitability for the urban scale—A review of methods of estimating urban wind resource. *Energy and Buildings* **2011**, *43*, 1852–1862. doi:10.1016/j.enbuild.2011.03.032.
- 54. Ravi, P.; Noh, J. Photocatalytic Water Splitting: How Far Away Are We from Being Able to Industrially Produce Solar Hydrogen? *Molecules* **2022**, *27*, 7176. doi:10.3390/molecules27217176.
- 55. Sharma, S.; Baral, R. Solar Photovoltaic Paint for Future: A Technical Review. *Advanced Journal of Engineering* **2022**, *1*, 18–23. doi:10.55571/aje.2022.04014.
- 56. Abbas, M.A.; Basit, M.A.; Yoon, S.J.; Lee, G.J.; Lee, M.D.; Park, T.J.; Kamat, P.V.; Bang, J.H. Revival of solar paint concept: air-processable solar paints for the fabrication of quantum dot-sensitized solar cells. *The Journal of Physical Chemistry C* 2017, 121, 17658–17670. doi:10.1021/acs.jpcc.7b05207.
- Saleem, M.; Albaqami, M.D.; Bahajjaj, A.A.A.; Ahmed, F.; Din, E.; Arifeen, W.U.; Ali, S. Wet-Chemical Synthesis of TiO2/PVDF Membrane for Energy Applications. *Molecules* 2022, 28, 285. doi:10.3390/molecules28010285.
- 58. Genovese, M.P.; Lightcap, I.V.; Kamat, P.V. Sun-believable solar paint. A transformative one-step approach for designing nanocrystalline solar cells. *ACS nano* **2012**, *6*, 865–872. doi:10.1021/nn204381g.
- 59. Kim, K.H. A feasibility study of an algae façade system. International Conference on Sustainable Building Asia, 2013, pp. 8–10. https://www.irbnet.de/daten/iconda/CIB_DC26782.pdf.
- 60. Wang, H.; Lin, C.; Hu, Y.; Zhang, X.; Han, J.; Cheng, Y. Study on indoor adaptive thermal comfort evaluation method for buildings integrated with semi-transparent photovoltaic window. *Building and Environment* **2023**, *228*, 109834. doi:10.1016/j.buildenv.2022.109834.
- Barone, G.; Buonomano, A.; Chang, R.; Forzano, C.; Giuzio, G.F.; Mondol, J.; Palombo, A.; Pugsley, A.; Smyth, M.; Zacharopoulos, A. Modelling and simulation of building integrated Concentrating Photovoltaic/Thermal Glazing (CoPVTG) systems: Comprehensive energy and economic analysis. *Renewable Energy* 2022, 193, 1121–1131. doi:10.1016/j.renene.2022.04.119.
- Wang, M.; Peng, J.; Li, N.; Yang, H.; Wang, C.; Li, X.; Lu, T. Comparison of energy performance between PV double skin facades and PV insulating glass units. *Applied energy* 2017, 194, 148–160. doi:10.1016/j.apenergy.2017.03.019.
- 63. Walden, R.; Kumar, C.; Mulvihill, D.M.; Pillai, S.C. Opportunities and challenges in triboelectric nanogenerator (TENG) based sustainable energy generation technologies: a mini-review. *Chemical Engineering Journal Advances* **2021**, p. 100237. doi:10.1016/j.ceja.2021.100237.
- 64. Liu, T.; Zheng, Y.; Xu, Y.; Liu, X.; Wang, C.; Yu, L.; Fahlman, M.; Li, X.; Murto, P.; Chen, J.; others. Semitransparent polymer solar cell/triboelectric nanogenerator hybrid systems: Synergistic solar and raindrop energy conversion for window-integrated applications. *Nano Energy* **2022**, *103*, 107776. doi:10.1016/j.nanoen.2022.107776.
- 65. Singh, S.; Tripathi, R.K.; Gupta, M.K.; Dzhardimalieva, G.I.; Uflyand, I.E.; Yadav, B. 2-D self-healable polyaniline-polypyrrole nanoflakes based triboelectric nanogenerator for self-powered solar light photo detector with DFT study. *Journal of Colloid and Interface Science* **2021**, 600, 572–585. doi:10.1016/j.jcis.2021.05.052.

Disclaimer/Publisher's Note: The statements, opinions and data contained in all publications are solely those of the individual author(s) and contributor(s) and not of MDPI and/or the editor(s). MDPI and/or the editor(s) disclaim responsibility for any injury to people or property resulting from any ideas, methods, instructions or products referred to in the content.