

The Diels-Alder reaction of 1,4-quinones in hexafluoroisopropanol

Loïc Jeanmart, Kalina Mambourg, Gilles hanquet, Steve Lanners

▶ To cite this version:

Loïc Jeanmart, Kalina Mambourg, Gilles hanquet, Steve Lanners. The Diels-Alder reaction of 1,4quinones in hexafluoroisopropanol. ARKIVOC - Online Journal of Organic Chemistry, 2024, 2024 (1), 10.24820/ark.5550190.p012.140 . hal-04467685

HAL Id: hal-04467685 https://hal.science/hal-04467685

Submitted on 20 Feb 2024

HAL is a multi-disciplinary open access archive for the deposit and dissemination of scientific research documents, whether they are published or not. The documents may come from teaching and research institutions in France or abroad, or from public or private research centers. L'archive ouverte pluridisciplinaire **HAL**, est destinée au dépôt et à la diffusion de documents scientifiques de niveau recherche, publiés ou non, émanant des établissements d'enseignement et de recherche français ou étrangers, des laboratoires publics ou privés.

The Diels-Alder reaction of 1,4-quinones in hexafluoroisopropanol

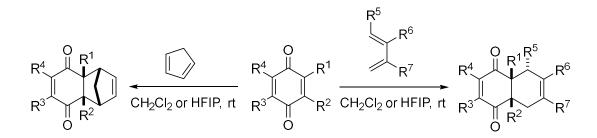
Loïc Jeanmart^a, Kalina Mambourg^a, Gilles Hanquet^{b*}, and Steve Lanners^a*

^aLaboratoire de Chimie Organique de Synthèse (COS), Namur Medicine and Drugs Innovation Center (NAMEDIC), Namur Research Institute for Life Sciences (NARILIS), University of Namur, 61 rue de Bruxelles, 5000 Namur, Belgium ^bCNRS, UMR 7042-LIMA, ECPM, University of Strasbourg, University of Haute-Alsace, 25 rue Becquerel, 67087 Strasbourg, France Email: steve.lanners@unamur.be; ghanquet@unistra.fr

We dedicate this work to Professor Léon Ghosez, an inspiring mentor, in recognition of his important contributions to organic synthesis

Abstract

The Diels-Alder reaction of quinones is both of historical and current importance, and numerous asymmetric and catalytic versions have been described. Herein we describe the dramatic rate enhancement observed in the Diels-Alder reactions of a large variety of quinones with moderately activated dienes when hexafluoroisopropanol is used as a solvent, even allowing reactions that are not observed in dichloromethane. When chiral sulfinylquinones are used, hexafluoroisopropanol has a marked effect on stereoselectivity. Since the Diels-Alder reactions of sulfinylquinones are known to be an entry into several classes of natural products, and many other quinone cycloadditions have found wide-spread use in synthesis, the findings described herein will further facilitate their application.



Keywords: Diels-Alder reaction, quinones, hexafluoroisopropanol, sulfinylquinones, asymmetric synthesis.

Introduction

The ability of the Diels-Alder [4+2]-cycloaddition to generate molecular complexity rapidly *via* the simultaneous formation of two carbon-carbon bonds in a chemo-, regio- and stereoselective manner is almost unrivalled, and is illustrated by the numerous reported applications of this reaction for the preparation of six-membered rings, including natural products. Historically, the use of quinones as dienophiles is highly significant, being the very first example investigated by Diels and Alder.¹ 1,4-benzoquinone and various quinone derivatives have been used in numerous well-known syntheses of natural products.^{1,2} In addition to their electron-deficient nature, which leads them to react with electron-rich or electron-neutral dienes, 1,4-quinones incorporate functional

groups which can be transformed after the Diels–Alder reaction,² and therefore facilitate the synthesis of complex molecules.³⁻⁸ Controlling the regioselectivity of cycloadditions with quinones is an essential task *en route* to the synthesis of these targets.¹ Lewis³ and Brønsted⁸ acid catalysts are known to improve the regioselectivity of cycloadditions with unsymmetrical quinones by coordination (or protonation) with the least sterically hindered or the most basic carbonyl group of the quinones.⁷ Some asymmetric catalysts have been reported to promote highly enantio- and regioselective reactions with quinones.⁹⁻¹¹ The regioselectivity of the Diels–Alder reaction can also be controlled by remote substituents in benzo-, naphtho- and 1,4-phenanthrenequinones.^{5,8,12,13} In those cases, Lewis acid catalysts are also used to improve the regioselectivity. The introduction of Cl or Br atoms (X) at the quinone's dienophilic double bond has been used with the double aim of controlling regioselectivity and recovering the quinone skeleton after the cycloaddition by elimination of HX.¹⁴ Sulfoxides^{15,16} and boronic acids⁸ have also been used to this end. With enantiomerically pure sulfinylquinones, we have reached excellent regio- and stereochemical control in the cycloadditions, *en route* to salvinorin A.^{17,18} The group of C. Carreño successfully applied this strategy to the synthesis of a number of complex molecules.¹⁹⁻²¹

Solvents play a crucial role in Diels-Alder reactions. They greatly influence the reaction rates, the regioselectivity as well as the *endo/exo* selectivity of cycloadditions.²²⁻²⁴ Solvents with a high hydrogen-bond-donating (HBD) ability, namely fluorinated alcohols, lead to selectivities that are comparable to those obtained when Lewis acids are used as catalysts.²⁵ In fact, 1,1,1,3,3,3-hexafluoroisopropanol (HFIP) is widely used as a reaction medium since it is a strong hydrogen bonding donor, but a weak acceptor and nucleophile. It has been shown to accelerate a variety of transformations,^{26,27} and has emerged as a remarkable solvent for [4 + 2] cycloaddition reactions.^{23,28,29}

To our knowledge, only few examples have been reported in which HFIP facilitates a cycloaddition using 1,4-quinones, among which one describes exclusive *endo*- and very high regioselectivity.^{27,30}

Results and Discussion

In the context of a total synthesis, we set out to explore the reactivity of sulfinylquinone **1a**, which had already been shown to be a convenient chiral starting material for the enantioselective synthesis of terpene natural products, towards moderately reactive dienes (**Figure 1**).¹⁸

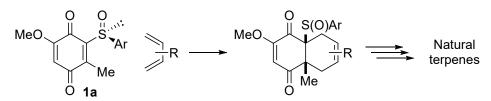


Figure 1. General strategy towards the synthesis of natural products.

We screened a variety of solvents in order to determine the optimal conditions in terms of reaction rate and stereoselectivity (**Table 1**). This screening is similar to the one performed by Carreño's group on a less substituted sulfinylquinone.³¹

Table 1. Time, conversions, yields and products ratios for the Diels-Alder reaction between sulfinylquinone 1a and cyclopentadiene 2a in different solvents at room temperature.

	MeO	O O S pTol Me O 1a	$ \begin{array}{c} 2a \\ (2 eq.) \\ Solvent \\ Time, rt $	+	D)pTol
Entry	Solvent	Time	Conversion ^[a] (%)	α:β ^[b]	Isolated Yield (%)
1	Benzene	10d	80	21:79	—
2	CHCl₃	5d	Quant.	32:68	74
3	CH_2CI_2	5d	Quant.	35:65	78
4	THF	18h	Quant.	—	—
5	Acetone	5d	Quant.	28:72	69
6	DMF	26h	Quant.	—	—
7	MeCN	5d	Quant.	30:70	70
8	DMSO	10h	Quant.	_	—
9	AcOH	2d	Quant.	64:36	75
10	HFIP	35 min	Quant.	88:12	66
11	EtOH	3d	Quant.	42:58	85
12	H ₂ O	5d	Quant.	93:7	86

^aBased on the ¹H NMR ratio of the starting material and the products. ^bBased on the ¹H NMR ratio of the products.

The first trials were run in aprotic solvents and the major cycloadduct was β -3a, corresponding to an approach of the diene 2a on the C3-*Si* face of the sulfinylquinone. The best stereoselectivity was observed in benzene (entry 1). More polar aprotic solvents gave less good stereoselectivities (entries 2, 3, 5 and 7).

On the other hand, when protic solvents were used (entries 9-12), the major isomer was the α -adduct (at the exception of ethanol, entry 11). This inversion of selectivity was also accompanied by a decrease of the reaction time. This phenomenon had been described in Carreño's work.³¹ Although they insisted on the importance of the solvent polarity, we hypothesized that the hydrogen bond between the solvent and the dienophile best explains this change of selectivity. The stronger a hydrogen bond donor the solvent is, the better the selectivity towards α -3a and the lower the reaction times. Among those results, we noticed that HFIP and water gave the highest diastereoselectivities (entries 10 and 12). Even though water gave the best selectivity, HFIP offered both a good selectivity and a very high reaction rate compared to the other solvents.

Among the screened solvents, THF, DMF, and DMSO (entries 4, 6, and 8) did not afford the expected cycloadducts but gave rise to the formation of addition products whose structure is so far elusive.

Given the remarkable results obtained in HFIP, we decided to further study its use as a solvent in Diels-Alder reaction of other quinones.

Study of the influence of HFIP as solvent on the reaction rate and selectivity of Diels-Alder reactions

In order to assess the effect of HFIP in those cycloadditions, differently substituted quinones (Figure 2) were engaged in Diels-Alder reactions.

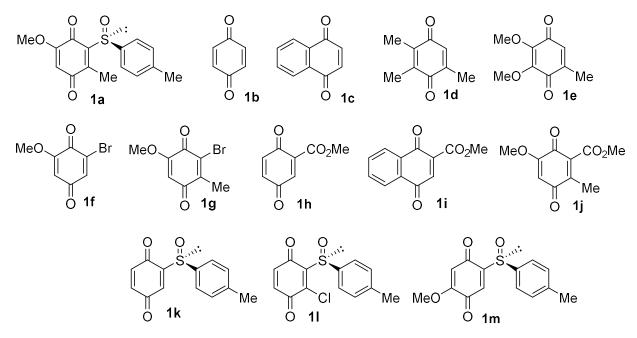
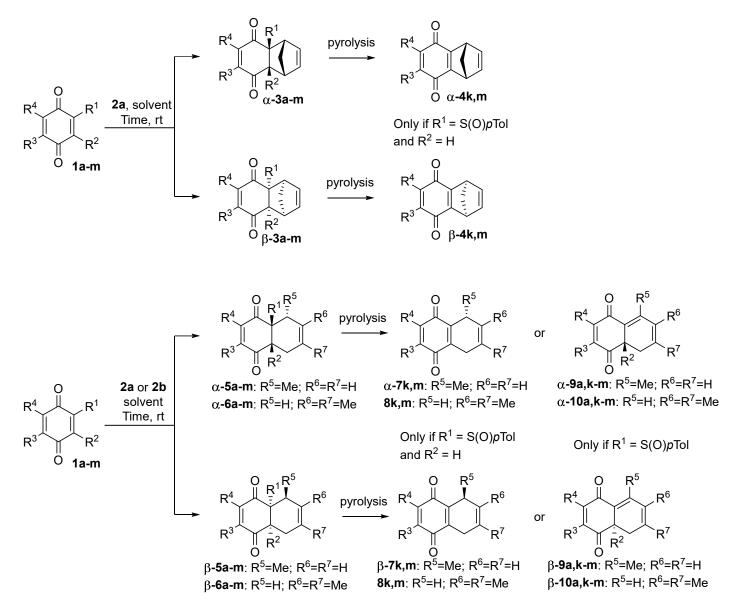


Figure 2. Structures of the quinones studied in this work.

We planned to make those quinones react with three different model dienes (cyclopentadiene **2a**, piperylene **2b**, and 2,3-dimethybutadiene **2c**) in both dichloromethane and HFIP. The different expected products are presented in **Scheme 1**.



Scheme 1. Diels-Alder reactions between quinones **1a-I** and dienes **2a-c** and cycloadducts thereof. Presentation of the possible products with sulfinylquinones **1a,k-m**.

In the case of the quinones **1b-j**, standard *endo*-selective Diels-Alder reactions are expected. However, when a sulfoxide is present in R^1 (**1a,k-m**), a pyrolysis reaction can occur after the cycloaddition. Indeed, some of the sulfinyl-containing cycloadducts are not stable at room temperature and may undergo a β -*syn* elimination if a hydrogen atom is properly placed on the same face as the sulfoxide moiety. The results obtained with quinones **1b-g** are presented in **Table 2**.

On first glance, it can be noted that the use of HFIP greatly decreased the reaction time for every reaction compared to the ones run in dichloromethane (from days to hours or minutes in some of the cases). The use of HFIP allowed for rather hindered quinones to reach a total conversion, as opposed to partial conversions (entries 11, 13, 15, 21, and 29) or total absence of reaction (entries 17, 23, and 27) observed in dichloromethane. However, the reaction of quinone **1g** with diene **2c** (entry 32), two very hindered partners, never reached completion, even in HFIP.

Entry	Quinone	Diene (eq.)	Solvent	Time	Products	Conversion ^a (%)	Isolated yield (%)
1	1b	2a (2)	CH_2CI_2	30 min	3b	Quant.	94
2	1b	2a (1)	HFIP	< 1 min	3b	Quant.	>98
3	1b	2b (2)	CH_2CI_2	6 d	5b	Quant.	92
4	1b	2b (2)	HFIP	< 1 min	5b	Quant.	97
5	1b	2c (2)	CH_2CI_2	8 d	6b	Quant.	80
6	1b	2c (2)	HFIP	5 min	6b	Quant.	96
7	1c	2a (2)	CH_2CI_2	3h	3c	Quant.	93
8	1c	2a (2)	HFIP	< 1 min	3c	Quant.	>98
9	1c	2b (2)	CH_2CI_2	14 d	5c	Quant.	>98
10	1c	2b (2)	HFIP	30 min	5c	Quant.	>98
11	1c	2b (2)	CH_2CI_2	>15 d	6c	68	59
12	1c	2b (2)	HFIP	40 min	6c	Quant.	95
13	1d	2a (2)	CH_2CI_2	>15 d	3d	68	60
14	1d	2a (2)	HFIP	2 h	3d	Quant.	>98
15	1d	2b (2)	CH_2CI_2	>15 d	5d	40	31
16	1d	2b (2)	HFIP	31 h	5d	Quant.	>98
17	1d	2c (2)	CH_2CI_2	>15 d	_	0	—
18	1d	2c (2)	HFIP	35h	6d	Quant.	>98
19	1e	2a (2)	CH_2CI_2	10 d	3e	Quant.	98
20	1e	2a (2)	HFIP	1 h	3e	Quant.	>98
21	1e	2b (2)	CH_2CI_2	>15 d	5e	35	23
22	1e	2b (2)	HFIP	19h	5e	Quant.	95
23	1e	2c (2)	CH_2CI_2	>15d	—	0	—
24	1e	2c (2)	HFIP	24h	6e	Quant.	70
25	1f	2a (2)	CH_2CI_2	2h	3f	Quant.	>98
26	1f	2a (2)	HFIP	< 1min	3f	Quant.	>98
27	1g	2a (2)	CH_2CI_2	>15 d	_	0	_
28	1g	2a (2)	HFIP	22h	3g	Quant.	>98
29	1g	2b (2)	CH_2CI_2	>15 d	5g	13	_
30	1g	2b (2)	HFIP	20h	5g	Quant.	>98
31	1g	2c (2)	CH_2CI_2	>15d	—	0	—
32	1g	2c (2)	HFIP	>15d	6g	55	36

Table 2. Reaction times, products, conversions and yields for the Diels-Alder reactions between quinones **1b-g** and dienes **2a-c** (equivalents of diene in parentheses) in dichloromethane and HFIP at room temperature.

^aBased on the ¹H NMR ratio of the starting material and the products in the crude mixture.

Without any surprise, the substituents on the quinone substrates greatly influence their reactivity. Compared to 1,4-benzoquinone **1b**, the addition of methyl or methoxy groups (**1d-g**) decreases the reaction rate due to both their electron-donating character and steric hindrance. Both are known to be major factors in Diels-Alder reactions.

On the other hand, when electron withdrawing groups are added (**1h-j**), the reactivity of the quinone is generally strongly increased (**Table 3**). For example, when quinone **1h** reacts with cyclopentadiene, the reaction is complete within a minute, even in dichloromethane.

Entry	Quinone	Diene (eq.)	Solvent	Time	Products	Conversion ^a (%)	Isolated yield (%)
1	1h	2 a (2)	CH_2CI_2	<1 min	3h	Quant.	88
2	1h	2 a (2)	HFIP	<1 min	3h	Quant.	92
3	1h	2b (2)	CH_2CI_2	1h	5h	Quant.	>98
4	1h	2b (2)	HFIP	<1 min	5h	Quant.	>98
5	1h	2c (2)	CH_2CI_2	100 min	6h	Quant.	>98
6	1h	2c (2)	HFIP	<1 min	6h	Quant.	98
7	1 i	2 a (2)	CH_2CI_2	10 min	3 i	Quant.	95
8	1i	2 a (2)	HFIP	<1 min	3 i	Quant.	97
9	1 i	2b (2)	CH_2CI_2	6h	5i	Quant.	>98
10	1i	2b (2)	HFIP	<1 min	5i	Quant.	>98
11	1 i	2c (2)	CH_2CI_2	18h	6i	Quant.	>98
12	1 i	2c (2)	HFIP	<1 min	6i	Quant.	>98
13	1j	2 a (2)	CH_2CI_2	15 d	3j	Quant.	85
14	1j	2 a (2)	HFIP	7h	3j	Quant.	82
15	1j	2b (2)	HFIP	8h	5j	Quant.	79
16	1j	2c (2)	HFIP	14h	6j	Quant.	82

Table 3. Reaction times, products, conversions and yields for the Diels-Alder reactions between quinones **1h-j** and dienes **2a-c** (equivalents of diene in parentheses) in dichloromethane and HFIP at room temperature.

^aBased on the ¹H NMR ratio of the starting material and the products in the crude mixture.

However, in that series, one example that caught our attention was the reactivity of quinone **1j** (entries 13-16). It is the only case showing different double bond selectivities between the reaction run in dichloromethane and in HFIP with dienes **2b** and **2c**, but gave the same expected cycloadduct with cyclopentadiene (**2a**). Both unexpected products are presented in **Table 5** and will be discussed in the next section.

In the case of sulfinylquinones **1a,k-m** (**Table 4**), the relationship between their structure and their reactivity is less obvious as they possess a rather bulky electron-withdrawing group. The main factor in those cases seems to be steric hindrance, as less substituted sulfinylquinones (**1k,l**) react rapidly (less than 24h with every diene) while **1a** needs days to achieve complete conversion in CH_2CI_2 . The reactivity of **1k**, **1l** and **1a** in dichloromethane was already known³¹⁻³⁴ and we compared those results to the ones in HFIP. For the cycloadditions involving quinones **1a** and **1k**, in dichloromethane, the β -adduct (either followed by pyrolysis or not) was the major one for all three dienes, when the latter reacted on the expected double bond (entries 1, 3, 5, and 7). A model explaining that selectivity with sulfinylquinones (invoking a specific orientation of the sulfinyl moiety, blocking one face or the other) had already been proposed by Carreño's group³⁵ and supported by Hanquet's group.¹⁷ When the solvent is replaced by HFIP, with cyclopentadiene, the selectivity is inverted towards the α -adduct (entry 2).

Entry	Quinone	Diene (eq.)	Solvent	Time	Products	Conv.ª (%)	α:β ratio	lsolated yield (%)
1	1a	2a (2)	CH_2Cl_2	5d	3 a	Quant.	35:65	93
2	1a	2 a (2)	HFIP	35 min	3a	Quant.	88:12	66
3 ¹⁷	1a	2b (2)	CH_2Cl_2	10d	9a	Quant.	<2:98<	90
4	1a	2b (2)	HFIP	2h	9a	Quant.	<5:95< ^b	79
5 ¹⁷	1a	2c (2)	CH_2CI_2	12d	α-10a + β- 6a	Quant.	10:90	81
6	1a	2c (2)	HFIP	24h	α-10a + β- 6a	Quant.	12:88 ^c	81
7 ³³	1k	2b (1)	CH_2Cl_2	20h	7k	Quant.	<3:97<	71
8	1k	2b (1)	HFIP	5 min	—	Quant.	—	d
9	1m	2 a (2)	CH_2CI_2	20 min	4m	Quant.	<5:95< ^{b,e}	36
10	1m	2a (2)	HFIP	<1 min	4m	Quant.	>95:5> ^{b,e}	46
11	1m	2b (2)	CH_2Cl_2	16 h	7m	Quant.	α << β ^{e,f}	59
12	1m	2b (2)	HFIP	3 min	7m	Quant.	$\alpha < \beta^{e,f}$	63

Table 4. Reaction times, products, conversions, selectivities and yields for the Diels-Alder reactions between sulfinylquinones **1a,k,m** and dienes **2a-c** (equivalents of diene in parentheses) in dichloromethane and HFIP at room temperature.

^aBased on the ¹H NMR ratio of the starting material and the products in the crude mixture. ^bBased on the ¹H NMR ratio of the non-pyrolyzed adducts in the crude mixture. ^cBased on the ¹H NMR ratio of the non-pyrolyzed α -adduct and the pyrolyzed β -adduct in the crude mixture. ^dNo product could be isolated, although the presence of thiosulfinate in the crude mixture suggests the formation of a cycloadduct followed by pyrolysis. ^eAssignment of the structure based on the selectivity for **1a**. ^fThe exact selectivity could not be determined.

We reasoned that a strong hydrogen bond between the solvent molecules and the solute might change the orientation of that sulfinyl group and, therefore, influence the approach of the diene. Surprisingly, acyclic dienes (**2b** and **2c**) did not show the same inversion of selectivity. Instead, the same selectivity as in dichloromethane was observed (entries 4 and 6). Such observations had already been made by Carreño's group by studying the reaction of diverse quinones with cyclopentadiene and piperylene in the presence of Lewis acids.³³ When they used a chelating Lewis acid (ZnBr₂), favoring the s-trans conformation and the approach of the diene on the opposite face of the quinone, an inversion of facial selectivity was observed compared to the reaction without catalyst or with a non-chelating Lewis acid (BF₃•OEt₂). However, with acyclic dienes, such as piperylene, the stereoselectivity was the same whether chelating or non-chelating Lewis acids were used. In order to rationalize those different behaviors, they postulated a significant difference in the transition state energies between cyclic and acyclic dienes, leading to the selection of one face or the other with sulfinylquinones in the presence of chelating Lewis acids.

Despite the presence of (*p*-tolyl) 4-methylbenzenesulfinothiolate in the crude mixture, suggesting the formation of the cycloadduct, followed by pyrolysis, we were not able to isolate and identify any Diels-Alder

adduct from the reaction between quinone **1k** and diene **2b**, neither in HFIP nor by reproducing Carreño's procedure,³³ and therefore could not assess the effect of the solvent in this particular case.

Finally, we tested quinone 1m that was never described in Diels-Alder reactions so far. When it was reacted with diene **2a** (entries 9 and 10), we obtained, after chromatography, the pyrolyzed product **4m**, both in dichloromethane or HFIP. However, the cycloaddition being quite fast in both solvents, we were able to analyze the cycloadducts by ¹H NMR before they pyrolyzed. Each one of them possessed a different spectrum with the presence of only one diastereoisomer, leading us to the conclusion that we may have obtained both α and β -adducts individually depending on the solvent we used. The opposite optical rotations for each sample after pyrolysis confirmed that hypothesis. We suspected that, as for quinone 1a, the product formed in dichloromethane is β -4m and the one obtained in HFIP is α -4m, corresponding to an inversion of selectivity, as observed for quinone **1a** with cyclopentadiene. When the same quinone was reacted with diene **2b** (entries 11 and 12), the cycloadduct 5m could not be observed, probably due to a rather fast pyrolysis and we isolated 7m as product of that reaction. Although we did not assess the stereoselectivity obtained from both reactions, we measured the specific optical rotations of both samples; +100.9° for dichloromethane and +85.1° for HFIP. We assumed, for the same reasons as described earlier, that the major adduct obtained in dichloromethane was the β -isomer (possessing a positive optical rotation). The relatively high positive optical rotation measured for the HFIP sample, would indicate that, although the selectivity was slightly decreased, the β -adduct remained the major one, just as observed with quinone **1a**.

Although the involvement of strong hydrogen bonds is consistent with the spectacular acceleration of the reactions, its influence on the diastereoselectivity of the Diels-Alder reactions with sulfinylquinones remains unclear.

Unexpected outcomes of the Diels-Alder reactions

Some of the cycloadducts and their pyrolysis products (in the case of quinones **1k-m**) are not stable or do not react as expected. The reactions that led to unexpected products are presented in **Table 5**.

When benzoquinone **1b** was reacted with two equivalents of cyclopentadiene (**2a**) in HFIP at room temperature, the *trans* double cycloaddition was reached in forty minutes (entry 1). In dichloromethane, thirty minutes were needed to reach the mono-cycloaddition. In order to obtain a single addition with **1b** in HFIP, only one equivalent of cyclopentadiene must be used (**Table 2**, entry 2). Next, when bromoquinone **1f** was used with acyclic dienes **2b** and **2c** (entries 2-5), even though the reactions were much faster in HFIP than in dichloromethane, the cycloaddition products could not be isolated. Any attempt to dry the crude mixture led to the degradation of the products. We identified them as being naphthoquinone derivatives coming from the elimination of bromide followed by oxidative aromatization.

In order to obtain those products more cleanly, we treated the cycloadducts with Et₃N to control the elimination process (HFIP was removed and replaced by dichloromethane for that step). We were then able to isolate naphthoquinones **12** and **13** in acceptable yields. As explained for quinone **1j**, the reactions in dichloromethane and HFIP did not give the same products for dienes **2b** and **2c**. In dichloromethane, not only the reaction did not occur on the expected double bond, but it also gave products which were not Diels-Alder cycloadducts. Through ¹H-¹³C correlation NMR experiments, we determined the structure to be the result of a [2+2]-cycloaddition of the diene on the more electron-rich double bond of the quinone. The relative configurations were determined by a series of n.O.e experiments (**Figure 3**).

Entry	Quin.	Diene (eq.)	Solv.	Time	Products	Conv.ª (%)	Ratio ^b	Yield (%)
1	1b	2 a (2)	HFIP	40 min		Quant.	_	93
2	1f	2b (2)	CH_2Cl_2	24h	O Me MeO	Quant.	_	74
3	1f	2b (2)	HFIP	3 min	0 12	Quant.	_	71
4	1f	2c (2)	CH_2Cl_2	42h	O MeO, Me	Quant.	_	75
5	1f	2c (2)	HFIP	10 min	O 13 Me	Quant.	_	72
6	1j	2b (2)	HFIP	>15 d		54	_	50
7	1j	2c (2)	HFIP	>15 d	Me O CO ₂ Me Me O CO ₂ Me Me O T5	30	_	24
8	1k	2 a (1)	CH_2Cl_2	1h		Quant.	68:32 ^c	89
9	1k	2 a (1)	HFIP	<1 min		Quant.	77:23 ^c	78
10	1k	2c (1)	CH_2Cl_2	20h	O Me	Quant.	—	11
11	1k	2c (1)	HFIP	5 min	Me O 17	Quant.	—	15
12	11	2 a (2)	CH_2Cl_2	1h		Quant.	56:44 ^c	75
13	11	2 a (2)	HFIP	<1 min	$ \begin{array}{c} \begin{array}{c} \begin{array}{c} \begin{array}{c} \begin{array}{c} \end{array} \\ \end{array} \\ \end{array} \\ \begin{array}{c} \end{array} \\ \end{array} \\ \begin{array}{c} \end{array} \\ \begin{array}{c} \end{array} \\ \end{array} \\ \begin{array}{c} \end{array} \\ \end{array} \\ \begin{array}{c} \end{array} \\ \end{array} \\ \end{array} \\ \begin{array}{c} \end{array} \\ \end{array} \\ \end{array} \\ \end{array} \\ \begin{array}{c} \end{array} \\ \end{array} \\ \end{array} \\ \end{array} \\ \end{array} \\ \end{array} \\ \end{array} $ } \\ \end{array} } \\ \end{array} } \\ \end{array} \\ \end{array} } \\ \end{array} \\ \end{array} } \\ \end{array} } \\ \end{array} } \\ \end{array} \\ \end{array} } \\ } \\ \end{array} } \\ \end{array} } \\ \end{array} } \\ \end{array} } \\ } \\ } \\ \end{array} } \\ } \\ } } \\ } \\ \end{array} } \\ \end{array} } \\ } \\ \end{array} } \\ \end{array} } \\ } \\ \end{array} } \\ \end{array} } \\ \end{array} } \\ \end{array} } \\ } } \\ } } \\ } } \\ } } \\ } } \\ } } \\ } } } } } } } } } }	Quant.	77:23 ^c	72
14	11	2b (2)	CH_2Cl_2	20h		Quant.	—	—
15	11	2b (2)	HFIP	10 min	Complex mixture	Quant.	—	_
16	11	2c (2)	CH_2CI_2	20h	Me H S S PTOI Me H S S PTOI	Quant.	79:21 ^c	90
17	11	2c (2)	HFIP	10 min	Me H Cl Me H Cl Oβ-19	Quant.	39:61 ^c	82
18	1m	2c (2)	CH_2Cl_2	22h	O Me	Quant.	_	53
19	1m	2c (2)	HFIP	3 min	MeO 13 Me	Quant.	—	56

Table 5. Results for the Diels-Alder reactions that did not lead to the standard cycloadducts and pyrolysis products presented in **Scheme 1**.

^aBased on the ¹H NMR ratio of the starting material and the products in the crude mixture. ^bBased on the ¹H NMR ratio of the products in the crude mixture. ^cAssignment of the structure as proposed in Carreño's work.

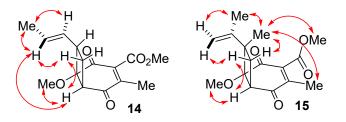


Figure 3. Tridimensional representation of products 14 and 15 and n.O.e correlations.

Even though this quinone presents a strong electron-withdrawing group, and should behave as **1h** and **1i**, it also presents a methoxy group and a methyl group, which both disfavor the standard Diels-Alder reaction by electron donation and steric hindrance, respectively. As seen in its X-ray structure (**Figure 4**), the ester moiety of **1j** is 53.98° out of the quinone plane, probably due to an electrostatic repulsion between both oxygen atoms of the quinone carbonyl and the ester group, as well as steric hindrance caused by the methyl group.

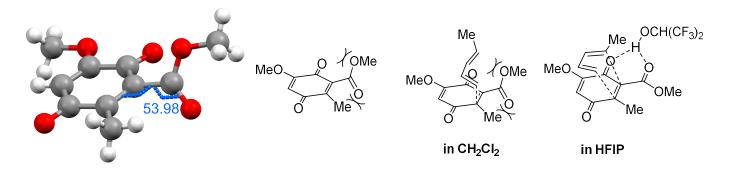


Figure 4. X-ray structure of quinone **1***j*, torsion angle between the ester group and the quinone plane, and representation of the supposed approaches of an acyclic diene in dichloromethane and in HFIP.

Assuming the conformation in apolar and aprotic solvent (such as dichloromethane) is similar to the one in the solid state, the out-of-plane conformation of the ester reduces its electron-withdrawing effect, decreasing the reactivity of that double bond in a Diels-Alder reaction. We also supposed that, being almost perpendicular to the quinone plane, the ester group, combined with the methyl group, causes a significant steric hindrance, disfavoring the approach of a diene on that double bond (**Figure 4**). However, as can be seen in **Table 3**, the expected Diels-Alder reaction with cyclopentadiene (**2a**) (entry 13) took place, albeit very slowly. We supposed that the forced s-*cis* conformation of **2a** increases its reactivity enough to outweigh the steric hindrance.

Due to the strong hydrogen bond donation of HFIP, the ester group could be brought back into the quinone plane (as shown in **Figure 4**), increasing its electron-withdrawing effect and decreasing its steric hindrance, thereby increasing the reactivity of the quinone double bond. Indeed, reactions with dienes **2b** and **2c** in HFIP gave the expected cycloadducts and the reactions for all three dienes **2a-c** were complete within hours (**Table 3**, entries 14-16).

A similar phenomenon as for quinone **1f** was observed with sulfinylquinone **1k** and diene **2c** (entries 10 and 11). As described by Carreño's group,³³ after the formation of the cycloadduct, the latter undergoes a pyrolysis followed by aromatization. Unfortunately, the cycloadduct could not be observed and the stereoselectivity could not be determined as an achiral product (**17**) was formed. Given the poor yields, this product may not be the major one, but no others were isolated.

The same observation was made for quinone **1m** reacting with diene **2c** (entries 18 and 19). After the cycloaddition, the pyrolysis process most probably occurred on the ring junction (leading to intermediate **8m**), followed by an oxidative aromatization leading to compound **13** in moderate yields.

Another unusual observation was made with quinone **1k** reacting with diene **2a** (entries 8 and 9) and quinone **1l** reacting with dienes **2a** and **2c** (entries 12, 13, 16 and 17). Counterintuitively, the Diels-Alder reaction occurred on the more electron-rich double bond. This phenomenon was already described in Carreño's work who studied the effect of different parameters on the selectivity of those reactions.^{32,34} In the case of quinone **1k**, they observed a preference for the α -adduct that was reinforced when the reaction occurred in protic solvents. As expected, when the reaction is run in HFIP, not only the reaction rate, but also the selectivity towards the α -product, increase.

In the case of the reaction of quinone **1I** with cyclopentadiene (**2a**), a similar selectivity was observed towards the α -adduct and reinforced in HFIP (based on the structural assignment proposed by Carreño's group³⁴). When the same quinone was reacted with diene **2c**, one diastereoisomer stood out and was assigned as the α -adduct in Carreño's work, in agreement with the stereoselectivities observed so far for those particular examples.³⁴ But when the reaction is run in HFIP, an inversion of selectivity, supposedly towards the β -adduct, occurred. These last results confirm that the stereoselectivities observed for sulfinylquinones are far from trivial. Even though the models proposed up to now seem to give rational explanation for the observed selectivity in aprotic solvents, the ones proposed for reactions in protic solvents do not apply to every example presented in this work.

Finally, the reaction between quinone **1I** and diene **2b** (entries 14 and 15) was rapidly finished in both dichloromethane (twenty hours) and HFIP (ten minutes), but complex mixtures of isomers were obtained and we were not able to isolate the different constituents nor to identify them.

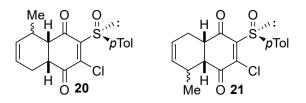


Figure 5. Proposed structures of the products obtained from the reaction between quinone 1I and diene 2b.

We suppose that the reaction occurred on the least hindered double bond (as for dienes **2a** and **2c** reacting with **1**) and that two regioisomers (**20** and **21**, **Figure 5**) were formed as the regioselectivity on that bond is poorly controlled. This is supported by the observation of the mass of the expected cycloadducts by HRMS in the crude reaction mixtures (HRMS (ESI+) for $[M+H]^+$ calc.: 349.0660, found: 349.0656).

Limitation of the use of HFIP

Although HFIP showed attractive properties in Diels-Alder reactions with quinones, its use cannot be extended to all dienes. One major limitation comes from its relatively high acidity. We tried to react sulfinylquinone **1a** with oxygenated dienes, such as Danishefsky's diene or 2-trimethylsilyloxybutadiene, but the only reaction occurring was the cleavage of the silyl enol ether group, leading to the ketone. However, this does not represent a major drawback, since both dienes are quite reactive, even in apolar solvents.

We also observed that at temperatures of and above 30°C, a clear precipitate was forming but the Diels-Alder reaction was not occurring. We suspected a polymerization of the diene.

The sensitivity of the reactants to acidic media should be then taken into account before attempting to use HFIP as solvent.

Conclusions

In summary, we have shown that the use of HFIP as solvent could greatly accelerate Diels-Alder reactions of quinones, thanks to its strong hydrogen bond donating ability. We could reach complete conversion in many cases at room temperature for reactions that otherwise needed higher temperatures and longer reaction times to be complete. Therefore, reactions that are inconveniently slow (or even not observed at all) in traditional solvents can be run in minutes or hours in HFIP. HFIP also showed the capacity to favor Diels-Alder reactions where other apolar and aprotic solvents gave other unexpected outcomes, such as [2+2]-cycloadducts.

We could also highlight the impact of HFIP on the stereoselectivity observed for sulfinylquinones. It was observed that the selectivities obtained with cyclopentadiene reacting on the sulfoxide-bearing double bond were inverted between dichloromethane and HFIP, whereas acyclic dienes conserved the same facial selectivity. It was then concluded that the models proposed so far to explain the selectvities obtained in apolar solvents were not sufficient in the case of protic solvents.

Finally, we have also shown that HFIP may change the selectivity between the double bonds of the quinone, restoring the expected reactivity. The above findings establish that HFIP is a solvent of choice to accelerate moderately or very slow Diels-Alder reactions whilst assuring high levels of regio- and diasteroselectivity.

Experimental Section

General: Reagents and solvents were purchased as reagent grade and used without further purification, at the exception of cyclopentadiene **2a**, which is commercially available under its dimer form. The monomer was freshly distilled after the cracking of the dimer. THF and dichloromethane were purified and dried using an MBraun SPS Compact solvent purification system. Column chromatography: silica gel 60 (230-400 mesh, 0.040-0.063 mm). Demetallated silica gel was prepared according to a published procedure.³⁶ Thin Layer Chromatography (TLC) was performed on aluminum sheets coated with silica gel 60 F₂₅₄ Merck (unless otherwise stated), visualization by UV light, KMnO₄ stain, or *p*-anisaldehyde stain followed by heating. NMR spectra (¹H and ¹³C) were recorded on a Jeol JNM 400 MHz or 500 MHz (¹H NMR at 400 MHz or 500 MHz and ¹³C NMR at 100 MHz or 125 MHz spectrometer). Chemical shifts are reported in ppm with the solvent resonance at δ 7.26 ppm for CDCl₃ and 7.16 ppm for C₆D₆ in ¹H spectra, and relative to the central CDCl₃ resonance δ 77.16 ppm for CDCl₃ and the central resonance at δ 128.06 ppm for C₆D₆ in ¹³C spectra, unless stated otherwise. NMR data are reported as (s = singlet, d = doublet, t = triplet, q = quartet, m = multiplet, br = broad; coupling constant(s) in Hz; integration). Optical rotations were measured using a MCP200 Polarimeter (Anton Paar). The solutions were prepared using analytical grade solvents and concentrations (c) are given in g/100 mL.

Synthesis of quinones

(+)-(*S*)-5-methoxy-2-methyl-3-(*p*-tolylsulfinyl)cyclo-hexa-2,5-diene-1,4-dione (1a): Compound 1a was synthesized according to the procedure of Hanquet *et al.*^{17,18}; R_f (5/5 cyclohex./AcOEt): 0.43; m_p: 130-132°C; $[\alpha]_D^{20}$ (c = 1.0, CH₂Cl₂): +469.4°; ¹H NMR (500 MHz, CDCl₃) δ 7.64 (2H, d, *J* = 8.1 Hz, 2 × C<u>H^{*p*-tolyl</sub></u>), 7.29 (2H, d, *J* = 8.1 Hz, 2 × C<u>H^{*p*-tolyl</sub></sub>), 5.96 (1H, s, MeOCC<u>H</u>), 3.79 (3H, s, MeO), 2.50 (3H, s, Me^{quinone}), 2.39 (3H, s, ArMe^{*p*-tolyl}); ¹³C</u>}</u>}

NMR (125 MHz, CDCl₃) δ 185.37, 179.30, 157.96, 148.23, 144.67, 141.89, 139.48, 130.24, 125.02, 108.06, 56.68, 21.54, 9.55.

2,3,5-trimethylcyclohexa-2,5-diene-1,4-dione (1d): A solution of CAN (27.9 g, 50.9 mmol) in water (150 mL) was added to solution of 2,3,5-trimethylhydroquinone (3.07 g, 20.2 mmol) in acetonitrile (300 mL). After ten minutes at room temperature, the acetonitrile was evaporated and the aqueous residue was extracted with dichloromethane. The organic phase was washed with water and brine and dried over MgSO₄. It was filtered and the solvents evaporated *in vacuo* to give **1d** (2.00 g, 66%) as a yellow solid which was used without any further purifications; R_f (6/4 cyclohex./AcOEt): 0.64; m_p: 34-36°C; ¹H NMR (500 MHz, CDCl₃) δ 6.54 (1H, q, *J* = 1.6 Hz, MeCC<u>H</u>), 2.02 (3H, d, *J* = 1.6 Hz, MeCCH), 2.01 (3H, dd, *J* = 2.3, 1.2 Hz, MeCCMe), 1.99 (3H, dd, *J* = 2.3, 1.2 Hz, MeCC<u>Me</u>); ¹³C NMR (125 MHz, CDCl₃) δ 188.01, 187.63, 145.45, 141.02, 140.85, 133.19, 16.00, 12.47, 12.17.

2,3-dimethoxy-5-methyl-cyclohexa-2,5-diene-1,4-dione (1e): A solution of CAN (6.63 g, 12.1 mmol) in water (75 mL) was added to a solution of 1,2,3,4-tetramethoxy-5-methylbenzene (1.01 g, 4.77 mmol) in acetonitrile (75 mL). After twenty minutes at room temperature the acetonitrile was evaporated and the aqueuous residue was extracted with dichloromethane. The organic phase was washed with water and brine and dried over MgSO₄. The solution was filtered and the solvents evaporated *in vacuo* to give **1e** (815 mg, 94%) as a red solid which was used without any further purifications; R_f (7/3 cyclohex./AcOEt): 0.56; m_p: 58-60°C; ¹H NMR (500 MHz, CDCl₃) δ 6.43 (1H, q, J = 1.6 Hz, MeCC<u>H</u>), 4.02 (3H, s, <u>Me</u>O), 3.99 (3H, s, <u>Me</u>O), 2.03 (3H, d, J = 1.6 Hz, <u>Me</u>CCH); ¹³C NMR (500 MHz, CDCl₃) δ 184.56, 184.34, 145.16, 144.98, 144.19, 131.43, 61.40, 61.33, 15.62.

2-bromo-6-methoxycyclohexa-2,5-diene-1,4-dione (1f): A solution of CAN (12.7 g, 23.2 mmol) in water (150 mL) was added to a solution of 2-bromo-6-methoxybenzene-1,4-diol³⁷ (2.01 g, 9.19 mmol) in acetonitrile (150 mL). After one hour at room temperature, the acetonitrile was evaporated and the aqueous residue was extracted with dichloromethane. The organic phase was washed with water and brine and dried over MgSO₄. The solution was filtered and the solvent evaporated. The crude was recrystallized in boiling ethanol to give **1f** (1.64 g, 72%) as orange needles; R_f (6/4 cyclohex./AcOEt): 0.37; m_p: 167-169°C; ¹H NMR (500 MHz, CDCl₃) δ 7.20 (1H, d, *J* = 2.3 Hz, BrCC<u>H</u>), 5.96 (1H, d, *J* = 2.3 Hz, MeOCC<u>H</u>), 3.85 (3H, s, MeO); ¹³C NMR (125 MHz, CDCl₃) δ 184.76, 174.67, 158.38, 138.61, 134.39, 107.76, 56.95.

3-bromo-5-methoxy-2-methylcyclohexa-2,5-diene-1,4-dione (1g): A solution of CAN (26.3 g, 48.2 mmol) in water (250 mL) was added to a solution of 3-bromo-1,2,5-trimethoxy-4-methylbenzene¹⁷ (5.00 g, 19.2 mmol) in acetonitrile (250 mL). After thirty minutes at room temperature, the acetonitrile was evaporated and the aqueous residue was extracted with dichloromethane. The organic phase was washed with water and brine and dried over MgSO₄. The solution was filtered and the solvent evaporated. The crude was recrystallized in boiling ethanol to give **1g** (4.06 g, 92%) as yellow needles; R_f (5/5 cyclohex./AcOEt): 0.54; m_p: 101-104°C; ¹H NMR (500 MHz, CDCl₃) δ 5.96 (1H, s, MeOCC<u>H</u>), 3.84 (3H, s, <u>Me</u>O), 2.23 (3H, s, <u>Me</u>CCBr); ¹³C NMR (125 MHz, CDCl₃) δ 184.11, 174.74, 158.42, 146.78, 133.13, 107.39, 56.82, 17.23; HRMS (ESI+): for [M+H]⁺ calc.: 230.9657, found: 230.9651.

Methyl 3,6-dioxocyclohexa-1,4-diene-1-carboxylate (1h):

Methyl 2,5-dihydroxybenzoate: A solution of 2,5-dihydroxybenzoic acid (10.0, 65.1 mmol) and H₂SO₄ (5 mL) in methanol (70 mL) was refluxed overnight. The methanol was removed and replaced by dichloromethane. The organic phase was washed with water and a saturated solution of NaHCO₃ and dried over Na₂SO₄. The solution

was filtered and the solvents evaporated to give methyl 2,5-dihydroxybenzoate (9.70 g, 89%) as a white solid; R_f (7/3 PhMe/AcOEt): 0.60; m_p: 89-92°C; ¹H NMR (500 MHz, CDCl₃) δ 7.24 (1H, d, J = 3.3 Hz, MeO₂CCC<u>H</u>), 6.99 (1H, dd, J = 9.0, 3.3 Hz, middle aromatic <u>H</u>), 6.84 (1H, d, J = 9.0 Hz, third aromatic <u>H</u>), 3.89 (3H, s, CO₂<u>Me</u>); ¹³C NMR (125 MHz, CDCl₃) δ 170.37, 155.34, 148.29, 124.26, 118.41, 114.85, 112.24, 52.47.

*Methyl 3,6-dioxocyclohexa-1,4-diene-1-carboxylate (***1***h):* A solution of methyl 2,5-dihydroxybenzoate (2.00 g, 11.9 mmol), MgSO₄ (4.10 g, 34.1 mmol) and Ag₂O (4.06 g, 17.5 mmol) in diethyl ether (20 mL) was stirred four hours at room temperature. The solution was filtered over Celite[®] and the solvent evaporated to give **1***h* (1.88 g, 95%) as an orange solid which was used without any further purifications; R_f (7/3 PhMe/AcOEt): 0.65; m_p: 51-52°C; ¹H NMR (500 MHz, CDCl₃) δ 7.11 (1H, dd, *J* = 2.0, 0.5 Hz, <u>H</u>CCH), 6.83 (1H, d, *J* = 2.0 Hz, HCC<u>H</u>), 6.82 (1H, d, *J* = 0.5 Hz, MeO₂CCC<u>H</u>), 3.91 (3H, s, CO₂<u>Me</u>); ¹³C NMR (125 MHz, CDCl₃) δ 186.95, 183.11, 163.27, 137.14, 137.07, 136.70, 136.28, 53.28.

Methyl 1,4-dioxonaphthalene-2-carboxylate (1i): Compound **1i** was synthesized according to the procedure of Lee *et al.*³⁸; R_f (7/3 cyclohex./AcOEt): 0.47; m_p: 88-90°C; ¹H NMR (500 MHz, CDCl₃) δ 8.15-8.08 (1H, m, aromatic C<u>H</u>), 8.07-8.04 (1H, m, aromatic C<u>H</u>), 7.83-7.74 (2H, m, 2 × aromatic C<u>H</u>), 7.26 (1H, s, MeO₂CCC<u>H</u>); ¹³C NMR (125 MHz, CDCl₃) δ 184.68, 181.24, 163.91, 139.54, 138.45, 134.70, 134.38, 131.88, 131.69, 127.14, 126.42, 53.27.

Methyl 5-methoxy-2-methyl-3,6-dioxocyclohexa-1,4-diene-1-carboxylate (1j):

Methyl 2,3,5-trimethoxy-6-methylbenzoate: A solution of hexyllithium (2.3 M in hexanes, 6.5 mL, 15.0 mmol) was added to a solution of 3-bromo-1,2,5-trimethoxy-4-methylbenzene¹⁷ (3.06 g, 11.7 mmol) in dry THF (100 mL) cooled down to -78°C. After ten minutes, methyl chloroformate (1.2 mL, 15.5 mmol) was added dropwise and the reaction mixture was allowed to warm up to room temperature. After one hour, the mixture was cooled down to 0°C, quenched with distilled water and diluted with diethyl ether. The phases were separated, the organic phase was dried over Na₂SO₄ and the solvents were evaporated. The crude mixture was purified by flash chromatography on silica gel (95/5 cyclohex./AcOEt) to give the title compound (2.33 g, 83%) as a white powder. R_f (8/2 cyclohex./AcOEt): 0.36; m_p: 51-53°C; ¹H NMR (500 MHz, CDCl₃) δ 6.52 (1H, s, MeOCC<u>H</u>), 3.92 (3H, s, CO₂<u>Me</u>), 3.87 (3H, s, ArO<u>Me</u>), 3.81 (3H, s, ArO<u>Me</u>), 3.80 (3H, s, ArO<u>Me</u>), 2.06 (3H, s, Ar<u>Me</u>); ¹³C NMR (125 MHz, CDCl₃) δ 168.46, 154.20, 151.00, 139.57, 130.39, 115.71, 98.92, 61.84, 56.53, 56.36, 52.39, 12.23.

Methyl 5-methoxy-2-methyl-3,6-dioxocyclohexa-1,4-diene-1-carboxylate (**1***j*): A solution of CAN (12.91 g, 23.5 mmol) in water (100 mL) was added to a solution of Methyl 2,3,5-trimethoxy-6-methylbenzoate (2.24 g, 9.33 mmol) in acetonitrile (100 mL). After fifteen minutes, acetonitrile was evaporated and the aqueous phase was extracted with dichloromethane. The organic phase was then dried over Na₂SO₄ and the solvents were evaporated. The crude mixture was dissolved in a minimum of dichloromethane and the product was precipitated by the addition of pentane. The yellow precipitate was filtrated, washed with pentane and dried under vacuum to give the title compound (1.62g, 83%) as a bright yellow powder. R_f (7/3 cyclohex./AcOEt): 0.38; m_p: 98-100°C; ¹H NMR (500 MHz, CDCl₃) δ 5.98 (1H, s, MeOCC<u>H</u>), 3.92 (3H, s, CO₂<u>Me</u>), 3.83 (3H, s, ArO<u>Me</u>), 2.06 (3H, s, MeO₂CCC<u>Me</u>); ¹³C NMR (125 MHz, CDCl₃) δ 186.42, 178.65, 164.48, 158.14, 143.44, 135.81, 107.71, 56.58, 53.00, 13.59; HRMS (ESI+): for [M+Na]⁺ calc.: 233.0420, found: 233.0412. Crystals for quinone **1j** were obtained by slow evaporation from dichloromethane at room temperature.

(+)-(S)-2-(p-tolylsulfinyl)cyclohexa-2,5-diene-1,4-dione (1k):

Compound **1k** was synthesized according to the procedure of Carreño *et al.*³²; R_f (5/5 cyclohex./AcOEt): 0.63; m_p: 124-126°C; $[\alpha]_D^{20}$ (c = 1.0, CHCl₃): +1011°; ¹H NMR (400 MHz, CDCl₃) δ 7.66 (2H, d, *J* = 8.1 Hz, 2 × C<u>H</u>^{*p*-tolyl}), 7.43 (1H, d, *J* = 2.5 Hz, ArS(O)CC<u>H</u>^{quinone}), 7.29 (2H, d, *J* = 8.1 Hz, 2 × C<u>H</u>^{*p*-tolyl}), 6.79 (1H, dd, *J* = 10.1, 2.5 Hz,

HCC<u>H</u>^{quinone}), 6.71 (1H, d, *J* = 10.1 Hz, <u>H</u>CCH^{quinone}), 2.39 (3H, s, Ar<u>Me^{*p*-tolyl</sub>); ¹³C NMR (100 MHz, CDCl₃) δ 185.23, 183.71, 155.46, 143.09, 138.31, 137.53, 136.56, 131.69, 130.39, 125.94, 21.62.</u>}

(+)-(*S*)-2-chloro-3-(*p*-tolylsulfinyl)cyclohexa-2,5-diene-1,4-dione (1l): Compound 1k was synthesized according to the procedure of Carreño *et al.*³⁴; R_f (5/5 cyclohex./AcOEt): 0.41; m_p: 138-140°C; $[\alpha]_D^{20}$ (c = 1.0, CHCl₃): +638°; ¹H NMR (500 MHz, CDCl₃) δ 7.72 (2H, d, *J* = 8.2 Hz, 2 × C<u>H</u>^{*p*-tolyl}), 7.33 (2H, d, *J* = 8.2 Hz, 2 × C<u>H</u>^{*p*-tolyl}), 6.91 (1H, d, *J* = 10.1 Hz, C<u>H</u>^{quinone}), 6.78 (1H, d, *J* = 10.1 Hz, C<u>H</u>^{quinone}), 2.40 (3H, s, Ar<u>Me</u>^{*p*-tolyl}); ¹³C NMR (125 MHz, CDCl₃) δ 181.27, 177.91, 146.28, 143.71, 142.61, 138.03, 130.34, 125.17, 21.63.

(+)-(S)-2-methoxy-5-(p-tolylsulfinyl)cyclohexa-2,5-diene-1,4-dione (1m):

1-bromo-2,5-bis(ethoxymethoxy)-4-methoxybenzene: To an ice bath (0°C) cooled down solution of 2-bromo-5methoxybenzene-1,4-diol³⁹ (2.50 g, 11.4 mmol) and BnEt₃NCl (267 mg, 1.17 mmol) in dry THF (25 mL) was added NaOH (2.761 g, 69.0 mmol) and ethoxymethyl chloride (4.2 mL, 45.3 mmol). The solution was stirred one hour at 0°C and one hour at room temperature. It was then poured in water (25 mL). After ten minutes, the phases were separated, the organic layer was washed with brine and dried over MgSO₄. It was filtered and the solvent was evaporated. The crude was chromatographied on silica gel (9/1 cyclohex./AcOEt) to give the title compound (2.81 g, 73%) as a yellowish oil; R_f (7/3 cyclohex./AcOEt): 0.57; ¹H NMR (500 MHz, CDCl₃) δ 7.32 (1H, s, BrCC<u>H</u>), 6.82 (1H, s, MeOCC<u>H</u>), 5.22 (2H, s, MeCH₂OC<u>H₂OC</u>), 5.18 (2H, s, MeCH₂OC<u>H₂OA</u>), 3.84 (3H, s, <u>MeO</u>), 3.84 (2H, q, *J* = 7.1 Hz, MeC<u>H₂OCH₂O</u>), 3.80 (2H, q, *J* = 7.1 Hz, MeC<u>H₂OCH₂O</u>), 1.24 (3H, t, *J* = 7.1 Hz, <u>MeCH₂OCH₂O</u>), 1.23 (3H, t, *J* = 7.1 Hz, <u>MeCH₂OCH₂O</u>); ¹³C NMR (125 MHz, CDCl₃) δ 150.08, 149.57, 142.26, 121.41, 102.72, 102.60, 95.00, 94.92, 64.68, 64.57, 56.27, 15.22, 15.18.

(-)-(S)-1,4-bis(ethoxymethoxy)-2-methoxy-5-(p-tolylsulfinyl)benzene: A solution of Hexyllithium (2.3 M in hexane, 2.7 mL, 6.21 mmol) was added to a solution of 1-bromo-2,5-bis(ethoxymethoxy)-4-methoxybenzene (2.06 g, 6.15 mmol) in dry THF (60 mL) cooled down to -78°C. After thirty minutes at -78°C, the lithium solution was quickly cannulated over a solution of menthyl (-)-S(S)-p-tolylsulfinate⁴⁰ (1.88 g, 6.38 mmol) in dry THF (60 mL) cooled down to -78°C. The final mixture was stirred one hour at -78°C, one hour at room temperature and quenched with saturated NH₄Cl. The phases were separated and the organic layer was washed with brine and dried over MgSO₄. It was filtered and the solvent was evaporated. The crude was chromatographied over silica gel (8/2 to 6/4 cyclohex./AcOEt) to give the title compound (1.67 g, 69%) as a yellowish oil; Rf (7/3 cyclohex./AcOEt): 0.11; [α]_D²⁰ (c = 1.0, CHCl₃): -75.2°; ¹H NMR (500 MHz, CDCl₃) δ 7.57 (1H, s, ArS(O)CCH), 7.55 (2H, d, J = 8.1 Hz, CH^{p-tolyl}), 7.21 (2H, d, J = 8.1 Hz, CH^{p-tolyl}), 6.73 (1H, s, MeOCCH), 5.21 (2H, dd, AB, J_{AB} = 6.6 Hz, $\Delta v_{AB} = 10.7 \text{ Hz}, \text{ MeCH}_2\text{OCH}_2\text{O}), 5.14 (2\text{H}, \text{dd}, A'B', J_{A'B'} = 7.1 \text{ Hz}, \Delta v_{A'B'} = 19.2 \text{ Hz}, \text{MECH}_2\text{OCH}_2\text{O}), 3.84 (3\text{H}, \text{s}, \text{MeO}),$ 3.75 (2H, q, J = 7.1 Hz, MeCH₂OCH₂O), 3.58 (2H, ddq, CDX, J_{CD} = 9.6 Hz, J_{CX} = J_{DX} = 7.1 Hz, Δv_{CD} = 45.2 Hz, MeCH₂OCH₂O), 2.34 (3H, s, ArMe^{p-tolyl}), 1.19 (3H, t, J = 7.1 Hz, MeCH₂OCH₂O), 1.15 (3H, dd, CDX, J_{CX} = J_{DX} = 7.1 Hz, <u>Me</u>CH₂OCH₂O); ¹³C NMR (125 MHz, CDCl₃) δ 153.43, 149.68, 142.09 (two signals at the same shielding), 141.24, 129.74, 125.34 (two signals at the same shielding), 113.73, 100.24, 94.97, 93.95, 64.65, 64.53, 56.31, 21.50, 15.16, 15.13.

(+)-(S)-2-methoxy-5-(p-tolylsulfinyl)cyclohexa-2,5-diene-1,4-dione (**1m**): A solution of CAN (5.27 g, 9.61 mmol) in water (25 mL) was added to a solution of (_)-(S)-1,4-bis(ethoxymethoxy)-2-methoxy-5-(*p*-tolylsulfinyl)benzene (1.50 g, 3.80 mmol) in acetonitrile (50 mL). after thirty minutes, the acetonitrile was evaporated and the aqueous residue was extracted with dichloromethane. The organic layer was washed with brine and dried over MgSO₄. The solution was filtered and the sovents evaporated to give **1** (935 mg, 89%) as an orange powder which was used without any further purifications; R_f (5/5 cyclohax./TBME) 0.20; m_p: 121-123°C; $[\alpha]_D^{20}$ (c = 1.0, CHCl₃): +428.8°; ¹H NMR (500 MHz, CDCl₃) δ 7.65 (2H, d, *J* = 8.2 Hz, 2 × C<u>H</u>^{*p*-tolyl}), 7.34 (1H, s, ArS(O)CC<u>H</u>), 7.29 (2H, d, *J* =

8.2 Hz, 2 × C<u>H^{*p*-tolyl</sub></u>), 5.85 (1H, s, MeOCC<u>H</u>), 3.91 (3H, s, <u>Me</u>O), 2.38 (3H, s, Ar<u>Me^{*p*-tolyl</sub></u>); ¹³C NMR (125 MHz, CDCl₃) δ 183.65, 179.70, 159.73, 156.54, 149.94, 138.54, 130.35, 129.73, 125.98, 107.64, 56.87, 21.60; HRMS (ESI+): for [M+H]⁺ calc.: 277.0535, found: 277.0529.</u>}</u>}

Diels-Alder reactions and derived products

General procedure for the Diels-Alder reaction: The quinone was dissolved in dichloromethane or HFIP (10 mL/mmol of quinone). The diene (1 or 2 equivalents) was then added at room temperature. Once the reaction reached complete or maximum conversion, the solvent was evaporated and the crude purified if necessary (otherwise it was pure enough to be analyzed without any further purification). See **Tables 2** to **5** for times of reactions, equivalents of dienes, conversions and yields.

(-)-(1R,4S,4aS,8aR)-6-methoxy-8a-methyl-4a-((S)-p-tolylsulfinyl)-1,4,4a,8a-tetrahydro-1,4-

methanonaphthalene-5,8-dione (α-3a): Quinone **1a** (257 mg, 0.885 mmol in CH₂Cl₂; 260 mg, 0.896 mmol in HFIP) and diene **2a** (0.15 mL, 1.78 mmol in CH₂Cl₂; 0.15 mL, 1.78 mmol in HFIP) were reacted following general procedure. The crude product was purified by flash chromatography on silica gel (40/1/0.2 CH₂Cl₂/AcOEt/acetone) to isolate **α-3a** (103 mg, 33% in CH₂Cl₂; 186 mg, 58% in HFIP) in the first fraction as a brown powder; R_f (40/5/1 CH₂Cl₂/AcOEt/acetone): 0.61; m_p: 124-126°C (decomp.); $[\alpha]_D^{20}$ (c = 1.0, CHCl₃): - 249.6°; ¹H NMR (500 MHz, CDCl₃) δ 7.49 (2H, d, *J* = 8.0 Hz, 2 × C<u>H^{*p*-tolyl</sub>), 7.27 (2H, d, *J* = 8.0 Hz, 2 × C<u>H^{*p*-tolyl</sub>), 6.23 (1H, dd, *J* = 5.0, 2.6 Hz, <u>H</u>CCH^{diene}), 6.08 (1H, dd, *J* = 5.0, 2.6 Hz, HCC<u>H^{diene}</u>), 5.48 (1H, s, MeOCC<u>H</u>), 4.07 (1H, s(br), C<u>H^{bridge}</u>), 3.32 (3H, s, <u>Me</u>O), 3.23 (1H, s(br), C<u>H^{bridge}</u>), 2.39 (3H, s, Ar<u>Me^{*p*-tolyl</sub>), 2.25 (1H, d, *J* = 10.0 Hz, ½ × C<u>H₂^{bridge}</u>), 1.85 (3H, s, <u>Me^{angular}</u>), 1.68 (1H, d, *J* = 10.0 Hz, ½ × C<u>H₂^{bridge}</u>); ¹³C NMR (125 MHz, CDCl₃) δ 200.13, 187.01, 164.32, 157.21, 142.69, 140.39, 136.81, 129.79, 126.46, 111.57, 81.25, 58.29, 56.03, 54.46, 49.99, 43.47, 25.78, 21.55. Crystals for compound α-3a were obtained by slow evaporation from dichloromethane at room temperature.</u>}</u>}</u>}

(+)-(1S,4R,4aR,8aS)-6-methoxy-8a-methyl-4a-((S)-p-tolylsulfinyl)-1,4,4a,8a-tetrahydro-1,4-

methanonaphthalene-5,8-dione (β-3a): The same procedure as **α-3a** was followed to give **β-3a** (189 mg in CH₂Cl₂, 60%; 25 mg, 7.9% in HFIP) in the second fraction as a brown powder; R_f (40/5/1 CH₂Cl₂/AcOEt/acetone): 0.37; m_p: 130-132°C (decomp.); $[\alpha]_D^{20}$ (c = 1.0, CHCl₃): +189.6°; ¹H NMR (500 MHz, CDCl₃) δ 7.42 (2H, d, *J* = 8.0 Hz, 2 × C<u>H</u>^{*p*-tolyl}), 7.38 (2H, d, *J* = 8.0 Hz, 2 × C<u>H</u>^{*p*-tolyl}), 6.25 (1H, dd, *J* = 5.0, 3.0 Hz, <u>H</u>CCH^{diene}), 5.83 (1H, s, MeOCC<u>H</u>), 5.80 (1H, dd, *J* = 5.0, 3.0 Hz, HCC<u>H</u>^{diene}), 3.77 (3H, s, <u>Me</u>O), 3.27 (1H, s(br), C<u>H</u>^{bridge}), 2.87 (1H, s(br), C<u>H</u>^{bridge}), 2.48 (3H, s, Ar<u>Me</u>^{*p*-tolyl}), 2.17 (3H, s, <u>Me</u>^{angular}), 2.07 (1H, d, *J* = 9.0 Hz, ½ × C<u>H₂^{bridge}</u>), 1.58 (1H, d, *J* = 9.0 Hz, ½ × C<u>H₂^{bridge}}); ¹³C NMR (125 MHz, CDCl₃) δ 200.84, 190.57, 164.91, 143.53, 141.18, 136.66, 135.69, 129.57, 126.93, 112.04, 79.35, 59.58, 56.65, 53.24, 51.04, 43.41, 25.04, 21.92.</u>

(-)-(*R*)-2-methoxy-4a,8-dimethyl-4a,5-dihydronaphthalene-1,4-dione (β-9a): Quinone 1a (187 mg, 0.645 mmol in HFIP) and diene 2b (0.13 mL, 1.30 mmol in HFIP) were reacted following the general procedure. Once the cycloaddition was over, HFIP was removed *in vacuo* and replace by CH_2Cl_2 (7 mL) to let the adduct pyrolyze overnight. The solvent was evaporated and the crude product purified by flash chromatography on demetallated silica gel (9/1 to 8/2 cyclohex./AcOEt) to give β-9a (111 mg, 79% in HFIP) as a yellow oil that crystallizes in the fridge; R_f (2/1 cyclohex./AcOEt): 0.31; m_p : 129-131°C; $[\alpha]_D^{20}$ (c = 0.40, CHCl₃): -109.2°; ¹H NMR (400 MHz, CDCl₃) δ 6.25 (1H, ddd, *J* = 9.2, 6.4, 2.4 Hz, H₂CC<u>H</u>CHCMe), 6.08 (1H, dd, *J* = 9.6, 3.2 Hz, H₂CCHC<u>H</u>CMe), 5.87 (1H, s, MeOCC<u>H</u>), 3.81 (3H, s, <u>MeO</u>), 2.62 (1H, dd, *J* = 19.2, 6.0 Hz, $\frac{1}{2} \times C\underline{H}_2$), 2.43 (1H, ddd, *J* = 19.2, 5.0, 2.8 Hz, $\frac{1}{2} \times C\underline{H}_2$), 2.32 (3H, s, H₂CCHCHCM<u>e</u>), 1.23 (3H, s, <u>Me^{angular}</u>); ¹³C NMR (100 MHz, CDCl₃) δ 201.25, 181.42, 164.09, 147.56, 134.07, 131.16, 128.32, 107.71, 56.51, 45.51, 32.48, 26.44, 22.28.

(+)-(*S*)-2-methoxy-4a,6,7-trimethyl-4a,5-dihydronaphthalene-1,4-dione (α-10a): Quinone 1a (198 mg, 0.682 mmol in HFIP) and diene 2c (0.16 mL, 1.41 mmol in HFIP) were reacted following the general procedure. The crude product was purified by flash chromatography on demetallated silica gel (9/1 to 8/2 cyclohex./AcOEt) to isolate α-10a (HFIP: 15 mg, 9.7%) in the first fraction as a yellow oil; R_f (5/5 cyclohex./AcOEt): 0.56; $[\alpha]_D^{20}$ (c = 0.40, CHCl₃): +12.8°; ¹H NMR (500 MHz, CDCl₃) δ 7.16 (1H, s, MeCC<u>H</u>), 5.94 (1H, s, MeOCC<u>H</u>), 3.84 (3H, s, MeO), 2.56-2.43 (2H, m, CH₂), 1.92 (3H, s(br), MeCC<u>Me</u>), 1.89 (3H, s(br), MeCCMe), 1.21 (3H, s, Me^{angular}); ¹³C NMR (125 MHz, CDCl₃) δ 201.14, 179.79, 163.67, 140.45, 138.82, 131.49, 125.18, 109.48, 56.52, 44.78, 39.42, 26.06, 20.86, 17.16.

(-)-(4a*S*,8a*R*)-2-methoxy-4a,6,7-trimethyl-8a-((*S*)-*p*-tolylsulfinyl)-4a,5,8,8a-tetrahydronaphthalene-1,4-dione (β-6a): The same procedure as for α-10a was followed to isolate β-6a (181 mg, 71% in HFIP) as a light orange solid foam; R_f (5/5 cyclohex./AcOEt): 0.49; m_p: 125-126°C; $[\alpha]_{D}^{20}$ (c = 1.0, CH₂Cl₂): -207.0°; ¹H NMR (500 MHz, C₆D₆) δ 7.21 (2H, d, *J* = 7.7 Hz, 2 × C<u>H^{*p*-tolyl</sub></u>), 6.87 (2H, d, *J* = 7.7 Hz, 2 × C<u>H^{*p*-tolyl</sub></sub>), 6.10 (1H, s, MeOCC<u>H</u>), 2.97 (3H, s, <u>MeO</u>), 2.64 (1H, d, *J* = 17.4 Hz, ½ × ArS(O)CC<u>H₂</u>), 2.20 (1H, d, *J* = 17.4 Hz, ½ × ^{angular}MeCC<u>H₂</u>), 2.07 (1H, d, *J* = 17.4 Hz, ArS(O)CC<u>H₂</u>), 1.89 (3H, s, Ar<u>Me^{*p*-tolyl</sub>}), 1.82 (1H, d, *J* = 17.4 Hz, ^{angular}MeCC<u>H₂</u>), 1.78 (3H, s, <u>Me^{angular}</u>), 1.44 (3H, s, <u>Me</u>CCMe), 1.22 (3H, s, MeCC<u>Me</u>); ¹³C NMR (125 MHz, C₆D₆) δ 197.42, 186.31, 161.67, 142.50, 136.42, 129.94, 122.81, 122.81, 121.93, 113.32, 79.11, 55.27, 49.77, 45.21, 30.10, 21.19, 18.58, 18.50, 16.94.</u>}</u>}</u>

(1*R*,4*S*,4a*R*,8a*S*)-1,4,4a,8a-tetrahydro-1,4-methanonaphthalene-5,8-dione (3b): Quinone 1b (208 mg, 1.92 mmol in CH₂Cl₂; 51 mg, 0.476 mmol in HFIP) and diene 2a (0.33 mL, 3.92 mmol in CH₂Cl₂; 0.04 mL, 0.476 mmol in HFIP) were reacted following the general procedure to give 1b (326 mg, 94% in CH₂Cl₂; 83 mg, >98% in HFIP) as a grey powder; R_f (8/2 cyclohex./AcOEt): 0.26; m_p: 66-69°C ; ¹H NMR (500 MHz, CDCl₃) δ 6.57 (2H, s, <u>HCCH</u>^{quinone}), 6.06 (2H, dd, ABXYZ, $J_{AX} = J_{AY} = 1.8$ Hz, <u>HCCH</u>^{diene}), 3.54 (2H, m, ABXYZ, 2 × C<u>H</u>^{bridge}), 3.22 (2H, dd, ABXYZ, $J_{YZ} = 2.3$ Hz, $J_{BZ} = 1.5$ Hz, 2 × C<u>H</u>^{angular}), 1.48 (2H, dddd, *AB*XYZ, $J_{AB} = 8.8$ Hz, $J_{AX} = 1.8$ Hz, $J_{BZ} = 1.5$ Hz, $\Delta v_{AB} = 55.7$ Hz, C<u>H</u>₂^{bridge}); ¹³C NMR (125 MHz, CDCl₃) δ 199.62, 142.20, 135.43, 48.91, 48.85, 48.47.

(±)-*rel*-(4a*R*,5*R*,8a*S*)-5-methyl-4a,5,8,8a-tetrahydronaphthalene-1,4-dione (5b): Quinone 1b (217 mg, 2.01 mmol in CH₂Cl₂; 56 mg, 0.516 mmol in HFIP) and diene 2b (0.40 mL, 4.01 mmol in CH₂Cl₂; 0.10 mL, 1.00 mmol in HFIP) were reacted following general procedure to give 5b (324 mg, 92% in CH₂Cl₂; 88 mg, 97% in HFIP) as a grey oil; R_f (7/3 cyclohex./AcOEt): 0.50; ¹H NMR (500 MHz, CDCl₃) δ 6.75 (1H, d, *J* = 10.3 Hz, <u>H</u>CCH^{quinone}), 6.69 (1H, d, *J* = 10.3 Hz, HCC<u>H^{quinone}</u>), 5.70-5.59 (2H, m, <u>H</u>CC<u>H^{diene}</u>), 3.34 (1H, dd, *J* = 6.0, 5.9 Hz, MeCHC<u>H^{angular}</u>), 3.24 (1H, ddd, *J* = 7.5, 5.9, 3.9 Hz, CH₂C<u>H^{angular}</u>), 2.57 (1H, m, MeC<u>H</u>), 2.49 (2H, m, C<u>H₂</u>), 0.94 (3H, d, <u>Me</u>CH); ¹³C NMR (125 MHz, CDCl₃) δ 201.31, 199.71, 141.21, 140.60, 130.99, 123.48, 50.52, 45.49, 31.86, 22.50, 18.69.

(4a*R*,8a*S*)-6,7-dimethyl-4a,5,8,8a-tetrahydronaphthalene-1,4-dione (6b): Quinone 1b (206 mg, 1.90 mmol in CH₂Cl₂; 56 mg, 0.521 mmol in HFIP) and diene 2c (0.43 mL, 3.80 mmol in CH₂Cl₂; 0.12 mL, 1.06 mmol in HFIP) were reacted following general procedure to give 6b (288 mg, 80% in CH₂Cl₂; 95 mg, 96% in HFIP) as a grey powder; R_f (7/3 cyclohex./AcOEt): 0.59; m_p: 120-123°C; ¹H NMR (500 MHz, CDCl₃) δ 6.65 (2H, s, <u>HCCH^{quinone}</u>), 3.24-3.12 (2H, m, 2 × C<u>H^{angular}</u>), 2.46-1.98 (4H, m, 2 × C<u>H₂</u>), 1.62 (6H, s, 2 × <u>Me</u>); ¹³C NMR (125 MHz, CDCl₃) δ 200.42, 139.45, 123.41, 47.18, 30.55, 18.97.

(1*R*,4*S*,4a*R*,9a*S*)-1,4,4a,9a-tetrahydro-1,4-methanoanthracene-9,10-dione (3c): Quinone 1c (195 mg, 1.23 mmol in CH_2Cl_2 ; 51 mg, 0.323 mmol in HFIP) and diene 2a (0.21 mL, 2.50 mmol in CH_2Cl_2 ; 0.06 mL, 0.714 mmol in HFIP) were reacted following general procedure to give 3c (257 mg, 93% in CH_2Cl_2 ; 72 mg, >98% in HFIP) as a

grey powder; R_f (8/2 cyclohex./AcOEt): 0.33; m_p: 108-110°C; ¹H NMR (500 MHz, CDCl₃) δ 8.02 (2H, dd, *J* = 5.9, 3.3 Hz, 2 × C<u>H</u>^{Ar}), 7.69 (2H, dd, *J* = 5.9, 3.3 Hz, 2 × C<u>H</u>^{Ar}), 5.98 (2H, dd, ABXYZ, *J_{AX}* = *J_{XY}* = 1.8 Hz, <u>HCCH</u>^{diene}), 3.66 (2H, m, ABXYZ, 2 × C<u>H</u>^{bridge}), 3.45 (2H, dd, ABXYZ, *J_{YZ}* = 2.5 Hz, *J_{BY}* = 1.4 Hz, 2 × C<u>H</u>^{angular}), 1.55 (2H, dddd, *ABXYZ*, *J_{AB}* = 8.6 Hz, *J_{AX}* = 1.8 Hz, *J_{BZ}* = 1.4 Hz, Δv_{AB} = 17.2 Hz, C<u>H</u>^{bridge}); ¹³C NMR (125 MHz, CDCl₃) δ 197.97, 135.93, 135.86, 134.24, 126.98, 49.66, 49.63, 49.35.

(±)-*rel*-(1*R*,4a*S*,9a*R*)-1-methyl-1,4,4a,9a-tetrahydroanthracene-9,10-dione (5c): Quinone 1c (208 mg, 1.32 mmol in CH₂Cl₂; 66 mg, 0.419 mmol in HFIP) and diene **2b** (0.26 mL, 2.61 mmol in CH₂Cl₂; 0.08 mL, 0.802 mmol in HFIP) were reacted following general procedure to give **5c** (300 mg, >98% in CH₂Cl₂; 96 mg, >98% in HFIP) as a grey oil; R_f (7/3 cyclohex./AcOEt): 0.81; ¹H NMR (500 MHz, CDCl₃) δ 8.09-8.00 (2H, m, 2 × C<u>H</u>^{Ar}), 7.77-7.71 (2H, m, 2 × C<u>H</u>^{Ar}), 5.76-5.65 (2H, m, <u>HCCH</u>^{diene}), 3.51 (1H, dd, *J* = 5.9, 5.8 Hz, MeCHC<u>H</u>^{angular}), 3.43-3.38 (1H, m, CH₂C<u>H</u>^{angular}), 2.85-2.75 (1H, m, ¹/₂ × C<u>H₂</u>), 2.73-2.55 (1H, m, MeC<u>H</u>), 2.26-2.18 (1H, m, ¹/₂ × C<u>H₂</u>), 0.84 (3H, d, *J* = 7.4 Hz, <u>Me</u>CH); ¹³C NMR (125 MHz, CDCl₃) 199.14, 198.35, 135.90, 135.43, 134.33, 134.24, 131.29, 126.76, 126.63, 123.65, 50.90, 46.03, 23.09, 18.49.

(4a*R*,9a*S*)-2,3-dimethyl-1,4,4a,9a-tetrahydroanthracene-9,10-dione (6c): Quinone 1c (196 mg, 1.24 mmol in CH₂Cl₂; 56 mg, 0.354 mmol in HFIP) and diene 2c (0.28 mL, 2.47 mmol in CH₂Cl₂; 0.08 mL, 0.707 mmol in HFIP) were reacted following general procedure. The crude product was purified by flash chromatography on silica gel (9/1 cyclohex./AcOEt) to give 6c (176 mg, 59% in CH₂Cl₂; 81 mg, 95% in HFIP) as a grey powder; R_f (7/3 cyclohex./AcOEt): 0.70; m_p: 146-149°C; ¹H NMR (500 MHz, CDCl₃) δ 8.04 (2H, dd, *J* = 5.8, 3.3 Hz, 2 × C<u>H</u>^{Ar}), 7.73 (2H, dd, *J* = 5.8, 3.3 Hz, 2 × C<u>H</u>^{Ar}), 3.40-3.29 (2H, m, 2 × C<u>H</u>^{angular}), 2.53-2.05 (4H, m, 2 × C<u>H₂</u>), 1.64 (6H, s, 2 × <u>Me</u>); ¹³C NMR (125 MHz, CDCl₃) 198.55, 134.37, 134.22, 126.97, 123.60, 47.48, 30.79, 19.04.

(±)-*rel*-(1*R*,4*S*,4a*R*,8a*S*)-4a,6,7-trimethyl-1,4,4a,8a-tetrahydro-1,4-methanonaphthalene-5,8-dione (3d): Quinone 1d (118 mg, 0.783 mmol in CH₂Cl₂; 52 mg, 0.345 mmol in HFIP) and diene 2a (0.13 mL, 1.55 mmol in CH₂Cl₂; 0.06 mL, 0.713 mmol in HFIP) were reacted following general procedure. The crude product was purified by flash chromatography on silica gel (95/5 PhMe/AcOEt) to give 3d (101 mg, 60% in CH₂Cl₂; 75 mg, >98% in HFIP) as a pale yellow oil; R_f (8/2 PhMe/AcOEt): 0.73; ¹H NMR (500 MHz, CDCl₃) δ 6.06 (1H, dd, *J* = 5.6, 2.9 Hz, <u>HCCH^{diene}</u>), 5.92 (1H, dd, *J* = 5.6, 2.8 Hz, HCC<u>H^{diene}</u>), 3.43-3.36 (1H, m, C<u>H^{bridge}</u>), 3.09-3.02 (1H, m, C<u>H^{bridge}</u>), 2.81 (1H, d, *J* = 3.9 Hz, C<u>H^{angular}</u>), 1.91 (6H, s, <u>MeCCMe^{quinone}</u>), 1.54 (2H, dd, *AB*, *J_{AB}* = 9.0 Hz, Δv_{AB} = 78.9 Hz, C<u>H₂^{bridge}</u>), 1.43 (3H, s, <u>Me^{angular}</u>); ¹³C NMR (125 MHz, CDCl₃) δ 202.48, 199.14, 147.06, 146.82, 138.28, 134.82, 56.96, 53.68, 52.47, 49.09, 46.40, 26.92, 13.50, 13.12; HRMS (ESI+): for [M+H]⁺ calc.: 235.1329, found: 235.1322.

(±)-*rel*-(4a*R*,85,8a*S*)-2,3,4a,8-tetramethyl-4a,5,8,8a-tetrahydronaphthalene-1,4-dione (5d): Quinone 1d (215 mg, 1.43 mmol in CH₂Cl₂; 86 mg, 0.569 mmol in HFIP) and diene 2b (0.29 mL, 2.91 mmol in CH₂Cl₂; 0.11 mL, 1.10 mmol in HFIP) were reacted following general procedure. The crude product was purified by flash chromatography on silica gel (8/2/0.1 cyclohex./CH₂Cl₂/acetone) to give 5d (97 mg, 31% in CH₂Cl₂; 124 mg, >98% in HFIP) as a pale yellow oil; R_f (6/4/0.2 CH₂Cl₂/cyclohex./acetone): 0.70; ¹H NMR (500 MHz, CDCl₃) δ 5.67-5.52 (2H, m, <u>HCCH</u>^{diene}), 2.93-2.82 (2H, m, $\frac{1}{2} \times CH_2 + CH^{angular}$), 2.16-2.09 (1H, m, MeC<u>H</u>), 2.09-2.03 (1H, m, $\frac{1}{2} \times CH_2$), 2.00 (3H, q, *J* = 1.0 Hz, <u>Me</u>CCMe), 1.98 (3H, q, *J* = 1.0 Hz, MeCC<u>Me</u>), 1.40 (3H, s, <u>Me</u>^{angular}), 0.72 (3H, d, *J* = 7.3 Hz, <u>Me</u>CH); ¹³C NMR (125 MHz, CDCl₃) δ 203.25, 199.43, 146.07, 144.75, 130.17, 122.79, 50.34, 50.02, 39.56, 24.29, 20.93, 19.35, 13.36, 12.80; HRMS (ESI+): for [M+H]⁺ calc.: 219.1385, found: 219.1380.

(±)-*cis*-2,3,4a,6,7-pentamethyl-4a,5,8,8a-tetrahydronaphthalene-1,4-dione (6d): Quinone 1d (176 mg, 1.17 mmol in HFIP) and diene 2c (0.26 mL, 2.30 mmol in HFIP) were reacted following general procedure. The crude product was purified by flash chromatography on silica gel (99/1 cyclohex./AcOEt) to give 6d (269 mg, >98% in HFIP) as a pale yellow oil; R_f (8/2 cyclohex./AcOEt): 0.66; ¹H NMR (500 MHz, CDCl₃) δ 2.81 (1H, t, *J* = 5.9 Hz, C<u>H</u>^{angular}), 2.52-2.43 (1H, m, ½ × CHC<u>H₂), 2.40 (1H, d, *J* = 17.2 Hz, ½ × MeCC<u>H₂), 2.11-2.03 (1H, m, ½ × CHC<u>H₂), 1.97 (6H, s, MeCCMe</u>^{quinone}), 1.66 (1H, d, *J* = 17.2 Hz, ½ × MeCC<u>H₂), 1.62 (3H, s, MeCCMe^{diene}), 1.57 (3H, s, MeCCMe^{diene}); ¹³C NMR (125 MHz, CDCl₃) δ 202.70, 200.20, 143.37, 142.56, 122.97, 122.87, 52.80, 48.16, 39.18, 30.17, 23.39, 19.08, 18.72, 13.26, 13.02; HRMS (ESI+): for [M++H]⁺ calc.: 233.1542, found: 233.1536.</u></u></u>

(±)-*rel*-(1*R*,4*S*,4*aR*,8*aS*)-6,7-dimethoxy-4a-methyl-1,4,4a,8a-tetrahydro-1,4-methanonaphthalene-5,8-dione (3e): Quinone 1e (43 mg, 0.236 mmol in CH₂Cl₂; 50 mg, 0.276 mmol in HFIP) and diene 2a (0.04 mL, 0.476 mmol in CH₂Cl₂; 0.05 mL, 0.595 mmol in HFIP) were reacted following the general procedure to give 3e (58 mg, 98% in CH₂Cl₂; 68 mg, >98% in HFIP) as a yellow waxy solid; R_f (7/3 cyclohex./AcOEt): 0.38; ¹H NMR (500 MHz, CDCl₃) δ 6.09 (1H, dd, *J* = 5.7, 2.9 Hz, <u>H</u>CCH^{diene}), 5.95 (1H, dd, *J* = 5.7, 2.8 Hz, HCC<u>H^{diene}</u>), 3.88 (3H, s, <u>Me</u>OCCOMe), 3.87 (3H, s, MeOCCO<u>Me</u>), 3.36 (1H, s(br), angularHCC<u>H^{bridge}</u>), 3.02 (1H, s(br), ^{angular}MeCC<u>H^{bridge}</u>), 2.78 (1H, d, *J* = 3.9 Hz, C<u>H^{angular}</u>), 1.52 (2H, ddd, *ABX*Y, *J_{AB}* = 9.2 Hz, *J_{BX}* = *J_{BY}* = 1.7 Hz, Δv_{AB} = 60.3 Hz, C<u>H₂^{bridge}</u>), 1.43 (3H, s, <u>Me^{angular}</u>); ¹³C NMR (125 MHz, CDCl₃) δ 198.49, 194.89, 150.60, 150.54, 138.15, 134.52, 60.66, 60.64, 57.05, 53.41, 52.56, 48.83, 46.34, 26.51.

(±)-*rel*-(4a*R*,85,8a*S*)-2,3-dimethoxy-4a,8-dimethyl-4a,5,8,8a-tetrahydronaphthalene-1,4-dione (5e): Quinone 1e (150 mg, 0.821 mmol in CH₂Cl₂; 173 mg, 0.947 mmol in HFIP) and diene 2b (0.13 mL, 1.65 mmol in CH₂Cl₂; 0.15 mL, 1.90 mmol in HFIP) were reacted following general procedure. The crude product was purified by flash chromatography on silica gel (5/5 cyclohex./CH₂Cl₂) to give **5e** (47 mg, 23% in CH₂Cl₂; 225 mg, 95% in HFIP) as a yellow oil; R_f (5/5/0.2 cyclohex./CH₂Cl₂/acetone): 0.46; ¹H NMR (500 MHz, CDCl₃) δ 5.66-5.53 (2H, m, <u>HCCH</u>^{diene}), 3.98 (3H, s, <u>Me</u>O), 3.97 (3H, s, <u>Me</u>O), 2.97-2.86 (1H, m, ½ × C<u>H₂</u>), 2.80 (1H, dd, *J* = 7.3, 1.8 Hz, C<u>H</u>^{angular}), 2.21-2.12 (1H, m, MeC<u>H</u>), 2.10-2.02 (1H, m, ½ × C<u>H₂</u>), 1.41 (3H, s, <u>Me</u>^{angular}), 0.85 (3H, d, *J* = 7.3 Hz, <u>Me</u>CH); ¹³C NMR (125 MHz, CDCl₃) δ 199.53, 194.88, 150.42, 148.92, 130.09, 122.48, 60.87, 60.51, 49.54, 49.08, 39.55, 23.99, 20.48, 19.36; HRMS (ESI+): for [M+H]⁺ calc.: 251.1283, found: 251.1278.

(±)-*cis*-2,3-dimethoxy-4a,6,7-trimethyl-4a,5,8,8a-tetrahydronaphthalene-1,4-dione (6e): Quinone 1e (245 mg, 1.35 mmol in HFIP) and diene 2c (0.30 mL, 2.65 mmol in HFIP) were reacted following general procedure. The crude product was purified by flash chromatography on silica gel (9/1 cyclohex./AcOEt) to give 6e (246 mg, 70% in HFIP) as a yellow oil; R_f (5/5 PhMe/AcOEt): 0.78; ¹H NMR (500 MHz, CDCl₃) δ 3.96 (3H, s, <u>MeO</u>), 3.95 (3H, s, <u>MeO</u>), 2.76 (1H, ddd, *J* = 6.1, 5.2, 0.6 Hz, C<u>H</u>^{angular}), 2.56-2.47 (1H, m, ½ × CHC<u>H₂</u>), 2.43 (1H, d, *J* = 17.2 Hz, ½ × MeCC<u>H₂</u>), 2.16-2.02 (1H, m, ½ × CHC<u>H₂</u>), 1.73-1.67 (1H, m, ½ × MeCC<u>H₂</u>), 1.63-1.59 (3H, m, <u>Me</u>CCMe), 1.58-1.54 (3H, m, MeCC<u>Me</u>), 1.29 (3H, s, <u>Me^{angular}</u>); ¹³C NMR (125 MHz, CDCl₃) δ 198.77, 195.94, 147.70, 147.08, 122.84, 122.73, 60.72, 60.62, 51.80, 47.41, 39.13, 29.89, 23.28, 19.06, 18.70; HRMS (ESI+): for [M+H]⁺ calc.: 265.1440, found: 265.1434.

(±)-*rel*-(1*R*,4*S*,4a*S*,8a*R*)-4a-bromo-6-methoxy-1,4,4a,8a-tetrahydro-1,4-methanonaphthalene-5,8-dione (3f): Quinone 1f (200 mg, 0.923 mmol in CH₂Cl₂; 50 mg, 0.230 mmol in HFIP) and diene 2a (0.16 mL, 1.90 mmol in CH₂Cl₂; 0.04 mL, 0.476 mmol in HFIP) were reacted following standard procedure to give 3f (261 mg, >98% in CH₂Cl₂; 65 mg, >98% in HFIP) as a white powder; R_f (8/2 PhMe/AcOEt): 0.45; m_p: 103-105°C; ¹H NMR (500 MHz, CDCl₃) δ 6.18 (1H, dd, *J* = 5.6, 2.8 Hz, <u>H</u>CCH^{diene}), 6.06 (1H, dd, *J* = 5.6, 3.0 Hz, HCC<u>H^{diene}</u>), 5.97 (1H, s, MeOCC<u>H</u>), 3.79 (3H, s, <u>Me</u>O), 3.75-3.70 (1H, m, BrCC<u>H</u>^{bridge}), 3.67 (1H, d, J = 3.9 Hz, C<u>H</u>^{angular}), 3.56-3.48 (1H, m, HCC<u>H</u>^{bridge}), 2.06 (2H, ddd, *ABX*, $J_{AX} = 1.3$ Hz, $J_{BX} = 1.8$ Hz, $J_{AB} = 9.4$ Hz, $\Delta v_{AB} = 136.6$ Hz, C<u>H</u>₂^{bridge}); ¹³C NMR (125 MHz, CDCl₃) δ 197.58, 194.98, 171.16, 141.45, 141.42, 137.20, 136.45, 54.26, 53.37, 52.07, 48.33, 48.10; HRMS (ESI+): for [M+H]⁺ calc.: 282.9964, found: 282.9954. Crystals for compound **3f** were obtained by slow evaporation from dichloromethane at room temperature.

(±)-rel-(1R,4S,4aS,8aR)-4a-bromo-6-methoxy-8a-methyl-1,4,4a,8a-tetrahydro-1,4-methanonaphthalene-5,8-

dione (3g): Quinone **1g** (209 mg, 0.903 mmol in HFIP) and diene **2a** (0.15 mL, 1.78 mmol in HFIP) were reacted following general procedure to give **3g** (265 mg, >98% in HFIP) as a grey powder; R_f (7/3 cyclohex./AcOEt): 0.43; m_p: 93-96°C; ¹H NMR (500 MHz, CDCl₃) δ 6.24 (1H, dd, *J* = 5.5, 2.8 Hz, <u>H</u>CCH^{diene}), 5.96 (1H, dd, *J* = 5.5, 3.1 Hz, HCC<u>H^{diene}</u>), 5.88 (1H, s, MeOCC<u>H</u>), 3.79 (3H, s, <u>Me</u>O), 3.72-3.66 (1H, m, BrCC<u>H^{bridge}</u>), 3.14-3.08 (1H, m, MeCC<u>H^{bridge}</u>), 2.06 (2H, ddd, *ABXY*, *J_{AX}* = 1.6 Hz, *J_{BY}* = 1.7 Hz, *J_{AB}* = 9.7 Hz, Δv_{AB} = 189.9 Hz, C<u>H₂^{bridge}</u>), 1.69 (3H, s, <u>Me^{angular}</u>); ¹³C NMR (125 MHz, CDCl₃) δ 198.62, 187.17, 162.47, 140.89, 134.63, 113.06, 71.17, 59.25, 56.86, 56.31, 52.84, 44.75, 30.83. HRMS (ESI+): for [M+H]⁺ calc.: 299.0283, found: 299.0277. Crystals for compounds **3g** were obtained by slow evaporation from dichloromethane at room temperature.

(±)-*rel*-(4aR,8R,8aS)-8a-bromo-2-methoxy-4a,8-dimethyl-4a,5,8,8a-tetrahydronaphthalene-1,4-dione (5g): Quinone 1g (207 mg, 0.895 mmol in CH₂Cl₂; 208 mg, 0.902 mmol in HFIP) and diene 2b (0.14 mL, 1.77 mmol in CH₂Cl₂; 0.14 mL, 1.77 mmol in HFIP) were reacted following general procedure to give 5g (268 mg, >98% in HFIP) as a yellowish oil. The conversion being too low in dichloromethane (13%), we did not try to isolate the adduct; R_f (7/3 cyclohex./AcOEt): 0.64; ¹H NMR (500 MHz, CDCl₃) δ 5.64 (1H, s, MeOC<u>H</u>), 5.63-5.51 (2H, m, <u>HCCH</u>^{diene}), 3.80 (3H, s, <u>Me</u>O), 2.99-2.88 (1H, m, MeC<u>H</u>), 2.54-2.16 (2H, m, C<u>H</u>₂), 1.56 (3H, d, *J* = 0.8 Hz, <u>Me</u>^{angular}), 1.53 (3H, d, *J* = 7.4 Hz, <u>Me</u>CH); ¹³C NMR (125 MHz, CDCl₃) δ 198.34, 186.49, 159.87, 130.15, 122.17, 105.96, 74.92, 56.67, 55.05, 38.68, 36.40, 17.31, 16.59; HRMS (ESI+): for [M+H]⁺ calc.: 299.0283, found: 299.0277.

(±)-*cis*-8a-bromo-2-methoxy-4a,6,7-trimethyl-4a,5,8,8a-tetrahydronaphthalene-1,4-dione (6g): Quinone 1g (106 mg, 0.458 mmol in HFIP) and diene 2c (0.10 mL, 0.884 mmol in HFIP) were reacted following general procedure. The crude product was purified by flash chromatography on on silica gel (9/1 cyclohex./AcOEt) to give 6g (52 mg, 36% in HFIP) as a light yellow oil; R_f (7/3 cyclohex./AcOEt): 0.59; ¹H NMR (500 MHz, CDCl₃) δ 5.71 (1H, s, MeOC<u>H</u>), 3.81 (3H, s, <u>Me</u>O), 3.18 (1H, d, *J* = 17.3 Hz, ½ × BrCC<u>H</u>₂), 2.67-2.59 (1H, m, ½ × BrCC<u>H</u>₂), 2.46 (1H, d, *J* = 17.5 Hz, ½ × ^{angular}MeCC<u>H</u>₂), 2.02 (1H, d, *J* = 17.5 Hz, ½ × ^{angular}MeCC<u>H</u>₂), 1.67 (3H, s, <u>Me</u>CCMe), 1.51 (3H, s, MeCC<u>Me</u>), 1.49 (3H, s, <u>Me</u>^{angular}); ¹³C NMR (125 MHz, CDCl₃) δ 198.85, 185.75, 159.26, 124.31, 122.11, 107.26, 69.31, 56.60, 53.21, 42.26, 38.59, 18.50, 18.48, 18.02; HRMS (ESI+): for [M+H]⁺ calc.: 313.0439, found: 313.0435.

Methyl (±)-*rel*-(1*R*,4*S*,4*aS*,8*aS*)-5,8-dioxo-1,5,8,8a-tetrahydro-1,4-methanonaphthalene-4a(4*H*)-carboxylate (3h): Quinone 1h (230 mg, 1.38 mmol in CH₂Cl₂; 55 mg, 0.333 mmol in HFIP) and diene 2a (0.23 mL, 2.74 mmol in CH₂Cl₂; 0.06 mL, 0.712 mmol in HFIP) were reacted following general procedure. The crude product was purified by flash chromatography on silica gel (9/1 cyclohex./AcOEt) to give 3h (281 mg, 88% in CH₂Cl₂; 71 mg, 92% in HFIP) as a light yellow oil; R_f (7/3 cyclohex./AcOEt): 0.47; ¹H NMR (500 MHz, CDCl₃) δ 6.61 (2H, dd, *AB*, $J_{AB} = 10.4$ Hz, $\Delta v_{AB} = 4.6$ Hz, <u>HCCH^{quinone}</u>), 6.12 (1H, dd, J = 5.6, 2.8 Hz, <u>HCCH^{diene}</u>), 6.09 (1H, dd, J = 5.6, 2.9 Hz, HCC<u>H^{diene}</u>), 3.82-3.76 (1H, m, MeO₂CCC<u>H^{bridge}</u>), 3.73 (3H, s, CO₂Me), 3.52-3.44 (1H, m, C<u>H^{bridge}</u>), 3.38 (1H, d, J = 4.0 Hz, C<u>H^{angular}</u>), 1.65 (2H, dddd, *AB*XY, $J_{AB} = 9.3$ Hz, $J_{AX} = J_{AY} = 1.4$ Hz, $J_{BX} = J_{BY} = 1.7$ Hz, $\Delta v_{AB} = 21.9$ Hz, C<u>H₂^{bridge}</u>); ¹³C NMR (125 MHz, CDCl₃) δ 197.58, 194.98, 171.16, 141.45, 141.42, 137.20, 136.45, 63.27, 54.26, 53.37, 52.07, 48.33, 48.10.

Methyl (±)-*rel*-(4a*R*,5*S*,8a*R*)-5-methyl-1,4-dioxo-1,5,8,8a-tetrahydronaphthalene-4a(4*H*)-carboxylate (5h): Quinone 1h (213 mg, 1.29 mmol in CH₂Cl₂; 67 mg, 0.403 mmol in HFIP) and diene 2b (0.26 mL, 2.61 mmol in CH₂Cl₂; 0.08 mL, 0.802 mmol in HFIP) were reacted following standard procedure to give 5h (300 mg, >98% in CH₂Cl₂; 94 mg, >98% in HFIP) as a light yellow oil; R_f (7/3 cyclohex./AcOEt): 0.46; ¹H NMR (500 MHz, CDCl₃) δ 6.74 (2H, dd, *AB*, *J_{AB}* = 10.3 Hz, Δv_{AB} = 16.6 Hz, <u>HCCH</u>^{quinone}), 5.67-5.54 (2H, m, <u>HCCH</u>^{diene}), 3.78 (3H, s, CO₂Me), 3.73 (1H, dd, *J* = 7.3, 4.3 Hz, C<u>H</u>^{angular}), 3.07-2.94 (1H, m, MeC<u>H</u>), 2.70-2.04 (2H, m, C<u>H₂</u>), 0.99 (3H, d, *J* = 7.5 Hz, <u>Me</u>CH); ¹³C NMR (125 MHz, CDCl₃) δ 197.74, 196.65, 170.75, 140.29, 140.17, 130.55, 122.65, 63.13, 53.36, 48.20, 34.65, 22.16, 18.42.

Methyl (±)-*cis*-6,7-dimethyl-1,4-dioxo-1,5,8,8a-tetrahydronaphthalene-4a(4*H*)-carboxylate (6h): Quinone 1h (216 mg, 1.30 mmol in CH₂Cl₂; 52 mg, 0.312 mmol in HFIP) and diene 2c (0.30 mL, 2.65 mmol in CH₂Cl₂; 0.07 mL, 0.619 mmol in HFIP) were reacted following the general procedure to give 6h (321 mg, >98% in CH₂Cl₂; 76 mg, 98% in HFIP) as a grey powder; R_f (7/3 cyclohex./AcOEt): 0.46; m_p: 104-107°C; ¹H NMR (500 MHz, CDCl₃) δ 6.66 (2H, dd, *AB*, J_{AB} = 10.5 Hz, Δv_{AB} = 4.8 Hz, <u>HCCH^{quinone}</u>), 3.74 (3H, s, CO₂<u>Me</u>), 3.54 (1H, dd, *J* = 7.2, 6.5 Hz, C<u>H^{angular}</u>), 2.62-2.54 (1H, m, ½ × MeO₂CCC<u>H₂</u>), 2.38-2.30 (2H, m, ½ × MeO₂CCC<u>H₂</u> + ½ × HCC<u>H₂</u>), 2.16-2.01 (1H, m, ½ × HCC<u>H₂</u>), 1.63 (3H, s(br), <u>Me</u>CCMe), 1.59 (3H, s(br), MeCC<u>Me</u>); ¹³C NMR (125 MHz, CDCl₃) δ 198.15, 195.17, 170.65, 139.63, 138.07, 123.08, 122.78, 60.84, 53.32, 49.04, 33.96, 30.21, 18.83, 18.77.

Methyl (±)-*rel*-(1*R*,4*S*,4*aS*,9*aS*)-9,10-dioxo-1,9,9*a*,10-tetrahydro-1,4-methanoanthracene-4a(4*H*)-carboxylate (3i): Quinone 1i (205 mg, 0.949 mmol in CH₂Cl₂; 51 mg, 0.237 mmol in HFIP) and diene 2a (0.16 mL, 1.90 mmol in CH₂Cl₂; 0.04 mL, 0.476 mmol in HFIP) were reacted following general procedure. The crude product was purified by flash chromatography on silica gel (8/2 cyclohex./AcOEt) to give 3i (256 mg, 95% in CH₂Cl₂; 65 mg, 97% in HFIP) as a light yellow visquous oil; R_f (7/3 cyclohex./AcOEt): 0.55; ¹H NMR (500 MHz, CDCl₃) δ 8.09-8.00 (2H, m, 2 × C<u>H</u>^{Ar}), 7.75-7.69 (2H, m, 2 × C<u>H</u>^{Ar}), 6.03 (2H, ddd, *ABXY*, *J_{AB}* = 14.0 Hz, *J_{AX}* = 5.6 Hz, *J_{BY}* = 2.7 Hz, Δv_{AB} = 13.1 Hz, <u>HCCH</u>^{diene}), 3.95-3.88 (1H, m, ^{angular}HCC<u>H</u>), 3.70 (3H, s, CO₂<u>Me</u>), 3.63-3.49 (2H, m, C<u>H</u>^{angular} + MeO₂CCC<u>H</u>^{bridge}), 1.68 (2H, dddd, *A'B'XY*, *J_{A'B'}* = 9.2 Hz, *J_{A'X'}* = *J_{A'Y}* = *J_{B'Y}* = 1.5 Hz, Δv_{A'B'} = 53.5 Hz, C<u>H₂^{bridge}</u>); ¹³C NMR (125 MHz, CDCl₃) δ 195.92, 193.68, 171.78, 137.39, 136.61, 135.27, 134.99, 134.60, 134.48, 127.49, 127.16, 64.37, 55.29, 53.25, 52.80, 49.05, 48.63; HRMS (ESI+): for [M+H]⁺ calc.: 283.0965, found: 283.0961.

Methyl (±)-*rel*-(4*R*,4a*S*,9a*S*)-4-methyl-9,10-dioxo-1,9,9a,10-tetrahydroanthracene-4a(4*H*)-carboxylate (5i): Quinone 1i (205 mg, 0.948 mmol in CH₂Cl₂; 62 mg, 0.286 mmol in HFIP) and diene 2b (0.15 mL, 1.90 mmol in CH₂Cl₂; 0.06 mL, 0.602 mmol in HFIP) were reacted following general procedure to give 5i (266 mg, >98% in CH₂Cl₂; 80 mg, >98% in HFIP) as a grey powder; R_f (7/3 cyclohex./AcOEt): 0.71; m_p: 98-101°C; ¹H NMR (500 MHz, CDCl₃) δ 8.10-8.01 (2H, m, 2 × C<u>H^{Ar}</u>), 7.79-7.72 (2H, m, 2 × C<u>H^{Ar}</u>), 5.73-5.60 (2H, m, <u>HCCH^{diene}</u>), 3.89 (1H, dd, *J* = 6.8, 4.6 Hz, C<u>H^{angular}</u>), 3.74 (3H, s, CO₂Me), 3.16-3.04 (1H, m, MeC<u>H</u>), 2.80-2.12 (2H, m, C<u>H₂</u>), 0.89 (3H, d, *J* = 7.5 Hz, <u>Me</u>CH); ¹³C NMR (125 MHz, CDCl₃) δ 196.34, 194.95, 171.11, 135.01, 134.77, 134.67, 134.54, 130.85, 127.22, 126.64, 122.80, 63.23, 53.24, 48.59, 34.83, 22.64, 18.04. Crystals for compounds **5i** were obtained by slow evaporation from dichloromethane at room temperature.

Methyl (±)-*cis*-2,3-dimethyl-9,10-dioxo-1,9,9a,10-tetrahydroanthracene-4a(4*H*)-carboxylate (6i): Quinone 1i (217 mg, 1.00 mmol in CH₂Cl₂; 63 mg, 0.291 mmol in HFIP) and diene 2c (0.23 mL, 2.03 mmol in CH₂Cl₂; 0.07 mL, 0.619 mmol in HFIP) were reacted following general procedure to give 6i (297 mg, >98% in CH₂Cl₂; 85 mg, >98% in HFIP) as a light yellow oil; R_f (7/3 cyclohex./AcOEt): 0.75; ¹H NMR (500 MHz, CDCl₃) δ 8.10-8.00 (2H, m, 2 ×

C<u>H</u>^{Ar}), 7.80-7.70 (2H, m, 2 × C<u>H</u>^{Ar}), 3.69 (3H, s, CO₂<u>Me</u>), 2.77-2.64 (1H, m, $\frac{1}{2}$ × MeO₂CCC<u>H₂</u>), 2.47-2.35 (2H, m, $\frac{1}{2}$ × MeO₂CCC<u>H₂</u> + $\frac{1}{2}$ × HCC<u>H₂</u>), 2.23-2.09 (1H, m, $\frac{1}{2}$ × HCC<u>H₂</u>), 1.66 (3H, s(br), <u>Me</u>CCMe), 1.61 (3H, s(br), MeCC<u>Me</u>); ¹³C NMR (125MHz, CDCl₃) 196.35, 193.67, 171.01, 134.88, 134.46, 133.73, 133.19, 127.43, 127.16, 123.18, 123.05, 61.01, 53.22, 49.37, 34.22, 30.66, 18.90, 18.82; HRMS (ESI+): for [M+H]⁺ calc.: 299.1283, found: 299.1278.

Methyl (±)-*rel*-(1*R*,4*S*,4a*S*,8a*S*)-6-methoxy-8a-methyl-5,8-dioxo1,5,8,8a-tetrahydro-1,4-methanonaphthalene -4a(4*H*)-carboxylate (3j): Quinone 1j (130 mg, 0.619 mmol in CH₂Cl₂; 118 mg, 0.561 mmol in HFIP) and diene 2a (0.10 mL, 1.19 mmol in CH₂Cl₂; 0.10 mL, 1.19 mmol in HFIP) were reacted following the general procedure. After evaporation of the solvent, the crude mixture was triturated with diethyl ether, filtered and dried under vacuum to give 3i (142 mg, 85% in CH₂Cl₂; 125 mg, 82% in HFIP) as a white powder; R_f (7/3 cyclohex./AcOEt): 0.55; m_p: 164-166°C (decomposition); ¹H NMR (500 MHz, CDCl₃) δ 6.18 (1H, dd, *J* = 5.7, 3.0 Hz, <u>H</u>CCH), 6.02 (1H, dd, *J* = 5.7, 2.9 Hz, HCC<u>H</u>), 5.88 (1H, s, MeOCC<u>H</u>), 3.77 (3H, s, HCCO<u>Me</u>), 3.70 (3H, s, CO₂<u>Me</u>), 3.67-3.64 (1H, m, C<u>H</u>^{bridge}), 3.06-3.02 (1H, m, C<u>H</u>^{bridge}), 2.10 (1H, dt, *J* = 9.7, 1.4 Hz, $\frac{1}{2} \times C\underline{H_2}^{bridge}$), 1.60 (1H, dt, *J* = 9.7, 1.7 Hz, $\frac{1}{2} \times C\underline{H_2}^{bridge}$), 1.40 (3H, s, <u>Me</u>^{angular}); ¹³C NMR (125 MHz, CDCl₃) δ 200.20, 191.73, 171.31, 162.42, 140.02, 136.05, 113.10, 66.95, 57.48, 56.62, 54.06, 52.77, 52.61, 45.79, 23.64; HRMS (ESI+): for [M+Na]⁺ calc.: 299.0890, found: 299.0878.

Methyl(±)-rel-(4aR,5S,8aR)-3-methoxy-5,8a-dimethyl-1,4-dioxo-1,5,8,8a-tetrahydronaphthalene-4a(4H)-

carboxylate (5j): Quinone **1j** (127 mg, 0.605 mmol in HFIP) and diene **2b** (0.12 mL, 1.20 mmol in HFIP) were reacted following the general procedure. After evaporation of the solvent, the crude mixture was triturated with diethyl ether, filtered and dried under vacuum to give **5j** (132 mg, 79% in HFIP) as a white powder; R_f (5/5/0.5 cyclohex./CH₂Cl₂/acetone): 0.47; m_p: 133-134°C; ¹H NMR (500 MHz, CDCl₃) δ 5.68 (1H, s, MeOCC<u>H</u>), 5.66 (1H, ddt, *J* = 10.1, 2.5, 1.8 Hz, HCC<u>H</u>^{diene}), 5.52 (1H, ddt, *J* = 10.1, 5.1, 2.6 Hz, <u>H</u>CCH^{diene}), 3.79 (3H, s, HCCO<u>Me</u>), 3.69 (3H, s, CO₂<u>Me</u>), 2.87-2.78 (1H, m, MeC<u>H</u>), 2.35-2.28 (1H, m, ½ × C<u>H₂</u>), 1.97 (1H, appearing as a ddt, *J* = 18.4, 4.9, 2.0 Hz, ½ × C<u>H₂</u>), 1.52 (3H, s, <u>Me</u>^{angular}), 1.33 (3H, d, *J* = 7.5, <u>Me</u>CH); ¹³C NMR (125 MHz, CDCl₃) δ 199.95, 189.79, 170.88, 162.98, 130.52, 121.63, 106.65, 65.19, 56.75, 52.73, 52.61, 37.41, 33.43, 17.01, 16.05; HRMS (ESI+): for [M+Na]⁺ calc.: 301.1046, found: 301.1037. Crystals for compounds **5j** were obtained by slow evaporation from dichloromethane at room temperature.

Methyl (±)-*cis*-6,7,8a-trimethyl-1,4-dioxo-1,5,8,8a-tetrahydronaphthalene-4a(4*H*)-carboxylate (6j): Quinone 1j (139 mg, 0.663 mmol in HFIP) and diene 2c (0.15 mL, 1.33 mmol in HFIP) were reacted following the general procedure. After evaporation of the solvent, the crude mixture was triturated with diethyl ether, filtered and dried under vacuum to give 6j (159 mg, 82% in HFIP) as a white powder; R_f (5/5/0.5 cyclohex./CH₂Cl₂/acetone): 0.47; m_p: 112-114°C; ¹H NMR (500 MHz, CDCl₃) δ 5.91 (1H, s, MeOCC<u>H</u>), 3.75 (3H, s, HCCO<u>M</u>e), 3.66 (3H, s, CO₂<u>M</u>e), 3.07 (1H, d, *J* = 17.8 Hz, ½ × MeO₂CCCC<u>H₂</u>), 2.38-2.24 (2H, m, ½ × MeO₂CCCC<u>H₂</u> + ½ × ^{angular}MeCC<u>H₂</u>), 1.79 (1H, d, *J* = 17.7 Hz, ½ × ^{angular}MeCC<u>H₂</u>), 1.69 (3H, s, MeCC<u>Me^{diene}</u>), 1.52 (3H, s, <u>Me</u>CCMe^{diene}), 1.29 (3H, s, <u>Me^{angular}</u>); ¹³C NMR (125 MHz, CDCl₃) δ 200.59, 188.99, 169.52, 158.97, 122.76, 121.68, 110.55, 65.34, 56.41, 53.34, 50.57, 42.74, 31.66, 18.75, 18.72, 17.62; HRMS (ESI+): for [M+Na]⁺ calc.: 315.1203, found: 315.1200.

(1*R*,4*S*,4a*S*,8a*R*)-7-methoxy-4a-((*S*)-*p*-tolylsulfinyl)-1,4,4a,8a-tetrahydro-1,4-methanonaphthalene-5,8-dione (α -3m): Quinone 1I (66 mg, 0.238 mmol in HFIP) and diene 2a (0.04 mL, 0.476 mmol in HFIP) were reacted following the general procedure to give the crude product α -3I; R_f (8/2 PhMe/AcOEt): 0.68; ¹H NMR (500 MHz, CDCl₃) δ 7.35 (2H, d, *J* = 8.4 Hz, 2 × C<u>H</u>^{*p*-tolyl}), 7.20 (2H, d, *J* = 8.4 Hz, 2 × C<u>H</u>^{*p*-tolyl}), 6.24 (1H, dd, *J* = 5.5 Hz, 3.0 Hz, <u>HCCH^{diene}</u>), 6.18 (1H, dd, *J* = 5.5, 2.8 Hz, HCC<u>H^{diene}</u>), 5.33 (1H, s, MeOC<u>H</u>), 3.84-3.81 (1H, m, C<u>H</u>^{bridge}), 3.75 (1H, s, C<u>H</u>^{angular}), 3.56-3.53 (1H, m, C<u>H</u>^{bridge}), 3.39 (3H, s, <u>Me</u>O), 2.34 (3H, s, Ar<u>Me</u>^{*p*-tolyl}), 2.30-2.27 (1H, m, $\frac{1}{2} \times C\underline{H_2}^{bridge}$), 1.51-1.40 (1H, m, $\frac{1}{2} \times C\underline{H_2}^{bridge}$).

(+)-(1*S*,4*R*)-6-methoxy-1,4-dihydro-1,4-methanonaphthalene-5,8-dione (α -4m): HFIP was removed *in vacuo* and replaced by the same volume of CH₂Cl₂ and the adduct α -3I was allowed to pyrolise overnight. The crude product was purified by flash chromatography on demetallated silica gel (9/1 cyclohex./AcOEt) to give α -4I (22 mg, 46% in HFIP) as a light yellow powder; R_f (6/4 cyclohex./AcOEt): 0.12; m_p: 110-113°C (decomposition); [α]_D²⁰ (c = 0.50, CHCl₃): +3.1°; ¹H NMR (500 MHz, CDCl₃) δ 6.89-6.80 (2H, m, <u>HCCH</u>), 5.69 (1H, s, MeOCC<u>H</u>), 4.12-4.09 (1H, m, C<u>H^{bridge}</u>), 4.06-4.09 (1H, m, C<u>H^{bridge}</u>), 3.78 (3H, s, <u>MeO</u>), 2.36-2.21 (2H, m, C<u>H₂^{bridge}</u>); ¹³C NMR (125 MHz, CDCl₃) δ 184.26, 178.31, 162.61, 159.31, 158.37, 142.74, 142.53, 106.03, 73.83, 56.67, 48.65, 48.34. HRMS (ESI+): for [M+H]⁺ calc.:203.0708, found: 203.0703.

(1*S*,4*R*,4a*R*,8a*S*)-7-methoxy-4a-((*S*)-*p*-tolylsulfinyl)-1,4,4a,8a-tetrahydro-1,4-methanonaphthalene-5,8-dione (β-3m): Quinone 1I (154 mg, 0.558 mmol in CH₂Cl₂) and diene 2a (0.10 mL, 1.19 mmol in CH₂Cl₂) were reacted following the general procedure to give the crude product β-3I; R_f (3/7/0.2 CH₂Cl₂/cyclohex./acetone): 0.27; ¹H NMR (500 MHz, CDCl₃) δ 7.35 (2H, d, *J* = 8.4 Hz, 2 × C<u>H^{*p*-tolyl</sub>), 7.20 (2H, d, *J* = 8.4 Hz, 2 × C<u>H^{*p*-tolyl</sub>), 5.33 (1H, s, MeOCC<u>H</u>), 6.23 (1H, dd, *J* = 5.3, 3.1 Hz, <u>H</u>CCH^{diene}), 6.17 (1H, dd, *J* = 5.3, 3.2 Hz, HCC<u>H^{diene}</u>), 3.84-3.82 (1H, m, C<u>H^{bridge}</u>), 3.77 (1H, d, *J* = 4.4 Hz, C<u>H^{angular}</u>), 3.56-3.53 (1H, m, C<u>H^{bridge}</u>), 3.38 (3H, s, <u>MeO</u>), 2.33 (3H, s, Ar<u>Me^{*p*-tolyl</sub>}), 2.32-2.29 (1H, m, $\frac{1}{2} \times C\underline{H}_2^{\text{bridge}}$), 1.49-4.45 (1H, m, $\frac{1}{2} \times C\underline{H}_2^{\text{bridge}}$).</u>}</u>}</u>

(-)-(1*R*,4*S*)-6-methoxy-1,4-dihydro-1,4-methanonaphthalene-5,8-dione (β -4m): Once the cycloaddition was over, the adduct β -3I was allowed to pyrolize overnight. The solvent was evaporated and the crude product purified by flash chromatography on demetallated silica gel (9/1 cyclohex./AcOEt) to give β -4I (41 mg, 36% in CH₂Cl₂) as a light yellow powder; R_f (6/4 cyclohex./AcOEt): 0.12; m_p: 109-111°C (decomposition) [α]_D²⁰ (c = 0.50, CHCl₃): -3.0°; ¹H NMR (500 MHz, CDCl₃) δ 6.89-6.80 (2H, m, <u>HCCH</u>), 5.69 (1H, s, MeOCC<u>H</u>), 4.12-4.09 (1H, m, C<u>H</u>^{bridge}), 4.06-4.09 (1H, m, C<u>H</u>^{bridge}), 3.78 (3H, s, <u>Me</u>O), 2.36-2.21 (2H, m, C<u>H</u>₂^{bridge}); ¹³C NMR (125 MHz, CDCl₃) δ 184.26, 178.31, 162.61, 159.31, 158.37, 142.74, 142.53, 106.03, 73.83, 56.67, 48.65, 48.34. HRMS (ESI+): for [M+H]⁺ calc.:203.0708, found: 203.0712.

2-methoxy-5-methyl-5,8-dihydronaphthalene-1,4-dione (α/β-7m): Quinone **1I** (84 mg, 0.304 mmol in CH₂Cl₂; 90 mg, 0.326 mmol in HFIP) and diene **2b** (0.06 mL, 0.602 mmol in CH₂Cl₂; 0.06 mL, 0.602 mmol in HFIP) were reacted following general procedure. The crude product was purified by flash chromatography on demetallated silica gel (95/5 cyclohex./AcOEt) to give **7I** (33 mg, 53% in CH₂Cl₂; 42 mg, 63% in HFIP) as a waxy orange solid; R_f (7/3 cyclohex./AcOEt): 0.57; $[α]_D^{20}$ (c = 0.50, CHCl₃): from CH₂Cl₂: +100.9°; from HFIP: +85.1°; ¹H NMR (500 MHz, CDCl₃) δ 5.88 (1H, s, MeOCC<u>H</u>), 5.83-5.72 (2H, m, <u>HCCH</u>^{diene}), 3.80 (3H, s, <u>Me</u>O), 3.43 (1H, qdd, *J* = 7.0, 3.7, 1.3 Hz, MeC<u>H</u>), 3.21-2.89 (2H, m, C<u>H₂), 1.18 (3H, d, *J* = 7.0 Hz, <u>Me</u>CH); ¹³C NMR (125 MHz, CDCl₃) δ 186.84, 182.14, 158.45, 144.76, 137.47, 130.02, 121.29, 107.63, 56.26, 29.13, 24.07, 22.29; HRMS (ESI+): for [M+H]⁺ calc.: 205.0865, found: 2050860.</u>

(1R,4S,4aR,5S,8R,8aS,9aS,10aR)-1,4,4a,5,8,8a,9a,10a-octahydro-1,4:5,8-dimethanoanthracene-9,10-dione

(11): Quinone 1b (57 mg, 0.525 mmol in HFIP) and diene 2a (0.09 mL, 1.07 mmol in HFIP) were reacted following the standard procedure to give 11 (118 mg, 93% in HFIP) as a white powder; R_f (8/2 cyclohex./AcOEt): 0.33; m_p: 156-158°C (decomp.); ¹H NMR (500 MHz, CDCl₃) δ 6.18 (4H, dd, ABXYZ, $J_{AX} = J_{XY} = 1.8$ Hz, 2 × <u>HCCH^{diene}</u>), 3.35-3.32 (4H, m, ABXYZ, 4 × C<u>H^{bridge}</u>), 2.88-2.83 (4H, m, ABXYZ, 4 × C<u>H^{angular}</u>), 1.39 (4H, dddd, *AB*XYZ, $J_{AX} = J_{AY} = 1.8$ Hz,

 $J_{BY} = J_{BZ} = 1.4$ Hz, $J_{AB} = 8.6$ Hz, $\Delta v_{AB} = 84.6$ Hz, $2 \times C\underline{H_2}^{\text{bridge}}$; ¹³C NMR (125 MHz, CDCl₃) δ 212.85, 136.49, 53.34, 49.71, 48.37.

2-methoxy-8-methylnaphthalene-1,4-dione (12): Quinone **1f** (116 mg, 0.535 mml in CH₂Cl₂; 50 mg, 0.229 mmol in HFIP) and diene **2b** (0.11 mL, 1.10 mmol in CH₂Cl₂; 0.05 mL, 0.501 mmol in HFIP) were reacted following the standard procedure. Once the cycloaddition was over (remove HFIP *in vacuo* and replace by the same volume of CH₂Cl₂), Et₃N (0.15 mL, 1.08 mmol in CH₂Cl₂; 0.07 mL, 0.504 mmol in HFIP) was added and the solution was stirred overnight at room temperature. The solution was washed with a saturated solution of NH₄Cl and brine and dried over Na₂SO₄. The solution was filtered and the solvent evaporated. The crude product was purified by filtration over silica gel (eluent: CH₂Cl₂) to give **12** (80 mg, 74% in CH₂Cl₂; 33 mg, 71% in HFIP) as a light yellow powder; R_f (7/3 cyclohex./AcOEt): 0.54; m_p: 133-135°C; ¹H NMR (500 MHz, CDCl₃) δ 8.04-7.98 (1H, m, <u>HCCHCHCMe</u>), 7.58 (1H, dd, *J* = 7.7, 7.6 Hz, HCC<u>HCHCMe</u>), 7.50-7.47 (1H, m, HCCHC<u>H</u>CMe), 6.12 (1H, s, MeOCC<u>H</u>), 3.89 (3H, s, <u>MeO</u>), 2.75 (3H, s, HCCHCHC<u>Me</u>); ¹³C NMR (125 MHz, CDCl₃) δ 185.21, 181.68, 160.99, 142.01, 137.45, 133.67, 133.54, 128.79, 125.16, 108.62, 56.56, 23.00.

2-methoxy-6,7-dimethylnaphthalene-1,4-dione (13):

From quinone **1f**: Quinone **1f** (102 mg, 0.470 mmol in CH_2CI_2 ; 62 mg, 0.288 mmol in HFIP) and diene **2c** (0.11 mL, 0.972 mmol in CH_2CI_2 ; 0.07, 0.619 mmol in HFIP) were reacted following the general procedure. Once the cycloaddition is over (remove HFIP *in vacuo* and replace it with the same volume of CH_2CI_2), Et_3N (0.13 mL, 0.935 mmol in CH_2CI_2 ; 0.08 mL, 0.576 mmol in HFIP) was added and the solution was stirred overnight at room temperature. The mixture was washed with a saturated solution of NH_4CI and brine and dried over Na_2SO_4 . The solution was filtered and the solvent evaporated. The crude product was filtered over silica gel (eluent: CH_2CI_2) to give **13** (76 mg, 75% in CH_2CI_2 ; 45 mg, 72% in HFIP) as a light yellow powder.

From quinone **1m**: Quinone **1m** (91 mg, 0.328 mmol in CH_2Cl_2 ; 90 mg, 0.326 mmol in HFIP) and diene **2c** (0.07 mL, 0.619 mmol in CH_2Cl_2 ; 0.07 mL, 0.619 mmol in HFIP) were reacted following the general procedure. The crude product was purified by flash chromatography on demetallated silica gel to give **13** (38 mg, 53% in CH_2Cl_2 ; 39 mg, 56% in HFIP) as a light yellow powder; R_f (7/3 cyclohex./AcOEt): 0.38; m_p:168-169°C; ¹H NMR (500 MHz, CDCl₃) δ 7.88 (1H, s, MeCC<u>H</u>), 7.82 (1H, s, MeCC<u>H</u>), 6.10 (1H, s, MeOCC<u>H</u>), 3.89 (3H, s, <u>Me</u>O), 2.39(3) (3H, s, <u>Me</u>CCMe), 2.38(6) (3H, s, MeCC<u>Me</u>); ¹³C NMR (125 MHz, CDCl₃) δ 185.45, 180.49, 160.53, 144.51, 143.22, 130.16, 129.14, 127.92, 127.42, 109.78, 56.50, 20.44, 20.20.

Methyl (±)-*rel*-(1*R*,6*R*,8*S*)-1-methoxy-4,6-dimethyl-2,5-dioxo-8-((*E*)-prop-1-en-1-yl)bicyclo[4.2.0]oct-3-ene-3carboxylate (14): Quinone 1j (80 mg, 0.381 mmol in CH₂Cl₂) and diene 2b (0.08 mL, 0.802 mmol in CH₂Cl₂) were reacted following the general procedure. After fifteen days, the solvent was evaporated and the crude mixture was purified by flash chromatography (9/1 cyclohex./AcOEt) to give the title compound 14 (53 mg, 50% in CH₂Cl₂) as a yellow oil; R_f (7/3 cyclohex./AcOEt): 0.54; ¹H NMR (500 MHz, CDCl₃) δ 5.66-5.66 (2H, m, <u>HCCH</u>^{alkene}), 3.91 (3H, s, CO₂<u>Me</u>), 3.40 (1H, dd, *J* = 10.9, 6.5 Hz, C<u>H</u>^{quinone}), 3.23-3.19 (4H, s + m, O<u>Me</u> + C<u>H</u>^{diene}), 2.39 (1H, m, $\frac{1}{2} \times CH_2$), 2.16 (1H, ddd, *J* = 11.7, 8.6, 6.5 Hz, $\frac{1}{2} \times CH_2$), 2.04 (3H, s, <u>Me</u>^{quinone}), 1.71 (3H, d, *J* = 5.2 Hz, <u>Me</u>^{diene}); ¹³C NMR (125 MHz, CDCl₃) δ 197.74, 193.13, 165.02, 147.24, 142.11, 129.76, 126.61, 81.80, 52.97, 52.95, 46.36, 44.00, 27.88, 18.32, 14.43; HRMS (ESI+): for [M+Na]⁺ calc.: 301.1046, found: 301.1033.

Methyl (±)-*rel*-(1*R*,6*S*,8*R*)-1-methoxy-4,6,8-trimethyl-2,5-dioxo-8-(prop-1-en-2-yl)bicycle[4.2.0]oct-3-ene-3-carboxylate (15): Quinone 1j (76 mg, 0.362 mmol in CH₂Cl₂) and diene 2c (0.08 mL, 0.707 mL in CH₂Cl₂) were reacted following the general method. After fifteen days, the solvent was evaporated and the crude mixture

was purified by flash chromatography on silica gel (9/1 cyclohex./AcOEt) to give the title compound **15** (25 mg, 24% in CH₂Cl₂) as a yellow oil; R_f (7/3 cyclohex./AcOEt): 0.62; ¹H NMR (500MHz, CDCl₃) δ 4.96 (1H, s, ½ × CH₂^{vinyl}), 4.79 (1H, s, ½ × CH₂^{vinyl}), 3.92 (3H, s, CO₂Me), 3.24 (1H, dd, *J* = 11.3, 5.1 Hz, CH^{quinone}), 3.16 (3H, s, OMe), 2.96 (1H, appearing as t, *J* = 11.3 Hz, ½ × CH₂^{cyclobut.}), 2.07 (3H, s, MeO₂CCCMe), 2.06-2.03 (1H, m, ½ × CH₂^{cyclobut.}), 1.82 (3H, s, Me^{vinyl}), 1.14 (3H, s, Me^{cyclobut.}); ¹³C NMR (125 MHz, CDCl₃) δ 199.19, 193.80, 165.04, 147.74, 147.66, 143.97, 110.99, 85.90, 52.97, 52.76, 51.37, 43.90, 34.09, 24.32, 20.46, 14.63; HRMS (ESI+): for [M+Na]⁺ calc.: 315.1203, found: 315.1189.

(+)-(1*S*,*4R*,4a*S*,8a*R*)-6-((*S*)-*p*-tolylsulfinyl)-1,4,4a-8a-tetrahydro-1,4-methanonaphthalene-5,8-dione (α -16): Quinone 1k (151 mg, 0.611 mmol in CH₂Cl₂; 158 mg, 0.640 mmol in HFIP) and diene 2a (0.06 mL, 0.713 mmol in CH₂Cl₂; 0.06 mL, 0.713 mmol in HFIP) were reacted following standard procedure. The crude product was purified by flash chromatography on demetallated silica gel (100/0 to 100/5 CH₂Cl₂/acetone) to give α -14 (116 mg, 61% in CH₂Cl₂; 120 mg, 60% in HFIP) in the second fraction as a yellow oil; R_f (10/1 CH₂Cl₂/acetone): 0.48; [α]_D²⁰ (c = 1.0, CHCl₃): +273.2°; ¹H NMR (500 MHz, CDCl₃) δ 7.53 (2H, d, *J* = 8.8 Hz, 2 × C<u>H</u>^{*p*-tolyl}), 7.27 (2H, d, *J* = 8.8 Hz, 2 × C<u>H</u>^{*p*-tolyl}), 7.16 (1H, s, ArS(O)CC<u>H</u>), 5.83 (1H, dd, *J* = 6.1, 3.1 Hz, <u>H</u>CCH^{diene}), 4.81 (1H, dd, *J* = 6.1, 2.7 Hz, HCC<u>H^{diene}</u>), 3.47 (1H, s(br), C<u>H^{bridge}</u>), 3.28-3.18 (3H, m, C<u>H^{bridge}</u> + 2 × C<u>H^{angular}</u>), 2.38 (3H, s, Ar<u>Me^{*p*-tolyl</sub>), 1.49-1.23 (2H, m, C<u>H₂^{bridge}</u>); ¹³C NMR (125 MHz, CDCl₃) δ 196.74, 196.16, 161.16, 142.81, 139.07, 136.58, 135.34, 134.13, 130.00, 126.10, 50.26, 49.85, 49.74, 49.68, 49.42, 21.60.</u>}

(+)-(1*R*,4*S*,4*aR*,8*aS*)-6-((*S*)-*p*-tolylsulfinyl)-1,4,4a-8a-tetrahydro-1,4-methanonaphthalene-5,8-dione (β-16): The same procedure as α-16 was followed to give β-16 (54 mg, 28% in CH₂Cl₂; 36 mg, 18% in HFIP) in the first fraction as a yellow solid; R_f (10/1 CH₂Cl₂/acetone): 0.61; m_p: 162-163°C; $[\alpha]_D^{20}$ (c = 1.0, CHCl₃): +471.6°; ¹H NMR (500 MHz, CDCl₃) δ 7.60 (2H, d, *J* = 7.7 Hz, 2 × C<u>H^{*p*-tolyl</sub>), 7.27 (2H, d, *J* = 7.7 Hz, 2 × C<u>H^{*p*-tolyl</sub>), 7.21 (1H, s, ArS(O)CCH), 6.19-6.14 (2H, m, HCCH^{diene}), 3.59-3.48 (2H, m, 2 × C<u>H^{bridge}), 3.17 (2H, ddd, *ABXY*, *J_{AB}* = 8.5 Hz, *J_{AX}* = *J_{BY}* = 4.0 Hz, Δv_{AB} = 49.0 Hz, <u>HCCH^{angular}</u>), 2.38 (3H, s, Ar<u>Me^{*p*-tolyl</sub>), 1.63-1.42 (2H, m, CH₂^{bridge}); ¹³C NMR (125 MHz, CDCl₃) δ 196.94, 196.03, 160.95, 142.85, 142.65, 137.29, 135.83, 135.43, 130.28, 125.92, 50.45, 49.65, 49.07, 48.87 (two signals at the same shielding), 48.86, 21.67.</u>}</u>}</u></u>}

6,7-dimethylnaphthalene-1,4-dione (17): Quinone **1k** (100 mg, 0.406 mmol in CH₂Cl₂; 152 mg, 0.615 mmol in HFIP) and diene **2c** (0.05 mL, 0.442 mmol in CH₂Cl₂; 0.07 mL, 0.619 mmol in HFIP) were reacted following general procedure. In the case of HFIP, once the cycloaddition was over, the solvent was evaporated *in vacuo* and replaced by the same volume of CH₂Cl₂ and the pyrolysis was allowed overnight. The crude product was purified by flash chromatography on demetallated silica gel (7/3 cyclohex./CH₂Cl₂) to give **15** (8 mg, 11% in CH₂Cl₂; 17 mg, 15% in HFIP) as a brown powder; R_f (6/4/0.5 cyclohex./CH₂Cl₂/acetone): 0.54; m_p: 117-119°C; ¹H NMR (500 MHz, CDCl₃) δ 7.82 (2H, s, 2 × MeCC<u>H</u>), 6.90 (2H, s, <u>HCCH</u>^{quinone}), 2.40 (6H, s, 2 × <u>Me</u>CCH); ¹³C NMR (125 MHz, CDCl₃) δ 185.50, 143.95, 138.69, 130.05, 127.57, 20.36.

(+)-(1*R*,4*S*,4a*R*,8a*S*)-6-chloro-7-((*S*)-*p*-tolylsulfinyl)-1,4,4a,8a-tetrahydro-1,4-methanonaphthalene-5,8-dione (α -18): Quinone 1I (106 mg, 0.377 mmol in CH₂Cl₂; 104 mg, 0.370 mmol in HFIP) and diene 2a (0.06 mL, 0.713 mmol in CH₂Cl₂; 0.06 mL, 0.713 mmol in HFIP) were reacted following the general procedure. The crude product was purified by flash chromatography on demetallated silica gel (100% CH₂Cl₂) to give α -16 (55 mg, 42% in CH₂Cl₂; 72 mg, 55% in HFIP) in the first fraction as a yellow oil; R_f (20/1 CH₂Cl₂/acetone): 0.62; [α]_D²⁰ (c = 0.75, CHCl₃): +132.0°; ¹H NMR (500 MHz, CDCl₃) δ 7.67 (2H, d, *J* = 8.1 Hz, 2 × C<u>H</u>^{*p*-tolyl}), 7.30 (2H, d, *J* = 8.1 Hz, 2 × C<u>H</u>^{*p*-tolyl}), 6.00 (1H, dd, *J* = 5.6, 2.8 Hz, <u>H</u>CCH^{diene}), 5.86 (1H, dd, *J* = 5.6, 2.8 Hz, HCC<u>H</u>^{diene}), 3.58-3.52 (1H, m, C<u>H</u>^{bridge}), 3.52-3.46 (1H, m, C<u>H</u>^{bridge}), 3.36 (1H, dd, *J* = 8.5, 3.9 Hz, C<u>H</u>^{angular}), 3.31 (1H, dd, *J* = 8.5, 3.9 Hz, C<u>H</u>^{angular}), 2.39 (3H, s, Ar<u>Me</u>^{p-tolyl}), 1.48 (2H, m, C<u>H</u>₂^{bridge}); ¹³C NMR (125 MHz, CDCl₃) δ 192.44, 190.05, 152.24, 148.35, 142.33, 138.19, 135.83, 135.08, 130.09, 125.29, 50.37, 49.79, 49.41, 48.52, 21.61.

(+)-(1*S*,4*R*,4a*S*,8a*R*)-6-chloro-7-((*S*)-*p*-tolylsulfinyl)-1,4,4a,8a-tetrahydro-1,4-methanonaphthalene-5,8-dione (β-18): The same procedure as α-18 was followed to give β-18 (43 mg, 33% in CH₂Cl₂; 21 mg, 17% in HFIP) in the second fraction as yellow solid; R_f (20/1 CH₂Cl₂/acetone): 0.53; $[\alpha]_D^{20}$ (c = 0.5, CHCl₃): +89.9°; m_p:102-104°C; ¹H NMR (500 MHz, CDCl₃) δ 7.68 (2H, d, *J* = 8.1 Hz, 2 × C<u>H^{*p*-tolyl</sub></sub>), 7.30 (2H, d, *J* = 8.1 Hz, 2 × C<u>H^{*p*-tolyl</sub></sub>), 6.04 (1H, dd, *J* = 5.6, 2.9 Hz, <u>H</u>CCH^{diene}), 5.93 (1H, dd, *J* = 5.6, 2.8 Hz, HCC<u>H^{diene}</u>), 3.60-3.53 (1H, m, C<u>H^{bridge}</u>), 3.53-3.46 (1H, m, C<u>H^{bridge}</u>), 3.35 (2H, ddd, *AB*XY, *J_{AB}* = 8.8 Hz, *J_{AX}* = *J_{BY}* = 3.7 Hz, Δv_{AB} = 13.7 Hz, <u>H</u>CC<u>H^{angular}</u>), 2.40 (3H, s, Ar<u>Me^{*p*-tolyl</sub>), 1.56-1.40 (2H, m, C<u>H₂^{bridge}</u>); ¹³C NMR (125 MHz, CDCl₃) δ 192.31, 189.86, 152.26, 148.53, 142.37, 138.22, 136.09, 135.53, 130.13, 125.35, 50.47, 49.21, 49.03, 48.93, 48.89, 21.62.</u>}</u>}</u>}

(4a*S*,8a*R*)-2-chloro-6,7-dimethyl-3-((*S*)-*p*-tolylsulfinyl)-4a,5,8,8a-tetrahydronaphthalene-1,4-dione (α -19) and (4a*R*,8a*S*)-2-chloro-6,7-dimethyl-3-((*S*)-*p*-tolylsulfinyl)-4a,5,8,8a-tetrahydronaphthalene-1,4-dione (β -19) : Quinone 1I (97 mg, 0.344 mmol in CH₂Cl₂; 30 mg, 0.107 mmol in HFIP) and diene 2c (0.09 mL, 0.795 mmol in CH₂Cl₂; 0.02 mL, 0.177 mmol in HFIP) were reacted following general procedure to give a mixture of α -19 and β -19 (112 mg, 90%, α/β : 79/21 in CH₂Cl₂; 32 mg, 82%, α/β : 39/61 in HFIP) as a light orange solid foam: R_f (20/1 CH₂Cl₂/acetone): 0.67; ¹H NMR of the α/β mixture obtained from dichloromethane (400 MHz, C₆D₆) δ 7.90-7.79 (2H, m, 2 × C<u>H^{*p*-tolyl</sub>), 6.90-6.80 (2H, m, 2 × C<u>H^{*p*-tolyl</sub>), 2.40-1.95 (2H, m), 1.90 (0.63H, s(br), ArMe^{*p*-tolyl} (β)), 1.88 (2.37H, s(br), ArMe^{*p*-tolyl} (α)), 1.85-1.33 (4H, m), 1.29 (2.37H, s(br), MeCCMe (α)), 1.27 (0.63H, s(br), MeCCMe (β)), 1.18 (0.63H, s(br), MeCCMe (β)), 1.15 (2.37H, s(br), MeCCMe (α)).</u>}</u>}

Acknowledgements

We thankfully acknowledge the work of Pr. Johan Wouters and Dr. Nikolai Tumanov (Unité de Chimie Physique Théorique et Structurale, Laboratoire de Chimie Biologique et Structurale, University of Namur) for the X-ray analyses of our crystalline compounds.

Supplementary Material

Copies of ¹H and ¹³C NMR spectra of synthesized compounds, as well as crystallographic data of compounds **1***j*, **\alpha-3***a*, **3***f*, **3***g*, **5***i* and **5***j* are available in the supplementary material file associated with this paper. References used to compare the data of compounds that were already described in the literature are also cited in the supplementary material file.

References

- [1] Nicolaou, K. C.; Snyder, S.A.; Montagnon, T.; Vassilikogiannakis, G. Angew. Chem. Int. Ed. 2002, 41, 1668-1698 and references cited therein. https://doi.org/10.1002/1521-3773(20020517)41:10<1668::AID-ANIE1668>3.0.CO;2-Z
- [2] Nawrat, C. C.; Moody, C. J. Angew. Chem. Int. Ed. 2014, 53, 2056-2077. https://doi.org/10.1002/anie.201305908

- [3] Corey, E. J. Angew. Chem. Int. Ed. 2002, 41, 1650-1667. https://doi.org/10.1002/1521-3773(20020517)41:10<1650::AID-ANIE1650>3.0.CO;2-B
- [4] Carreño, M. C.; Urbano, A. Synlett 2005, 1-25. <u>https://doi.org/10.1055/s-2004-834813</u>
- [5] Krohn, K. Angew. Chem. Int. Ed. Engl. 1986, 25, 790-807 and references therein. <u>https://doi.org/10.1002/anie.198607901</u>
- [6] Castro, M. À.; Gamito, A. M.; Tangarife-Castaño, V.; Zapata, B.; del Corral, J. M.; Mesa-Arango, A. C.; Betancur-Galvis, L.; San Feliciano, A. *Eur. J. Med. Chem.* 2013, 67, 19-27. <u>https://doi.org/10.1016/j.ejmech.2013.06.018</u>
- [7] Mohan Raj, R.; Balasubramanian, K. K.; Easwaramoorthy, D. Org. Biomol. Chem. 2017, 15, 1115-1121 and references therein. <u>https://doi.org/10.1039/C6OB02006B</u>
- [8] Veguillas, M.; Redondo, M. C.; Garcia, I.; Ribagorda, M.; Carreño, M. C. Chem. Eur. J. 2010, 16, 3707-3719 and references therein. <u>https://doi.org/10.1002/chem.200902796</u>
- [9] Payette, J. N.; Yamamoto, H. J. Am. Chem. Soc. 2007, 129, 9536-9537. https://doi.org/10.1021/ja0735958
- [10] Jarvo, E. R.; Lawrence, B. M.; Jacobsen, E. N. Angew. Chem. Int. Ed. 2005, 44, 6043-6046 and references therein. <u>https://doi.org/10.1002/anie.200502176</u>
- [11] Kelly, T. R.; Whiting, A.; N. S. Chandrakumar, J. Am. Chem. Soc. 1986, 108, 3510-3512. <u>https://doi.org/10.1021/ja00272a058</u>
- [12] Kelly, T. R.; Vaya, J.; Ananthasubramanian, L. J. Am. Chem. Soc. 1980, 102, 5983-5984 and references therein. <u>https://doi.org/10.1021/ja00538a081</u>
- [13] Kraus, G. A.; Zhang, N.; Wei, J. K.; Jensen, J. H. *Eur. J. Org. Chem.* **2005**, 3040-3044. <u>https://doi.org/10.1002/ejoc.200500202</u>
- [14] Hawley, R.; Bauman, J. G.; Rapoport, H. J. Org. Chem. **1985**, *50*, 1569-1573. <u>https://doi.org/10.1021/jo00210a001</u>
- [15] Carreño, M. C.; Ribagorda, M.; Somoza, A.; Urbano, A. Chem. Eur. J. 2007, 13, 879-890. <u>https://doi.org/10.1002/chem.200600809</u>

- [16] Kraus, G. A.; S. Woo, H. J. Org. Chem. **1986**, *51*, 114-116. https://doi.org/10.1021/jo00351a030
- [17] Lanfranchi, D. A.; Hanquet, G. J. Org. Chem. **2006**, *71*, 4854-4861. <u>https://doi.org/10.1021/jo060486n</u>
- [18] Lanfranchi, D.A.; Bour, C.; Hanquet, G. *Eur. J. Org. Chem.* **2011**, 2818-2826. <u>https://doi.org/10.1002/ejoc.201100207</u>
- [19] Carreño, M. C.; Enriquez, À.; Garcia-Cerrada, S.; Sanz-Cuesta, M. J.; Urbano, A.; Maseras, F.; Nonell-Canals, A. Chem. Eur. J. 2008, 14, 603-620 and references therein. <u>https://doi.org/10.1002/chem.200700762</u>
- [20] Del Hoyo, A. M.; Urbano, A.; Carreño, M. C. *Org. Lett.* **2016**, *18*, 20-23. <u>https://doi.org/10.1021/acs.orglett.5b03029</u>
- [21] Carreño, M. C.; Di Vitta, C.; Urbano, A. *Chem. Eur. J.* **2000**, *6*, 906-913 and references therein. <u>https://doi.org/10.1002/(SICI)1521-3765(20000303)6:5<906::AID-CHEM906>3.0.CO;2-G</u>
- [22] Li, C. J. *Chem. Rev.* **1993**, *93*, 2023-2035. <u>https://doi.org/10.1021/cr00022a004</u>
- [23] Cativiela, C.; García, J. I.; Gil, J.; Martinez, R. M.; Mayoral, J. A.; Salvatella, L.; Urieta, J. S.; Mainar, A. M.; Abraham, M. H. J. Am. Chem. Soc., Perkin Trans 2 1997, 653-660. <u>https://doi.org/10.1039/A6017176</u>
- [24] Kiselev, V. D.; Kornilov, D. A.; Sedov, I. A.; Konovalov, A. I. Int. J. Chem. Kin. 2017, 61-68. <u>https://doi.org/10.1002/kin.21057</u>
- [25] Cativiela, C.; García, J. I.; Mayoral, J. A.; Salvatella, L. *Can. J. Chem.* **1994**, *72*, 308-311. https://doi.org/10.1139/v94-048
- [26] Dohi, T.; Yamaoka, N.; Kita, Y. *Tetrahedron* **2010**, *66*, 5775-5785 and references cited therein. <u>https://doi.org/10.1016/j.tet.2010.04.116</u>
- [27] Tzouma, E.; Mavridis, I.; Vidali; V.P.; Pitsinos, E. N. Tetrahdron Lett. 2016, 3643-3647 and references cited therein. <u>https://doi.org/10.1016/j.tetlet.2016.06.133</u>
- [28] Bolm, C.; Martin, M.; Simic, O.; Verruci, M. *Org. Lett.* **2003**, *5*, 427-429. <u>https://doi.org/10.1021/ol027273e</u>
- [29] Glinkerman, C. M.; Boger, D. L. J. Am. Chem. Soc. 2016, 138, 12408-12413.

https://doi.org/10.1021/jacs.6b05438

- [30] Mubofu, E. B.; Engberts, J. B. F. N. J. Phys. Org. Chem. 2004, 17, 180-186. <u>https://doi.org/10.1002/poc.711</u>
- [31] Carreño, M. C.; García Ruano, J. L.; Toledo, M. A.; Urbano, A. *J. Org. Chem.* **1996**, *61*, 503-509. <u>https://doi.org/10.1021/jo951438y</u>
- [32] Carreño, M. C.; García Ruano, J. L.; Urbano, A. *Tetrahedron Lett.* **1989**, *30*, 4003-4006. <u>https://doi.org/10.1016/S0040-4039(00)99307-9</u>
- [33] Carreño, M. C.; García Ruano, J. L.; Lafuente, C.; Toledo, M. A. *Tetrahedron: Asymmetry* 1999, 10, 1119-1128. https://doi.org/10.1016/S0957-4166(99)00094-4
- [34] Carreño, M. C.; García Ruano, J. L.; Toledo, M. A.; Urbano, A. Tetrahedron Lett. **1994**, *35*, 9759-9762. <u>https://doi.org/10.1016/0040-4039(94)88379-3</u>
- [35] Carreño, M. C.; García Ruano, J. L.; Urbano, A. J. Org. Chem. **1992**, *57*, 6870–6876. <u>https://doi.org/10.1021/jo00051a036</u>
- [36] Hubbard, J. S.; Harris, T. M. *J. Org. Chem.* **1981**, *46*, 2566-2570. https://doi.org/10.1021/jo00325a026
- [37] Evain-Bana. E.; Schiavo, L.; Bour, C.; Lanfranchi, D. A.; Berardozzi, S.; Ghirga, F.; Bagrel, D.; Botta, B.; Hanquet, G.; Mori, M. J. Enzym. Inhib. Med. Chem. 2017, 32, 113-118. <u>https://doi.org/10.1080/14756366.2016.1238364</u>
- [38] Xia, L.; Idhayadhulla, A.; Lee, Y. R. *Mol. Divers* **2016**, *20*, 17-28. <u>https://doi.org/10.1007/s11030-015-9630-2</u>
- [39] Altemöller, M.; Gehring, T.; Cudaj, J.; Podlech, J.; Goesmann, H.; Feldmann, C.; Rothenberger, A. Eur. J. Org. Chem. 2009, 2130-2140. <u>https://doi.org/10.1002/ejoc.200801278</u>
- [40] Solladié, G.; Hutt, J.; Girardin, A. *Synthesis* **1987**, 173. <u>https://doi.org/10.1055/s-1987-27877</u>
- [41] Mal, D.; Ray, S. *Eur. J. Org. Chem.* **2008**, 3014-3020. https://doi.org/10.1002/ejoc.200800218