

The mock-up: A complementary element to understand the mechanical behavior of cradled panel paintings

Norman Verschueren, Delphine Jullien, Meriam El Ouahabi, J.C. Dupré

▶ To cite this version:

Norman Verschueren, Delphine Jullien, Meriam El Ouahabi, J.C. Dupré. The mock-up: A complementary element to understand the mechanical behavior of cradled panel paintings. ICOM-CC 20th Triennial Conference - Working Towards a Sustainable Past, Sep 2023, Valencia, Spain. hal-04459702

HAL Id: hal-04459702 https://hal.science/hal-04459702

Submitted on 15 Feb 2024

HAL is a multi-disciplinary open access archive for the deposit and dissemination of scientific research documents, whether they are published or not. The documents may come from teaching and research institutions in France or abroad, or from public or private research centers. L'archive ouverte pluridisciplinaire **HAL**, est destinée au dépôt et à la diffusion de documents scientifiques de niveau recherche, publiés ou non, émanant des établissements d'enseignement et de recherche français ou étrangers, des laboratoires publics ou privés.

València 2023

WOOD, FURNITURE, AND LACQUER

The mock-up: A complementary element to understand the mechanical behavior of cradled panel paintings

Norman Verschueren¹, Delphine Jullien³, Meriam El Ouahabi², Jean-Christophe Dupré⁴

Paintings Conservation Department, ESA Saint-Luc School of Arts, Liège, Belgium
 UR AGEs, University of Liège, and Conservation Department, ESA Saint-Luc School of Arts, Liège, Belgium
 LMGC, University of Montpellier – CNRS, Montpellier, France
 Pprime Institute, University of Poitiers – CNRS, Poitiers, France

Introduction

Using a mock-up, we aim to recreate the mechanical stresses applied to the panel during the thinning process and throughout the installation of the cradle.

The original panel

Pietà, Flemish painted oak panel, Church of Saint-Denis, Liege, Belgium, 1070 x 683 x 3 mm. 4 boards: quarter and half quarter cutting. 19th century cradle: 10 vertical uprights and 12 horizontal crosspieces, common spruce.




Fig.1. (a) Front and (b) back faces of the panel studied.

Materials and Methods

Historical Sources – 18th and 19th centuries: MERIMEE, J.-F.-L., *De la peinture à l'huile*, Paris, ed.Mme Huzard-Vallat, 1830, p.260.


HORSIN-DEON, S., *De la conservation et de la restauration des tableaux*, Paris, 1851, p.36.




Three phases:

- ¹ ······ Manufacturing process.
 - > Selection of oak boards;
 - ➤ Gluing: 10% fish glue / 100 ml of water;
 - \succ Preparation CaCO₃, and oil glazes.

2 ────Thinning process (Only panel 4b) → Before: 2 months 43% RH / 19°C;



The thinned panel – 3 mm thick ▷ After 24 hours: Deflection 6 mm, sliding crosspieces. ▷ Over 9 months: Constant curvature, sliding crosspieces. □ Between 1609/21 and 2009/22 RH Variations from 43% to 56%. Fig.5a. Monitoring, thinned panel Fig.4b. After 60 days: First cracks of 70 mm and 90 mm: upper part of the panel. Identical crack to the original panel (220 mm).





- \rightarrow Deflection of 3mm.
- > Thinning atmosphere: 80% RH / 24 hours;
 - \rightarrow Tickness 8 mm to 3 mm.

³ ----- Installing the cradles.

- \geq 7 fixed uprights and 9 sliding crosspieces;
- Gluing: 50% bone glue / 100ml water and press for 24 hours.




Fig.3b. Cradle process.



Difficulties Homogeneity, precision, controlled glue application.





1030 x 507 x 3 mm.

Fig.4a. Front and back, unthinned panel, 818 x 525 x 7 mm.

Methodology: 15% humidity variations, monitoring: 10 days / 9 months.



Fig.6a. Detail of two cracks - thinned panel mock-up.

Fig.6b. Detail - crack on the original panel.

Understanding alterations

 \Rightarrow Thinning process \rightarrow Release of compressive, tensile and shear stresses.

 \Rightarrow Installing the cradles \rightarrow New supply of moisture, high compressive stress and crushing of the fibres.

The conservation conditions of cradled panels

Humidity variations \Box Compression Set Heterogeneous swelling: areas under the uprights and free areas + Shear and compressive stresses

CRACKS

Conclusion

Mock-up usefull to mimic the effects of thinning process and cradle:
 Mechanical degaviour of the panel depends on its thickness, cradle density and conservation environment;

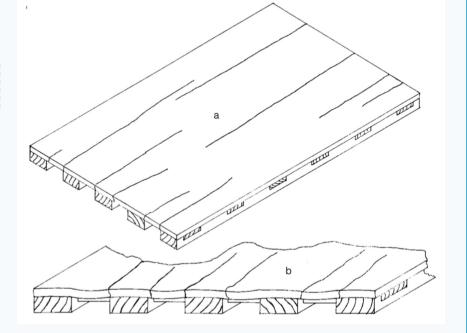
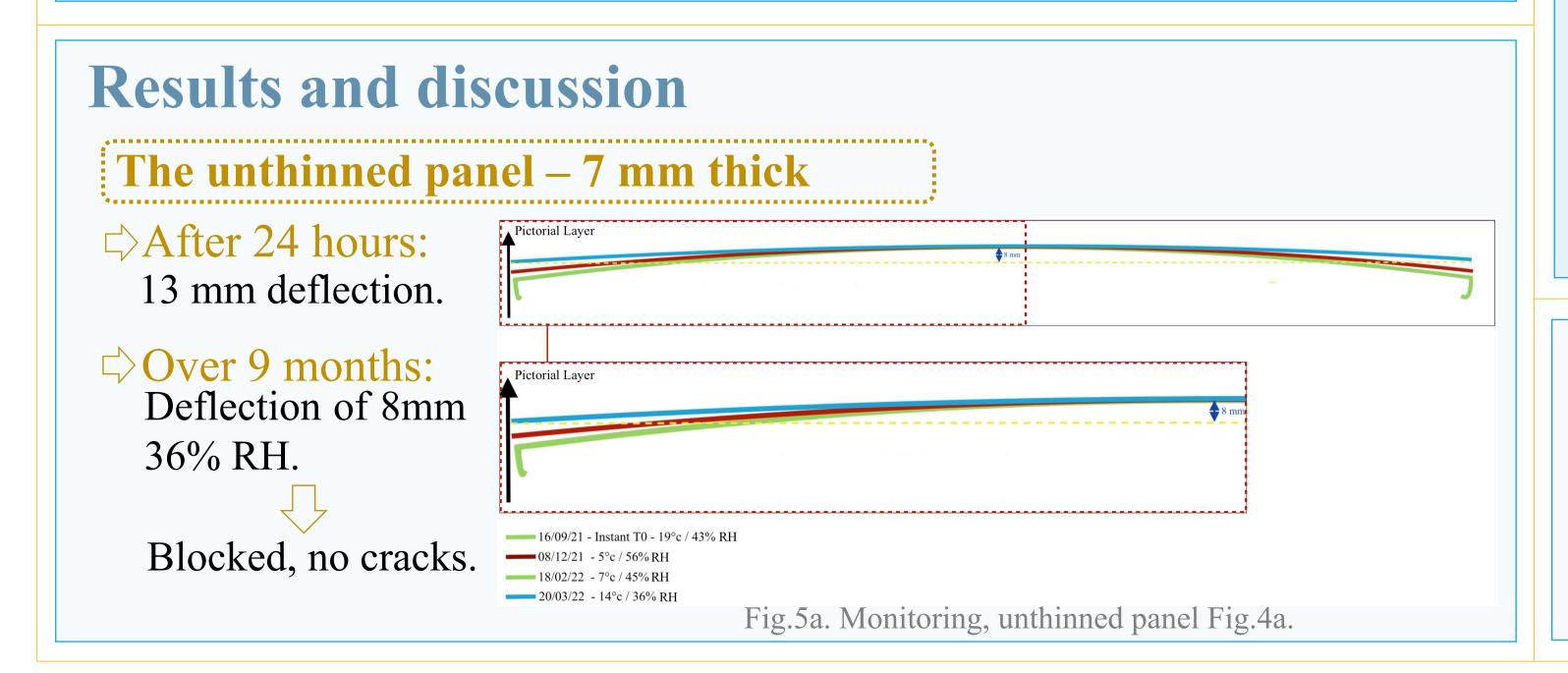


Fig.7. Fractures at the edges with the uprights. ©*BOBAK, S. 1995*



- ➤ Validation of a numerical approach by a mock-up instead of a historical panel.
- ➢Interdisciplinary work, based on proven historical sources and new experimental data:

➢ Difficulties of interpreting historical sources (vocabulary, glue).

References

BOBAK, S., « A Flexible Unattached Auxiliary Support », in DARDES, K., ROTHE, A., The structural Conservation of Panel Paintings: proceeding of a symposium at the J.Paul Getty Museum, 24-28 April 1995, Los Angeles, p.371.
GUITARD, D., *Mécanique du matériau bois et composites*, coll. Nobla, Cépaduès, Toulouse, 1987.
HILL STONER, J., RUSHFIELD, R., *Conservation of easel paintings*, Routledge, Taylor & Francis group, London, 2012, pp.70-71.
HOADLEY, B., « Chemical and Physical Properties of wood », in DARDES, K., ROTHE, A., The structural Conservation of Panel Paintings: proceeding of a symposium at the J.Paul Getty Museum, 24-28 April 1995, Los Angeles, pp.18-19.
HORSIN-DEON, S., *De la conservation et de la restauration des tableaux*, Paris, 1851, p.36.
MERIMEE, J.-F.-L., *De la peinture à l'huile*, Paris, ed.Mme Huzard-Vallat, 1830, p.260.
STOLS-WITLOX, M.J.N, *Historical recipes for preparatory layers for oil paintings in manuals*, manuscripts and handbooks in North West Europe, 1550-1900: analysis and reconstructions, University of Amsterdam, vol.1, 2014.





Author for Correspondence: Norman Verschueren Verschuerennorman@gmail.com