

Experimental and numerical study of fire spread on a wooden façade

Bouaza Lafdal, Romain Meinier, Lucas Terrei, Gilles Parent, Zoubir Acem,

Rabah Mehaddi, Pascal Boulet, Arnaud Trouvé

▶ To cite this version:

Bouaza Lafdal, Romain Meinier, Lucas Terrei, Gilles Parent, Zoubir Acem, et al.. Experimental and numerical study of fire spread on a wooden façade. IAFSS, Oct 2023, Tsukuba, France. 162, 2021. hal-04454710

HAL Id: hal-04454710 https://hal.science/hal-04454710

Submitted on 14 Feb 2024

HAL is a multi-disciplinary open access archive for the deposit and dissemination of scientific research documents, whether they are published or not. The documents may come from teaching and research institutions in France or abroad, or from public or private research centers.

L'archive ouverte pluridisciplinaire **HAL**, est destinée au dépôt et à la diffusion de documents scientifiques de niveau recherche, publiés ou non, émanant des établissements d'enseignement et de recherche français ou étrangers, des laboratoires publics ou privés.

Experimental and numerical study of fire spread on a wooden façade

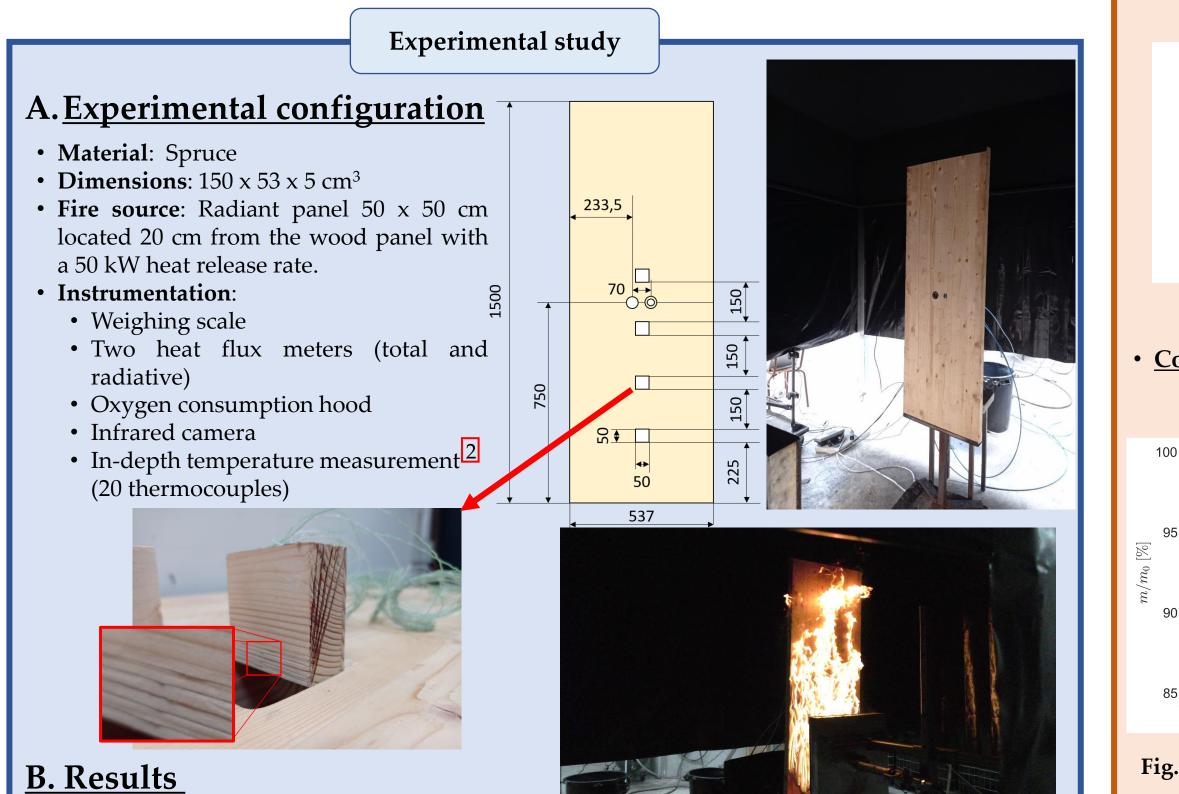
Bouaza LAFDAL¹, Romain MEINIER¹, Lucas TERREI¹, Gilles PARENT¹, Zoubir ACEM¹, Rabah MEHADDI¹, Pascal BOULET¹ and Arnaud TROUVÉ²

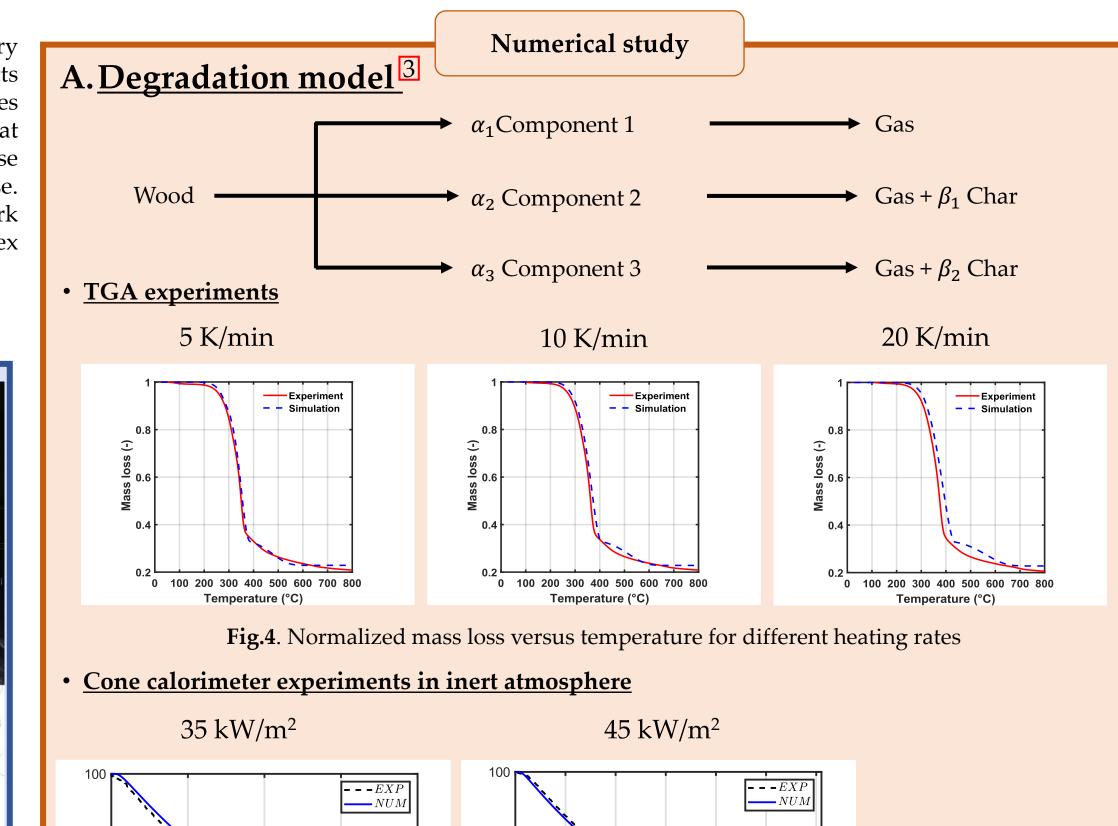
¹Université de Lorraine, CNRS, LEMTA, F-54000, Nancy, France.

²Department of Fire Protection Engineering, University of Maryland, College Park, MD, 20742, USA.

Context and Objectives

Wood has become one of the key elements of modern construction. However, wood remains a very reactive material, which implies a higher risk in terms of fire safety. To understand the different aspects of façade fires, a national project called FIREWALL+ has been launched in France. The main objectives of the FIREWALL+ project are to answer some fundamental questions about the main mechanisms that control fire propagation, the interaction between the flow and the façade, etc. In order to answer these questions, medium and large-scale experiments have been conducted, establishing a detailed database. These experiments will then be used to validate existing numerical codes, in the present work FireFOAM¹¹ was used. Afterwards, these numerical tools will be used to study more complex phenomena that cannot be adressed experimentally.





• Heat release rate (HRR)

- Good agreement between HRR measured by oxygen consumption and HRR calculated based on mass loss rate.
- Heat of combustion ranges from 13 MJ/kg to 18 MJ/kg

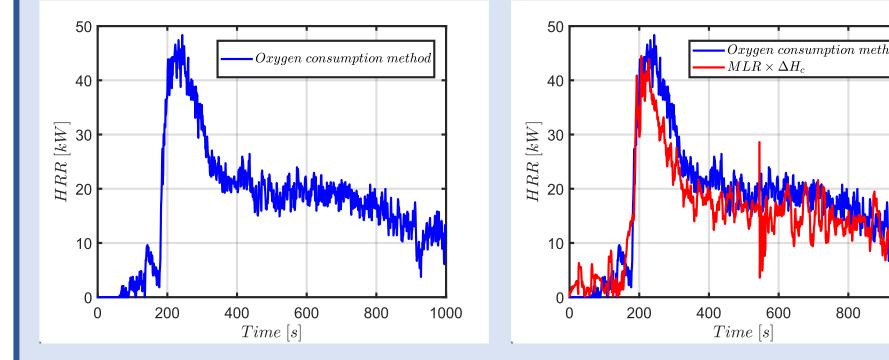
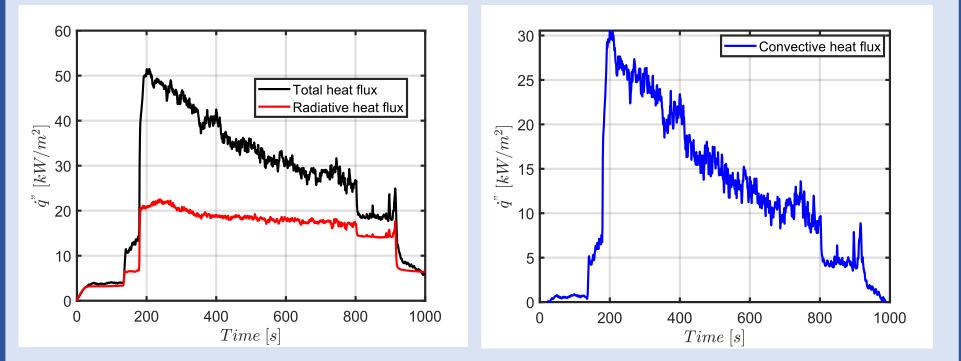
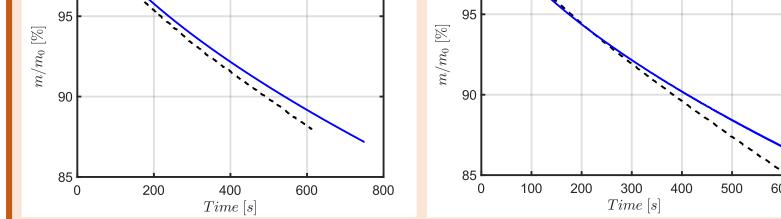


Fig.1. Evolution of the HRR

• Heat flux at the panel surface

- The convective heat flux is determined from the differences between total and radiative heat flux.
- In the early stages, heat transfer is dominated by convection.
- The radiative heat flux is practically constant, while the convective heat flux decreases.





Good agreement between the measured and the predicted mass loss

Fig.5. Normalized mass loss for cone calorimeter tests under inert atmosphere

B. Full scale

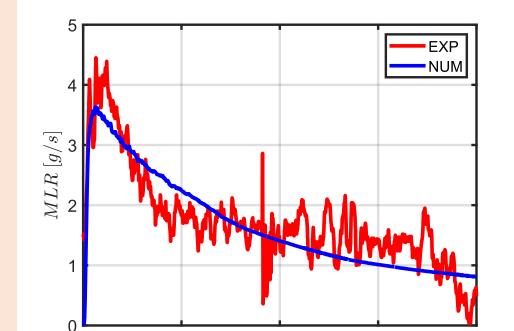
Model parameters

- angles
- Viscosity)
 - > 2 cm for the fluid region, 1 cm for panel region

1000

800

The agreement between measured and predicted HRR and MLR is satisfying. Both quantities are presented since their independent measurements, as described in the previous section, provide additional validation of the results.



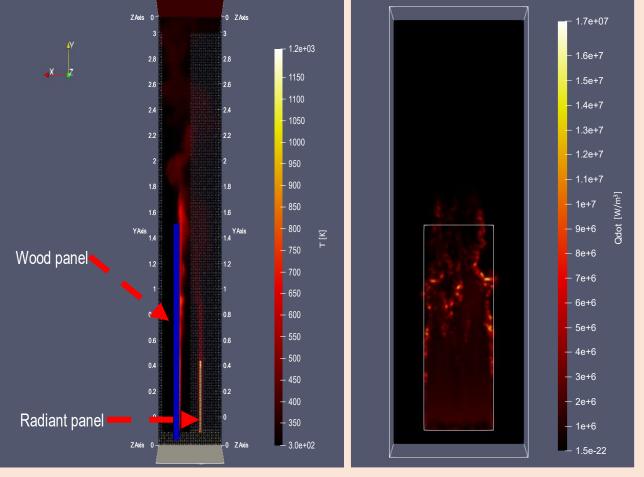
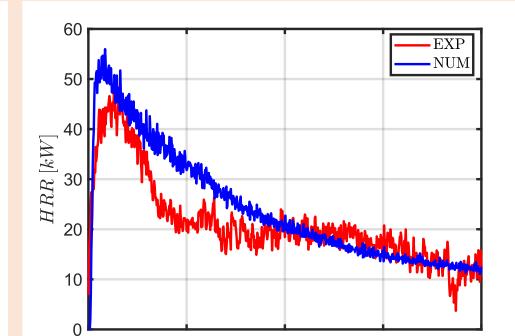


Fig.6. Numerical set-up (right) and an illustration of the reaction



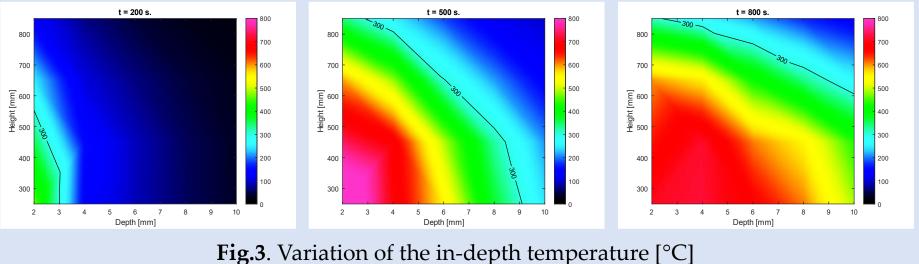
- Combustion > EDC
- Radiation ≻ FVDOM with 100 solid
- Turbulence > LES with WALE (Wall-Adapting Local Eddy-
- Grid size

HRR & MLR

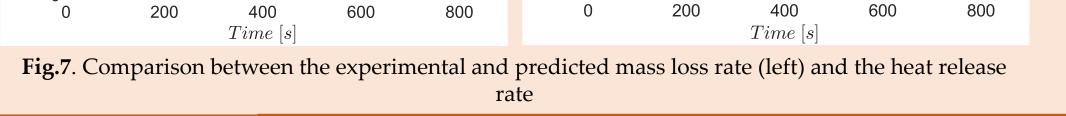
Fig.2. Variation of the total, radiative and convective heat flux

• In-depth temperature

- In-depth temperature profiles were provided by thermocouples embedded within the sample. Here, the 300 °C isotherm is presented, which is known to correspond to the char front position.
- At the end of the test, the panel had lost 1.4198 kg of its initial mass (the degraded surface is 70 cm high and 53 cm wide), i.e. an average char front thickness of 8.5 mm. A similar value is found based on the temperature measurements (slightly more than 10 mm).



Contact – bouaza.lafdal@univ-lorraine.fr



- This work was conducted as part of the FIREWALL+ project
- High Performance Computing resources were partially provided by the EXPLOR center hosted by the University de Lorraine
- https://github.com/fireFoam-dev/fireFoam-v1912

²Terrei Lucas, Zoubir Acem, Véronique Marchetti, Paul Lardet, Pascal Boulet, et Gilles Parent. « In-Depth Wood Temperature Measurement Using Embedded Thin Wire Thermocouples in Cone Calorimeter Tests ». International Journal of Thermal Sciences 162 (avril 2021): 106686. <u>https://doi.org/10.1016/j.ijthermalsci.2020.106686</u>.

³Hassan Flity, Mariam Abdo, Lucas Terrei, Zoubir Acem, Rabah Mehaddi, Paul Lardet, Gilles Parent « 3D-Modeling of thermal degradation of spruce wood under inert atmosphere » Fire Safety Journal 141 (2023) 103979





14th International Symposium on Fire Safety Science, Tsukuba, 21-27/10/2023