

"In their own words": delineating the contours of dyspnea invisibility in patients with advanced chronic obstructive pulmonary disease from quantitative discourse analysis

Jonathan Dedonder, Christelle Gelgon, Antoine Guerder, Nathalie Nion, Sophie Lavault, Capucine Morélot-Panzini, Jésus Gonzalez-Bermejo, Laelia Benoit, Thomas Similowski, Laure Serresse

▶ To cite this version:

Jonathan Dedonder, Christelle Gelgon, Antoine Guerder, Nathalie Nion, Sophie Lavault, et al.. "In their own words": delineating the contours of dyspnea invisibility in patients with advanced chronic obstructive pulmonary disease from quantitative discourse analysis. Respiratory Research, 2024, 25 (1), pp.21. 10.1186/s12931-023-02655-4. hal-04439743

HAL Id: hal-04439743 https://hal.science/hal-04439743v1

Submitted on 5 Feb 2024

HAL is a multi-disciplinary open access archive for the deposit and dissemination of scientific research documents, whether they are published or not. The documents may come from teaching and research institutions in France or abroad, or from public or private research centers. L'archive ouverte pluridisciplinaire **HAL**, est destinée au dépôt et à la diffusion de documents scientifiques de niveau recherche, publiés ou non, émanant des établissements d'enseignement et de recherche français ou étrangers, des laboratoires publics ou privés.

RESEARCH Open Access

"In their own words": delineating the contours of dyspnea invisibility in patients with advanced chronic obstructive pulmonary disease from quantitative discourse analysis

Jonathan Dedonder¹, Christelle Gelgon^{2,9}, Antoine Guerder³, Nathalie Nion^{4,5}, Sophie Lavault⁶, Capucine Morélot-Panzini^{5,6}, Jésus Gonzalez-Bermejo^{3,5}, Laelia Benoit^{7,8}, Thomas Similowski^{4,5} and Laure Serresse^{5,9*}

Abstract

Background Dyspnea conveys an upsetting or distressing experience of breathing awareness. It heavily weighs on chronic respiratory disease patients, particularly when it persists despite maximal treatment of causative abnormalities. The physical, psychological and social impacts of persistent dyspnea are ill-appreciated by others. This invisibility constitutes a social barrier and impedes access to care. This study aimed to better understand dyspnea invisibility in patients with chronic obstructive pulmonary disease (COPD) through quantitative discourse analysis.

Methods We conducted a lexicometric analysis (lemmatization, descending hierarchical classification, multicomponent analysis, similarity analysis) of 11 patients' discourses (6 men, severe COPD; immediate postexacerbation rehabilitation) to identify semantic classes and communities, which we then confronted with themes previously identified using interpretative phenomenological analysis (IPA).

Results Class#1 ("experience and need for better understanding"; 38.9% of semantic forms, 50% of patients) illustrates the gap that patients perceive between their experience and what others see, confirming the importance of dyspnea invisibility in patients' concerns. Class#2 ("limitations"; 28.7% of forms) and Class#3 (management"; 13.1% of forms) point to the weight of daily limitations in performing basic activities, of the need to accept or adapt to the constraints of the disease. These three classes matched previously identified IPA-derived themes. Class#4 ("hospitalization"; 18.2% of forms) points to the importance of interactions with the hospital, especially during exacerbations, which constitutes novel information.

Conclusions Lexicometry confirms the importance of dyspnea invisibility as a burden to COPD patients. **Keywords** Breathlessness, Dyspnea, Dyspnea invisibility, Chronic obstructive pulmonary disease, Pulmonary rehabilitation, Integrative medicine, Lexicometry

*Correspondence: Laure Serresse laure.serresse@aphp.fr Full list of author information is available at the end of the article



Background

Dyspnea is defined as a 'subjective experience of breathing discomfort that consists of qualitatively distinct sensations that vary in intensity.' It is considered the most severe of the burdens to patients with chronic respiratory diseases [1]. Conveying an upsetting or distressing experience of awareness of breathing, dyspnea is intimately associated with anxiety and fear. Beyond being a symptom, dyspnea is also an existential experience [2, 3]. This becomes particularly true when measures aiming to correct identified etiopathogenic abnormalities fail to provide relief, which defines persistent dyspnea [4, 5]. Persistent dyspnea is associated with diminishing abilities (e.g., inability to walk, talk, leave the house, or get out of bed) and increasing vulnerability, which, together with the development of sentiments of helplessness and unworthiness (e.g., through disappointment about caregivers' responses or embarrassment about symptoms or visible treatments) [6, 7] reduce the patients' spheres of action and thought and lead to social isolation [8].

Persistent dyspnea is charactized by its invisibility, namely the insufficient appreciation by others of what the experience represents for those concerned [2, 3]. Patients with persistent dyspnea complain of poor understanding from others and generally report a lack of solicitude, particularly from healthcare professionals [9]. Dyspnea invisibility leads to injustice by depriving patients of access to adequate care [10, 11], and, more generally, raises human rights issues [12]. To better understand the characteristics and the determinants of the invisibility of persistent dyspnea, we previously conducted a study in patients with severe chronic obstructive pulmonary disease (COPD). This study identified dyspnea invisibility as pleiomorphic, depending on temporality and interlocutors [13] and as an integral part of the patients' lived experience and burden. We reached these conclusions after applying an interpretative phenomenological analysis[14] approach to the content of semistructured patient interviews[13]. Indeed, we identified four themes relating to COPD-related dyspnea in itself: (1) envisioning one's death by suffocation; (2) losing autonomy and hope; (3) coping strategies; and (4) being exhausted by a longlasting burden. We also identified five themes relevant to dyspnea invisibility: (1) having been fooled by the insidious nature of dyspnea as a warning sign; (2) others' lack of awareness; (3) unshareability of the experience; (4) suffering that cannot be objectively measured; and (5) others' lack of empathetic concern.

Interpretative phenomenological analysis is a hypothesis-free qualitative research method focused on exploring someone's inner world to better understand a particular aspect of human experience [14]. It can be complemented by quantitative discourse analysis for corroboration [15]

or to make missed themes emerge. In the present study, ancillary to a previous study [13], we employed advanced lexicometric approaches (such as correspondence analysis and descending hierarchical classification) to analyze the content of the semistructured interviews conducted previously [13] and explore the patients' experience of dyspnea with a different methodology. This lexicometric analysis was conducted independently of the previously described interpretative phenomenological analysis [13]. We then tested the hypothesis that the two methods corroborate and complement each other.

Methods

General methodology

The detailed methodology followed to gather the patients' interviews has been described before [13]. In summary, we performed the study in the pulmonary rehabilitation division at the Pitié-Salpêtrière Hospital, a 1600-bed university hospital in Paris, France. Inclusion criteria were (1) age 18 or more; (2) severe COPD (GOLD classification stage 3 or 4 [16]); (3) pulmonary rehabilitation immediately after a severe COPD exacerbation; (4) no known or obvious cognitive deficiencies; and (5) adequate command of French. The study was conducted according to the principles of the Declaration of Helsinki. The participants were informed of the purpose and methods of the study. They provided written consent to participate. The study was approved by the ethical committee of Sorbonne University (Comité d'Éthique de la Recherche, decision #19-621). As previously described [13], face-to-face semistructured interviews were conducted to explore the experience of dyspnoea and its perception by others. The interview guide included two questions ('How do you live your breathing difficulties?' 'Do you think that people around you realize what you experience with your breathing?'). Follow-up questions could be asked to gain a deeper understanding of the topic (e.g., 'Tell me more about that,' 'What do you mean by this'). Over a six month period, we studied 11 consecutive patients with severe COPD (6 men, 5 women; age 71 [64.5–73], forced expiratory volume in 1 s–FEV1–30% [19.5–36.5]) during an immediate post-exacerbation respiratory rehabilitation stay, hence a very homogeneous group of individuals. The characteristics of the patients are provided in Additional file 1: Appendix S1. The median interview duration was 48 min (interquartile range 34.5-51). The interviews were recorded and transcribed verbatim.

Lexicometric analysis

Quantitative lexicometry consists of a corpus-driven process that deploys computer-assisted linguistic methods and specialized algorithms to exhaustively analyze

the content of a given semantic collection. It does so by formally reorganizing text sequences to explore lexicosemantic macrostructures and contrast different parts of the corpus [17]. Lexicometric analysis allows researchers to examine the content of participants' discourse and wording [18], resting upon the notion that recurrences are highly pertinent to identify consistent notions across individuals' discourses. Our lexicometric analysis was conducted by one of the investigators (JD), who specializes in this field of research. The lexical corpus was first expunged from the interviewer's interventions. It was then lemmatized, a process that reduces the different forms of a word to a single one (the "lemma") by removing inflectional differences (e.g., "talks," "talking," and "talked" are reduced to "talk"). The resulting output was automatically divided into units of context based on the number of occurrences and punctuation [19]. Next, matrices crossing individuals and units of context/lemmas (grammatical words such as articles and pronouns excluded) were constituted and explored with descending hierarchical classification [20] and multiple component analysis [19, 21]. Finally, similarity analysis was performed by generating a matrix of the presence or absence of co-occurrences. A network can be built from this co-occurrences matrix, and communities or groups of words can be detected and constitute network modules. Network modularity is a metric that compares the concentration of within-module links with a random distribution of the links between all network nodes. Modularity ranges between -0.5 and 1, and a positive value indicates that the number of within-group links exceeds the number expected in the absence of internal structure. Networks with high modularity (closer to 1) have dense word connections within communities but sparse connections between words in different communities [22]. The UCLouvain community detection algorithm [23] was used in the present study. The analysis was performed using IRaMuTeQ 0.7 alpha 2 R-based software (French dictionary; Laboratoire d'Études et de Recherches Appliquées en Sciences Sociales, Université de Toulouse 3, France).

Concordance between interpretative phenomenological analysis and lexicometry

For the purpose of triangulation, we combined data analysis triangulation and evaluators triangulation [24–26]. After data collection and transcription, the first evaluator (LS) transmitted the full corpus to the second evaluator (JD). From this point on, a strict noncommunication policy between them was followed to avoid any reciprocal influence. LS conducted the IPA analysis, while JD conducted the lexicometric analysis. Upon completion of these two separate processes,

each evaluator composed a comprehensive report that was communicated to the other one. The two evaluators then cross-examined their findings, amalgamated the analyses conducted, and formulated interpretations, producing a first version of Table 1 that was subsequently amended and refined after discussion within the research group.

Results

Structure of the corpus

A first analysis of the lemmatized corpus showed that one patient's dataset stood out in a self-contained semantic class that did not intersect with the others. The corresponding patient (a native Arabic speaker man) had a correct mastery of French but appeared to use a limited vocabulary and many generic items. This dataset was therefore removed from the initial corpus. The final corpus, from 10 interviews with ten patients, comprised 41,475 words (3488 unique forms or lemmas). It was decomposed into 1157 segments of 35.85 forms on average.

Hierarchical descending classification

Hierarchical descending classification allocated 90.92% of the segments (n = 1052) to 4 distinct classes (Fig. 1), as follows.

Class#1 ("experience and need for understanding"). This class encompasses 38.9% of the classified corpus and is present in half of the patients' discourses. It contains words like "patient," "think," "understand," "life,"; "breathlessness," "suffering. and "caregiver," "question," "talk," and "difficulty". It corresponds to the observation that the patients consistently mention that it is difficult to make others, including the medical profession, aware of their experience and needs (dyspnea invisibility).

Class#2 ("limitations"). This class comprises 28.7% of the classified corpus and is predominantly driven by two patients. It contains words like "go," "walk," "fall," "lose," "problem," "breathlessness," and "die" that revolve around the daily limitations in performing basic activities and the notion of loss.

Class#3 ("management"). This class covers 13.1% of the classified corpus. It contains words like "take, —as in "take a drug," or "take charge,"— "antibiotic," and "learn," and focuses mainly on disease management and the importance of taking charge.

Class#4 ("hospitalization"). This semantic class pertains to 18.2% of the corpus segments. It contains words like "hospital" and "there" —as "in the hospital" and "fear." It is centered on the concrete experience of exacerbation-related hospitalization.

Table 1 Correspondence between interpretative phenomenological analysis [13] and quantitative lexicometric analysis

	Interpretative phenomenological analysis – <i>Themes</i>	Quantitaive lexicometric analysis – Semantic classes* (hierarchical descending classification)	Quantitaive lexicometric analysis – Semantic communities (similarity analysis)
Category #1 Living with COPD- related dyspnea	Theme #1 Envisioning one's death by suffocation	Class#1 Experience and need for understanding Class#4 Hospitalization	Community#3 Thing Community#5 Hospitalization Community#6 Feel
	Theme #2 Losing autonomy and hope	Class#2 Limitations	Community#6 Problem
	Theme #3 Coping strategies	Class#3 Management	Community#2 Take
	Theme #4 Being exhausted by a long-lasting burden		Community#3 Thing
Category #2 Dyspnea invis- ibilities	Theme #5 Having been fooled by the insidious nature of dyspnea as a warning sign		Community#4 Disease Community#1 Seeing
	Theme #6 Others' lack of awareness	Class#1 ** Experience and need for understanding	Community#1 Seeing Community#4 Disease
	Theme #7 An unshareable life experience		Community#7 Feel
	Theme #8 A suffering that cannot be objectively measured		Community#4 Disease
	Theme #9 Others' lack of empathetic concern		Community#1 Seeing Community#4 Disease

*words pertaining to dyspnea invisibilities were present in the four semantic classes. ** Class#1 contained words pertinent to the 5 "dyspnea invisibilities" theme. Primary correspondences in black, secondary correspondence in gray

Multicomponent factorial analysis

In multicomponent factorial analysis, the projection of the four semantic classes on two axes explained 73% of the variance of the corpus (41.04% on the horizontal axis, 32.13% on the vertical axis; Fig. 2). On the horizontal axis, Class#1, which relates to "invisibility," is opposed to the three other classes. On the vertical axis (32.13%), Class#2, which relates to "limitations," and Class#3, which relates to "management," largely overlap. In contrast, They appear opposed to Class#4, which relates to "hospitalizations."

Similarity analysis

Similarity analysis detected 14 semantic communities (Fig. 3), 7 of which represented 72.14% of the corpus. An overall modularity of 0.838 indicated strong connections between within-community terms and weaker relationships between between-community terms. A detailed interpretation appears in Additional file 1: Appendix S2.

Concordance between lexicometry and interpretative phenomenological analysis

Regarding hierarchical descending classification, we determined that semantic Class#1 contains words relating to the experience of dyspnea (like "breathlessness," "suffering", "difficulty", "symptom," and "future"), which were found to correspond to the IPA Theme#1 "envisioning death by suffocation." As mentioned above, this semantic class also contains many words related to dyspnea invisibility. It appears very close to IPA Theme#5 "other's lack of awareness," with elements reminiscent of Theme#7 "an unshareable life experience" and Theme#8 "a suffering that cannot be objectively measured" (Table 1). The meaning conveyed by Class#1 is exemplified in sentences like "...Why is empathy greater among patients than between patients and healthcare providers? It's because there's a recognition of each other's suffering..." (LLL, female), or "...Moreover, some patients have trouble breathing without having desaturations [...] it's terrible to

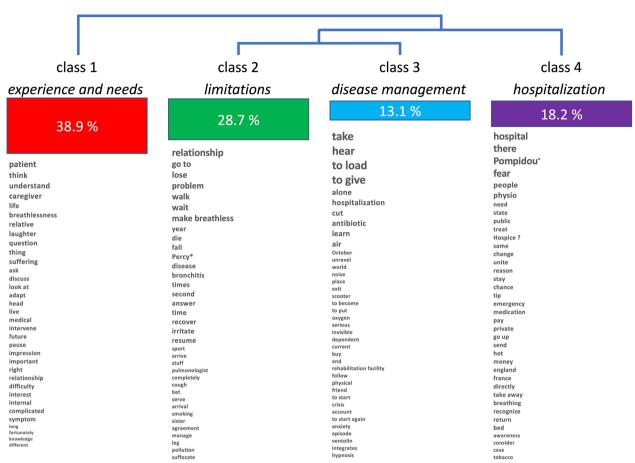


Fig. 1 Semantic classes identified by descending hierarchical classification during lexicometric analysis

think that a healthcare provider believes [...][the] numbers rather than the person..." (DER, female). Regarding Class#2, the IPA-lexicometry confrontation led to the conclusion that the semantic content of the class corresponded to IPA Theme#2 "losing autonomy and hope" (Table 1). Indeed, most of the words in this class correspond to either an action ("walking"), a difficulty to perform an action, or the realization of a loss, as exemplified by sentences like "...I had gone to see my doctor because I was experiencing difficulties in breathing [...] his office [...]wasn't very far. When I arrived, I was really out of breath..." (CHA, female) or "...I used to think it was just recurring bronchitis. I didn't realize it was going to be a permanent condition..." (CHM, male). The content of Class#3 has a strongly therapeutic and educational connotation, which is consistent with the rehabilitation context of the study, and which covers IPA Theme#3 "coping strategies". This is illustrated by sentences like "... So, with all [...] the precautions that need to be taken and the fact that you should take antibiotics as soon as you have an infection..." (RSH, female) or "... you have to be careful, you have to avoid things you shouldn't do [...] because it

will make [you] breathless..." (COR, male). In contrast, the content of semantic Class#4, centered on hospital stays, was not identified as a main theme by the IPA.

Regarding similarity analysis, we found that four of the seven main semantic communities were found to relate to the experience of living with dyspnea, generally corresponding to Themes#1-4 of the IPA. Likewise, the "take" community (13.5% of the corpus) involved the terms "care," "management," "self-care," and "learning," which is very close to the notions expressed in IPA Theme#3, "management and coping strategies." The "thing," "feel," and "hospitalization" communities included the terms "breathing," "living," and "dying," all determinants of the concerns identified by IPA Theme#1 "envisioning one's death by suffocation," and IPA Theme#4 "being exhausted by a long-lasting burden", both themes that highlight the impact of dyspnea on daily life and on expectancies. This is exemplified by sentences like "...It is as if you died many little deaths. Every time you suffocate, you wonder if you are going to die [...] COPD patients are exhausted from almost dying so many times..." (DER, female). The same was true for the "problem" community (8.3% of the

Dedonder et al. Respiratory Research

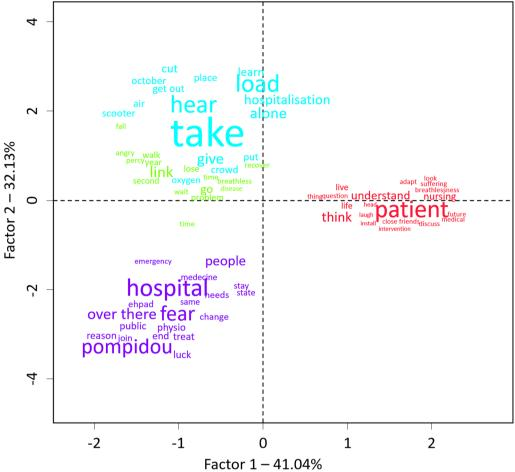


Fig. 2 Results of the multiple correspondence analysis following the hierarchical descending classification. Colors are based on the hierarchical descending classification classes. Word sizes are based on the Chi squared association with the class

corpus), with words like "walk," "oxygen," "move," and "handicap." Of note, the "time" community (8.4% of the corpus) concentrated on stories of hospitalizations, with emphasis on words like "first," "intensive care unit," and "hospitalizations." As in the case of semantic Class#4, centered on hospital stays, this particular preoccupation did not emerge as a main theme in the IPA process.

The other three main semantic communities ("seeing," "disease," and "feeling") were found to revolve around the notion of dyspnea invisibility and to correspond to IPA Themes#5–9 (Table 1). The "seeing" community (20.5% of the corpus) refers to the need to be recognized as being sick at an individual level. The "disease" community (9.4% of the corpus) more closely relates to the invisibility of COPD at a societal level. The "feeling" community (6.5% of the corpus) corresponds to both the experience of dyspnea (IPA Theme #1) and its invisibility through unshareability IPA Theme#7). Of note, the "thing" community (11.95% of the corpus), with words like "talk," "understanding," "feeling," "live," and "death," was found

to relate with both dyspnea experience (IPA Theme#1) and dyspnea invisibility in general.

Discussion

Summary of findings

This study shows that a lexicometric analysis of the discourse of patients with severe COPD undergoing post-exacerbation rehabilitation corroborates the results of the interpretative phenomenological analysis previously performed on the same corpus [13], by pointing to the importance of the burden of persistent dyspnea, to the importance of dyspnea invisibility, and to the pleiomorphic nature of this invisibility. In addition, the study shows that hospitalizations represent a specific patient concern.

Interpretation of the comparison between lexicometric and qualitative analyses [13]

As described in the corresponding section of "Results" and summarized in Table 1, there appeared to be a good

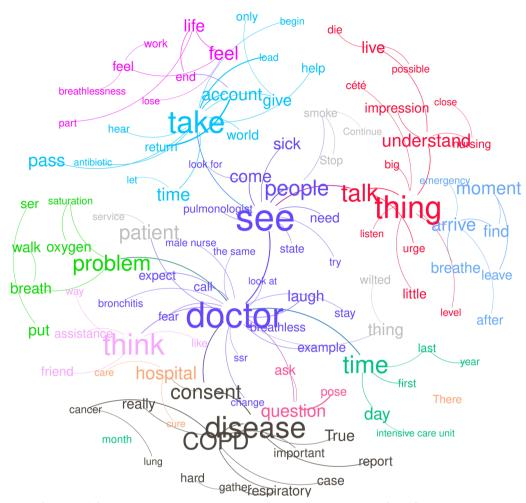


Fig. 3 Word cloud of words with frequencies higher than 10. Colors represent semantic communities found from the UCLouvain algorithm. Links between words represent co-occurrences. The sizes of the words were based on the word frequency

coherence between the semantic classes and the semantic communities identified by the lexicometric analysis and the IPA-identified themes. The lexicometric analysis confirmed the dominance of the experience of dyspnea and dyspnea invisibility among patients' preoccupations. The large overlap shown by multicomponent factorial analysis between semantic Class#1 and semantic Class#2 (Fig. 2) suggests concomitant discourses and possibly the difficulty of differentiating between the description of a problem and its resolution. In other words, when talking about disease-related difficulties, patients also discuss coping means. Of note, the multicomponent analysis clearly shows (Fig. 2) that semantic Class#1 has a particular position, being completely separated from the other three classes. Insofar as the triangulation process showed that Class#1 was closely related to dyspnea invisibility IPA themes, this finding brings additional justification to the identification of dyspnea invisibility as an overarching worry for concerned patients. Also of note, the "a suffering that cannot be objectively measured" IPA theme was not well identified by the descending hierarchical classification and the similarity analysis, which represent the only significant divergence that we observed between the lexicometric approach and the interpretative phenomenological analysis approaches [12]. Finally on this, it is important to emphasize that the lexicometric analysis identified hospital stays as having a specific place in the patient's discourse. The corresponding semantic class (Class#4) was not found to correspond to any of the IPA themes. In multicomponent analysis, Class#4 appears distinct from Class#2 and Class#3 (Fig. 2), indicating that the hospitalization experience has a specific place in the patient's discourse. This finding highlights the interest in combining distinct methodologies when analyzing patients' discourses.

Position of the study in the existing literature

The notion of dyspnea invisibility was put forward by Gysels and Higginson in 2006 [10] who conducted a qualitative study in 18 COPD patients suffering from breathlessness and concluded that low access to services was related to dyspnea being unrecognized, stigmatized, and discredited. The concept has been extended to chronic respiratory diseases in general [2, 3], with recent data showing that interactions between patients and caregivers are abnormally rare during clinical consultations [11]. In recent years, qualitative studies have helped better describe what dyspnea represents for COPD patients (e.g., [6, 27-29]) and confirmed the reality and importance of its invisibility [30], which proceeds from multiple mechanisms [13]. In this context, the present study appears to be the first to use advanced lexicometric analysis in the field of COPD. This approach has been used to address different issues (e.g., the experience of families of people with diabetes [31]; fathers' role in supporting breastfeeding in preterm infants [32]; women's participation in human immunodeficiency virus clinical trials [33]; patients' experience after the onset of dialysis [15], etc.), but we have been unable to find examples of its application to respiratory medicine. Triangulation between lexicometry and thematic analysis has been used before in various domains including educational science, communication, political science, and medicine (eg. in dialysis patients [15], but the combination with IPA that we used to enhance the reliability and validity of our conclusions is original.

Study limitations

The size of our study population (n=10) is small in comparison to other lexicometric studies that we identified as similar to ours and that included from 17 to 100 participants [15, 31, 33–38]. This prevented us from testing statistical associations between semantic outputs and patients' characteristics. However, the size of our corpus (41,475 words and 3488 unique forms) compares with others, and more than 90% of it was allocated to four semantic classes. This figure is very high: Montalescot et al. [15], in dialysis patients considered their 84% such repartition "very satisfying" compared with the 60–75% reported in other studies. We believe that this reflects the very homogeneous nature of our study population, but we acknowledge that this limits the generalizability of our results. This is all the more so that, for pragmatic reasons, we studied COPD patients having reached an advanced of the disease, and in the particular context of a post-exacerbation rehabilitation program. We also recognize that because of the exclusion of one patient due to limited vocabulary, the corpus used for the lexicometric analysis is not the same as the corpus used for the previous interpretative phenomenological analysis. We also acknowledge that we did not formally assess the semantic language abilities of our patients. However language dysfunction has been identified in COPD patients and correlated with hypoxemia [39], which could have interfered with our results.

General interpretation and clinical implications

This study confirms the importance of dyspnea invisibility for patients with severe COPD. It reinforces the notion that dyspnea invisibility proceeds from distinct mechanisms and indicates that dyspnea invisibility represents an overarching existential concern for these patients. It also points to hospitalizations as a specific patient concern, something the previously conducted interpretative phenomenological analysis had not readily identified [13]. This finding is coherent with the relationship formerly established between COPD exacerbations and the prevalence of post-traumatic stress symptoms in this population [40].

Insofar as dyspnea invisibility represents a barrier between patients and adequate care [10, 30, 41] and a social injustice, our results provide an additional incentive to find corrective measures. Recent data indicate that it is difficult to initiate a dialog about dyspnea during medical interactions [11]. One possible way to address this difficulty could be, hypothetically, to develop and test a specific "dyspnea invisibility" questionnaire that would aim to alert caregivers about patients' perceived lack of attention to their experience of dyspnea. Indeed, recent data suggest that prior knowledge of patients' answers to medical questionnaires can influence physicians' approaches to problem solicitation in certain contexts [42]. Such a questionnaire would more likely to be effective if using the patients' own words [43], as they are identified by our study.

Conclusion

The present linguistic study emphasizes the importance of dyspnea invisibility for patients concerned by persistent breathlessness.

Abbreviations

COPD Chronic obstructive pulmonary disease
FEV1 Forced expiratory volume in one second
IPA Interpretative phenomenological analysis

Supplementary Information

The online version contains supplementary material available at https://doi.org/10.1186/s12931-023-02655-4.

Additional file 1: Appendix S1. Characteristics of the 11 interviewed patients. Tabular data providing a detailed description of patients' characteristics and clinical history. Reproduced with permission from Serresse L, Guerder A, Dedonder J, Nion N, Lavault S, Morelot-Panzini C, Gonzalez-Bermejo J, Benoit L, Similowski T. 'You can't feel what we feel': Multifaceted dyspnoea invisibility in advanced chronic obstructive pulmonary disease examined through interpretative phenomenological analysis. Palliat Med 2022: 36: 1364–1373. Appendix S2. Detailed interpretation of the similarity analysis. Detailed description of the semantic communities identified during the similary analysis lexicometric process.

Acknowledgements

Dr Andrew Lane (Lane Medical Writing) provided assistance with English style and grammar and was funded by research unit UMRS 1158 Inserm-Sorbonne Université.

Author contributions

JD: conceptualization, methodology, software, writing; CG: investigation, data curation, writing; AG: investigation, data curation; NN: investigation data curation; SL: investigation, data curation; CMP: conceptualization, writing; JGB: conceptualization, writing; LB: conceptualization, methodology, writing (reviewing and editing); TS: conceptualization, writing, supervision; LS: conceptualization, methodology, visualization, writing; ALL: drafting the article or revising it critically; final approval of the submitted version; agreement to be accountable for all aspects of the work in ensuring that questions related to the accuracy or integrity.

Funding

This research received no specific grant from any funding agency in the public, commercial, or not- for-profit sectors.

Availability of data and materials

All data will be made available by the authors upon reasonable request.

Declarations

Ethics approval and consent to participate

The study was approved by the ethical committee of Sorbonne University (Comité d'Éthique de la Recherche, decision #19-621); the involved patients provided written consent to participate.

Consent for publication

Not applicable.

Competing interests

The authors declare that they have no known competing financial interests or personal relationships that could have appeared to influence the work reported in this paper.

Author details

¹Institute for the Analysis of Change in Contemporary and Historical Societies (IACS), Université Catholique de Louvain, Louvain-La-Neuve, Belgique. ²Unité Mobile d'accompagnement et de Soins Palliatifs, AP-HP, Groupe Hospitalier Universitaire APHP-Sorbonne Université, Hôpital Pitié-Salpêtrière, 75013 Paris, France. ³Service de Médecine de Réadaptation Respiratoire, Département R3S, AP-HP, Groupe Hospitalier Universitaire APHP-Sorbonne Université, Hôpital Pitié-Salpêtrière, 75013 Paris, France. ⁴Département R3S, AP-HP, Groupe Hospitalier Universitaire APHP-Sorbonne Université, Hôpital Pitié-Salpêtrière, 75013 Paris, France. ⁵Sorbonne Université, INSERM, UMRS1158 Neurophysiologie Respiratoire Expérimentale et Clinique, 75005 Paris, France. ⁶Service de Pneumologie, Département R3S, AP-HP, Groupe Hospitalier Universitaire APHP-Sorbonne Université, Hôpital Pitié-Salpêtrière, 75013 Paris, France. ⁷Child Study Center, QUALab Qualitative and Mixed Methods Lab, Yale School of Medicine, New Haven, CT, USA. ⁸Inserm U1018, Team DevPsy, Maison

de Solenn, Hôpital Cochin, AP-HP, Paris, France. ⁹Fédération "Soins Palliatifs, Accompagnement et Soins de Support", AP-HP, Groupe Hospitalier Universitaire APHP-Sorbonne Université, Hôpital Pitié-Salpêtrière, 47-83 Bd de l'Hôpital, 75651 Paris Cedex 13, France.

Received: 20 August 2023 Accepted: 25 December 2023 Published online: 04 January 2024

References

- Parshall MB, Schwartzstein RM, Adams L, Banzett RB, Manning HL, Bourbeau J, Calverley PM, Gift AG, Harver A, Lareau SC, et al. An official American Thoracic Society statement: update on the mechanisms, assessment, and management of dyspnea. Am J Respir Crit Care Med. 2012;185:435–52.
- Carel H, Macnaughton J, Dodd J. Invisible suffering: breathlessness in and beyond the clinic. Lancet Respir Med. 2015;3:278–9.
- Carel H: Invisible suffering: the experience of breathlessness. In: Atmospheres of Breathing. Skof L, Berndtson P eds., Albany (NY); 2018: Wellcome Trust-Funded Monographs and Book Chapters].
- Johnson MJ, Yorke J, Hansen-Flaschen J, Lansing R, Ekstrom M, Similowski T, Currow DC. Towards an expert consensus to delineate a clinical syndrome of chronic breathlessness. Eur Respir J. 2017;49:1602277.
- Morelot-Panzini C, Adler D, Aguilaniu B, Allard E, Bautin N, Beaumont M, Blanc FX, Chenivesse C, Dangers L, Delclaux C, et al. Breathlessness despite optimal pathophysiological treatment: on the relevance of being chronic. Eur Respir J. 2017;50:1701297.
- van der Meide H, Teunissen T, Visser LH, Visse M. Trapped in my lungs and fighting a losing battle. A phenomenological study of patients living with chronic obstructive and pulmonary disease. Scand J Caring Sci. 2020:34:118–27.
- Harrison SL, Robertson N, Apps L. M CS, Morgan MD, Singh SJ: "We are not worthy" – understanding why patients decline pulmonary rehabilitation following an acute exacerbation of COPD. Disabil Rehabil. 2015;37:750–6.
- 8. Suen AO, Iyer AS, Cenzer I, Farrand E, White DB, Singer J, Sudore R, Kotwal A: National prevalence of social isolation and loneliness in adults with chronic obstructive pulmonary disease. Ann Am Thorac Soc 2023.
- Banzett RBB, Sheridan AR, Baker KM, Lansing RW, Stevens JP. "Scared to death" dyspnoea from the hospitalised patient's perspective. BMJ Open Respir Res. 2020;7: e000493.
- Gysels M, Higginson IJ. Access to services for patients with chronic obstructive pulmonary disease: the invisibility of breathlessness. J Pain Symp Manag. 2008;36:451–60.
- Kochovska S, Chang S, Ferreira D, Brunelli VN, Luckett T, Morgan L, Johnson MJ, Ekstrom M, Currow DC. Invisibility of breathlessness in clinical consultations: a cross-sectional, national online survey. Eur Respir J. 2022;60:2201603.
- 12. Basoglu M. Effective management of breathlessness: a review of potential human rights issues. Eur Respir J. 2017;49:1602099.
- Serresse L, Guerder A, Dedonder J, Nion N, Lavault S, Morelot-Panzini C, Gonzalez-Bermejo J, Benoit L, Similowski T. "You can't feel what we feel": Multifaceted dyspnoea invisibility in advanced chronic obstructive pulmonary disease examined through interpretative phenomenological analysis. Palliat Med. 2022;36:1364–73.
- Biggerstaff D, Thompson A. Interpretative phenomenological analysis (IPA): a qualitative methodology of choice in healthcare research. Qual Res Psychol. 2008;5:214–24.
- Montalescot L, Rascle N, Combe C, Untas A. Patients' experience one year after dialysis initiation: a lexicometric analysis. Health Psychol Behav Med. 2021;9:380–97.
- Global initiative for chronic obstructive lung disease: 2021 GOLD reports. https://gold.copd.org/2021-gold-reports/.
- Scholz R. Lexicometry: a quantifying heuristic for social scientists in discourse studies. In: Scholz R, editor. Quantifying Approaches to discourse for social scientists. Cham: Springer International Publishing; 2019. p. 123–53.
- Lebart L, Salem A, Berry L. Exploring textual data. Berlin: Springer Science & Business Media; 1997.

- Reinert A. Une méthode de classification descendante hiérarchique: application à l'analyse lexicale par contexte. Cahiers de l'analyse des données. 1983;8:187–98.
- 20. Reinert M. Les mondes lexicaux et leur logique à travers l'analyse statistique d'un corpus de récits de cauchemars. Lang Soc. 1993;66:5–39.
- Noel-Jorand MC, Reinert M, Giudicelli S, Dassa D. A new approach to discourse analysis in psychiatry, applied to a schizophrenic patient's speech. Schizophr Res. 1997;25:183–98.
- 22. Newman M. Modularity and community structure in networks. Proc Natl Acad Sci. 2006:103:8577–696.
- Blondel VD, Guillaume JL, Lambiotte R, Lefebvre E. Fast unfolding of communities in large networks. J Stat Mech. 2008;10:1008.
- 24. Denzin NK. The research act. Chicago: Aldine; 1970.
- Golafshani N. Understanding reliability and validity in qualitative research. Oual Rep. 2003:8:597–606.
- 26. Lauri MA. Triangulation of data analysis techniques. Papers Soc Represent. 2011:20:34.31-34.15.
- Ferreira DH, Kochovska S, Honson A, Phillips JL, Currow DC. Two faces of the same coin: a qualitative study of patients' and carers' coexistence with chronic breathlessness associated with chronic obstructive pulmonary disease (COPD). BMC Palliat Care. 2020;19:64.
- Sigurgeirsdottir J, Halldorsdottir S, Arnardottir RH, Gudmundsson G, Bjornsson EH. COPD patients' experiences, self-reported needs, and needs-driven strategies to cope with self-management. Int J Chron Obstruct Pulmon Dis. 2019;14:1033–43.
- Tavares N, Hunt KJ, Jarrett N, Wilkinson TM. The preferences of patients
 with chronic obstructive pulmonary disease are to discuss palliative care
 plans with familiar respiratory clinicians, but to delay conversations until
 their condition deteriorates: a study guided by interpretative phenomenological analysis. Palliat Med. 2020;34:1361–73.
- Breaden K, Collier A, Litster C, Allcroft P, Currow DC, Phillips JL. Stigma and the in(visible) perspectives and expectations of home oxygen therapy among people with chronic breathlessness syndrome: a qualitative study. Palliat Med. 2019;33:82–90.
- Bucci F, Vanheule S. Families of adult people with disability: Their experience in the use of services run by social cooperatives in Italy. Int J Soc Welf. 2018;27:157–67.
- Denoual H, Dargentas M, Roudaut S, Balez R, Sizun J. Father's role in supporting breastfeeding of preterm infants in the neonatal intensive care unit: a qualitative study. BMJ Open. 2016;6: e010470.
- 33. Courvoisier N, Storari C, Lesage S, Vittoz L, Barbieux C, Peytremann-Bridevaux I, Gilles I, Calmy A. Facilitators and barriers of women's participation in HIV clinical research in Switzerland: a qualitative study. HIV Med. 2022;23:441–7.
- Calcagni N, Venier AG, Nasso R, Broc G, Ardichen E, Jarrige B, Parneix P, Quintard B. Barriers and facilitators on hand hygiene and hydro-alcoholic solutions' use: representations of health professionals and prevention perspectives. Infect Prev Pract. 2021;3: 100169.
- Guzmán-Osorio GM, Chávez-Vallejo SL, Monzerrat Silvat G, Parrello S, loro I. Partners of patients with a chronic disease. Narrative enquiry of hemophilia. Rev Electrón Psicol Iztacala. 2017;20:548–69.
- Lelorain S, Tessier P, Florin A, Bonnaud-Antignac A. Posttraumatic growth in long term breast cancer survivors: relation to coping, social support and cognitive processing. J Health Psychol. 2012;17:627–39.
- 37. Moscato A, Varescon I. Satisfaction and difficulties of French professional home caregivers in supporting older people with Alzheimer's disease or alcohol misuse. Health Soc Care Commun. 2018;26:27–34.
- 38. Trifu RN, Nemes B, Bodea-Hategan C, Cozman D. Linguistic indicators of language in major depressive disorder: an evidence-based research. J Evid Based Psychother. 2017;17:105–28.
- Makanikas K, Andreou G, Vlachos F. Chronic obstructive pulmonary disease and semantic language abilities. J Behav Brain Sci. 2019;9:130–43.
- Teixeira PJ, Porto L, Kristensen CH, Santos AH, Menna-Barreto SS, Do Prado-Lima PA. Post-traumatic stress symptoms and exacerbations in COPD patients. COPD. 2015;12:90–5.
- 41. Habraken JM, Pols J, Bindels PJ, Willems DL. The silence of patients with end-stage COPD: a qualitative study. Br J Gen Pract. 2008;58:844–9.
- Abe T, Nishiyama J, Kushida S, Kawashima M, Oishi N, Ueda K. Tailored opening questions to the context of using medical questionnaires: qualitative analysis in first-visit consultations. J Gen Fam Med. 2023;24:79–86.

Malpass A, McGuire C, Macnaughton J. "The body says it": the difficulty
of measuring and communicating sensations of breathlessness. Med
Humanit. 2022:48:63–75.

Publisher's Note

Springer Nature remains neutral with regard to jurisdictional claims in published maps and institutional affiliations.

Ready to submit your research? Choose BMC and benefit from:

- fast, convenient online submission
- $\bullet\,$ thorough peer review by experienced researchers in your field
- rapid publication on acceptance
- support for research data, including large and complex data types
- gold Open Access which fosters wider collaboration and increased citations
- maximum visibility for your research: over 100M website views per year

At BMC, research is always in progress.

Learn more biomedcentral.com/submissions

