




# Bubbly flows in FERMaT: research activities, tools and applications



### Nicolas DIETRICH<sup>1</sup>, Anne-Marie BILLET<sup>2</sup>



- 1 LISBP, Université de Toulouse, CNRS, INRA, INSA, Toulouse, France
- 2 LGC, Université de Toulouse, INPT, UPS, Laboratoire de Génie Chimique, Toulouse, France



Promote & develop <u>multi-interdisciplinary research</u> in the field of ENGINEERING at Toulouse University.





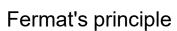


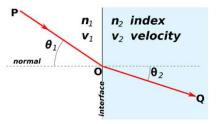
## Pierre de Fermat

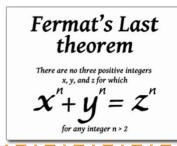
1607-1665

French lawyer at the Parliament of Toulouse and a mathematician











FERMAT FEDERATION
Fluids, Energy, Reactors, Materials, Transfers







## FERMAT FEDERATION: a brief history



Dir. Martine Meireles (LGC)

1998: Creation of a collaborative platform between IMFT, LBB and LGC





Center of gravity: multiscale processes coupling fluids and phenomena

2000: Transformation into a Federative Structure

2007: Recognition by the CNRS (FR 3089), extension to the energy and materials sectors -

2007-2013: Grant for equipment by the CPER (2 M€)

2009: AERES Evaluation - renewal 2014: Evaluation HCERES - renewal

2014-2019: Grant for equipment by the CPER (2 M€) + annual budget from academic institutions: 100 k€



2007

2008

2013

2016

Workshop

**Bubbly Flows I** 

2017

2018

Workshop

**Bubbly Flows II** 

Ph.D de Mei MEI (LGC,

> 20 papers and

> 15 PhD defended Ph.D A. DANI

LISBP

Ph.D M. ROUDET (PLIFI, single bubble) (PLIFI, Hele Shaw) IMFT, LGC

Ph.D M. JIMENEZ (PLIFI, bubble wake) **LISBP** 

Post-Doc C. BUTLER (PLIFI, Taylor) LGC, LISBP

Ph.D L. YANG (colorimetry, Taylor) LISBP. LGC

Post-Doc F. FELIS (LGC, LISBP, IMFT, **RWTH Aachen** Univ., TUUH)

Ph.D Feishi XU (LISBP) LISBP)

2<sup>nd</sup> International Workshop

FERMaT - DFG SPP 1740

June 20th - 22nd, 2018





## FERMaT: Fluids, Energy, Reactors, Materials, Transfers

4 academic supporting institutions:

INPT, CNRS, INSAT, UT3









9 laboratories from the field of engineering :

CIRIMAT, IMFT, LAAS, LAPLACE, LGC, LISBP

ICA,LMDC, RAPSODEE

















5 laboratories from the field of chemistry/physics

CEMES, LCC, LGP, IMRCP, LPCNO















## FERMaT: Fluids, Energy, Reactors, Materials & Transfers

- Promote/support cooperation
- Share equipment
- Supports inter-laboratory collaborations (≥ 2!) Based on the methodological / technical complementarity of academic partners, focused on scientific locks rather than on a specific application
- Two metrological "platforms" dedicated to experimentation for Fluids and flows, and for Materials and particulate media:
- platform for small angles X-ray diffusion « SAXS »
- imaging and velocimetry platform
- Scientific events

Training through research








# FERMaT's experimental platforms

#### INVESTIGATION OF MATERIALS AND PARTICULATE MEDIA

3D imaging by X-ray tomography – GE and RX solutions (CIRIMAT and IMFT)

Structure of nanometric objects by X-ray scattering – XENOCS SAXS Platform (LGC)





### **INVESTIGATION OF FLUIDS AND FLOWS**

Acquisition of flow fields by laser velocimetry: 2D , 3D and 4D 
Tomo PIV 4D!

Concentration field measurements and interface monitoring by laser-imaging – La Vision- Dantec-Fluorescence /Optical imaging (LGC) NKT photonics/ Opotek laser

2<sup>nd</sup> International Workshop

FERMaT - DFG SPP 1740

June 20<sup>th</sup> - 22<sup>nd</sup>, 2018





## FERMaT: Fluids, Energy, Reactors, Materials & Transfers

- Promote/support cooperation
- Share equipment
- Supports inter-laboratory collaborations (≥ 2!) Based on the methodological / technical complementarity of academic partners, focused on scientific locks rather than on a specific application
- Two metrological "platforms" dedicated to experimentation for Fluids and flows, and for Materials and particulate media:
- platform for small angles X-ray diffusion « SAXS »
- imaging and velocimetry platform
- Scientific events



 Organize scientific meetings and workshops (colloquium FERMaT – SPP1740, Toulouse, 2016)

- Training through research
- Over a 5-year period: around 40 phD and 25 post-doc fellowships
- Funds 1 to 2 post-doc per year





## Human ressources funded by CNRS (2010-2016): Ph D, Post-docs

Post-doc on bubly flows, exp & num.: Colin BUTLER (2017), David LAUPSIEN (2018), Francisco FELIS (2018). Software: DIVA, Saturne@polyphasique, Workbench Ansys

Human ressources funded by IDEX (2016-2019) / Programme for excellence/ 2 chairs

BIREM: Hydrodynamics of Bioreactors, Rodney FOX (Iowa state, USA) 650 k€


NEMESIS: Rheology of suspensions, Jeff MORRIS (CUNY, USA) 750 k€.

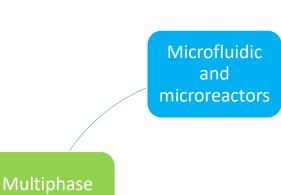







# 5 active research topics



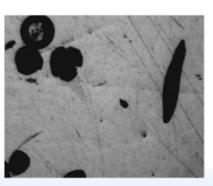




Enginneering for living systems

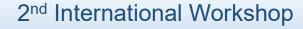






Materials and applications

Porous media and colloids



FERMaT - DFG SPP 1740

flows

June 20th - 22nd, 2018

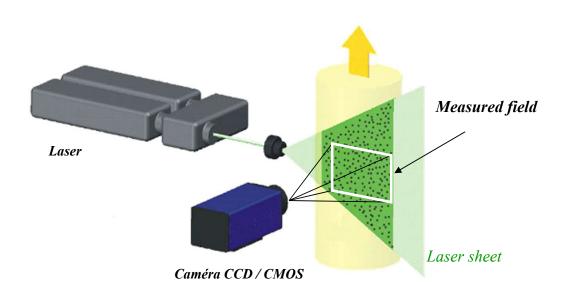
Hamburg

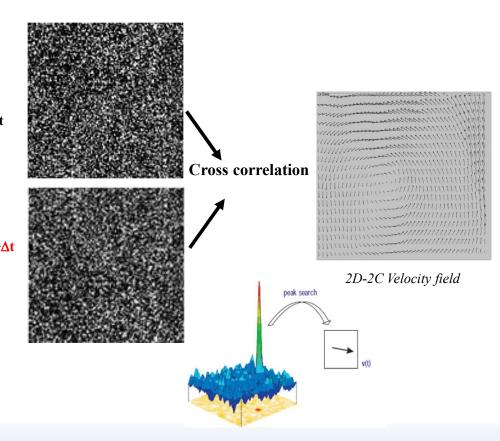






## 2D PARTICLE IMAGE VELOCIMETRY: Principle



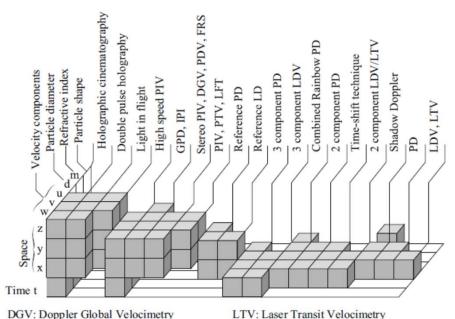








### Optical measuring techniques using light scattering



FRS: Filtered Rayleigh Scattering GPD: Global Phase Doppler IPI: Interferometric Particle Imaging LDV: Laser Doppler Velocimetry

LFT: Laser Flow Tagging

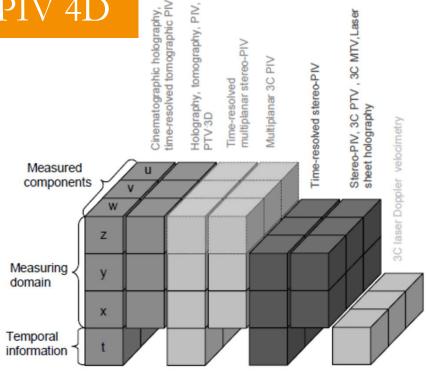
LTV: Laser Transit Velocimetry

PD: Phase Doppler

PDV: Planar Doppler Velocimetry PIV: Particle Image Velocimetry PTV: Particle Tracking Velocimetry

Laser Velocimetry in Fluid Mechanics by Alain Boutier

# Focus on: Tomo-PIV 4D



Representation of the methods of 3D velocimetry

2<sup>nd</sup> International Workshop

FERMaT - DFG SPP 1740

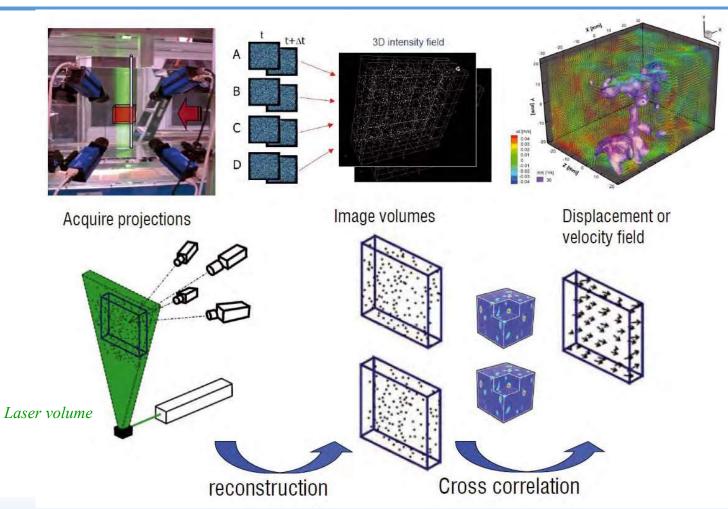
June 20th - 22nd, 2018







4D PARTICLE
IMAGE
VELOCIMETRY:
Principle

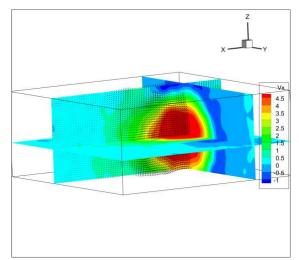







## Lagrangian and Eulerian specification of the flow field

Eulerian specification of a field: function of position x and time t.



Time Resolved TOMO PIV



Iterative Reconstruction of Particle Position





# Lagrangian and Eulerian specification of the flow field



### **FERMAT PIV TOMO configuration:**

- Laser Nd-Ylf: 527nm 2x60mJ.
- Volume: 30cm x 20cm x 10cm.
- 4 caméras VEO 2560x1600 pixels
- + filter 540nm.
- Freq Acq 1000Hz.
- Fluorescent dyes: PMMA Rh. B 20-50μm

Experiment: Moving grid in a tank Sébastien Cazin - IMFT



2<sup>nd</sup> International Workshop

FERMaT - DFG SPP 1740

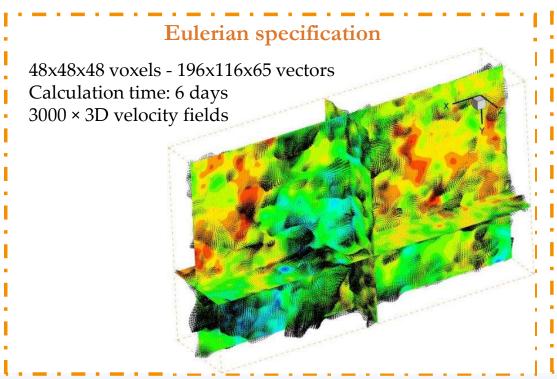
June 20<sup>th</sup> - 22<sup>nd</sup>, 2018





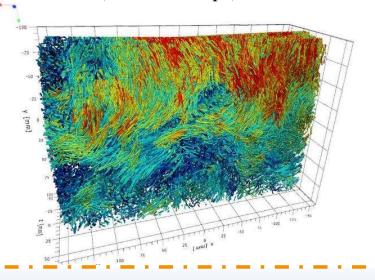
# Lagrangian and Eulerian specification of the flow field

Experiment: Moving grid in a tank – Sébastien Cazin IMFT




### Lagrangian specification

30 000 particles in the volume Calculation time: 3 hours (3000 time steps)



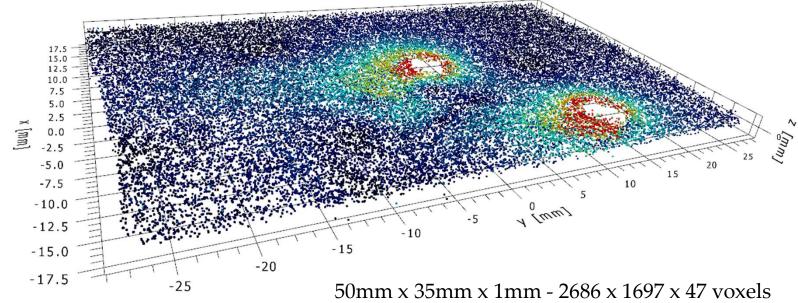






# Lagrangian and Eulerian specification of the flow field

3D Experimental study of bubble rising in a Hele Shaw cell (Roig, Rida, Cazin - IMFT)







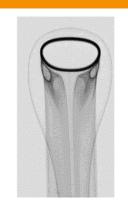


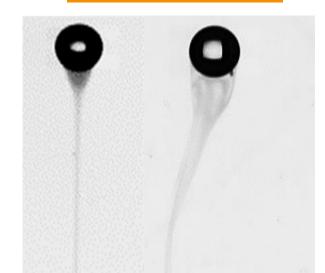
### **FERMaT**

BUBBLY FLOWS: Mass transfer & Hydrodynamic With or without reaction

3D Rising Flow








Microfluidic



Taylor Flow



Experimental

High speed & Very high speed Imaging, Colorimetry, MTV, PLIF/PLIFI, PIV 2D/2C, PIV 2D/3C, TOMO PIV 4D

Numerical

COMSOL, FLUENT, JADIM, DIVA, NEPTUN, SATURN, DIVA 1&2

Let's share our dreams and tools for future projects!

2<sup>nd</sup> International Workshop

FERMaT - DFG SPP 1740

June 20<sup>th</sup> - 22<sup>nd</sup>, 2018