

Targeted outdoor residual spraying, autodissemination devices and their combination against Aedes mosquitoes: field implementation in a Malaysian urban setting

Nurulhusna Ab Hamid, Neal Alexander, Remco Suer, Nazni Wasi Ahmed, Rose Nani Mudin, Topek Omar, Rahmat Dapari, Shahrom Nor Azian Che Mat Din, Roslinda Abdul Rahman, Ropiah Jaraee, et al.

▶ To cite this version:

Nurulhusna Ab Hamid, Neal Alexander, Remco Suer, Nazni Wasi Ahmed, Rose Nani Mudin, et al.. Targeted outdoor residual spraying, autodissemination devices and their combination against Aedes mosquitoes: field implementation in a Malaysian urban setting. Bulletin of Entomological Research, 2020, 110 (6), pp.700-707. 10.1017/S0007485320000188. hal-04386999

HAL Id: hal-04386999 https://hal.science/hal-04386999v1

Submitted on 27 Oct 2024

HAL is a multi-disciplinary open access archive for the deposit and dissemination of scientific research documents, whether they are published or not. The documents may come from teaching and research institutions in France or abroad, or from public or private research centers.

L'archive ouverte pluridisciplinaire **HAL**, est destinée au dépôt et à la diffusion de documents scientifiques de niveau recherche, publiés ou non, émanant des établissements d'enseignement et de recherche français ou étrangers, des laboratoires publics ou privés.

Bulletin of Entomological Research

Targeted outdoor residual spraying, autodissemination devices and their combination against Aedes mosquitoes: Field implementation in a Malaysian urban setting

--Manuscript Draft--

Manuscript Number:	BER-D-19-00236R1					
Full Title:	Targeted outdoor residual spraying, autodissemination devices and their combination against Aedes mosquitoes: Field implementation in a Malaysian urban setting					
Article Type:	Research Paper					
Corresponding Author:	Mitra SAADATIAN-ELAHI, PhD Hospices Civils de Lyon Lyon, FRANCE					
Corresponding Author Secondary Information:						
Corresponding Author's Institution:	Hospices Civils de Lyon					
Corresponding Author's Secondary Institution:						
First Author:	Mitra SAADATIAN-ELAHI, PhD					
First Author Secondary Information:						
Order of Authors:	Mitra SAADATIAN-ELAHI, PhD					
	Nurulhusna Ab Hamid					
	Neal Alexander					
	Remco Suer, PhD					
	Nazni Wasi Ahmed					
	Rose Nani Mudin					
	Topek Omar					
	Rahmat Dapari					
	Shahrom Nor Azian Che Mat Din					
	Roslinda Abdul Rahman					
	Ropiah Jaraee					
	Frederic Baur					
	Frederic Schmitt					
	Nick Hamon					
	Jason H. Richardson					
	Carole Langlois-Jacques					
	Muriel Rabilloud					
Order of Authors Secondary Information:						
Abstract:	Background					
	Currently, dengue control relies largely on reactive vector control programs. Proactive vector-control using a rational, well-balanced Integrated Vector Management (IVM) approach may prove more successful for dengue control.					
	Methodology					
	As part of the development of a cluster randomized controlled epidemiological trial, a					

study was conducted in Johor Bahru, Malaysia. The study included one control site (3 buildings) and three intervention sites to be treated with targeted outdoor residual spraying only (TORS site, 2 buildings), deployment of autodissemination devices only (ADD site, 4 buildings) and combination of outdoor residual spraying and deployment of autodissemination devices (TORS+ADD site, 3 buildings). The primary entomological measurement was percent of positive ovitraps—ovitrap index (OI). The effect of each intervention on OI was analysed by a modified ordinary least squares regression model.

Principal findings

Relative to the control site, the TORS and ADD sites showed reduction in the Aedes ovitrap index (-6.5%, p=0.04 and -8.3%, p=0.10 respectively). Analysis by species showed that as compared to the control site, Ae. aegypti density was lower in ADD (-8.9%, p=0.03) and TORS (-10.4%, p=0.02). No such effect was evident in the TORS+ADD site.

Conclusions/significance

the present study provides insights on the methods to be used for the main trial. The combination of multiple insecticides with different modes of action in one package is innovative, although we could not demonstrate the additive effect of TORS+ADD. Further work is required to strengthen our understanding of how these interventions impact dengue vector populations and dengue transmission.

21

22

Targeted outdoor residual spraying, autodissemination devices and their 1 combination against Aedes mosquitoes: Field implementation in a Malaysian 2 urban setting 3 **Short title:** Outdoor Residual spraying and autodissemination devices against *Aedes* in 4 Malaysia 5 6 Nurulhusna Ab Hamid¹, Neal Alexander², Remco Suer³, Nazni Wasi Ahmed¹, Rose Nani 7 Mudin⁴, Topek Omar⁴, Rahmat Dapari⁴, Shahrom Nor Azian Che Mat Din⁵, Roslinda Abdul 8 Rahman⁵, Ropiah Jaraee⁶, Frederic Baur⁷, Frederic Schmitt⁷, Nick Hamon⁸, Jason H. 9 Richardson⁸, Carole Langlois-Jacques⁹, Muriel Rabilloud⁹, Mitra Saadatian-Elahi¹⁰ 10 11 12 ¹Medical Entomology Unit, Institute for Medical Research, WHO Collaborating Centre, 13 Institute for Medical Research, Ministry of Health Malaysia, Jalan Pahang, 50588 Kuala Lumpur 14 15 ²MRC Tropical Epidemiology Group, Department of Infectious Disease Epidemiology, London School of Hygiene and Tropical Medicine, Keppel St, London, WC1E 7HT 16 ³In2Care B.V., Marijkeweg 22, 6871SE Wageningen, the Netherlands 17 18 ⁴ Vector Borne Disease Sector, Disease Control Division, Ministry of Health Malaysia, Level 4, 19 Block E10, Complex E, Federal Government Administrative Center, 62590 Putrajaya, Malaysia 20

⁵ Public Health Division, Johor, Johor State Health Department, Ministry of Health Malaysia,

Jalan Persiaran Permai, 81200 Johor Bahru Johor.

- ⁶ Entomology and Pest Unit Public Health Division, Johor, Johor State Health Department,
- 24 Ministry of Health Malaysia, Jalan Persiaran Permai, 81200 Johor Bahru Johor.
- ⁷ Bayer S.A.S, Environmental Science, Crop Science Division; 16 rue Jean Marie Leclair;
- 26 69266 Lyon Cedex 09; France
- 27 8Innovative Vector Control Consortium, Pembroke Place, L3 5QA, Liverpool, UK
- ⁹ Hospices Civils de Lyon, Service de Biostatistique et Bioinformatique, F-69003 Lyon, France;
- 29 Université de Lyon, F-69000 Lyon, France; Université Lyon 1, F-69100 Villeurbanne, France;
- 30 CNRS, UMR 5558, Laboratoire de Biométrie et Biologie Evolutive, Equipe Biostatistique-
- 31 Santé, F-69100 Villeurbanne, France.
- ¹⁰Service d'Hygiène, Epidémiologie et Prévention, Hospices Civils de Lyon, F-69437 Lyon,
- France, and Laboratoire des Pathogènes Emergents Fondation Mérieux, Centre
- 34 International de Recherche en Infectiologie, Institut National de la Santé et de la Recherche
- 35 Médicale U1111, Centre National de la Recherche Scientifique, UMR5308, Ecole Normale
- 36 Supérieure de Lyon, Université Claude Bernard Lyon 1, 21, Avenue Tony Garnier, 69007
- 37 Lyon, France

38 Corresponding author

- 39 Dr Mitra Saadatian Elahi
- 40 Service d'Hygiène, Epidémiologie et Prévention, Hospices Civils de Lyon, F-69437 Lyon,
- 41 France, and Laboratoire des Pathogènes Emergents Fondation Mérieux, Centre
- 42 International de Recherche en Infectiologie, Institut National de la Santé et de la Recherche
- 43 Médicale U1111, Centre National de la Recherche Scientifique, UMR5308, Ecole Normale
- Supérieure de Lyon, Université Claude Bernard Lyon 1, 21, Avenue Tony Garnier, 69007
- 45 Lyon, France
- 46 Mail: mitra.elahi@chu-lyon.fr

47 Phone: +33 6 29 36 49 24

Abstract

48

49

62

63

64

65

70

71

50 Proactive vector-control using a rational, well-balanced Integrated Vector Management 51 (IVM) approach may prove more successful for dengue control. Methodology: As part of the development of a cluster randomized controlled 52 53 epidemiological trial, a study was conducted in Johor Bahru, Malaysia. The study included 54 one control site (3 buildings) and three intervention sites to be treated with targeted 55 outdoor residual spraying only (TORS site, 2 buildings), deployment of autodissemination devices only (ADD site, 4 buildings) and combination of outdoor residual spraying and 56 deployment of autodissemination devices (TORS+ADD site, 3 buildings). The primary 57 entomological measurement was percent of positive ovitraps—ovitrap index (OI). The effect 58 of each intervention on OI was analysed by a modified ordinary least squares regression 59 60 model. Principal findings: Relative to the control site, the TORS and ADD sites showed reduction in 61

Background: Currently, dengue control relies largely on reactive vector control programs.

Principal findings: Relative to the control site, the TORS and ADD sites showed reduction in the *Aedes* ovitrap index (-6.5%, p=0.04 and -8.3%, p=0.10 respectively). Analysis by species showed that as compared to the control site, *Ae. aegypti* density was lower in ADD (-8.9%, p=0.03) and TORS (-10.4%, p=0.02). No such effect was evident in the TORS+ADD site.

Conclusions/significance: the present study provides insights on the methods to be used for

- the main trial. The combination of multiple insecticides with different modes of action in one package is innovative, although we could not demonstrate the additive effect of TORS+ADD.

 Further work is required to strengthen our understanding of how these interventions impact
- 69 dengue vector populations and dengue transmission.

Key words

Malaysia; Aedes; vector control; integrated vector management; dengue

Introduction

72

73

74

75

76

77

78

79

80

81

82

83

84

85

86

87

88

89

90

91

92

93

94

Aedes mosquitos, primarily Aedes aegypti and to a lesser extent Aedes albopictus are responsible for the transmission of several viruses which cause dengue fever and dengue haemorrhagic fever, yellow fever, Zika viral disease and chikungunya fever. Over 3.5 billion people are estimated to be at risk in more than 120 countries with 390 million estimated infections per year. Of these infections, approximately 500,000 patients present with severe dengue requiring hospitalization, and an estimated 2.5% result in fatality [Bhatt et al., 2013; Gyawali et al., 2016]. In South-East Asia, the annual average of dengue illness was estimated to be about 2.9 million cases and 5,906 deaths, for a total a cost of approximately US\$1 billion, almost half (US\$451 million) being direct costs [Shepard et al., 2013]. Dengue is endemic in Malaysia, putting all 27.5 million inhabitants at permanent risk of infection. The annual incidence of dengue in Malaysia varied between 69.9 to 93.4 per 1000 population from 2001 to 2013 [Woon et al., 2018]. In 2009, the direct costs of dengue (medical costs and productivity loss) were over US\$102 million. In addition, the Malaysian government spent US\$73.5 million (0.03% of its GDP or 1.2% of its Health Care budget) on its National Dengue Vector Control Program. This amounts to US\$1,591 per reported dengue case. Such expenditure on dengue vector control is not unique. Surrounding countries spend similar amounts: as an example, the yearly cost of dengue management in Singapore was US\$50 million (0.02% GDP) [Carrasco et al., 2011]. The efficacy of vector control in reducing the density of Aedes population is well established [Schliessmann et al., 1974; PAHO, 1997; Kourí et al., 1998], but evidence of impact on Aedesborne disease incidence is lacking [Bowman et al., 2014; Andersson et al., 2015].

Consequently, there is no consensus regarding the most cost-effective vector control tools to reduce their incidence [Achee et al., 2015]. The World Health Organization (WHO) recommends implementing cost-effective, sustainable and ecological sound integrated vector management (IVM), adapted to the local situation and using local resources and existing systems [WHO, 2012; WHO, 2017]. In Malaysia, dengue control relies mainly on reactive vector control such as space spray method (fogging), larviciding using temephos and Bti and source reduction. Proactive yearround vector-control using a rational, well balanced IVM strategy could have a greater impact on dengue fever incidence and may prove more cost-effective than the currently used reactive approach. We plan to set-up a cluster randomized controlled trial (cRCT) to evaluate the effectiveness of a proactive IVM strategy on the incidence of dengue in Malaysia. The IVM strategy will combine targeted outdoor residual spraying (TORS) by K-Othrine Polyzone, deployment of auto-dissemination devices (ADDs) and extensive public engagement activities. The active ingredient of the TORS, K-Othrine Polyzone, has been prequalified by the WHO for use in vector control activities [WHO, 2018]. K-Othrine Polyzone indoor residual spraying (IRS) application has been proven to reduce adult and immature Aedes populations (Paredes-Esquivel et al., 2016). K-Othrine Polyzone kills host-seeking and resting adult mosquitoes landing on the treated substrate, thereby lowering the number of the adult mosquitoes in the area [Dunford et al., 2018]. Its use in TORS can potentially reduce the frequency of current insecticide applications for Aedes control due to its longer residual effect (Hamid et al., 2019). ADDs (In2Care®) attract and kill Aedes mosquitoes via a combination of a slow killing adulticide, the entomopathogenic fungus Beauveria bassiana strain GHA, and the juvenile

95

96

97

98

99

100

101

102

103

104

105

106

107

108

109

110

111

112

113

114

115

116

117

hormone analogue pyriproxyfen (PPF), a larvicide that can be auto disseminated to surrounding breeding sites (Buckner et al., 2017). ADDs rely on mosquito behaviour to distribute the pesticide to cryptic, hard to find breeding sites and can potentially offer precision-targeted larval control and sustained breeding suppression of vector populations (Farenhorst et al., 2009; Snetselaar et al., 2014). Gravid female mosquitoes enter the trap searching for a place to lay their eggs. When landing on the floater the females contact gauze contaminated with PPF and *B*. The latter can take 7-14 days to develop and then kill exposed mosquitoes, providing the opportunity to transfer PPF from the ADDs to other surrounding larval habitats [Snetselaar et al., 2014].

The results of a field implementation study carried out to evaluate the feasibility and to provide guidance to optimize the methods and procedures for the set-up and conduct of the cRCT are presented here.

Methods

Setting

The study was carried out from February to June 2018 (3 weeks pre-treatment and 10 weeks intervention) in Johor Bahru, Malaysia. The study included one control site and three intervention sites to be treated with a) targeted outdoor residual spraying only (TORS site), b) deployment of autodissemination devices only (ADD site) and c) combination of outdoor residual spraying and deployment of autodissemination devices (TORS+ADD site). The study sites were located within 10Km radius with each other. TORS+ADD and ADD sites were 3Km apart (Figure 1). The control site comprised three buildings of 17 floors each. TORS site was composed of two buildings of 14 floors each. The number of buildings for ADD and TORS+ADD sites were respectively four (9 floors per building) and three (4 floors per

building). This research was approved by the Malaysian Ministry of Health's Medical Research and Ethics Committee (17 Oct 2017).

Insecticide and treatments

142

143

144

145

146

147

148

149

150

151

152

153

154

155

156

157

158

159

160

161

162

163

164

165

Following the collection of pre-treatment data for a period of three weeks, outdoor space spraying was conducted (Ministry of Health Malaysia 2009) in all study sites for a quick and short-term reduction of the Aedes population. TORS was applied in TORS and TORS+ADD sites at week five and consisted of spraying semi-indoor and outdoor perimeter concrete walls with K-Othrine Polyzone. The latter contains deltamethrin as its active ingredient (62.5 g/l). The insecticide dosage was 25 mg/m² and was applied by using a compression sprayer. ADDs were deployed in two sites (ADD and TORS+ADD). According to manufacturing specification, one ADD is necessary for every 400m². A logical distribution of ADDs generating a similar efficacy would be to treat every floor. But the key element of ADDs being the autodissemination effect, three strategies were evaluated in the intervention sites ADD and ADD+TORS to find a more economical distribution pattern: A) two ADDs on each floor (Strategy A, two buildings in ADD site and one in TORS+ADD site), B) two ADDs every second floor excluding the top floor(Strategy B, one in each site), and C) two ADDs on each of the first 2 floors, and 2 on the top floor (Strategy C, one in each site). Strategy C stems from the concept that most breeding sites are found at ground level, but high-rise buildings often have water reservoirs and potential breeding sites on the roof (Wan-Norafikah et al., 2010; Lau et al., 2013; Zainon et al., 2016).

Monitoring of Aedes population

A total of 87 outdoor (near bushes and small plants) and 136 semi-indoor (along the corridor, e.g. near shoe racks and flower pots) ovitraps were placed in the study areas to monitor mosquito density. Semi-indoor was defined as not being completely enclosed by

walls (e.g. corridors open on one side) but covered and protected from sunlight and heavy rainfall. Entomological data were collected during the pre-treatment and for 10 weeks following the intervention.

An ovitrap consists of a 300 ml black plastic container with 6.5 cm of diameter and 9.0 cm in height. Fresh water was added to a level of 5.5 cm and an oviposition paddle (10 cm x 2.5 cm x 0.3 cm) made from hardboard was placed in the water with the rough surface upwards in each ovitrap. The ovitraps were collected and taken back to the laboratory every 7 days. All the larvae were counted and identified under a compound microscope (NIKON ECLIPSE E100, Japan). Evaluation of the adult *Aedes* population was based on the analysis of ovitraps (Lee et al., 1992) recommended by the Malaysian Ministry of Health.

Population-based survey and community engagement

We conducted a survey by interviewing 10% of the study population (head of households or any available adult) to evaluate their socio-economic status and to identify the most suitable communication strategy for the main trial.

Community engagement was conducted by meeting with head of localities and COMBI volunteers prior to the start of the study to explain the purpose of the study and to secure their cooperation and good will.

Statistical analyses

The primary entomological outcome was the weekly ovitrap index (OI), which is the percentage of positive ovitraps (i.e. those with evidence of larvae in the trap). This was calculated as the number of positive ovitraps divided by the total number of recovered ovitraps in each site at the end of each week. We also calculated the number of larvae per ovitrap (the larvae index, or LI) expressed as the total number of *Aedes* sp. larvae in each recovered ovitrap at the end of each week. To quantify the effect of each intervention on OI

in comparison to control, a modified ordinary least squares regression model using a robust standard error estimator was implemented (Cheung et al., 2007). The mean LI during the pre-treatment (baseline) period of each site and the ovitrap location (semi-outdoor vs outdoor) were included in the regression model, as well as the intervention applied. The same analysis strategy was applied to quantify the intervention effect on LI using a negative binomial regression model. Knowing the slow killing effect of ADDs due to targeting the next generation of mosquitoes, we also evaluated the effect of the interventions overtime by dividing the intervention period in two: weeks 1-5 and weeks 6-10. The analysis of each outcome (OI and LI) included an interaction between the intervention periods and the intervention sites. Identification of the most suitable strategy for the deployment of ADDs was based on the above-mentioned modified ordinary least squares regression model for the OI and a negative binomial model for the LI. All analyses were carried out with SAS® software using the procedures proc surveyreg for the OI analysis and proc genmod for the LI analysis (version 9.4, SAS® Institute Inc., Cary, NC, USA). The regression coefficients were tested using Wald test. Statistical significance (two-sided) was set at p \leq 0.05.

Results

190

191

192

193

194

195

196

197

198

199

200

201

202

203

204

205

206

207

208

209

210

211

212

213

During the surveys, between 80 and 100% of the semi-indoor and outdoor ovitraps were recovered after seven days. Of the total of 65,118 larvae examined, 39,070 (60.0%) were *Ae. aegypti*, and 25,982 (39.9%) were *Ae. albopictus*. During the pre-treatment, the highest mean OI (56.5%) were found in TORS+ADD site while the lowest values were observed in the ADD site (mean: 19.0%) (Figure 2). Following the intervention, we observed an increase in the overall OI in all study sites, although there was weekly variation in both control and intervention areas. The overall OI and mean larvea index was in general higher in outdoor as

214 compared to semi-indoor areas (Supp. Table S1). Analysis by species showed higher OI and LI 215 for Ae. aegypti in semi-indoor areas (Supp. Table S1). As for OI, the mean LI overall was 216 higher in all study sites during the intervention period as compared to the pre-treatment period (Supp. Figure S1). 217 The results of the effect of the intervention on OI are summarized in Table 1. As compared 218 219 to the control site, the overall outdoor and semi-indoor OI was lower in the intervention 220 sites ADD (-8.3%, p=0.04) and TORS (-6.5%, p=0.10) and slightly higher in TORS+ADD (+1.8, 221 p=0.63). The difference reached statistical significance only in the ADD site. Relative to the control site, the outdoor and semi-indoor OI for Ae. aegypti was lower in ADD (-8.9%, 222 p=0.03) and TORS (-10.4%, p=0.02) and slightly higher in TORS+ADD (+4.9%, p=0.29). 223 224 Regarding Ae. albopictus, relative to the control site, outdoor and semi-indoor OI was slightly 225 lower in ADD (-4.2%, p=0.19) and TORS+ADD (-3.4%, p=0.34) and slightly higher in TORS (+4.5%, p=0.18) but none reached statistical significance. 226 227 The analysis of the interaction with the period showed a greater effect of the intervention 228 on OI during weeks 6-10 as compared to weeks 0-5 in TORS (-13.1% vs -0.66%, p=0.02) and 229 ADD (-12.3% vs 4.7%, p=0.03) but the interaction did not reach statistical significance in 230 TORS+ADD (-4.8% vs +7.9%, p=0.11) (Supp. Table S2). 231 The relative difference in mean number of larvae per ovitrap in ADD, TORS and TORS+ADD in 232 comparison to the control site was estimated to be -35.4% (95% confidence interval (CI): -48.7, -18.7; p=0.004), -31.3% (95% CI: -46.8, -11.4; 0.0002) and +3.6% (95% CI: -22.9, +39.3; 233 234 p=0.81) respectively (Table 2). Similar trends were observed for Ae. aegypti but the 235 difference reached statistical significance only in ADD (-37.6%; p=0.002). Regarding Ae. 236 albopictus, as compared to the control site, the mean number of larvae per ovitrap was 237 lower in all intervention sites but none reached statistical significance. As for OI, the LI

238 showed a greater effect of the intervention during weeks 6-10 compared to weeks 0-5 in 239 TORS (p<0.0001) and ADD (p<0.0001) (Supp. Table S3). 240 Distribution of ADDs deployment strategies Regarding the best strategy for the deployment of ADDs, the OI was significantly higher for 241 strategy A (ADDs on all floors) (+10.9%; 95% CI: +0.02, +21.8, p=0.05) and strategy B (ADDs 242 243 on every other floor excluding the top floor) (+18.2%; 95% CI: +7.4, +29.0;, p=0.001) as 244 compared to strategy C (ADDs on the first 2 floors and on the top floor) (Supp. Table S4). 245 Population-based survey and community engagement Baseline characteristics of the 732 individuals that completed the survey are presented in 246 supplementary material (Supp. Table 5). Income categories were based on the report of 247 248 Household Income and Basic Amenities 2016-Malaysia as follows: top 20% (T20: 249 >US\$1440/month), middle 40% (M40: US\$720-1440/month), and bottom 40% (B40: <uS\$720/month) (Department of Statistics Malaysia; 2017). The highest percentage of 250 individuals with primary school education and low income was observed in the TORS+ADT 251 site. This site had also the highest rate of unemployed individuals. Television and radio were 252 253 identified as the preferred source of information about dengue (71.5%), followed by internet 254 (31%) and relatives (28.2%). COMBI volunteers were available in all study sites but did not participate to the study in the TORS+ADT site. Lower education level in this site might 255 256 explain the observed lack of participation of COMBI volunteers. Discussion 257 As part of the development of a cRCT, the present study provides insights on the methods to 258 259 be used and some preliminary results on the effect of different vector control approaches on

Aedes mosquito density in Johor Bahru-Malaysia.

As in other surveillance studies in Malaysia (Wan Norafikah et al., 2009; Lim et al., 2010; Norzahira et al., 2011), both Aedes vector species were present, though Ae. aegypti was the dominant species, representing 60.0% of the mosquito population. We observed an increase in mosquito density, measured by OI and total larvae, following the intervention. It is reasonable to assume that the observed overall increase could be due to heavy rainfall. In a study carried out in Malaysia, the amount of rainfall was positively associated with OI after a one-month lag time, i.e. the time between hatching of eggs and first oviposition [Wee et al., 2013]. Relative to the control site, and even though hampered by sudden major rains, both interventions sites TORS and ADD showed a trend toward reduction in the Aedes populations, although the magnitude of these effects could not be expected to substantially reduce transmission. These preliminary results show that outdoor vector control strategies could be used for Aedes control in densely populated urban districts where coverage of indoor preventive measures is very low. As reported in other investigations (Lee et al., 2015; Hamid et al., 2019) and in agreement with our results, TORS or ADDs effectively reduced the mosquito population. It can therefore be expected that co-application of these techniques together with public cooperation would further enhance the vector control efficacy. The lack of an observed additive effect of the combined TORS+ADD on the mosquito population may be related to socio-economic, waste management measures and architectural differences of the TORS+ADD site compared to the other intervention sites. Frequent presence of objects such as pet cages, fish aquarium, furniture and edible plants in the semi-indoor areas in this site led to TORS coverage of 50% as compared to 100% in the TORS site. An average coverage of 70% of walls is requested for an effective action of TORS. More discarded, often plastic,

261

262

263

264

265

266

267

268

269

270

271

272

273

274

275

276

277

278

279

280

281

282

283

waste was also observed in the TORS+ADD site that could slow down the autodissemination effect of the ADDs. As plastic waste forms breeding sites, fewer females choose the ADD as primary breeding site. In addition, for those females that did choose the ADD first, the more breeding sites are available on leaving the ADD, the smaller is the initial effect. Some larger breeding sites need more than one mosquito visit to reach the appropriate threshold for killing over 80% of the pupae. Finally, 26% of ADDs were subject to vandalism in this site as compared to only 3% in the site with ADDs alone. The lower education level of the population and the lack of COMBI activities in TORS+ADT site could have contributed to higher vandalism, and presence of bird cages and aquaria at the time of TORS spraying, thus leading to the lack of effect. Moreover, the architecture of the buildings in TORS+ADD site make the semi-indoor walls more subject to rainfall and hence, plausibly, quicker wash-off of K-Othrine Polyzone during the heavy rainfall that occurred after the introduction of the intervention.

The observed greater effect of the intervention on the mosquito population overtime in the ADD site fit well with the slow killing effect of this device. ADD is designed to attract mosquitoes and then contaminate the adults which then carry pyriproxyfen to other sites before dying from the exposure to the *Beauveria* within approximately 10 days. The PPF targets the next generations; it prevents the pupae from transforming to the adult stage and tarsal contact with pyriproxyfen has been shown to suppress egg production and hatchability in adult females (Ohba et al., 2013). Thus, we do not expect to see much effect of PPF within the first 2 weeks. Over time accumulation of PPF occurs in surrounding breeding sites increasing the effectiveness of the ADDs. Depending on the size of the breeding site, a single contaminated mosquito might not be enough to kill the larvae in this

breeding sites. Multiple visits might be necessary to reach this threshold, which again will delay the effect. A trend towards a lower proportion of positive ovitraps in the TORS+ADD area was observed although it is was not statistically significant. We do not have a specific explanation for the observed greater effect of TORS during weeks 6-10. An efficacy lag of one month on 24h mortality rates of Anopheles gambiae on wood panels treated with K-Othrine Polyzone was also reported by Dunford and collaborators (Dunford et al., 2018). The attempt to evaluate three ADD deployment strategies, including potentially suboptimal one, may have led to the effect of ADD being underestimated. However, the main objective of this study was to obtain information on the optimization of the intervention procedures for the cRCT, rather than obtaining a precise estimate of the intervention effect. Despite the reduced power resulting from multiple ADD deployment strategies across limited numbers of buildings, the results did give some insight as to optimal deployment. We found that strategy C (ADDs on the first 2 floors and on the top floor) seems to be a valid alternative to reduce the number of ADD needed while keeping the quality of the expected results. Strategy A with ADDs in every floor did not perform better than strategy C. Factors such as different overall population levels between buildings within a site or different distributions over the floors have been reported in the past (Lau et al., 2013) and could explain the observed results. The better result of strategy C compared to strategy B, even though more ADDs were deployed under strategy B, could be due to better/smarter distribution as strategy B did not include the second and the top floor. These floors have been reported as sometimes having a higher infestation than other floors (Wan-Norafikah et al., 2010; Zainon et al., 2016). If we were to draw a conclusion from these results, it would be that, in buildings up to 9 floors, reducing the ADD coverage from every floor to the first two and top floors seems to be possible without necessarily lowering the impact.

309

310

311

312

313

314

315

316

317

318

319

320

321

322

323

324

325

326

327

328

329

330

331

The data extracted from the National dengue surveillance system (eDengue) reported 11 dengue cases in the control area as compared to one, three and zero dengue cases in the TORS, ADD and TORS+ADD sites respectively during the study period. However, the study was not designed to test the impact of the interventions on dengue incidence.

Conclusions and lessons learned

The combination of multiple insecticides with different modes of action in one package is innovative, although we could not demonstrate the additive effect of TORS+ADD.

Higher education level in TORS and ADT sites suggests better health literacy and could explain tangible results in these sites. Health education of the public will be the first step in community engagement for the planned cRCT epidemiological trial. Active public engagement will start before the intervention and will be maintained throughout the study period. Banners, posters, and announcement brochures will be distributed to explain the objectives of the study. Random allocation of eligible sites for the planned cRCT will be stratified on socio-economic status. The use of indoor ovitraps was not initially planned due to reluctance of the study population. However, regular contact between the study population and the field workers during the collection of baseline data created public trust and some flat owners accepted the ovitraps to be deployed in their homes (results not shown). For the cRCT, it is planned to place indoor ovitraps in volunteers' flats.

Offering a better understanding of a proactive IVM approach on *Aedes*-related diseases by conducting large scale randomized controlled trial is key to further reduce their incidence and improve global health. Successful implementation of such large-scale studies requires the existence of appropriate infrastructure (expertise in vector control management, strong social mobilization capacities, existence of surveillance systems) and high dengue

endemicity. Furthermore, the Ministry of Health has an epidemiological and entomological surveillance system specifically for the *Aedes*-borne diseases: dengue, Zika and chikungunya. This system also records post-outbreak vector control activities and dengue virus serotypes. These are the main reasons for carrying out the planned trial in Malaysia. We believe that the planned cRCT will allow us to further expand upon and validate the entomological evidence generated here, to evaluate the impact of the proposed IVM approach on dengue incidence and to help shift the conception of policies to handle *Aedes*-borne diseases from treatment to prevention, thus saving public funding.

Acknowledgments 365 366 The authors express their gratitude to the Director General of Health and Director, Institute for Medical Research, Kuala Lumpur for support. We are also thankful to the Malaysian 367 Ministry of Health for providing the laboratory place and equipment. 368 Thanks are also due to David Malone (Integrated Vector Control Consortium) and all staff of 369 Johor Bahru health office and Institute for Medical Research (IMR, Kuala-Lumpur) for help 370 371 rendered in the field. **Declaration of interest** 372 373 FB and FS are employees of Bayer. RS is employee of In2Care. Other authors declare no conflict of interest. 374 NA receives salary support from the MRC UK and DFID - MRC Grant Reference 375 376 MR/K012126/1: This award is jointly funded by the UK Medical Research Council (MRC) and 377 the UK Department for International Development (DFID) under the MRC/DFID Concordat 378 agreement and is also part of the EDCTP2 programme supported by the European Union. **Funding** 379 380 The study was funded by budget allocation from Bayer who supplied also the product for

residual spraying. Autodissemination devices were provided by In2Care.

References

- Achee, NL, Gould, F, Perkins, TA, Reiner, RC Jr, Morrison, AC, Ritchie, SA, Gubler, DJ, Teyssou,
- 384 R, Scott, TW. (2015). A critical assessment of vector control for dengue prevention. PLoS
- Negl Trop Dis. 9(5): e0003655. doi: 10.1371/journal.pntd.0003655.
- Andersson, N, Nava-Aguilera, E, Arosteguí, J, Morales-Perez, A, Suazo-Laguna, H, Legorreta-
- 387 Soberanis, J, Hernandez-Alvarez, C, Fernandez-Salas, I, Paredes-Solís, S, Balmaseda, A,
- Cortés-Guzmán, AJ, Serrano de Los Santos, R, Coloma, J, Ledogar, RJ, Harris, E. (2015).
- 389 Evidence based community mobilization for dengue prevention in Nicaragua and Mexico
- (Camino Verde, the Green Way): cluster randomized controlled trial. BMJ. 351:h3267. doi:
- 391 10.1136/bmj.h3267.
- 392 Bhatt, S, Gething, PW, Brady, OJ, Messina, JP, Farlow, AW, Moyes, CL, Drake, JM,
- Brownstein, JS, Hoen, AG, Sankoh, O, Myers, MF, George, DB, Jaenisch, T, Wint, GR,
- 394 Simmons, CP, Scott, TW, Farrar, JJ, Hay, SI (2013). The global distribution and burden of
- 395 dengue. Nature. 496(7446):504-7. doi: 10.1038/nature12060.
- Bowman LR, Runge-Ranzinger S, McCall PJ (2014). Assessing the relationship between vector
- indices and dengue transmission: a systematic review of the evidence. PLoSNegl Trop Dis.
- 398 8(5): e2848. doi: 10.1371/journal.pntd.0002848.
- Buckner, EA, Williams, KF, Marsicano, AL, Latham, MD, Lesser, CR (2017). Evaluating the
- 400 Vector Control Potential of the In2Care® Mosquito Trap Against Aedes aegypti and Aedes
- 401 albopictus Under Semifield Conditions in Manatee County, Florida. J Am Mosq Control Assoc.
- 402 33(3):193-199. doi: 10.2987/17-6642R.1.
- 403 Carrasco, LR, Lee, LK, Lee, VJ, Ooi, EE, Shepard, DS, Thein, TL, Gan, V, Cook, AR, Lye, D, Ng,
- 404 LC, Leo, YS (2011). Economic impact of dengue illness and the cost-effectiveness of future

- vaccination programs in Singapore. PLoS Negl Trop Dis. 5(12): e1426. doi:
- 406 10.1371/journal.pntd.0001426.
- 407 Cheung, YB (2007). A modified least squares regression approach to the estimation of risk
- 408 difference. American Journal of Epidemiology. 166(11):1337-44.
- 409 Department of Statistics Malaysia. Report of Household Income and Basic Amenities survey
- 410 2016. Available at:
- 411 https://www.dosm.gov.my/v1/index.php?r=column/pdfPrev&id=RUZ5REwveU1ra1hGL21JW
- 412 <u>VIPRmU2Zz09</u>.
- Dunford, JC, Estep, AS, Waits, CM, Richardson, AG, Hoel, DF, Horn, K, Walker, TW, Blersch,
- JS, Kerce, JD, Wirtz, RA (2018). Evaluation of the long-term efficacy of K-Othrine(®) PolyZone
- on three surfaces against laboratory reared Anophelesgambiae in semi-field conditions.
- 416 Malar J. 17(1):94. doi:10.1186/s12936-018-2239-z.
- 417 Farenhorst, M, Mouatcho, JC, Kikankie, CK, Brooke, BD, Hunt, RH, Thomas, MB, Koekemoer,
- LL, Knols, BG, Coetzee, M (2009). Fungal infection counters insecticide resistance in African
- malaria mosquitoes. Proc Nat Acad Sci USA. 106(41):17443-17447.
- 420 Gyawali, N, Bradbury, RS, Taylor-Robinson, AW (2016). The epidemiology of dengue
- infection: Harnessing past experience and current knowledge to support implementation of
- future control strategies. J Vector Borne Dis. 53(4):293-304.
- Hamid, NA, Noor, SNM, Saadatian-Elahi, M, Isa, NR, Rodzay, RM, Ruslan, BM, Omar, T,
- 424 Norsham, MIM, Amanzuri, NH, Khalil, NA, Zambari, IF, Kassim, MAM, Zaman, MKK, Effendi,
- 425 AMB, Hafisool, AA, Peng, LT, Poong, B, Ibrahim, M, Roslan, NA, and Lim, LH (2019). Residual
- 426 Spray for the Control of Aedes Vectors in Dengue Outbreak Residential Areas. Advances in
- 427 Entomology. 7: 105-123. https://doi.org/10.4236/ae.2019.74009 (Accessed on 23 October
- 428 2019)

- 429 Kourí, G, Guzmán, MG, Valdés, L, Carbonel, I, del Rosario, D, Vazquez, S, Delgado, I, Halstead,
- 430 SB (1988). Reemergence of dengue in Cuba: a 1997 epidemic in Santiago de Cuba. Emerg
- 431 Infect Dis. 4(1):89-92.
- Lau, KW, Chen, CD, Lee, HL, Izzul, AA, Asri-Isa, M, Zulfadli, M, Sofian-Azirun, M (2013).
- 433 Vertical distribution of Aedes mosquitoes in multiple storey buildings in Selangor and Kuala
- Lumpur, Malaysia. Trop Biomed. 30(1): 36–45.
- Lee HL (1992). Aedes ovitrap and larval survey in several suburban communities in Selangor
- 436 Malaysia. Mosquito Borne Diseases Bulletin. 9 (1).
- Lee, HL, Rohani, A, Khadri, MS, Nazni, WA, Rozilawati, H, Nurulhusna, AH, Nor Afizah, A,
- 438 Roziah, A, Rosilawati, R, The, CH (2015). Dengue Vector Control in Malaysia Challenges and
- 439 Recent Advances. The International Medical Journal Malaysia. 4(1): 11-16.
- 440 https://pdfs.semanticscholar.org/b5d2/01dc2d754dd6e1d66985028980cf302b0a82.pdf
- 441 (Accessed on 23 October 2019).
- Lim, KW, Sit, NW, Norzahira, R, Sing, KW, Wong, HM, Chew, HS, Firdaus, R, Cheryl, JA, Suria,
- 443 M, Mahathavan, M, Nazni, WA, Lee, HL, McKemy, A, Vasan SS (2010). Dengue vector
- surveillance in insular settlements of PulauKetam, Selangor, Malaysia. Trop Biomed.
- 445 27(2):185-92.
- 446 Ministry of Health Malaysia, (2009), Pelan Strategik Pencegahan dan Kawalan Denggi. Kuala
- 447 Lumpur http://www.moh.gov.my/images/gallery/Garispanduan/PELAN DENGGI.pdf
- 448 (Accessed on 21 January 2019).
- Norzahira, R, Hidayatulfathi, O, Wong, HM, Cheryl, A, Firdaus, R, Chew, HS, Lim, KW, Sing,
- 450 KW, Mahathavan, M, Nazni, WA, Lee, HL, Vasan, SS, McKemey, A, Lacroix, R (2011). Ovitrap
- 451 surveillance of the dengue vectors, Aedes (Stegomyia) aegypti (L.) and Aedes (Stegomyia)
- albopictusSkuse in selected areas in Bentong, Pahang, Malaysia. TropBiomed. 28(1):48-54.

- Ohba, SY, Ohashi, K, Pujiyati, E, Higa, Y, Kawada, H, Mito, N, Takagi, M (2013). The effect of
- 454 pyriproxyfen as a "population growth regulator" against Aedes albopictus under semi-field
- 455 conditions. PLoS One. 8(7): e67045. doi: 10.1371/journal.pone.0067045.
- 456 Pan American Health Organization, PAHO. (1997). The feasibility of eradicating *Aedes*
- 457 *aegypti* in the Americas. Rev Panam Salud Publica; 1:381-8.
- 458 Paredes-Esquivel C, Lenhart A, del Río R, Leza MM, Estrugo M, Chalco E, Casanova W,
- 459 Miranda MÁ (2016). The impact of indoor residual spraying of deltamethrin on dengue
- vector populations in the Peruvian Amazon. Acta Trop; 154:139-44. doi:
- 461 10.1016/j.actatropica.2015.10.020.
- Schliessmann, DJ, Calheiros, LB (1974). A review of the status of yellow fever and Aedes
- aegypti eradication programs in the Americas. Mosq News; 34:1-9.
- Shepard, DS, Undurraga, EA, Halasa, YA (2013). Economic and disease burden of dengue in
- Southeast Asia. PLoS Negl Trop Dis; 7(2): e2055. doi:10.1371/journal.pntd.0002055.
- Snetselaar, J, Andriessen, R, Suer, RA, Osinga, AJ, Knols, BG, Farenhorst, M (2014).
- Development and evaluation of a novel contamination device that targets multiple life-
- stages of Aedes aegypti. Parasit VectTORS; 7:200. doi: 10.1186/1756-3305-7-200.
- Wan, Norafikah O, Chen, CD, Soh, HN, Lee, HL, Nazni, WA, Sofian-Azirun, M (2009).
- 470 Surveillance of Aedes mosquitoes in a university campus in Kuala Lumpur, Malaysia. Trop
- 471 Biomed.; 26(2):206-15.
- Wan-Norafikah, O, Nazni, WA, Noramiza, S, Shafa'ar-Ko'ohar, S, Azirol-Hisham, A,
- 473 Nor-Hafizah, R, Sumarni, MG, Mohd-Hasrul, H, Sofian-Azirun, M, Lee, HL (2010). Vertical
- dispersal of Aedes (Stegomyia) spp. in high-rise apartments in Putrajaya, Malaysia. Trop
- 475 Biomed.; 27(3):662-7.
- Wee, LK, Weng, SN, Raduan, N, Wah, SK, Ming, WH, Shi, CH, Rambli, F, Ahok, CJ, Marlina,

177	S, Ahmad, NW, Mckemy, A, Vasan, SS, Lim, LH (2013). Relationship between rainfall and
178	Aedes larval population at two insular sites in Pulau Ketam, Selangor, Malaysia. Southeast
179	Asian J Trop Med Public Health.; 44(2):157-66.
180	Woon, YL, Hor, CP, Lee, KY, Mohd, Anuar, SFZ, Mudin, RN, Sheikh, Ahmad, MK, Komari, S,
181	Amin, F, Jamal, R, Chen, WS, Goh, PP, Yeap, L, Lim, ZR, Lim, TO (2018). Estimating dengue
182	incidence and hospitalization in Malaysia, 2001 to 2013. BMC Public Health.; 18(1):946. doi
183	10.1186/s12889-018-5849-z
184	World Health Organization 2012. Handbook for integrated vector management. Geneva,
185	Switzerland. http://www.who.int/iris/handle/10665/44768 (Accessed on 21 January 2019)
186	World Health Organization 2017. Global vector control response 2017–2030. Geneva:
187	Licence: CC BY-NC-SA 3.0 IGO. https://www.who.int/vector-control/publications/global-
188	control-response/en/ (Accessed on 21 January 2019).
189	World Health Organisation 2018. Pre-qualification vector control, K-Othrine WG250
190	http://www.who.int/pq-vector-control/prequalified-lists/k othrine wg250/en/ (Accessed
191	on 21 January 2019).
192	Zainon, N, Mohd, RahimFA, Roslan, D, Abd-Samat, AH (2016). Prevention of Ades breeding
193	habits for Urban high-rise buildings in Malaysia. Journal of the Malaysian Institute of
194	Planners SPECIAL ISSUE V; 115-128.

Table 1: Outdoor and semi-indoor Ovitrap index (overall and per species) in study sites during pre-treatment and intervention period and estimate of the ovitrap index differences in comparison to the control site (results of the modified ordinary least squares regression model)

	Pre-treatment		Intervention					
					Difference in OI			
Study area	N	OI (%)	N	OI (%)	relative to control*	p-value		
					(95% CI)			
Overall								
Control	179	26.3	598	61.0	-	-		
TORS	141	36.9	471	59.7	-6.5% (-14.4, +1.4)	0.10		
ADD	142	19.0	484	52.9	-8.3% (-16.2, -0.3)	0.04		
TORS+ADD	138	56.5	469	68.7	1.8% (-5.7, +9.4)	0.63		
Ae. aegypti								
Control	179	18.4	598	47.2	-	-		
TORS	141	12.1	471	31.0	-10.4% (-18.8, -2.0)	0.03		
ADD	142	11.3	484	37.4	-8.9% (-16.9, -0.9)	0.01		
TORS+ADD	138	26.8	469	47.3	4.9% (-4.2, +14.1)	0.29		
Ae. albopictus								
Control	179	10.1	598	24.1	-	-		
TORS	141	29.1	471	41.4	4.5% (-2.1, +11.1)	0.18		
ADD	142	10.6	484	20.2	-4.2% (-10.5, +2.2)	0.19		
TORS+ADD	138	41.3	469	34.9	-3.4% (-10.5, +3.6)	0.34		

N: Total number of ovitraps recovered; OI: Ovitrap index; 95%CI: 95% confidence interval

- *Adjusted for baseline and for ovitrap location
- The number of oviposition sites was the same during the pre-treatment and intervention
- 503 periods, but the positivity of the ovitraps was measured every week for 10 weeks during the
- intervention as compared to 3 weeks for the pre-treatment period.

Table 2: Outdoor and semi-indoor mean larval index (overall and per species) in study sites during pre-treatment and intervention period and estimate of the mean larvae index relative differences in comparison to the control site (results of the negative binomial model)

Larvae Index									
	Pre-treatment		Intervention						
Study area	N Mean (SD)		N	Mean (SD)	Relative difference* (95% CI)	p-value			
Overall									
Control	179	5.8 (16.1)	598	25.6 (36.4)	-	-			
TORS	141	6.4 (14.7)	471	23.7 (37.7)	-31.3% (-46.8, -11.4)	0.0002			
ADD	142	2.0 (7.0)	484	16.1 (27.8)	-35.4% (-48.7, -18.7)	0.004			
TORS+ADD	138	15.3 (25.4)	469	30.2 (44.6)	3.63% (-22.9, +39.3)	0.81			
Ae. aegypti									
Control	179	4.3 (14.4)	598	16.9 (30.8)	-	-			
TORS	141	1.1 (5.1)	471	9.8 (26.6)	-24.9% (-51.8, +16.8)	0.20			
ADD	142	0.9 (4.6)	484	10.4 (21.8)	-37.6% (-53.6, -15.9)	0.002			
TORS+ADD	138	3.7 (11.1)	469	20.7 (41.3)	35.6% (-8.2, +100.4)	0.13			
Ae. albopictus									
Control	179	1.5 (7.1)	598	8.6 (25.4)					
TORS	141	5.3 (13.9)	471	13.9 (26.9)	-26.39% (-48.9, +5.9)	0.09			
ADD	142	1.1 (5.1)	484	5.7 (19.9)	-20.8% (-51.8, +30.2)	0.36			
TORS+ADD	138	11.6 (22.6)	469	9.5 (21.9)	-12.5% (-44.4, +37.5)	0.56			

N: Total number of ovitraps recovered; SD: standard deviation; 95% CI: 95% confidence

509 interval

*Adjusted for baseline and for ovitrap location

- 1 Targeted outdoor residual spraying, autodissemination devices and their
- 2 combination against *Aedes* mosquitoes: Field implementation in a Malaysian
- 3 urban setting: A pilot study
- 4 Short title: Outdoor Residual spraying and autodissemination devices against Aedes in
- 5 Malaysia

6

- 7 Nurulhusna Ab Hamid¹, Neal Alexander², Remco Suer³, Nazni Wasi Ahmed¹, Rose Nani
- 8 Mudin⁴, Topek Omar⁴, Rahmat Dapari⁴, Shahrom Nor Azian Che Mat Din⁵, Roslinda Abdul
- 9 Rahman⁵, Ropiah Jaraee⁶, Frederic Baur⁷, Frederic Schmitt⁷, Nick Hamon⁸, Jason H.
- 10 Richardson⁸, Carole Langlois-Jacques⁹, Muriel Rabilloud⁹, Mitra Saadatian-Elahi¹⁰
- ¹Medical Entomology Unit, Institute for Medical Research, WHO Collaborating Centre,
- 13 Institute for Medical Research, Ministry of Health Malaysia, Jalan Pahang, 50588 Kuala
- 14 Lumpur
- ²MRC Tropical Epidemiology Group, Department of Infectious Disease Epidemiology, London
- 16 School of Hygiene and Tropical Medicine, Keppel St, London, WC1E 7HT
- 17 ³In2Care B.V., Marijkeweg 22, 6871SE Wageningen, the Netherlands
- ⁴ Vector Borne Disease Sector, Disease Control Division, Ministry of Health Malaysia, Level 4,
- 19 Block E10, Complex E, Federal Government Administrative Center, 62590 Putrajaya,
- 20 Malaysia
- ⁵ Public Health Division, Johor, Johor State Health Department, Ministry of Health Malaysia,
- Jalan Persiaran Permai, 81200 Johor Bahru Johor.

- ⁶ Entomology and Pest Unit Public Health Division, Johor, Johor State Health Department,
- 24 Ministry of Health Malaysia, Jalan Persiaran Permai, 81200 Johor Bahru Johor.
- ⁷ Bayer S.A.S, Environmental Science, Crop Science Division; 16 rue Jean Marie Leclair;
- 26 69266 Lyon Cedex 09; France
- 27 8Innovative Vector Control Consortium, Pembroke Place, L3 5QA, Liverpool, UK
- ⁹ Hospices Civils de Lyon, Service de Biostatistique et Bioinformatique, F-69003 Lyon, France;
- 29 Université de Lyon, F-69000 Lyon, France; Université Lyon 1, F-69100 Villeurbanne, France;
- 30 CNRS, UMR 5558, Laboratoire de Biométrie et Biologie Evolutive, Equipe Biostatistique-
- 31 Santé, F-69100 Villeurbanne, France.
- ¹⁰Service d'Hygiène, Epidémiologie et Prévention, Hospices Civils de Lyon, F-69437 Lyon,
- France, and Laboratoire des Pathogènes Emergents Fondation Mérieux, Centre
- International de Recherche en Infectiologie, Institut National de la Santé et de la Recherche
- 35 Médicale U1111, Centre National de la Recherche Scientifique, UMR5308, Ecole Normale
- 36 Supérieure de Lyon, Université Claude Bernard Lyon 1, 21, Avenue Tony Garnier, 69007
- 37 Lyon, France

38 Corresponding author

- 39 Dr Mitra Saadatian Elahi
- 40 Service d'Hygiène, Epidémiologie et Prévention, Hospices Civils de Lyon, F-69437 Lyon,
- 41 France, and Laboratoire des Pathogènes Emergents Fondation Mérieux, Centre
- 42 International de Recherche en Infectiologie, Institut National de la Santé et de la Recherche
- 43 Médicale U1111, Centre National de la Recherche Scientifique, UMR5308, Ecole Normale
- Supérieure de Lyon, Université Claude Bernard Lyon 1, 21, Avenue Tony Garnier, 69007
- 45 Lyon, France
- 46 Mail: mitra.elahi@chu-lyon.fr

47 Phone: +33 6 29 36 49 24

Abstract

48

49 Background: Dengue is endemic in Malaysia, putting all 27.5 million inhabitants at 50 permanent risk of infection. Currently, dengue control relies largely on reactive vector 51 control programs. Proactive vector-control using a rational, well-balanced Integrated Vector 52 Management (IVM) approach may prove more successful for dengue control. Methodology: As part of the development of a cluster randomized controlled 53 54 epidemiological trial, a pilot-study was conducted in Johor Bahru, Malaysia. The study 55 included one control site (3 buildings) and three intervention sites to be treated with targeted outdoor residual spraying only (TORS site, 2 buildings), deployment of 56 autodissemination devices only (ADD site, 4 buildings) and combination of outdoor residual 57 spraying and deployment of autodissemination devices (TORS+ADD site, 3 buildings). The 58 IVM approach combined space spraying, targeted outdoor residual spraying (TORS), 59 larviciding and adulticiding using autodissemination devices (ADDs) and community 60 61 engagement. The study included four sites with the following treatments: control, TORS, 62 ADD, and TORS+ADD. The primary entomological measurement was percent of positive ovitraps—ovitrap index (OI). The effect of each intervention on OI was analysed by a 63 modified ordinary least squares regression model. 64 Principal findings: Relative to the control site, the TORS and ADD sites showed reduction in 65 66 the Aedes ovitrap index (-6.5%, p=0.04 and -8.3%, p=0.10 respectively). Analysis by species showed that as compared to the control site, Ae. aegypti density was lower in ADD (-8.9%, 67 p=0.03) and TORS (-10.4%, p=0.02). No such effect was evident in the TORS+ADD site. 68 69 Conclusions/significance: the present study provides insights on the methods to be used for the main trial. The combination of multiple insecticides with different modes of action in one 70 package is innovative, although we could not demonstrate the additive effect of TORS+ADD. 71

- 72 Although we could not demonstrate the additive effect of TORS+ADD, the combination of
- 73 both methods in one package is an innovative vector control intervention. Further work is
- 74 required to strengthen our understanding of how these interventions impact dengue vector
- 75 populations and dengue transmission.
- 76 **Key words**
- 77 Malaysia; Aedes; vector control; integrated vector management; dengue

Introduction

78

79

80

81

82

83

84

85

86

87

88

89

90

91

92

93

94

95

96

97

98

99

100

Aedes mosquitos, primarily Aedes aegypti and to a lesser extent Aedes albopictus are responsible for the transmission of several viruses which cause dengue fever and dengue haemorrhagic fever, yellow fever, Zika viral disease and chikungunya fever. Over 3.5 billion people are estimated to be at risk in more than 120 countries with 390 million estimated infections per year. Of these infections, approximately 500,000 patients present with severe dengue requiring hospitalization, and an estimated 2.5% result in fatality [Bhatt et al., 2013; Gyawali et al., 2016]. In South-East Asia, the annual average of dengue illness was estimated to be about 2.9 million cases and 5,906 deaths, for a total a cost of approximately US\$1 billion, almost half (US\$451 million) being direct costs [Shepard et al., 2013]. Dengue is endemic in Malaysia, putting all 27.5 million inhabitants at permanent risk of infection. The annual incidence of dengue in Malaysia varied between 69.9 to 93.4 per 1000 population from 2001 to 2013 [Woon et al., 2018]. In 2009, the direct costs of dengue (medical costs and productivity loss) were over US\$102 million. In addition, the Malaysian government spent US\$73.5 million (0.03% of its GDP or 1.2% of its Health Care budget) on its National Dengue Vector Control Program. This amounts to US\$1,591 per reported dengue case. Such expenditure on dengue vector control is not unique. Surrounding countries spend similar amounts: as an example, the yearly cost of dengue management in Singapore was US\$50 million (0.02% GDP) [Carrasco et al., 2011]. The efficacy of vector control in reducing the density of Aedes population is well established [Schliessmann et al., 1974; PAHO, 1997; Kourí et al., 1998], but evidence of impact on Aedesborne disease incidence is lacking [Bowman et al., 2014; Andersson et al., 2015].

Consequently, there is no consensus regarding the most cost-effective vector control tools to reduce their incidence [Achee et al., 2015]. The World Health Organization (WHO) recommends implementing cost-effective, sustainable and ecological sound integrated vector management (IVM), adapted to the local situation and using local resources and existing systems [WHO, 2012; WHO, 2017]. In Malaysia, dengue control relies mainly on reactive vector control such as space spray method including (fogging), larviciding using temephos and Bti and source reduction after a dengue case is detected. Proactive year-round vector-control using a rational, well balanced IVM strategy could have a greater impact on dengue fever incidence and may prove more cost-effective than the currently used reactive approach. We plan to set-up a cluster randomized controlled trial (cRCT) to evaluate the effectiveness of a proactive IVM strategy on the incidence of dengue in Malaysia. The IVM strategy will combine targeted outdoor residual spraying (TORS) by K-Othrine Polyzone, deployment of auto-dissemination devices (ADDs) and extensive public engagement activities. The active ingredient of the TORS, K-Othrine Polyzone, has been prequalified by the WHO for use in vector control activities [WHO, 2018]. K-Othrine Polyzone indoor residual spraying (IRS) application has been proven to reduce adult and immature Aedes populations (Paredes-Esquivel et al., 2016). K-Othrine Polyzone kills host-seeking and resting adult mosquitoes landing on the treated substrate, thereby lowering the number of the adult mosquitoes in the area [Dunford et al., 2018]. Its use in TORS can potentially reduce the frequency of current insecticide applications for Aedes control due to its longer residual effect (Hamid et al., 2019). ADDs (In2Care®) attract and kill Aedes mosquitoes via a combination of a slow killing adulticide, the entomopathogenic fungus Beauveria bassiana strain GHA, and the juvenile

101

102

103

104

105

106

107

108

109

110

111

112

113

114

115

116

117

118

119

120

121

122

123

hormone analogue pyriproxyfen (PPF), a larvicide that can be auto disseminated to surrounding breeding sites (Buckner et al., 2017). ADDs rely on mosquito behaviour to distribute the pesticide to cryptic, hard to find breeding sites and can potentially offer precision-targeted larval control and sustained breeding suppression of vector populations (Farenhorst et al., 2009; Snetselaar et al., 2014). Gravid female mosquitoes enter the trap searching for a place to lay their eggs. When landing on the floater the females contact gauze contaminated with PPF and *B*. The latter can take 7-14 days to develop and then kill exposed mosquitoes, providing the opportunity to transfer PPF from the ADDs to other surrounding larval habitats [Snetselaar et al., 2014].

The results of a field implementation study carried out to evaluate the feasibility and to provide guidance to optimize the methods and procedures for the set-up and conduct of the CRCT are presented here. The present study reports the results of a pilot study that was carried out to optimize the methods and procedures to be used for the main trial.

Methods

Setting

The pilot-study was carried out from February to May-June 2018 (3 weeks pre-treatment and 10 weeks intervention) in Johor Bahru, Malaysia. The study included one control site and three intervention sites to be treated with a) targeted outdoor residual spraying only (TORS site), b) deployment of autodissemination devices only (ADD site) and c) combination of outdoor residual spraying and deployment of autodissemination devices (TORS+ADD site).

The study sites were located within 10Km radius with each other. TORS+ADD and ADD sites were 3Km apart (Figure 1). The control site comprised three buildings of 17 floors each.

TORS site was composed of two buildings of 14 floors each. The number of buildings for ADD and TORS+ADD sites were respectively four (9 floors per building) and three (4 floors per

building). This research was approved by the Malaysian Ministry of Health's Medical Research and Ethics Committee (17 Oct 2017).

Insecticide and treatments

149

150

151

152

153

154

155

156

157

158

159

160

161

162

163

164

165

166

167

168

169

170

171

172

Following the collection of pre-treatment data for a period of three weeks, outdoor space spraying was conducted (Ministry of Health Malaysia 2009) in all study sites for a quick and short-term reduction of the Aedes population. TORS was applied in TORS and TORS+ADD sites at week five and consisted of spraying semi-indoor and outdoor perimeter concrete walls with K-Othrine Polyzone. The latter contains deltamethrin as its active ingredient (62.5 g/l). The insecticide dosage was 25 mg/m² and was applied by using a compression sprayer. ADDs were deployed in two sites (ADD and TORS+ADD). According to manufacturing specification, one ADD is necessary for every 400m². A logical distribution of ADDs generating a similar efficacy would be to treat every floor. But the key element of ADDs being the autodissemination effect, three strategies were evaluated in the intervention sites ADD and ADD+TORS to find a more economical distribution pattern: A) two ADDs on each floor (Strategy A, two buildings in ADD site and one in TORS+ADD site), B) two ADDs every second floor excluding the top floor (Strategy B, one in each site), and C) two ADDs on each of the first 2 floors, and 2 on the top floor (Strategy C, one in each site). Strategy C stems from the concept that most breeding sites are found at ground level, but high-rise buildings often have water reservoirs and potential breeding sites on the roof (Wan-Norafikah et al., 2010; Lau et al., 2013; Zainon et al., 2016).

Monitoring of Aedes population

A total of 87 outdoor (near bushes and small plants) and 136 semi-indoor (along the corridor, e.g. near shoe racks and flower pots) ovitraps were placed in the study areas to monitor mosquito density. Semi-indoor was defined as not being completely enclosed by

walls (e.g. corridors open on one side) but covered and protected from sunlight and heavy rainfall. Entomological data were collected during the pre-treatment and for 10 weeks following the intervention. An ovitrap consists of a 300 ml black plastic container with 6.5 cm of diameter and 9.0 cm in height. Fresh water was added to a level of 5.5 cm and an oviposition paddle (10 cm x 2.5 cm x 0.3 cm) made from hardboard was placed in the water with the rough surface upwards in each ovitrap. The ovitraps were collected and taken back to the laboratory every 7 days. All the larvae were counted and identified under a compound microscope (NIKON ECLIPSE E100, Japan). Evaluation of the adult Aedes population was based on the analysis of ovitraps (Lee et al., 1992) recommended by the Malaysian Ministry of Health. Population-based survey and community engagement We conducted a survey by interviewing 10% of the study population (head of households or any available adult) to evaluate their socio-economic status and to identify the most suitable communication strategy for the main trial. Community engagement was conducted by meeting with head of localities and COMBI volunteers prior to the start of the study to explain the purpose of the study and to secure their cooperation and good will. Statistical analyses The primary entomological outcome was the weekly ovitrap index (OI), i.e. the number which is the percentage of positive ovitraps (i.e. those with evidence of larvae in the trap). This was calculated as the number of positive ovitraps divided by the total number of recovered ovitraps in each site at the end of each weekexpressed as a percentage. We also analysed the weekly larval calculated the number of larvae number per ovitrap (the larvae index, or LI) expressed as the total number of *Aedes* sp. larvae per in each recovered ovitrap

173

174

175

176

177

178

179

180

181

182

183

184

185

186

187

188

189

190

191

192

193

194

195

at the end of each week. To quantify the effect of each intervention on OI in comparison to control, a modified ordinary least squares regression model using a robust standard error estimator was implemented (Cheung et al., 2007). The mean LI during the pre-treatment (baseline) period of each site and the ovitrap location (semi-outdoor vs outdoor) were included in the regression model, as well as the intervention applied. The analysis was adjusted on the LI at pre-treatment and the ovitrap location (semi-indoor vs outdoor). The same analysis strategy was applied to quantify the intervention effect on LI using a negative binomial regression model. Knowing the slow killing effect of ADDs due to targeting the next generation of mosquitoes, we also evaluated the effect of the interventions overtime by dividing the intervention period in two: weeks 1-5 and weeks 6-10. The analysis of each outcome (OI and LI) included an interaction between the intervention periods and the intervention sites. Identification of the most suitable strategy for the deployment of ADDs was based on a the above-mentioned modified ordinary least squares regression model for the OI and a negative binomial model for the LI. The analyses were adjusted on the pre-treatment LI and the intervention sites (ADD or TORS+ADD). All analyses were carried out with SAS® software using the procedures proc surveyreg for the OI analysis and proc genmod for the LI analysis (version 9.4, SAS® Institute Inc., Cary, NC, USA). The regression coefficients were tested using Wald test. Statistical significance (two-sided) was set at p \leq 0.05. Results During the surveys, between 80 and 100% of the semi-indoor and outdoor ovitraps were recovered after seven days. Of the total of 65,118 larvae examined, 39,070 (60.0%) were Ae. aegypti, and 25,982 (39.9%) were Ae. albopictus. During the pre-treatment, the highest

197

198

199

200

201

202

203

204

205

206

207

208

209

210

211

212

213

214

215

216

217

218

219

220

mean OI (56.5%) were found in TORS+ADD site while the lowest values were observed in the

221 ADD site (mean: 19.0%) (Figure 2). Following the intervention, we observed an increase in 222 the overall OI in all study sites, although there was weekly variation in both control and 223 intervention areas. The overall OI and mean larvea index was in general higher in outdoor as compared to semi-indoor areas (Supp. Table S1). Analysis by species showed higher OI and LI 224 225 for Ae. aegypti in semi-indoor areas (Supp. Table S1). As for OI, the mean LI overall was 226 higher in all study sites during the intervention period as compared to the pre-treatment 227 period (Supp. Figure S1). 228 The results of the effect of the intervention on OI are summarized in Table 1. As compared to the control site, the overall outdoor and semi-indoor OI was lower in the intervention 229 sites ADD (-8.3%, p=0.04) and TORS (-6.5%, p=0.10) and slightly higher in TORS+ADD (+1.8, 230 p=0.63). The difference reached statistical significance only in the ADD site. Relative to the 231 232 control site, the outdoor and semi-indoor OI for Ae. aegypti was lower in ADD (-8.9%, p=0.03) and TORS (-10.4%, p=0.02) and slightly higher in TORS+ADD (+4.9%, p=0.29). 233 Regarding Ae. albopictus, relative to the control site, outdoor and semi-indoor OI was slightly 234 lower in ADD (-4.2%, p=0.19) and TORS+ADD (-3.4%, p=0.34) and slightly higher in TORS 235 236 (+4.5%, p=0.18) but none reached statistical significance. 237 The analysis of the interaction with the period showed a greater effect of the intervention 238 on OI during weeks 6-10 as compared to weeks 0-5 in TORS (-13.1% vs -0.66%, p=0.02) and 239 ADD (-12.3% vs 4.7%, p=0.03) but the interaction did not reach statistical significance in 240 TORS+ADD (-4.8% vs +7.9%, p=0.11) (Supp. Table S2). The relative difference in mean number of larvae per ovitrap in ADD, TORS and TORS+ADD in 241 242 comparison to the control site was estimated to be -35.4% (95% confidence interval (CI): -243 48.7, -18.7; p=0.004), -31.3% (95% CI: -46.8, -11.4; 0.0002) and +3.6% (95% CI: -22.9, +39.3; 244 p=0.81) respectively (Table 2). Similar trends were observed for Ae. aegypti but the

difference reached statistical significance only in ADD (-37.6%; p=0.002). Regarding Ae. albopictus, as compared to the control site, the mean number of larvae per ovitrap was lower in all intervention sites but none reached statistical significance. As for OI, the LI showed a greater effect of the intervention during weeks 6-10 compared to weeks 0-5 in TORS (p<0.0001) and ADD (p<0.0001) (Supp. Table S3). **Distribution of ADDs deployment strategies** Regarding the best strategy for the deployment of ADDs, the OI was significantly higher for strategy A (ADDs on all floors) (+10.9%; 95% CI: +0.02, +21.8, p=0.05) and strategy B (ADDs on every other floor excluding the top floor) (+18.2%; 95% CI: +7.4, +29.0;, p=0.001) as compared to strategy C (ADDs on the first 2 floors and on the top floor) (Supp. Table S4). Population-based survey and community engagement Baseline characteristics of the 732 individuals that completed the survey are presented in supplementary material (Supp. Table 5). Income categories were based on the report of Household Income and Basic Amenities 2016-Malaysia as follows: top 20% (T20: >US\$1440/month), middle 40% (M40: US\$720-1440/month), and bottom 40% (B40: <uS\$720/month) (Department of Statistics Malaysia; 2017). The highest percentage of individuals with primary school education and low income was observed in the TORS+ADT site. This site had also the highest rate of unemployed individuals. Television and radio were identified as the preferred source of information about dengue (71.5%), followed by internet (31%) and relatives (28.2%). COMBI volunteers were available in all study sites but did not participate to the study in the TORS+ADT site. Lower education level in this site might explain the observed lack of participation of COMBI volunteers.

245

246

247

248

249

250

251

252

253

254

255

256

257

258

259

260

261

262

263

264

265

266

267

268

Discussion

269

As part of the development of a cRCT, the present study provides <u>insights on the methods to</u> 270 be used and some preliminary results on the effect of an IVM approach different vector 271 272 control approaches on Aedes mosquito density in Johor Bahru-Malaysia. To-our knowledge, this is the first study investigating a proactive approach combining two quite new vector 273 274 control methods to manage both larval and adult stages of Aedes populations. 275 As in other surveillance studies in Malaysia (Wan Norafikah et al., 2009; Lim et al., 2010; 276 Norzahira et al., 2011), both Aedes vector species were present, though Ae. aegypti was the dominant species, representing 60.0% of the mosquito population. 277 278 vector control methods used in the study i.e. TORS and ADDs were evaluated separately and showed to effectively reduce the mosquito population (Lee et al., 2015). The active 279 ingredient of the TORS, i.e. K-Othrine Polyzone, has been prequalified by the WHO for use in 280 281 vector control activities [WHO, 2018]. This insecticide kills host seeking and resting adult mosquitoes landing on the treated substrate, thereby lowering the number of the adult 282 mosquitoes in the area [Dunford et al., 2018]. Its use in TORS can potentially reduce the 283 frequency of current insecticide applications for Aedes control due to its longer residual 284 effect (Hamid et al., 2019). 285 ADDs rely on mosquito's behavior to distribute the pesticide in cryptic, hard to find breeding 286 287 sites and can potentially offer precision targeted larval control and sustained breeding suppression of vector populations (Farenhorst et al., 2009; Snetselaar et al., 2014). Gravid 288 289 female mosquitoes enter the trap searching for a place to lay their eggs. When landing on the floater the females contact gauze contaminated with PPF and B. bassiana spores. 290 291 Beauveria bassiana spores can take 7-14 days to kill exposed mosquitoes providing the

292 opportunity to transfer PPF from the In2Care mosquito trap to other surrounding larval 293 habitats before dying [Snetselaar et al., 2014]. We observed an increase in mosquito density, measured by OI and total larvae, following the 294 intervention. It is reasonable to assume that the observed overall increase could be due to 295 296 heavy rainfall. In a study carried out in Malaysia, the amount of rainfall was positively 297 associated with OI after a one-month lag time, i.e. the time between hatching of eggs and 298 first oviposition [Wee et al., 2013]. 299 Relative to the control site, and even though hampered by sudden major rains, both 300 interventions sites TORS and ADD showed a trend toward reduction in the Aedes 301 populations—, although the magnitude of these effects could not be expected to substantially 302 <u>reduce transmission</u>. These preliminary results show that outdoor vector control strategies 303 could be used for Aedes control in densely populated urban districts where coverage of indoor preventive measures is very low. 304 305 As reported in other investigations (Lee et al., 2015; Hamid et al., 2019) and in agreement with our results, TORS or ADDs effectively reduced the mosquito population. It can 306 307 therefore be expected that co-application of these techniques together with public 308 cooperation would further enhance the vector control efficacy. The lack of an observed 309 additive effect of the combined TORS+ADD on the mosquito population may be related to 310 socio-economic, waste management measures and architectural differences of the 311 TORS+ADD site compared to the other intervention sites. the reduced TORS coverage due to frequent-Frequent presence of objects such as pet cages, fish aquarium, furniture and edible 312 313 plants a in the semi-indoor areas in this site led to TORS coverage of 50% as compared to 314 100% in the TORS site. An average coverage of 70% of walls is requested for an effective 315 action of TORS. More discarded, often plastic, waste was also observed in the TORS+ADD

site that could slow down the autodissemination effect of the ADDs. -As plastic waste forms breeding sites, fewer females choose the ADD as primary breeding site. -In addition, for those females that did choose the ADD first, the more breeding sites are available on leaving the ADD, the smaller is the initial effect. Some larger breeding sites need more than one mosquito visit to reach the appropriate threshold for killing over 80% of the pupae. -Finally, 26% of ADDs were subject to vandalism in this site as compared to only 3% in the site with ADDs alone. The lower education level of the population and the lack of COMBI activities in TORS+ADT site could have contributed to higher vandalism, and presence of bird cages and aquaria at the time of TORS spraying, thus leading to the lack of effect. Moreover, the architecture of the buildings in TORS+ADD site make the semi-indoor walls more subject to rainfall and hence, plausibly, quicker wash-off of K-Othrine Polyzone during the heavy rainfall that occurred after the introduction of the intervention. Extensive involvement of the community is a key parameter of the IVM approach and has been shown to enhance the effectiveness of vector control programs [Andersson et al., 2015]. Community engagement was conducted by meeting with local officials, head of COMBI committees and local COMBI volunteers prior to the start of the study to explain its purpose and secure their cooperation and good will. COMBI teams were available in all study sites but were actively involved in the study only in TORS and ADD sites. The lack of COMBI activities in the TORS+ADD site could have contributed to higher vandalism, and presence of bird cages and aquaria at the time of TORS spraying, thus leading to the lack of effect. The observed greater effect of the intervention on the mosquito population overtime in the ADD site fit well with the slow killing effect of this device. ADD is designed to attract mosquitoes and then contaminate the adults which then carry pyriproxyfen to other sites before dying from the exposure to the Beauveria within approximately 10 days. The PPF

316

317

318

319

320

321

322

323

324

325

326

327

328

329

330

331

332

333

334

335

336

337

338

targets the next generations; it prevents the pupae from transforming to the adult stage and tarsal contact with pyriproxyfen has been shown to suppress egg production and hatchability in adult females (Ohba et al., 2013). Thus, we do not expect to see much effect of PPF within the first 2 weeks. Over time accumulation of PPF occurs in surrounding breeding sites increasing the effectiveness of the ADDs.-Depending on the size of the breeding site, a single contaminated mosquito might not be enough to kill the larvae in this breeding sites. Multiple visits might be necessary to reach this threshold, which again will delay the effect. A trend towards a lower proportion of positive ovitraps in the TORS+ADD area was observed although it is was not statistically significant. We do not have a specific explanation for the observed greater effect of TORS during weeks 6-10. An efficacy lag of one month on 24h mortality rates of Anopheles gambiae on wood panels treated with K-Othrine Polyzone was also reported by Dunford and collaborators (Dunford et al., 2018). The attempt to evaluate three ADD deployment strategies, including potentially suboptimal one, may have led to the effect of ADD being underestimated. However, the main objective of this study was to obtain information on the optimization of the intervention procedures for the cRCT, rather than obtaining a precise estimate of the intervention effect. Despite the reduced power resulting from multiple ADD deployment strategies across limited numbers of buildings, the results did give some insight as to optimal deployment. We found that strategy C (ADDs on the first 2 floors and on the top floor) seems to be a valid alternative to reduce the number of ADD needed while keeping the quality of the expected results. Strategy A with ADDs in every floor did not perform better than strategy C. Factors such as different overall population levels between buildings within a site or different distributions over the floors have been reported in the past (Lau et al., 2013) and could explain the observed results. The better result of strategy C compared to strategy B, even though more

340

341

342

343

344

345

346

347

348

349

350

351

352

353

354

355

356

357

358

359

360

361

362

ADDs were deployed under strategy B, could be due to better/smarter distribution as strategy B did not include the second and the top floor. These floors have been reported as sometimes having a higher infestation than other floors (Wan-Norafikah et al., 2010; Zainon et al., 2016). If we were to draw a conclusion from these results, it would be that, in buildings up to 9 floors, reducing the ADD coverage from every floor to the first two and top floors seems to be possible without necessarily lowering the impact. The data extracted from the National dengue surveillance system (eDengue) reported 11 dengue cases in the control area as compared to one, three and zero dengue cases in the TORS, ADD and TORS+ADD sites respectively during the study period. However, the study was not designed powered sufficiently to test the impact of the interventions on dengue incidence. **Conclusions** and lessons learned The combination of multiple insecticides with different modes of action in one package is innovative, although Although we could not demonstrate the additive effect of TORS+ADD. 7 the combination of both methods in one package is an innovative vector control intervention. Higher education level in TORS and ADT sites suggests better health literacy and could explain tangible results in these sites. Health education of the public will be the first step in community engagement for the planned cRCT epidemiological trial. Active public engagement will start before the intervention and will be maintained throughout the study period. Banners, posters, and announcement brochures will be distributed to explain the objectives of the study. Random allocation of eligible sites for the planned cRCT will be stratified on socio-economic status. The use of indoor ovitraps was not initially planned due

364

365

366

367

368

369

370

371

372

373

374

375

376

377

378

379

380

381

382

383

384

385

386

387

to reluctance of the study population. However, regular contact between the study

population and the field workers during the collection of baseline data created public trust and some flat owners accepted the ovitraps to be deployed in their homes (results not shown). For the cRCT, it is planned to place indoor ovitraps in volunteers' flats. Moreover, using a combination of several active ingredients (chemical and biological with different modes of action) in the same program is expected to have significant benefits for insecticide resistance management. Many national programs are using combinations of methods but evidence on best practices and the most cost-effective integrated approaches is needed. Offering a better understanding of a proactive IVM approach on Aedes-related diseases by conducting the planned large scale randomized controlled trial is key to further reduce their incidence and improve global health. <u>Successful implementation of such large-scale studies</u> requires the existence of appropriate infrastructure (expertise in vector control management, strong social mobilization capacities, existence of surveillance systems) and high dengue endemicity. Furthermore, the Ministry of Health has an epidemiological and entomological surveillance system specifically for the Aedes-borne diseases: dengue, Zika and chikungunya. This system also records post-outbreak vector control activities and dengue virus serotypes. These are the main reasons for carrying out the planned trial in Malaysia. We believe that the planned cRCT will allow us to further expand upon and validate the entomological evidence generated here, to evaluate the impact of the proposed IVM approach on dengue incidence and to help shift the conception of policies to handle Aedes-borne diseases from treatment to prevention, thus saving public funding.

388

389

390

391

392

393

394

395

396

397

398

399

400

401

402

403

404

405

406

407

Acknowledgments 409 410 The authors express their gratitude to the Director General of Health and Director, Institute for Medical Research, Kuala Lumpur for support. We are also thankful to the Malaysian 411 Ministry of Health for providing the laboratory place and equipment. 412 413 Thanks are also due to David Malone (Integrated Vector Control Consortium) and all staff of Johor Bahru health office and Institute for Medical Research (IMR, Kuala-Lumpur) for help 414 415 rendered in the field. **Declaration of interest** 416 417 FB and FS are employees of Bayer. RS is employee of In2Care. Other authors declare no conflict of interest. 418 NA receives salary support from the MRC UK and DFID - MRC Grant Reference 419 420 MR/K012126/1: This award is jointly funded by the UK Medical Research Council (MRC) and the UK Department for International Development (DFID) under the MRC/DFID Concordat 421 422 agreement and is also part of the EDCTP2 programme supported by the European Union. **Funding** 423 424 The study was funded by budget allocation from Bayer who supplied also the product for

residual spraying. Autodissemination devices were provided by In2Care.

References

- 427 Achee, NL, Gould, F, Perkins, TA, Reiner, RC Jr, Morrison, AC, Ritchie, SA, Gubler, DJ, Teyssou,
- 428 R, Scott, TW. (2015). A critical assessment of vector control for dengue prevention. PLoS
- 429 Negl Trop Dis. 9(5): e0003655. doi: 10.1371/journal.pntd.0003655.
- 430 Andersson, N, Nava-Aguilera, E, Arosteguí, J, Morales-Perez, A, Suazo-Laguna, H, Legorreta-
- 431 Soberanis, J, Hernandez-Alvarez, C, Fernandez-Salas, I, Paredes-Solís, S, Balmaseda, A,
- 432 Cortés-Guzmán, AJ, Serrano de Los Santos, R, Coloma, J, Ledogar, RJ, Harris, E. (2015).
- 433 Evidence based community mobilization for dengue prevention in Nicaragua and Mexico
- 434 (Camino Verde, the Green Way): cluster randomized controlled trial. BMJ. 351:h3267. doi:
- 435 10.1136/bmj.h3267.
- Bhatt, S, Gething, PW, Brady, OJ, Messina, JP, Farlow, AW, Moyes, CL, Drake, JM,
- Brownstein, JS, Hoen, AG, Sankoh, O, Myers, MF, George, DB, Jaenisch, T, Wint, GR,
- 438 Simmons, CP, Scott, TW, Farrar, JJ, Hay, SI (2013). The global distribution and burden of
- 439 dengue. Nature. 496(7446):504-7. doi: 10.1038/nature12060.
- Bowman LR, Runge-Ranzinger S, McCall PJ (2014). Assessing the relationship between vector
- indices and dengue transmission: a systematic review of the evidence. PLoSNegl Trop Dis.
- 442 8(5): e2848. doi: 10.1371/journal.pntd.0002848.
- Buckner, EA, Williams, KF, Marsicano, AL, Latham, MD, Lesser, CR (2017). Evaluating the
- 444 Vector Control Potential of the In2Care® Mosquito Trap Against Aedes aegypti and Aedes
- albopictus Under Semifield Conditions in Manatee County, Florida. J Am Mosq Control Assoc.
- 446 33(3):193-199. doi: 10.2987/17-6642R.1.
- Carrasco, LR, Lee, LK, Lee, VJ, Ooi, EE, Shepard, DS, Thein, TL, Gan, V, Cook, AR, Lye, D, Ng,
- LC, Leo, YS (2011). Economic impact of dengue illness and the cost-effectiveness of future

- vaccination programs in Singapore. PLoS Negl Trop Dis. 5(12): e1426. doi:
- 450 10.1371/journal.pntd.0001426.
- 451 Cheung, YB (2007). A modified least squares regression approach to the estimation of risk
- 452 difference. American Journal of Epidemiology. 166(11):1337-44.
- 453 <u>Department of Statistics Malaysia. Report of Household Income and Basic Amenities survey</u>
- 454 <u>2016. Available at:</u>
- 455 https://www.dosm.gov.my/v1/index.php?r=column/pdfPrev&id=RUZ5REwveU1ra1hGL21JW
- 456 VIPRmU2Zz09.
- Dunford, JC, Estep, AS, Waits, CM, Richardson, AG, Hoel, DF, Horn, K, Walker, TW, Blersch,
- 458 JS, Kerce, JD, Wirtz, RA (2018). Evaluation of the long-term efficacy of K-Othrine(®) PolyZone
- on three surfaces against laboratory reared Anophelesgambiae in semi-field conditions.
- 460 Malar J. 17(1):94. doi:10.1186/s12936-018-2239-z.
- 461 Farenhorst, M, Mouatcho, JC, Kikankie, CK, Brooke, BD, Hunt, RH, Thomas, MB, Koekemoer,
- LL, Knols, BG, Coetzee, M (2009). Fungal infection counters insecticide resistance in African
- malaria mosquitoes. Proc Nat Acad Sci USA. 106(41):17443-17447.
- 464 Gyawali, N, Bradbury, RS, Taylor-Robinson, AW (2016). The epidemiology of dengue
- infection: Harnessing past experience and current knowledge to support implementation of
- future control strategies. J Vector Borne Dis. 53(4):293-304.
- Hamid, NA, Noor, SNM, Saadatian-Elahi, M, Isa, NR, Rodzay, RM, Ruslan, BM, Omar, T,
- 468 Norsham, MIM, Amanzuri, NH, Khalil, NA, Zambari, IF, Kassim, MAM, Zaman, MKK, Effendi,
- 469 AMB, Hafisool, AA, Peng, LT, Poong, B, Ibrahim, M, Roslan, NA, and Lim, LH (2019). Residual
- 470 Spray for the Control of Aedes Vectors in Dengue Outbreak Residential Areas. Advances in
- 471 Entomology. 7: 105-123. https://doi.org/10.4236/ae.2019.74009 (Accessed on 23 October
- 472 2019)

- Kourí, G, Guzmán, MG, Valdés, L, Carbonel, I, del Rosario, D, Vazquez, S, Delgado, I, Halstead,
- 474 SB (1988). Reemergence of dengue in Cuba: a 1997 epidemic in Santiago de Cuba. Emerg
- 475 Infect Dis. 4(1):89-92.
- Lau, KW, Chen, CD, Lee, HL, Izzul, AA, Asri-Isa, M, Zulfadli, M, Sofian-Azirun, M (2013).
- 477 Vertical distribution of Aedes mosquitoes in multiple storey buildings in Selangor and Kuala
- Lumpur, Malaysia. Trop Biomed. 30(1): 36–45.
- Lee HL (1992). Aedes ovitrap and larval survey in several suburban communities in Selangor
- 480 Malaysia. Mosquito Borne Diseases Bulletin. 9 (1).
- Lee, HL, Rohani, A, Khadri, MS, Nazni, WA, Rozilawati, H, Nurulhusna, AH, Nor Afizah, A,
- 482 Roziah, A, Rosilawati, R, The, CH (2015). Dengue Vector Control in Malaysia Challenges and
- 483 Recent Advances. The International Medical Journal Malaysia. 4(1): 11-16.
- 484 https://pdfs.semanticscholar.org/b5d2/01dc2d754dd6e1d66985028980cf302b0a82.pdf
- 485 (Accessed on 23 October 2019).
- Lim, KW, Sit, NW, Norzahira, R, Sing, KW, Wong, HM, Chew, HS, Firdaus, R, Cheryl, JA, Suria,
- 487 M, Mahathavan, M, Nazni, WA, Lee, HL, McKemy, A, Vasan SS (2010). Dengue vector
- surveillance in insular settlements of PulauKetam, Selangor, Malaysia. Trop Biomed.
- 489 27(2):185-92.
- 490 Ministry of Health Malaysia, (2009), Pelan Strategik Pencegahan dan Kawalan Denggi. Kuala
- 491 Lumpur http://www.moh.gov.my/images/gallery/Garispanduan/PELAN DENGGI.pdf
- 492 (Accessed on 21 January 2019).
- 493 Norzahira, R, Hidayatulfathi, O, Wong, HM, Cheryl, A, Firdaus, R, Chew, HS, Lim, KW, Sing,
- 494 KW, Mahathavan, M, Nazni, WA, Lee, HL, Vasan, SS, McKemey, A, Lacroix, R (2011). Ovitrap
- 495 surveillance of the dengue vectors, Aedes (Stegomyia) aegypti (L.) and Aedes (Stegomyia)
- albopictusSkuse in selected areas in Bentong, Pahang, Malaysia. TropBiomed. 28(1):48-54.

- 497 Ohba, SY, Ohashi, K, Pujiyati, E, Higa, Y, Kawada, H, Mito, N, Takagi, M (2013). The effect of
- 498 pyriproxyfen as a "population growth regulator" against Aedes albopictus under semi-field
- 499 conditions. PLoS One. 8(7): e67045. doi: 10.1371/journal.pone.0067045.
- Pan American Health Organization, PAHO. (1997). The feasibility of eradicating *Aedes*
- 501 aegypti in the Americas. Rev Panam Salud Publica; 1:381-8.
- 502 <u>Paredes-Esquivel C, Lenhart A, del Río R, Leza MM, Estrugo M, Chalco E, Casanova W, </u>
- 503 Miranda MÁ (2016). The impact of indoor residual spraying of deltamethrin on dengue
- 504 <u>vector populations in the Peruvian Amazon. Acta Trop; 154:139-44. doi:</u>
- 505 10.1016/j.actatropica.2015.10.020.
- 506 Schliessmann, DJ, Calheiros, LB (1974). A review of the status of yellow fever and Aedes
- aegypti eradication programs in the Americas. Mosq News; 34:1-9.
- 508 Shepard, DS, Undurraga, EA, Halasa, YA (2013). Economic and disease burden of dengue in
- 509 Southeast Asia. PLoS Negl Trop Dis; 7(2): e2055. doi:10.1371/journal.pntd.0002055.
- 510 Snetselaar, J, Andriessen, R, Suer, RA, Osinga, AJ, Knols, BG, Farenhorst, M (2014).
- 511 Development and evaluation of a novel contamination device that targets multiple life-
- stages of Aedes aegypti. Parasit VectTORS; 7:200. doi: 10.1186/1756-3305-7-200.
- Wan, Norafikah O, Chen, CD, Soh, HN, Lee, HL, Nazni, WA, Sofian-Azirun, M (2009).
- 514 Surveillance of Aedes mosquitoes in a university campus in Kuala Lumpur, Malaysia. Trop
- 515 Biomed.; 26(2):206-15.
- Wan-Norafikah, O, Nazni, WA, Noramiza, S, Shafa'ar-Ko'ohar, S, Azirol-Hisham, A,
- 517 Nor-Hafizah, R, Sumarni, MG, Mohd-Hasrul, H, Sofian-Azirun, M, Lee, HL (2010). Vertical
- 518 dispersal of Aedes (Stegomyia) spp. in high-rise apartments in Putrajaya, Malaysia. Trop
- 519 Biomed.; 27(3):662-7.
- Wee, LK, Weng, SN, Raduan, N, Wah, SK, Ming, WH, Shi, CH, Rambli, F, Ahok, CJ, Marlina,

521	S, Ahmad, NW, Mckemy, A, Vasan, SS, Lim, LH (2013). Relationship between rainfall and
522	Aedes larval population at two insular sites in Pulau Ketam, Selangor, Malaysia. Southeast
523	Asian J Trop Med Public Health.; 44(2):157-66.
524	Woon, YL, Hor, CP, Lee, KY, Mohd, Anuar, SFZ, Mudin, RN, Sheikh, Ahmad, MK, Komari, S,
525	Amin, F, Jamal, R, Chen, WS, Goh, PP, Yeap, L, Lim, ZR, Lim, TO (2018). Estimating dengue
526	incidence and hospitalization in Malaysia, 2001 to 2013. BMC Public Health.; 18(1):946. doi:
527	10.1186/s12889-018-5849-z
528	World Health Organization 2012. Handbook for integrated vector management. Geneva,
529	Switzerland. http://www.who.int/iris/handle/10665/44768 (Accessed on 21 January 2019).
530	World Health Organization 2017. Global vector control response 2017–2030. Geneva:
531	Licence: CC BY-NC-SA 3.0 IGO. https://www.who.int/vector-control/publications/global-
532	control-response/en/ (Accessed on 21 January 2019).
533	World Health Organisation 2018. Pre-qualification vector control, K-Othrine WG250
534	http://www.who.int/pq-vector-control/prequalified-lists/k othrine wg250/en/ (Accessed
535	on 21 January 2019).
536	Zainon, N, Mohd, RahimFA, Roslan, D, Abd-Samat, AH (2016). Prevention of <i>Ades</i> breeding
537	habits for Urban high-rise buildings in Malaysia. Journal of the Malaysian Institute of
538	Planners SPECIAL ISSUE V; 115-128.

Table 1: Outdoor and semi-indoor Ovitrap index (overall and per species) in study sites during pre-treatment and intervention period and estimate of the ovitrap index differences in comparison to the control site (results of the modified ordinary least squares regression model)

	Pre-tre	eatment	Intervention			
					Difference in OI	
Study area	N	OI (%)	N	OI (%)	relative to control*	p-value
					(95% CI)	
Overall						
Control	179	26.3	598	61.0	-	-
TORS	141	36.9	471	59.7	-6.5% (-14.4, +1.4)	0.10
ADD	142	19.0	484	52.9	-8.3% (-16.2, -0.3)	0.04
TORS+ADD	138	56.5	469	68.7	1.8% (-5.7, +9.4)	0.63
Ae. aegypti						
Control	179	18.4	598	47.2	-	-
TORS	141	12.1	471	31.0	-10.4% (-18.8, -2.0)	0.03
ADD	142	11.3	484	37.4	-8.9% (-16.9, -0.9)	0.01
TORS+ADD	138	26.8	469	47.3	4.9% (-4.2, +14.1)	0.29
Ae. albopic	tus					
Control	179	10.1	598	24.1	-	-
TORS	141	29.1	471	41.4	4.5% (-2.1, +11.1)	0.18
ADD	142	10.6	484	20.2	-4.2% (-10.5, +2.2)	0.19
TORS+ADD	138	41.3	469	34.9	-3.4% (-10.5, +3.6)	0.34

N: Total number of ovitraps recovered; OI: Ovitrap index; 95%CI: 95% confidence interval

545	*Adjusted for baseline and for ovitrap location
546	The number of oviposition sites was the same during the pre-treatment and intervention
547	periods, but the positivity of the ovitraps was measured every week for 10 weeks during the
548	intervention as compared to 3 weeks for the pre-treatment period

Table 2: Outdoor and semi-indoor mean larval index (overall and per species) in study sites during pre-treatment and intervention period and estimate of the mean larvae index relative differences in comparison to the control site (results of the negative binomial model)

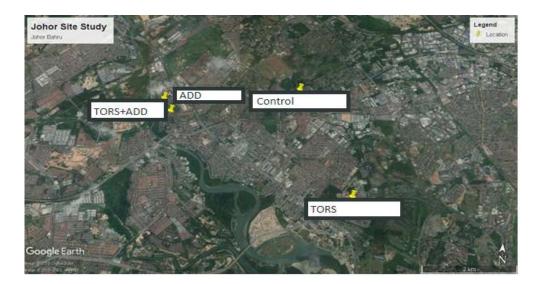
Larvae Index							
	Pre-tre	eatment	Interv	ention			
Study area	N	Mean (SD)	N	Mean (SD)	Relative difference* (95% CI)	p-value	
Overall							
Control	179	5.8 (16.1)	598	25.6 (36.4)	-	-	
TORS	141	6.4 (14.7)	471	23.7 (37.7)	-31.3% (-46.8, -11.4)	0.0002	
ADD	142	2.0 (7.0)	484	16.1 (27.8)	-35.4% (-48.7, -18.7)	0.004	
TORS+ADD	138	15.3 (25.4)	469	30.2 (44.6)	3.63% (-22.9, +39.3)	0.81	
Ae. aegypti							
Control	179	4.3 (14.4)	598	16.9 (30.8)	-	-	
TORS	141	1.1 (5.1)	471	9.8 (26.6)	-24.9% (-51.8, +16.8)	0.20	
ADD	142	0.9 (4.6)	484	10.4 (21.8)	-37.6% (-53.6, -15.9)	0.002	
TORS+ADD	138	3.7 (11.1)	469	20.7 (41.3)	35.6% (-8.2, +100.4)	0.13	
Ae. albopicti	us						
Control	179	1.5 (7.1)	598	8.6 (25.4)			
TORS	141	5.3 (13.9)	471	13.9 (26.9)	-26.39% (-48.9, +5.9)	0.09	
ADD	142	1.1 (5.1)	484	5.7 (19.9)	-20.8% (-51.8, +30.2)	0.36	
TORS+ADD	138	11.6 (22.6)	469	9.5 (21.9)	-12.5% (-44.4, +37.5)	0.56	

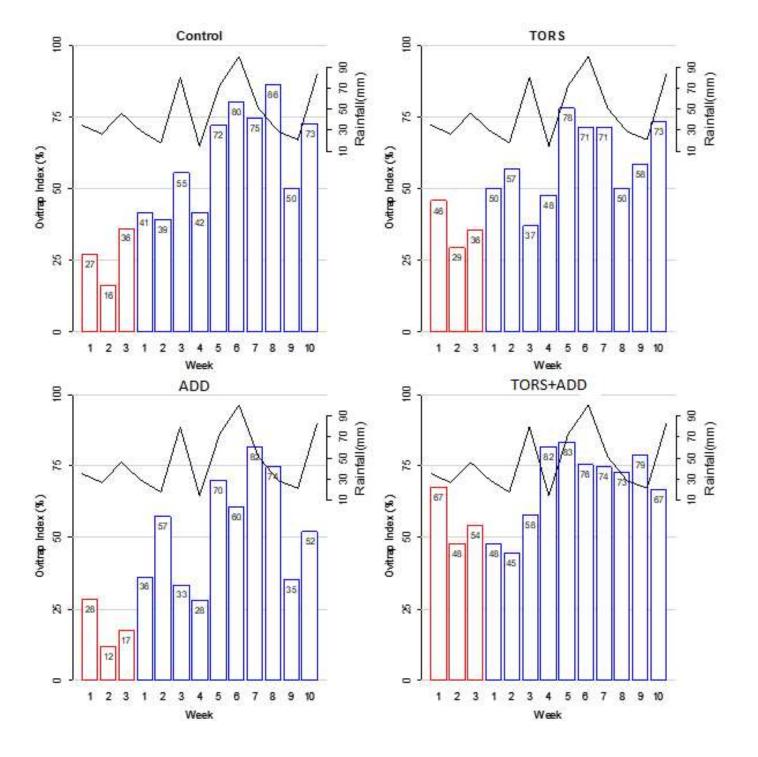
N: Total number of ovitraps recovered; SD: standard deviation; 95% CI: 95% confidence

553 interval

*Adjusted for baseline and for ovitrap location

Figure 1: Geographical localisation of the study sites





Supplementary files for online publication only

Supplementary material

Table S1: Ovitrap index and mean larvae per recovered ovitrap overall and by species according to location following intervention in the study areas

Study area	Ovitrap index (%)			Mean larvae Index (SD)		
	Overall	Ae. aegypti	Ae. albopictus	Overall	Ae. aegypti	Ae. albopictus
Control						
Semi-indoor	55.1	52.2	10.3	21.4(33.5)	19.7(32.6)	1.6(6.5)
Outdoor	78.7	32.0	65.3	38.3(48.2)	8.7(23.1)	29.6(43.3)
TORS						
Semi-indoor	39.4	34.4	9.5	8.9(17.9)	8.1(17.2)	0.7(3.1)
Outdoor	77.6	28.0	69.6	36.8(45.2)	11.2(32.8)	25.6(32.7)
ADT						
Semi-indoor	51.0	45.9	10.8	14.2(24.0)	12.8(23.6)	1.4(5.8)
Outdoor	57.9	15.0	45.1	21.2(35.6)	4.1(14.5)	17.2(34.5)
TORS+ADT						
Semi-indoor	65.5	60.2	15.0	30.2(45.2)	27.8(43.6)	2.4(9.6)
Outdoor	71.6	35.4	53.5	30.3(44.1)	14.2(37.9)	16.1(27.5)

Figure S1: Larvea index and rainfall (mm) per week during the baseline (red) and the intervention period (blue) in study sites

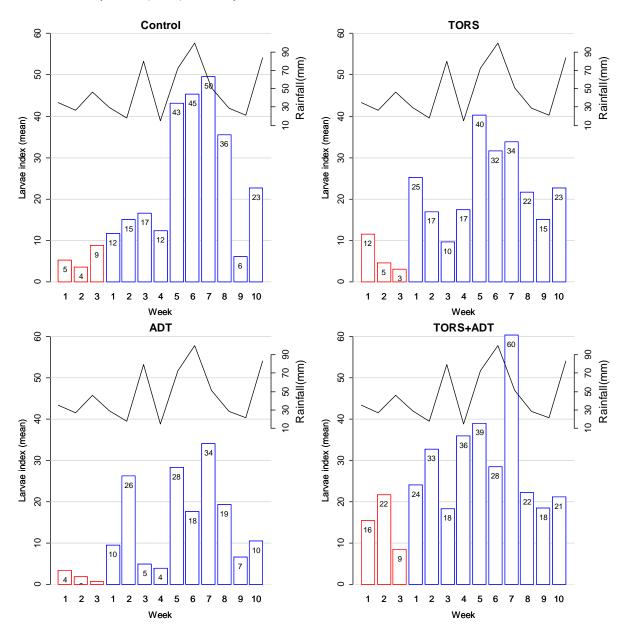


Table S2: Estimate of outdoor and semi-indoor (overall and by species) ovitrap index (OI) differences in comparison to the control site according to the intervention period

Study area	Period 1		Period 2	
	Difference in OI (%) relative to control* (95% CI)	p-value	Difference in OI (%) relative to control* (95% CI)	p-value
Overall	· · · ·		· · ·	
TORS	-0.66 (-10.5, 9.2)	0.89	-13.1 (-21.9, +4.2)	0.004
ADT	-4.7 (-13.9, +4.7)	0.32	-12.3 (-21.5, +3.2)	0.008
TORS+ADT	+7.9 (-1.4, +17.3)	0.09	-4.8 (-14.3, +4.7)	0.32
Ae. aegypti				
TORS	-8.9 (-18.2, +0.3)	0.06	-12.6 (-23.2, -1.9)	0.02
ADT	-5.9 (-15.1, +3.2)	0.20	-12.4 (-21.9, -2.7)	0.01
TORS+ADT	+10.1 (-0.3, +20.5)	0.06	-0.8 (-11.8, +10.3)	0.89
Ae.				
albopictus				
TORS	+10.8 (+2.8, +18.8)	0.008	-2.0 (-10.0, +5.9)	0.62
ADT	-0.2 (-7.3, +6.9)	0.95	-8.4 (-16.1, -0.6)	0.03
TORS+ADT	+3.6 (-4.5, +11.7)	0.38	-10.7 (-19, -1.7)	0.02

Period 1: The first 5 weeks of intervention; Period 2: the second five weeks of intervention

^{*} Adjusted for baseline larvae index and for ovitrap location

Table S3: Estimate of outdoor and semi-indoor (overall and by species) mean larvae index relative differences in comparison to the control site according to the intervention period

Study area	Period 1		Period 2	
	Relative difference (%)*	p-value	Relative difference (%)*	p-value
	(95% CI)		(95% CI)	
Overall				
TORS	-17.9 (-41.9, +15.8)	0.26	-42.2 (-56.0, -24.1)	< 0.0001
ADT	-22.1 (-43.7, +7.9)	0.13	-43.2 (-55.9, -26.6)	<0.0001
TORS+ADT	+33.6 (-9.1, +96.4)	0.14	-15.7 (-39.2, +16.9)	0.31
Ae. aegypti				
TORS	-32.6 (-63.4, +24.1)	0.21	-24.8 (-53.1, +20.6)	0.24
ADT	-19.9 (-47.4, +21.9)	0.30	-45.9 (-60.7 <i>,</i> -25.6)	0.0002
TORS+ADT	+78.6(+8.7 <i>,</i> +193.5)	0.02	+7.8 (-28.1, +61.5)	0.72
Ae.				
albopictus				
TORS	-12.0 (-50.7, +57.0)	0.66	-39.0 (-61.8, -2.8)	0.04
ADT	23.4 (-39.3, 150.9)	0.57	-48.5 (-69.9, -11.8)	0.02
TORS+ADT	-3.4 (-51.6, 92.9)	0.92	-19.8 (-57.6, +51.6)	0.49

Period 1: The first 5 weeks of intervention; Period 2: the second five weeks of intervention

^{*}Adjusted for baseline larvae index and for ovitrap location

Table S4: Estimated difference in ovitrap index (OI) according to the location strategy of autodissemination traps (ADT), taking strategy C as reference (results of the modified ordinary least squares regression model)*

Location strategy	Difference in OI relative to strategy C	95% CI (%)	p-value
TORS+ADT and ADT sites*			
Strategy A	+10.6%	+0.02, +21.8	0.05
Strategy B	+18.2%	+7.4, +29.0	0.001
ADT site**			
Strategy A	+16.1%	+1.95, +30.3	0.03
Strategy B	+16.5%	+0.38, +32.6	0.04
TORS+ADT site**			
Strategy A	+2.5%	-11.5, +16.6	0.72
Strategy B	+19.4%	+ 7.2, +31.6	0.002

OI: ovitrap index, CI: confidence interval

^{*}adjusted for baseline larvae index and site

^{**}adjusted for baseline larvae index

 Table S5: Characteristics individuals that completed the survey

Site	Control	TORS	ADT	TORS+ADT
Mean age	38.5	39.9	43.2	42.7
Male %	43.2	33.3	31.2	32.6
Ethnicity (%)				
Malay	96.7	76.0	3.3	94.9
Chinese	0.5	0.0	45.9	0.0
Indian	1.4	19.9	45.9	1.0
Others	0.7	3.5	4.9	4.1
missing	0.7	0.6	0	
Education level (%)				
Primary school	9.5	18.3	11.5	28.6
Secondary school	73.2	49.1	57.4	53.1
Vocational/technical	4.7	2.3	3.3	3.1
College/university	7.4	26.3	22.9	9.2
Others	2.4	0.6	1.6	4.1
Missing	2.8	3.5	3.3	2.0
Occupation (%)				
Unemployed	50.8	46.2	47.5	62.2
Government sector	2.4	7.0	0	1.0
Private sector	40.1	42.1	45.9	32.6
Retired	3.6	3.5	6.6	3.1
Missing	3.1	1.2	0.0	1.0
Monthly household income				
B40: below US\$720	76.0	68.9	50.8	83.7
M40: US\$720-1440	9.7	23.9	42.7	9.2
T20: >US\$1440	0.5	1.2	3.3	2.0
Missing	13.8	5.8	3.3	5.1
Status of housing (%)				
Own	10.4	47.9	68.8	70.4
Rent	85.9	50.9	31.2	29.6
Missing	3.6	1.2	0.0	0.0
Total family number (%)				
2 and below	7.4	11.7	22.9	15.3
3-4	38.0	41.5	39.3	34.7
5 and above	50.4	46.2	37.7	50.0
Missing	4.3	0.6	0.0	0.0

Point-by-point answer to reviewers

Manuscript number: BER-D-19-00236

Reviewer #1

1. The evaluation of vector control tools is complicated by the heavy rains which drove up the population density during the intervention period, as well described by the authors, but even in comparison to the control buildings only a very small effect size was seen by either tools, and no control was demonstrated by the two combined. It would be useful to put the $^{\sim}8\%$ reduction in context in the Discussion in terms of the effect it might have on transmission, in a larger treatment area

Authors: The discussion was edited to take into consideration the reviewer's suggestion. In particular, we discuss the small size of the observed effect. Please see the revised version lines 301-302.

2. The conclusion of the article seems to be 'we haven't shown any advantage of this IVM approach, but an innovative vector control tool would be beneficial'. This is back to front - the authors see the benefit of a new IVM tool, and so run this pilot trial to optimise the methods before a RCT, but were not able to show efficacy. To strengthen the conclusion, they could then give a hypothesis of why the IVM may not have been effective in this case, and how they would optimise the pilot trial, should they decide to go ahead with one given this weak result. It is very unfortunate that the conditions in the TORS+ADD buildings were so different to those in the other treatment buildings, which seem to contribute to the poor performance of the combined tools. It makes it very difficult to evaluate the IVM approach - these limitations are discussed, but it would be good to see the authors describe how the method would be optimised for the RCT to be confident that a fair comparison can be made, for example better matching the control and treatment sites for relevant characteristics

Authors: We extensively modified the conclusion section, including the addition of lessons learned, and steps to optimise the methods to optimize the cluster-randomised trial (cRCT).

3. It is a shame that ADD distribution strategy C didn't include placing ADDs on the second and top floor, as well as other floors, to allow better comparison between the approaches.

Authors: We believe the reviewer refers to Strategy B as Strategy C did have traps on the first 2 floors and the top floor. The logic behind the three strategies was to compare complete floor coverage (strategy A), with coverage every other floor (Strategy B) or strategic coverage Strategy C (only the first 2 floors and the top floor as these floors were reported in literature to account for the highest number of breeding sites. However, we do agree that the number of sites limited out capacity to compare these strategies, i.e. it may have been better not to have used multiple strategies, and we now acknowledge this in the discussion. Please see also our response to point 9.

4. The Introduction is concise and relevant, though I would suggest perhaps moving the description of TORS and ADD here from the Methods.

Authors: We moved the description of TORS and DD from the method to the introduction as per reviewer's suggestion. Please see the revised version lines 112-133.

5. How far apart were the buildings included for each treatment? A map might be helpful here, to give an idea about the expected migration between sites during the study, and citations to previous

studies which show the importance of vertical v horizontal movement of mosquitoes in this sort of setting.

Authors: The distance is reported in the revised version lines 145-146 and a map is added as per reviewer's suggestion (please refer to Figure 1 of the revised manuscript).

6. I would like more description about the placement of ADDs, particularly whether they were in similar sites to the ovitraps and thus potentially competing as oviposition sites and biasing the results. Some comment on the impact of not placing any ADDs or ovitraps indoors would also be informative.

Authors: As per the company recommendations, ADDs were placed in shaded areas where mosquitos like to breed. The number in each site was based on the length of the corridor. When both ovitrap and ADDS were deployed in the same floor, the distance between them were about 3 to 5 metres. ADDs were not in similar sites to the ovitrap.

We did not place ADDS indoor because they are approved for outdoor use only. The use of indoor ovitraps was not initially planned due to reluctance of the study population. However, regular contact between the study population and the field workers during the collection of baseline data created public trust and some flat owners accepted the ovitraps to be deployed in their homes. We did not present the results because the baseline data are missing. For the cRCT, it is planned to place indoor ovitraps in volunteers' flats. We added this point in the revised version of the conclusions and lessons learned.

7. Please expand on the sentence 'The analysis was adjusted on the LI at pre-treatment and the ovitraps location' as it is not clear to me what was done.

Authors: We clarified what was done in the text. Please see the revised version lines 199-204.

8. As well as giving the SAS procedures used please also describe the statistical tests which they perform.

Authors: The two outcomes were not directly compared between the different sites or the different strategies using statistical tests. The effect of the interventions was estimated and tested using two regression models (the modified ordinary least squares regression model and the negative binomial regression model). That was described in the section "Statistical analysis" of the methods.

9. The statistical power of the experiment is reduced by the fact that the ADD and TORS+ADD treatment sites were divided into 3 distribution strategies. Only one building is thus included in each of these treatments. These data sets cannot really be combined and used to fairly evaluate the efficacy of these treatments relative to the TORS only and control sites, because they are different treatments.

Authors: We now acknowledge this limitation in the discussion. Please see the revised version lines 352-357. However, we disagree that buildings cannot be combined within each site. The ADD and TORS+ADD arms had the same strategies which maintains their comparability. In general, planned variation of an intervention within a unit, as in a split plot design, does not rule out comparisons between the units. We agree that the combination of three strategies for the deployment of ADDs, including potentially suboptimal strategies, may have led to underestimate the effect of the ADD intervention in comparison to TORS alone or control. However, the objective of this study was mainly to obtain information allowing in particular to optimize the intervention

procedures that will be used in the randomized trial, and not to obtain a precise estimate of the intervention effect. Please also see our response to point 3.

10. It would be nice to comment on the proportion of Aedes collected by outdoor v semi-indoor ovitraps.

Authors: We provide now data on the *Aedes* population according to the semi-indoor vs outdoor location. Please see the revised version lines 223-225 and supplementary material Table 1.

11. I am not sure that we would expect ADDs to be much slower acting than TORS, since exposed females are prevented by PPF exposure from laying further eggs. Isn't the increase in efficacy over time simply a cumulative effect of female killing and sterilisation over time.

Authors: The expectation of slower action is based on the target differences between treatments and the accumulation of larvicide over time. TORS is meant to kill adults immediately upon contact. Adults entering the ADDs leave the traps alive to spread the larvicide to other breeding sites before succumbing to the fungus infection. But this takes 7-10 days. The pyriproxyfen targets the next generation of adults. Thus, we do not expect to see much effect of PPF within the first 2 weeks. Depending on the size of the breeding site, a single contaminated mosquito might not be enough to kill the larvae in this breeding sites. Multiple visits might be necessary to reach this threshold. This will create a delay in the effect as well. Results from field experiments in the Florida Keys indicated that after 6 weeks, the ADDs achieved a larvicidal effect of about 87% in surrounding breeding sites. After 12 weeks the percentage had increase to 94%.

Though sterilization of females is reported in other studies, In2Care has never specifically looked at this for female Aedes contaminated in their traps as the fungus component also should kill the females over time. It could certainly be that the contact and pickup in the ADD is sufficient for a sterilization effect which could add to the cumulative effect if the fungus has not killed the female before completing the next oviposition cycle.

12. A bias could have been introduced into the results by the increase in numbers from the baseline data collection to the intervention period, though I would expect it to reduce the OI due to there being more oviposition sites for the same number of adult females, whereas the opposite was seen in this case.

Authors: The number of ovitraps was greater during the intervention period than during the pretreatment period (see Table 1). This difference is due to the fact that the length of the intervention period was 10 weeks vs 3 weeks for the pre-treatment period. The number of oviposition sites was the same during the two periods but the positivity of the ovitraps was measured every week. That explains the increase of the number of ovitraps during the intervention period. We added this information in footnote of the Table 1. Please see the revised version lines 546-548.

13. Please explain how plastic waste slows the autodissemination effect of the ADDs - I guess that the more oviposition sites there are the more thinly the treatment is spread and the more female adults need to be exposed to treat all sites?

Authors: The reviewer is correct in its assessment. Plastic waste is the number one breeding site creator in most of these areas. The more waste there is the fewer the actual number of females choosing for the ADD as primary breeding site. In addition, for those females that did choose the trap as the first stop, the more breeding sites she can choose from after leaving the ADD the smaller the effect is in the beginning. Some larger breeding sites need more than one visit to reach

the appropriate threshold for killing over 80% of the pupae. We provided some clarification in the revised version lines 315-320.

14. The community engagement efforts should be included in the Methods section, if they are so critical to the success of the interventions. Give that it is so important, why were no COMBI activities performed in the TORS+ADD site?

Authors: We added methods and results of the community engagement. Please see the revised version lines?? And supplementary material Table 5. Our hypotheses on the reasons of absence of effect in TORS+ADT site are provided in discussion (lines 322-325).

15. I don't think that the results of this study are strong enough to draw any conclusion about the best distribution strategy of ADDs, though it does seem like this is worth investigating further to maximise the efficacy of this tool.

Authors: We partly agree with the reviewer. Even though the results did not show a clear division between the 3 strategies, the fact that there is an effect and that this effect seems to be present at the strategically placed ADDs, indicates that this strategy has an effect. Combined with a much better economic outlook, this strategy does present the most interesting strategy to continue with. We fully agree that a second experiment to prove the efficacy of this strategy is a sensible next step.

16. The purpose of this study was apparently to inform the methods to be used for the proposed RCT. The Discussion lists several limitations of the study which mean that no substantial effect of either control tool and especially not the combined approach was observed. It would be good to include the lessons learned in the Conclusion.

Authors: Lessons learned were included in the conclusion as per reviewer's request. Please see the conclusion section of the revised version.

Reviewer #2

1. My impression is that the authors were overly ambitious in their goals. It may have been easier to focus on comparing just one or two treatments, and/or to rotate these two treatments between sites over time. This may not have been practical to do. Furthermore, I found it hard to understand why they wanted to test different ADD strategies as part of this experiment.

Authors: We agree with the reviewer that we were overly in our goals. Please see also our response to point 1 raised by reviewer 1. The early purpose of this pilot was to gain a better feel for the products on an operational level and to determine the best number of ADDs per block as this has a significant impact on the overall costs of the intervention both in material as in servicing costs.

2. It may have been good to consider alternative outcome measures, such as mosquito age-grading. Perhaps the interventions changed the age profile of the populations, which would have a significant impact on disease transmission if they were able to demonstrate that.

Authors: We agree that mosquito-age-grading could be a good alternative to assess the impact of the intervention on disease transmission. However, assessing the impact of the intervention on disease transmission on a small number of clusters and for a short period of time was not the objective of this study. The suggested outcome measure is planned for the upcoming cRCT.

3. To re-cast the work in a different light may not be possible, so trying to see these results published would be a good outcome. It is recommended that the authors confront the limitations of the experimental design more fully and focus more strongly on the TORS and ADD only sites results where there WERE significant reductions in mosquitoes.

Authors: We carefully revised the discussion section to answer the reviewer's request, in particular by describing the limitations more fully.