

Nonatomic Non-Cooperative Neighbourhood Balancing Games

David Auger, Johanne Cohen, Antoine Lobstein

▶ To cite this version:

David Auger, Johanne Cohen, Antoine Lobstein. Nonatomic Non-Cooperative Neighbourhood Balancing Games. 2023. hal-04380503

HAL Id: hal-04380503

https://hal.science/hal-04380503

Preprint submitted on 7 Jun 2024

HAL is a multi-disciplinary open access archive for the deposit and dissemination of scientific research documents, whether they are published or not. The documents may come from teaching and research institutions in France or abroad, or from public or private research centers. L'archive ouverte pluridisciplinaire **HAL**, est destinée au dépôt et à la diffusion de documents scientifiques de niveau recherche, publiés ou non, émanant des établissements d'enseignement et de recherche français ou étrangers, des laboratoires publics ou privés.

Nonatomic Non-Cooperative Neighbourhood Balancing Games

David Auger*

Université Paris-Saclay, UVSQ, DAVID 78035, Versailles, France david.auger@uvsa.fr

Johanne Cohen[†]

Université Paris-Saclay, CNRS, LISN, 91405, Orsay, France. Johanne.Cohen@universite-paris-saclay.fr

Antoine Lobstein

Université Paris-Saclay, CNRS, LISN, 91405, Orsay, France. Antoine Lobstein@lri.fr

Abstract. We introduce a game where players selfishly choose a resource and endure a cost depending on the number of players choosing nearby resources. We model the influences among resources by a weighted graph, directed or not. These games are generalizations of well-known games like Wardrop and congestion games. We study the conditions of equilibria existence and their efficiency if they exist. We conclude with studies of games whose influences among resources can be modelled by simple graphs.

Keywords: Neighbourhood Balancing Games, Nash equilibrium, graph theory.

Address for correspondence: david.auger@uvsq.fr, Johanne.Cohen@universite-paris-saclay.fr

^{*&}quot;This work was supported by a public grant as part of the Investissement d'avenir project, reference ANR-11-LABX-0056-LMH, LabEx LMH."

[†]idem

1. Introduction

Summer is at its peak, and you spend the day at the beach with your whole family. Unfortunately, you were not the only one with this idea, and the beach is crowded with optimization specialists. Where will you put your towels? You should find a place as lovely as possible, sheltered from the wind and close to the sea, and as isolated as possible from other people to enjoy a little privacy. Optimizing even more, it could be a good thing to leave no good spots too close to you because a new family coming to the beach could have the incentive to move there and ruin your spot.

Sit on a bus, a train, or an auditorium: Where should you sit to enjoy privacy and comfort so that others arriving later will have no incentive to sit too close? Another (more technical and less antisocial) analogy is to imagine a load-balancing context with local influences. Assume that there are n processors with m computation tasks to solve but that solving a task on a processor impacts other processors around (say, for instance, that nearby processors share a resource of energy). How should the tasks be distributed to processors? Can this distribution be efficiently computed?

1.1. Our model

Many problems in wireless communication networks have been modelled using game-theoretic approaches and have received considerable attention (see [22] for an overview). To handle access to the communication medium, one must consider interference problems. For example, in the base station selection [2], a user's cost (throughput) depends simultaneously on the number of users associated with the base station and its neighbourhood.

To model these situations, we introduce the notion of $Neighbourhood\ Balancing\ Game\ (NBG)$. In such a game, players must choose a single resource in a set of n possibilities. They endure a cost depending on how many players chose the same resource, but also nearby resources (as opposed, for instance, to congestion games where the cost of players depends only on the number of players who chose the same resource). Thus stated, the model of NBG is quite general, so we shall consider particular cases and use graph-theoretic terminology to model this notion of proximity between resources and infer results from the graph topology.

We shall be very interested in *equilibria*, configurations of players' choices such that no player can improve its situation by changing location if other players do not move. We shall examine these equilibria's existence, structure, and computational tractability.

While we can develop a similar theory with atomic players, here we focus on the *nonatomic case* and consider a continuum of players, or *mass distribution*, to avoid side effects based on divisibility issues. As will be seen, this case is rich enough to provide many interesting examples.

Our model of nonatomic Neighbourhood Balancing Games lies somewhere between the model of nonatomic selfish routing (or "Wardrop model", see [34]), selfish load balancing and congestion games.

As will be seen, our framework is more straightforward than the previous ones in many cases, but many examples already manifest a great depth of complexity.

1.2. State of the Art

The general framework of neighbourhood balancing games extends the congestion games defined by Rosenthal [25]. Congestion games are non-cooperative games in which the players compete to share a set of resources, and the cost of each player depends on the number of players choosing the same resource. There are two types of games: atomic (a finite number of players) and nonatomic (a continuous number of players).

For nonatomic congestion games, a well-known game theoretic traffic model is due to Wardrop [34]. Wardrop equilibria have been introduced to model network behaviours in which travellers (for transportation context) or packets (telecommunication context) choose routes they perceive as the shortest (see survey [14] for more details). This model was conceived to represent road traffic with the idea of an infinite number of agents responsible for an infinitesimal amount of traffic each. Beckmann *et al.* [5] proved that Wardrop equilibrium is a solution of a convex optimization program and is unique.

In algorithmic game theory, a question arises about the impact of the degradation of the social cost of agents, taking into account their interests. This measure is called the *price of anarchy* [21] (ratio between the worst equilibria and the optimal solution).

This question has been intensively studied for congestion games.

For nonatomic congestion games with affine costs, the price of anarchy is upper-bounded by 4/3, and this bound is sharp [28]. Indeed, the simple game introduced by Pigou is defined as a network with two parallel routes composed of a single edge connecting a source to a destination. Its price of anarchy is 4/3. Moreover, using the same topology and considering that the network's cost functions are polynomials of degree at most p, Roughgarden [26] proved that the price of anarchy for such networks is large (the order of magnitude is $\Theta(p/\log p)$). Recently, some extensions of the price of anarchy have been thought about in this type of network, considering the traffic variation [13, 12, 35].

For atomic congestion games, the games that seem most similar to those studied in this work are load balancing games, or *selfish load balancing*. The underlying model, known as the *KP-model*, was introduced by Koutsoupias and Papadimitriou in [21], where they define measures for the quality of equilibria. These problems have been studied widely (see chapter 20 of [24] for a survey). Indeed, besides their conceptual simplicity (some machines are shared between selfish users who decide which machines they will assign their tasks to), these problems are crucial in distributed environments. Koutsoupias and Papadimitriou proved the existence of Nash equilibria and computed the price of anarchy when machines are identical. Czumaj and Vöcking [15] gave the tight bound $\Theta(\log m/\log\log m)$ for the price of anarchy on m uniformly related machines. In such environments, Christodoulou *et al.* [10] introduced the coordination mechanisms (a set of scheduling policies, one for each machine) to obtain socially desirable solutions despite the selfishness of the agents. Several works analyzed the existence of pure Nash equilibria (see [17, 20, 32] for example) and their prices of anarchy [1, 3, 18, 27, 30] for these models (for uniform machines or unrelated machines, for weighted or not players).

Moreover, the *price of stability* [29] (ratio between the best equilibria and the optimal solution) is another measure when the game admits several equilibria. Since nonatomic congestion games have a unique equilibrium, their prices of anarchy and stability are identical. This reason is why it has been studied only for atomic congestion games; the price of stability is known for congestion games with linear cost functions [7, 9] and is upper-bounded [8] for congestion games with polynomial cost functions.

One of the closest games related to our model is the facility location game introduced by Vetta [33]. Competitive facility location games deal with the placement of sites by competing market players. The *facility location game* plays on weighted bipartite graphs in which each player chooses to open a single facility within the set of facilities the suppliers will serve, according to the distribution of users on some vertices. Given a strategy profile, a supplier s serves the facilities closest to s and receives a payment from these facilities. Vetta [33] proved that the facility location game always admitted a Nash equilibrium and gave an upper bound on the price of anarchy. This has been extended in literature in several papers.

The discrete Voronoi game corresponding to a simple model for the competitive facility location is very similar to neighbourhood balancing games. The discrete Voronoi game plays on a given graph with two players. Every player has to choose a set of vertices, and every vertex is assigned to the closest player. Dürr and Thang [16], and Teramoto et al. [31] independently proved that deciding the existence of a Nash equilibrium for a given graph is NP-hard. Several works have been devoted to extending similar results on various types of graphs (cycles [16], trees [4]).

1.3. Outline of the Paper

Section 2 is devoted to defining the games that we shall call NBG and the variants we shall study. Section 3 will describe the notion of equilibrium and δ -strong equilibrium. We shall also prove a sufficient condition on the costs for the game to admit an equilibrium. Moreover, in Subsection 3.4, we prove that knowing whether a game admits a strong equilibrium is NP-complete. Furthermore, we adapt the notion of potential to our games to prove that symmetric graphical games admit a potential function. Subsections 3.9 and 3.10 focus on the efficiency of equilibria. Finally, in Section 4, we focus on characterizing equilibria in games where very simple graphs represent interactions between resources.

2. Neighbourhood Balancing Games (NBGs)

In this section, we present and discuss our model, starting from the general case and refining particular cases and properties that will be needed later.

2.1. General Model

Let $n \ge 1$ be an integer. Integers from 1 to n, whose set we denote as [n], will be called *vertices*; those are the resources (we use a graph-theoretical vocabulary for reasons that will appear soon). In the paper, symbols i, j are for vertices; if omitted, their scope is the set [n].

A mass distribution on [n] is a vector $\mathbf{x} = (x_1, x_2, \cdots, x_n)$ with real nonnegative entries, where x_i is to be thought of as the mass on vertex i. The total mass of such a distribution is the sum of all x_i 's for $i \in [n]$ and will be denoted by r. A mass distribution can be considered as a continuum of players, each choosing a single vertex as a strategy. We also refer to such an imaginary player by the expression "infinitesimal unit of mass".

We shall denote $\Delta_r(n)$ the set of n-dimensional mass distributions with total mass r > 0. Given $\mathbf{x} \in \Delta_r(n)$, we say that a vertex i is *charged* if $x_i > 0$, otherwise it is *uncharged*. The *support* of \mathbf{x} is the set of charged vertices.

A cost function on vertex i is a function

$$C_i: \mathbf{x} \mapsto C_i(\mathbf{x}) \in \mathbb{R}^+$$

mapping every mass distribution $\mathbf{x} \in \Delta_r(n)$ (for a given r) to a nonnegative real number, the *cost of* vertex i under mass distribution \mathbf{x} .

We interpret the cost $C_i(\mathbf{x})$ as the price paid by individuals in the continuum of players that have chosen vertex i as their strategy. Of course, each player has a goal of minimizing such a cost. This can also be viewed as people in location i enduring a nuisance, based on the total number of people in their location and other locations.

To aggregate all this, we define a Neighbourhood Balancing Game (NBG for short) as a triple (n, r, C), where $n \geq 1$, r > 0, and $C = (C_i)_{i \in [n]}$ is the n-dimensional vector of cost functions $C_i : \Delta_r(n) \to \mathbb{R}^+$.

Given this, the definition is quite general, and we shall be interested in NBGs where cost functions have prescribed forms, which we shall describe afterwards.

2.1.1. A first example: two-commodity dilemma game (see Figure 1)

Let us consider a first, simple NBG: the NBG (2, 1, C) with $C_1(x_1, x_2) = 4x_1x_2$ and $C_2(x_1, x_2) = x_1$. This can be thought of as a two-commodity dilemma with a total mass 1 of players simultaneously deciding between commodities 1 and 2, then enduring the cost C_i depending on their choice and the repartition of the mass.

Since for all $(x_1,x_2)\in\Delta_1(2)$ we have $x_1+x_2=1$, we can rewrite these costs as functions of x_1 only i.e. $C_1(x_1)=4x_1(1-x_1)$ ans $C_2(x_1)=x_1$; these are depicted in Figure 1. As can be seen, costs are equal when $x_1=0$ and $x_1=\frac{3}{4}$. When $x_1<\frac{3}{4}$, vertex 2 has a lower, hence better cost. Hence, the mass on vertex 1 might want to move to 2, decreasing x_1 in the process. When $x_1>\frac{3}{4}$, the cost is better on vertex 1, hence the mass on 2 might want to move to 1, increasing x_1 . Thus, we can expect that if we let the mass continuously move, starting from $x_1\neq\frac{3}{4}$, we would obtain stabilization at either $x_1=0$ or $x_1=1$ depending on the case. If x_1 is exactly $\frac{3}{4}$, the two costs are equal, and we can interpret this as a case where no player can improve its cost by switching from one vertex to the other.

We shall define mass distributions such as $x_1 = 0$, $x_1 = \frac{3}{4}$ and $x_1 = 1$, where no mass has the incentive to move, as equilibria, and it will be our main endeavour to try and understand them; see Section 3 for a definition.

2.2. Graphical NBGs

2.2.1. Definition

In this section, we define a subclass of NBGs, which will be our main focus for the rest of the paper. In addition to being a natural and more straightforward case, Subsection 3.6 will explain the reason for this particular class.

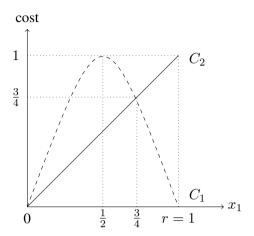


Figure 1. Costs functions for the example in Subsection 2.1.1. The cost C_1 (resp. C_2) is represented by the dotted curve (resp. solid). The x-axis is the mass of vertex 1.

We now consider only the cost functions of the form

$$C_i(\mathbf{x}) = f_i(x_i) + \sum_{j \neq i} \alpha_{j,i} x_j$$

where:

(i) $f_i:[0,r]\to\mathbb{R}^+$ is a continuous non-decreasing function, such that

$$t > 0 \Rightarrow f_i(t) > 0$$

(hence values are positive except possibly for t = 0);

(ii) $\alpha_{j,i}$, for every $i \neq j$ in [n], are nonnegative real numbers.

Functions f_i are called *vertex-cost functions* and are not to be confused with proper cost functions C_i that are deduced from f_i 's and $\alpha_{i,j}$'s.

We call such a game a graphical NBG and it will be denoted

$$(n, r, f, \alpha),$$

where $f = (f_i)_{i \in [n]}$ and $\alpha = (\alpha_{i,j})_{i \neq j \in [n]}$. If furthermore for all $i, j \in [n]$, $i \neq j$, we have $\alpha_{j,i} = \alpha_{i,j}$, we say that the game is *symmetric*.

To a graphical NBG, we can associate an *underlying graph* (hence the name), which is either a directed graph (V, A) (in the general, non-symmetric case) or an undirected graph (V, E) (if the game is symmetric), where V = [n] and either

$$A = \{(i, j) : 1 \le i \ne j \le n \text{ and } \alpha_{i, j} > 0\}$$

is the set of arcs in the directed case or

$$E = \{\{i, j\} : 1 \le i \ne j \le n \text{ and } \alpha_{i, j} > 0\}$$

is the set of edges in the symmetric case.

Let us go back to the example in Subsection 2.1.1. It is not graphical since $C_1(\mathbf{x}) = 4x_1x_2$ is not of the prescribed form. If we had $C_1(\mathbf{x}) = x_1 + x_2$ and still $C_2(\mathbf{x}) = x_1$, the example would have been graphical and even symmetric, with $f_1(x_1) = x_2$, $f_2(x_2) = 0$ and $\alpha_{1,2} = \alpha_{2,1} = 1$.

2.2.2. Special case where there are two resources (n = 2)

The case n=2 is, of course, more straightforward than the general case but is still rich enough to provide examples and counterexamples. We shall represent a symmetric graphical NBG as:

$$\begin{array}{ccc}
 & \alpha_{1,2} = \alpha \\
\hline
 & 2 \\
f_1(x_1) & f_2(x_2)
\end{array}$$

The following proposition will be used to build examples. It shows that in the case n=2, if some regularity conditions are satisfied, we can always find $\alpha_{1,2}$ and vertex-cost functions to obtain any couple of cost functions on vertices, up to translation.

Proposition 2.1. Let D_1 and D_2 be two continuously differentiable functions on $\Delta_r(2)$ for a given r > 0. We can find a real number c, a positive $\alpha > 0$ and two functions f_1 and f_2 such that $(2, r, f = (f_1, f_2), \alpha)$ is a symmetric graphical NBG with cost functions $C_1 = D_1 + c$ and $C_2 = D_2 + c$.

Proof:

For $x \in \Delta_r(2)$ we want

$$D_1(x_1, x_2) + c = C_1(x_1, x_2) = f_1(x_1) + \alpha x_2 = f_1(x_1) + \alpha (r - x_1),$$

so we define on [0, r]

$$f_1(x_1) = D_1(x_1, r - x_1) + c - \alpha(r - x_1)$$

and likewise

$$f_2(x_2) = D_2(r - x_2, x_2) + c - \alpha(r - x_2)$$

where c and α are to be defined.

What remains to do is to find values $\alpha \geq 0$ and c such that f_1 and f_2 will be positive and non-decreasing. Both functions are continuously differentiable and for $x_1 \in [0, r]$ we have

$$f'(x_1) = \frac{\partial D_1}{\partial x_1}(x_1, r - x_1) - \frac{\partial D_1}{\partial x_2}(x_1, r - x_1) + \alpha,$$

hence if we want f_1 and f_2 non-decreasing it is enough to use any α satisfying

$$\alpha \ge \max\left(\max_{x \in [0,r]} \left\{ -\frac{\partial D_1}{\partial x_1}(x,r-x) + \frac{\partial D_1}{\partial x_2}(x,r-x) \right\}, \\ \max_{x \in [0,r]} \left\{ \frac{\partial D_2}{\partial x_1}(r-x,x) - \frac{\partial D_2}{\partial x_2}(r-x,x) \right\} \right)$$

and then we can easily find c such that both functions are positive.

2.3. Affine, Linear, Normal, Uniform NBGs

We shall restrict graphical NBGs by considering the following definitions for a graphical NBG $G = (n, r, f, \alpha)$:

• G is affine if all vertex-cost functions f_i for $i \in V$ are of the form

$$f_i(x_i) = \alpha_{i,i} x_i + b_i,$$

where $\alpha_{i,i}$, b_i are nonnegative. Cost functions are then of the form

$$C_i(\mathbf{x}) = b_i + \sum_{j \in V} \alpha_{j,i} x_j$$

hence are also affine functions. An affine graphical NBG can be symmetric or not.

• if G is affine and moreover all b_i 's satisfy $b_i = 0$, then the NBG is *linear* and all cost functions C_i for $i \in V$ are of the form

$$C_i(\mathbf{x}) = \sum_{j \in V} \alpha_{j,i} x_j,$$

where the $\alpha_{i,j}$'s are nonnegative. A linear NBG is said to be *normal* if $\alpha_{i,i} = 1$ for all i.

• G is an α -uniform NBG if it is a normal linear NBG where all nonzero $\alpha_{i,j}$'s for $i \neq j$ have a common value α , or in other words all cost functions C_i , $i \in V$, are of the form

$$C_i(\mathbf{x}) = x_i + \alpha \sum_{j \in N[i]} x_j,$$

where $N[i] \subseteq V \setminus \{i\}$ is a set of vertices which we call *neighbours* of i using graph-theoretic terminology. If the game is symmetric, these neighbours are precisely the neighbours in the *underlying undirected* graph (otherwise, they are the in-neighbours in the underlying directed graph).

We shall recall these definitions when needed.

2.4. Summary

Here is a table to sum up the different cases:

Class of NBG	condition on cost functions C_i
general	$C_i(\mathbf{x}) \ge 0$
	$C_i(\mathbf{x}) = f_i(x_i) + \sum_{j \neq i} \alpha_{j,i} x_j$
graphical	f_i continuous non-decreasing
	$t > 0 \Rightarrow f_i(t) > 0$
	$f_i(0) \ge 0, \alpha_{j,i} \ge 0$
affine	$C_i(\mathbf{x}) = b_i + \sum_j \alpha_{j,i} x_j$
	$b_i \ge 0, \alpha_{j,i} \ge 0$
linear	$C_i(\mathbf{x}) = \sum_j \alpha_{j,i} x_j$
	$\alpha_{j,i} \ge 0$
normal	linear with $\alpha_{i,i} = 1$
α -uniform	normal linear with
	$j \neq i, \alpha_{j,i} > 0 \Rightarrow \alpha_{j,i} = \alpha$

Each class contains the classes below it in the table, and all classes included in the Graphical class can be either symmetric ($\alpha_{i,i} = \alpha_{i,j}$ for all $i \neq j$) or not.

3. Equilibria

Equilibria of NBGs are our main focus in this paper. An *equilibrium* is a mass distribution such that no infinitesimal player has the incentive to move because, in that distribution, every player has made the best choice for itself. This notion relates to the *n*-player games definition of Nash equilibria and the definitions of equilibria in other nonatomic games such as Wardrop games or nonatomic congestion games. We consider only *pure* equilibria here because infinitesimal players do not use mixed strategies.

In this section, after properly defining equilibria and proving their existence in the general case, we establish an algorithmic complexity result for the existence of a refined notion of equilibria, δ -strong equilibria. We then introduce the notion of the potential function and prove that symmetric graphical games enjoy the existence of such a function, which is a tool to compute equilibria.

3.1. Definition

An equilibrium is a mass distribution such that no infinitesimal mass quantity can get a lower cost by moving from one vertex to another. Formally, $\mathbf{x}^* \in \Delta_r(n)$ is an equilibrium if

$$\forall i, j \in [n], \quad x_i^* > 0 \Rightarrow C_i(\mathbf{x}^*) \le C_j(\mathbf{x}^*).$$

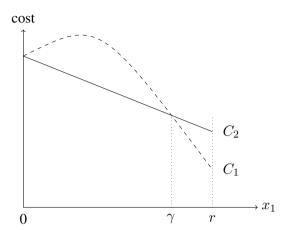


Figure 2. We consider a game with 2 vertices. The curves represent the costs of the two vertices as a function of the mass on vertex 1. There are three equilibria in this case: $x_1 = 0$, $x_1 = \gamma$ (second intersection of the costs curves) and $x_1 = r$. Equilibria $x_1 = 0$ and $x_1 = r$ are strong; however $x_1 = \gamma$ is not strong since a small quantity ϵ of mass can always move from 2 to 1 and improve its cost.

This definition implies that in an equilibrium, all charged vertices share the same cost, while uncharged vertices have at least the same cost as the charged vertices.

For $\delta \geq 0$, a δ -strong equilibrium is a $\mathbf{x}^* \in \Delta_r(n)$ such that no mass quantity $0 \leq \epsilon \leq \delta$ can improve its cost by moving from one vertex to another. Formally,

$$\forall 0 \le \epsilon \le \delta, \forall i, j \in [n], x_i^* \ge \epsilon \Rightarrow C_i(\mathbf{x}^*) \le C_i(\mathbf{x}^* - \epsilon \cdot \mathbf{e}_i + \epsilon \cdot \mathbf{e}_i), \tag{1}$$

where $(\mathbf{e}_i)_{i \in [n]}$ is the canonical basis of \mathbb{R}^n . If $\delta \leq \delta'$, a δ' -strong equilibrium is δ -strong, particularly all δ -strong equilibria are 0-strong, which amounts to saying that it is an equilibrium in the sense defined above.

We say that an equilibrium is *strong* if it is δ -strong for some $\delta > 0$. See Figures 2 and 3 for examples of equilibria, strong or not. Thanks to Proposition 2.1, we do not need to define these examples explicitly where only the curves' relative positions and shapes are relevant.

3.2. Existence of Equilibria

Here, we consider general cost functions and show the existence of an equilibrium under the condition of continuity. The proof is adapted from Nash's proof of the existence of a mixed symmetric Nash equilibrium in a symmetric game [23].

Theorem 3.1. Let (n, r, C) be a general NBG, and suppose that cost functions $(C_i)_{i \in [n]}$ are continuous. Then, the game admits an equilibrium.

Proof:

Define, for all $i, j \in [n]$, a function $g_{i,j} : \Delta_r(n) \to \mathbb{R}^+$ by

$$g_{i,j}(\mathbf{x}) = x_j \cdot \max(0, C_j(\mathbf{x}) - C_i(\mathbf{x}))$$

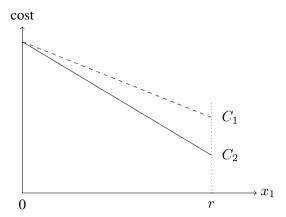


Figure 3. We consider a game with 2 vertices. The curves represent the costs of the two vertices as a function of the mass on vertex 1. There is only one equilibrium in $x_1 = 0$, which is not strong.

and $F_i:\Delta_r(n)\to\mathbb{R}^+$ by

$$F_i(\mathbf{x}) = \frac{x_i + r \cdot \sum_{j \in [n]} g_{i,j}(\mathbf{x})}{1 + \sum_{i,j \in [n]} g_{i,j}(\mathbf{x})}.$$

This definition guarantees that $F=(F_1,F_2,\cdots,F_n)$ takes values in $\Delta_r(n)$ and is continuous, hence has a fixed point \mathbf{x}^* by Brouwer's fixed point theorem. Consider $k\in[n]$ such that $C_k(\mathbf{x}^*)=\max\{C_j(\mathbf{x}^*):x_j^*>0\}$ and $x_k^*>0$. Then

$$C_j(\mathbf{x}^*) > C_k(\mathbf{x}^*) \Rightarrow x_j^* = 0$$

so that $g_{k,j}(\mathbf{x}^*) = 0$ for all $j \in [n]$. In particular, we have $F_k(\mathbf{x}^*) = x_k^*$, hence

$$\frac{x_k^*}{1 + \sum_{i,j \in [n]} g_{i,j}(\mathbf{x}^*)} = x_k^*.$$

Since $x_k^* > 0$, this implies that $g_{i,j}(\mathbf{x}^*) = 0$ for all $i, j \in [n]$. In particular, for i, j with $x_j^* > 0$, we have $\max(0, C_j(\mathbf{x}^*) - C_i(\mathbf{x}^*)) = 0$, which is the definition of an equilibrium.

3.3. Games with no Equilibria

A non-continuous game does not need to have an equilibrium. Consider for instance (2,1,C) with $C_1(\mathbf{x})=1$, and $C_2(\mathbf{x})=2$ when $x_1<\frac{1}{2}$, and $C_2(\mathbf{x})=0$ otherwise. When $x_1<\frac{1}{2}$, we have $x_2>0$ but $C_1(\mathbf{x})< C_2(\mathbf{x})$, hence not an equilibrium, and for $x_1\geq \frac{1}{2}$ we have $x_1>0$ and $C_2(\mathbf{x})< C_1(\mathbf{x})$ hence also not an equilibrium.

3.4. Structure and Complexity of Equilibria

Here, we study the structure of equilibria in one particular case, namely normal linear NBGs. This enables us to derive complexity results for the problem of finding an equilibrium in a given NBG.

So we consider a (possibly non-symmetric) normal linear NBG G and its underlying directed graph D, i.e. its cost functions are of the form

$$C_i(\mathbf{x}) = x_i + \sum_{j \neq i} \alpha_{j,i} x_j, \tag{2}$$

where $\alpha_{i,j}$ may be different from $\alpha_{j,i}$.

Let us recall that for a directed graph D = (V, A), a kernel is a set of vertices $K \subseteq V$ such that:

- for any two distinct vertices $v, w \in K$, arcs (v, w) and (w, v) do not belong to A (hence K is a directed *stable* set);
- if $z \notin K$, then there is $v \in K$ with $(v, z) \in A$ (K is a directed dominating set).

Proposition 3.2. Let G = (n, r, C) be an NBG with normal linear cost functions and underlying graph D; suppose furthermore that

$$\alpha_{i,j} > 0 \Rightarrow \alpha_{i,j} > 1$$
 and $\alpha_{i,j} + \alpha_{j,i} > 2$ $(i \neq j)$.

Then, the supports of strong equilibria are exactly the kernels of D.

Proof:

First, consider a kernel K of D of size k and define \mathbf{x}^* by $x_i^* = \frac{r}{k}$ if $i \in K$ and $x_i^* = 0$ otherwise. Since K is a stable set, the cost inside K is exactly $\frac{r}{k}$, and since K is dominating and any nonzero $\alpha_{i,j}$ is at least one, the cost is at least $\frac{r}{k}$ outside K. Let $0 \le \epsilon \le \frac{r}{k}$ and consider a mass ϵ moving from vertex $i \in K$ to j.

If $j \in K$, the cost in j after the change will be $\frac{r}{k} + \epsilon$, which is worse. If $j \notin K$, then there is an arc (i',j) from a vertex $i' \in K$ to j. The worst case is when i' = i, and in this case, the cost in j will be at least

$$\epsilon + \alpha_{i,j}(\frac{r}{k} - \epsilon) = (\alpha_{i,j} - 1)(\frac{r}{k} - \epsilon) + \frac{r}{k} \ge \frac{r}{k},$$

which is also not better. Hence, K is the support of a $\frac{r}{k}$ -strong equilibrium.

Conversely, suppose now that \mathbf{x}^* is a δ -strong equilibrium of G for a $\delta > 0$, and $i, j \in [n]$ are two charged vertices with $\alpha_{i,j} > 0$, i.e. (i,j) is an arc of D. Consider an $\epsilon > 0$ as in Definition (1), and suppose furthermore that $\epsilon < \min(\delta, x_i^*, x_j^*)$. Then

$$C_i(\mathbf{x}^*) \le C_j(\mathbf{x}^* + \epsilon \cdot \mathbf{e}_j - \epsilon \cdot \mathbf{e}_i)$$

and

$$C_j(\mathbf{x}^*) \le C_i(\mathbf{x}^* + \epsilon \cdot \mathbf{e}_i - \epsilon \cdot \mathbf{e}_j).$$

Let $A_i = \sum_{k \neq i,j} \alpha_{k,i} x_k^*$ and $A_j = \sum_{k \neq i,j} \alpha_{k,j} x_k^*$. Then, the inequalities above can be written

$$x_i^* + \alpha_{j,i}x_j^* + A_i \le x_j^* + \epsilon + \alpha_{i,j}(x_i^* - \epsilon) + A_j$$

and

$$x_j^* + \alpha_{i,j} x_i^* + A_j \le x_i^* + \epsilon + \alpha_{j,i} (x_j^* - \epsilon) + A_i.$$

Summing these two inequalities, we obtain after cancellations

$$0 \le 2\epsilon - \epsilon(\alpha_{i,j} + \alpha_{j,i}),$$

so that $\alpha_{i,j} + \alpha_{j,i} \le 2$, contradicting our hypothesis. So, there can be no arc between charged vertices, and the support of the equilibrium is a stable set.

Moreover, if j is uncharged, then its cost must be positive by the definition of equilibria; hence, there must be some charged vertex i with $\alpha_{i,j} > 0$. Therefore, the support of a strong equilibrium is a kernel of D.

For a normal linear NBG or even an affine NBG, checking if a mass distribution is a strong equilibrium is a simple task and amounts to checking a quadratic number of inequalities. Now, observe that determining whether a given digraph admits kernels is NP-complete ([11], [19, p. 204]). Also, there is a straightforward polynomial reduction from kernels to strong equilibria by changing a digraph into a normal linear NBG simply by choosing some $\alpha_{i,j} > 1$ on all arcs. Hence:

Corollary 3.3. Determining whether an affine NBG admits a strong equilibrium is NP-complete.

In general, checking if a distribution is a strong equilibrium depends on the model used to define functions. However, we still have that:

Corollary 3.4. Determining whether an NBG admits a strong equilibrium is NP-hard.

As a conclusion to this subsection, let us mention a simple example where the game admits an equilibrium (not strong), and the graph has no kernel. We consider the normal linear NBG on three vertices $\{1,2,3\}$ with arcs (1,2), (2,3) and (3,1), with a coefficient $\alpha>0$ on each arc. Consider the mass distribution (1/3,1/3,1/3): it is an equilibrium. However, this equilibrium is not strong, and the graph admits no kernel.

3.5. Potential Function

Let G = (n, r, C) be an NBG. A potential function for G is a differentiable function Φ defined on a neighbourhood of $\Delta_r(n)$ such that

$$\forall i \in [n], \frac{\partial \Phi(\mathbf{x})}{\partial r_i} = C_i(\mathbf{x}).$$

A potential function is a tool to study equilibria. In particular

Proposition 3.5. If an NBG, G = (n, r, C), admits a potential function Φ , then the local minima of Φ on $\Delta_r(n)$ are equilibria of the game.

Proof:

Let \mathbf{x}^* denote a local minimum of Φ on $\Delta_r(n)$. In particular, if $x_i^* > 0$ and $j \in [n], j \neq i$, there is an $\epsilon > 0$ such that if $x_i^* - \epsilon \geq 0$, we have

$$\Phi(\mathbf{x}^*) \le \Phi(\mathbf{x}^* - t \cdot \epsilon \cdot \mathbf{e}_i + t \cdot \epsilon \cdot \mathbf{e}_j)$$

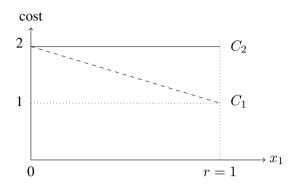


Figure 4. With n=2 and r=1 (so that $x_2=1-x_1$), consider $\alpha_{1,2}=\alpha_{2,1}=1$, $f_1(x_1)=1$ and $f_2(x_2)=1+x_2$. This gives $C_1(\mathbf{x})=2-x_1$, $C_2(\mathbf{x})=2$, and $\Phi(\mathbf{x})=x_1+(x_2+\frac{1}{2}x_2^2)+x_1x_2=(3-x_1^2)/2$ (this potential function is given by Equation (3) in the upcoming Proposition 3.6; we can check that this is indeed a potential. Otherwise, other potentials are equal to this one up to an additive constant; also note that a potential can be expressed with x_1 alone, with x_2 alone, or with both x_1 and x_2). There are two equilibria, one in $x_1=1$ which is a minimum of the potential function, and one in $x_1=0$, which is a maximum.

for all $t \in [0, 1]$. Defining

$$f(t) = \Phi(\mathbf{x}^*) - \Phi(\mathbf{x}^* - t \cdot \epsilon \cdot \mathbf{e}_i + t \cdot \epsilon \cdot \mathbf{e}_j),$$

we see that f is differentiable on [0,1] and is nonpositive while f(0) = 0. Hence, we have $f'(0) \le 0$ and thus

$$\epsilon \cdot C_i(\mathbf{x}^*) - \epsilon \cdot C_j(\mathbf{x}^*) \le 0,$$

which is the definition of equilibria.

Remark. Following the proof above, an interpretation of the potential function Φ is that for |t| small enough, if $x_i > 0$ we have

$$\Phi(\mathbf{x} + t \cdot \mathbf{e}_i - t \cdot \mathbf{e}_j) - \Phi(\mathbf{x}) = t \cdot (C_i(\mathbf{x}) - C_j(\mathbf{x})) + o(|t|),$$

hence the total quantity of cost variation when moving between i and j can be deduced from the difference of potential.

Remark. An equilibrium corresponding to the minimum of a potential function is not necessarily strong. See Figure 3 for an example with a unique, not strong, equilibrium, which must be the global minimum of the potential function (this example is a graphical symmetric NBG, so it admits a potential function by Proposition 3.6).

Remark. The converse is false: an equilibrium does not always correspond to a local minimum of the potential. See a counterexample in Figure 4.

Note that since Φ is continuous on the compact set $\Delta_r(n)$, it admits a global minimum on $\Delta_r(n)$, which gives another, more constructive, proof of the existence of an equilibrium when there is a potential function.

3.6. Potential Function and Graphical NBGs

To build examples where there is a potential function, one could consider a differentiable function Φ and define $C_i(\mathbf{x})$ as $\frac{\partial \Phi(\mathbf{x})}{\partial x_i}$.

However, to identify classes of games where there always exists a potential function, we can restrict our attention to cost functions which are decomposable in the following natural way:

$$C_i(\mathbf{x}) = f_i(x_i) + \sum_{j \neq i} f_{j,i}(x_j)$$

where the f_i 's and $f_{i,j}$'s are continuously differentiable functions (for practical reasons).

Supposing that the game admits a potential function Φ , by Schwarz's theorem, we must have for all $i \neq j$

$$\frac{\partial^2 \Phi}{\partial x_i \partial x_j}(\mathbf{x}) = \frac{\partial^2 \Phi}{\partial x_j \partial x_i}(\mathbf{x}),$$

so

$$\frac{\partial f_{j,i}(x_j)}{\partial x_i} = \frac{\partial f_{i,j}(x_i)}{\partial x_i}.$$

Therefore, these functions must be linear, of the form $f_{j,i}=cx_j$ and $f_{i,j}=cx_i$ for a $c \in \mathbb{R}$; whence the definition of symmetric graphical games.

The following is then easy to check.

Proposition 3.6. Let $G = (n, r, f, \alpha)$ be a symmetric graphical game. Define:

$$\Phi: \Delta_r(n) \longrightarrow \mathbb{R}$$

by

$$\Phi(\mathbf{x}) = \sum_{i} \int_{0}^{x_i} f_i(t)dt + \sum_{i < j} \alpha_{i,j} x_i x_j.$$
(3)

Then Φ is a potential function for G.

Remark. A graphical NBG which is not symmetric may admit no potential. Indeed, by the discussion above, if $\alpha_{i,j} \neq \alpha_{j,i}$ and the f_i 's are continuously differentiable, then we see by Schwarz's theorem that a potential function cannot exist.

In the following, we investigate how our model of NBG leads to equilibria that can be good or bad from a social viewpoint.

3.7. Social Costs

A social cost is a way to average all the costs paid by the infinitesimal players in the game and quantify by a single number the cost, hence the quality of equilibria, if we want to compare them.

We define two social costs:

• The utilitarian social cost, defined as

$$C_u(\mathbf{x}) = \frac{1}{r} \sum_{i \in [n]} x_i C_i(\mathbf{x}),$$

is simply the average cost of an infinitesimal mass in the graph. It can be low even if a small fraction of the mass pays a high cost.

• The egalitarian social cost, defined as

$$C_e(\mathbf{x}) = \max_{i \in [n], x_i > 0} C_i(\mathbf{x})$$

is the maximum cost encountered among vertices with a positive quantity of mass. Minimizing this cost is more complicated than minimizing the utilitarian cost since it considers all infinitesimal players.

We should note that for all $\mathbf{x} \in \Delta_r(n)$, we have $C_u(\mathbf{x}) \leq C_e(\mathbf{x})$, and that there is equality if \mathbf{x} is an equilibrium.

3.8. A Braess-like Paradox

Braess's Paradox was discovered by Braess [6] in the context of nonatomic selfish routing. In this model of routing a continuous mass of vehicles from a source to a destination, one shows the paradoxical phenomenon that opening a new road leads to a dramatic increase in the social cost of the (unique) equilibrium of the model.

Despite being even more straightforward than the nonatomic selfish routing model, we show that our NBG model admits examples that lead to similar conclusions.

Consider the following example with two vertices:

with total mass r = 1. We can write a mass distribution as $\mathbf{x} = (x_1, 1 - x_1)$ and costs, as a function of x_1 , are:

$$C_1(\mathbf{x}) = 1 + \frac{1}{4}(1 - x_1) = -\frac{1}{4}x_1 + \frac{5}{4}$$

and

$$C_2(\mathbf{x}) = 1 - x_1 + b_2 + \frac{1}{4}x_1 = -\frac{3}{4}x_1 + 1 + b_2.$$

If $b_2 \in [\frac{1}{4}, \frac{3}{4}]$, costs intersect in $2b_2 - \frac{1}{2}$ and there are no other equilibria (see Figure 5). The common value of both costs is then $\frac{11}{8} - \frac{b_2}{2}$, which grows when b_2 decreases; it is also the social cost (utilitarian

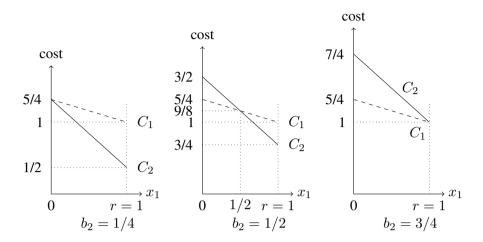


Figure 5. The costs and equilibria for three different values of b_2 .

or egalitarian) in this equilibrium. This means that a lower vertex-cost function can lead to a worse equilibrium in the sense of both social costs.

Note that for each mass distribution \mathbf{x} , social costs $C_u(\mathbf{x})$ and $C_e(\mathbf{x})$ always decrease when we reduce b_2 or, more generally, vertex-cost functions; here, what increases when we reduce b_2 is the social cost of the unique equilibrium. Also, note that we obtained this paradox in the simple context of a symmetric affine NBG. In this case, a potential function with a unique minimum exists (so it is not a protection against these paradoxes).

3.9. The Price of Anarchy

The concept of a *price of anarchy* (PoA) is a popular measure for the inefficiency of equilibria in games. If there are multiple equilibria, we consider the worst case and quantify the cost of this worst equilibrium regarding the best configuration of the game, i.e. an optimal outcome where we do not have the constraints of equilibria.

Let $Eq \subseteq \Delta_r(n)$ denote the set of equilibria of an NBG G = (n, r, C). We define the *price of anarchy* for the utilitarian social cost, $PoA_u(G)$, as follows:

$$PoA_u(G) = \frac{\max_{\mathbf{x} \in Eq} C_u(\mathbf{x})}{\min_{\mathbf{x} \in \Delta_r(n)} C_u(\mathbf{x})},$$
(4)

and $PoA_e(G)$ is defined likewise for the egalitarian social cost. Unfortunately, the existence of several equilibria in NBGs leads to the price of anarchy unbounded even in elementary classes of NBGs.

Proposition 3.7. The price of anarchy (with both social costs) is unbounded on normal α -uniform NBGs.

Proof:

Consider the following example on two vertices, where r = 1.

We can write both cost functions as functions of x_1 and obtain

$$C_1(x_1) = (1 - \alpha)x_1 + \alpha$$

and

$$C_2(x_1) = (\alpha - 1)x_1 + 1$$

There are three equilibria:

- in $x_1 = 0$ we have $C_1(0) = \alpha > 1 = C_2(0)$; the social cost is 1;
- likewise in $x_1 = 1$, the social cost is 1 also. It is easy to see that this is a global optimum for the social cost;
- in $x_1 = 0.5$, we have $C_1(0.5) = C_2(0.5) = \frac{1+\alpha}{2}$, this common value being the social cost.

Hence, we see in this example that the price of anarchy is $\frac{1+\alpha}{2}$, but we can consider α as large as needed.

We could derive bounds on the price of anarchy in simple cases (for normal linear NBGs, for instance) based on the size of the coefficients that appear. But instead, we shall now focus on another measure, more suited to the case of NBGs.

3.10. The Price of Stability

The price of stability (PoS) of the game, for the utilitarian social cost, is defined as

$$PoS_u(G) = \frac{\min_{\mathbf{x} \in Eq} C_u(\mathbf{x})}{\min_{\mathbf{x} \in \Delta_r(n)} C_u(\mathbf{x})}.$$
 (5)

The price of stability of the egalitarian social cost, $PoS_e(G)$, is defined similarly, using C_e . The socalled stability corresponds to the fact that we require the mass distribution to be an equilibrium, hence stable concerning unilateral deviation of infinitesimal players; hence the price of stability is a measure of the increase of global social cost due to this stability.

Note that for both social costs, we have $PoA(G) \ge PoS(G) \ge 1$. It is also easily noted that

$$PoS_e(G) \le PoS_u(G).$$
 (6)

We now give upper bounds on PoS(G) in different cases.

Proposition 3.8. Let $\mathcal C$ be a class of vertex-cost functions and $0<\gamma\leq \frac{1}{2}$ such that, for all $f\in\mathcal C$, one has

 $\int_0^x f(t)dt \ge \gamma x f(x).$

Then, the price of stability for all graphical symmetric NBGs with cost functions in \mathcal{C} is at most $\frac{1}{\gamma}$ for both social costs.

We prove the result for the utilitarian social cost, and the other case follows from (6). To prove Proposition 3.8, we first prove the following lemma.

Lemma 3.9. With γ as defined in the previous Proposition, and for all mass distributions \mathbf{x} of a graphical symmetric NBG G with potential function Φ (as defined in Proposition 3.6), one has

$$\gamma \cdot C_u(\mathbf{x}) \leq \Phi(\mathbf{x}) \leq C_u(\mathbf{x}).$$

Proof:

In the case of a symmetric graphical game (n, r, f, α) , the utilitarian social cost is equal to:

$$C_u(\mathbf{x}) = \sum_i x_i f_i(x_i) + 2 \sum_{i < j} \alpha_{i,j} x_i x_j. \tag{7}$$

Since vertex-cost functions f_i are non-decreasing, the upper bound is clear from (3) and (7). The lower bound comes from the definition of γ and $\gamma \leq \frac{1}{2}$.

Proof of Proposition 3.8. Let \mathbf{x}_b be a best equilibrium, i.e. an equilibrium that minimizes the utilitarian social cost \mathcal{C}_u ; let \mathbf{x}_ϕ be a mass distribution that minimizes the potential function Φ , which is an equilibrium by Proposition 3.5, and let \mathbf{x}^* be a mass distribution that minimizes \mathcal{C}_u , so that $PoS_u(G) = \frac{\mathcal{C}_u(\mathbf{x}_b)}{\mathcal{C}_u(\mathbf{x}^*)}$. Then we have

$$\begin{split} \mathcal{C}_u(\mathbf{x}_b) &\leq \mathcal{C}_u(\mathbf{x}_\phi) & \text{(since } \mathbf{x}_b \text{ minimizes } \mathcal{C}_u \text{ among equilibria)} \\ &\leq \frac{1}{\gamma} \Phi(\mathbf{x}_\phi) & \text{(by Lemma 3.9)} \\ &\leq \frac{1}{\gamma} \Phi(\mathbf{x}^*) & \text{(by definition of } \mathbf{x}_\phi) \\ &\leq \frac{1}{\gamma} \mathcal{C}_u(\mathbf{x}^*) & \text{(by Lemma 3.9),} \end{split}$$

hence

$$PoS_u(G) \le \frac{1}{\gamma}.$$

Using the previous relation and Inequality (6), we can deduce that:

Corollary 3.10. On the class of polynomial functions with real nonnegative coefficients of degree $d \ge 1$, both prices of stability are at most d + 1.

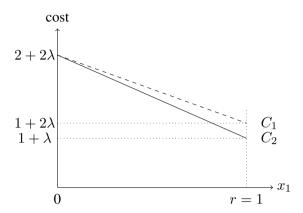


Figure 6. A family of graphical games reaching the maximum price of stability of 2 for affine vertex-cost functions. With n=2 and r=1, consider $\alpha_{1,2}=\alpha_{2,1}=1$, $f_1(x_1)=1+2\lambda$ and $f_2(x_2)=(2+\lambda)x_2+\lambda$. This gives $C_1(\mathbf{x})=2+2\lambda-x_1$ and $C_2(\mathbf{x})=2+2\lambda-(1+\lambda)x_1$. The only equilibrium of the game has cost $2+2\lambda$, while the best utilitarian social cost is obtained for $x_1=1$ and is equal to $1+2\lambda$ (this social cost is decreasing on [0,1] if $0<\lambda<1$). Thus, we can reach the bound of 2 for PoS(G) by letting λ go to 0.

For d = 0, the price of stability is at most 1, hence equal to 1. For d = 1 (the affine case), the price of stability is between 1 and 2, and we can give a family of examples reaching asymptotically the bound 2, see Figure 6.

We can be more specific when all vertex-cost functions are linear: the utilitarian social cost and the potential functions (as defined by Equations (3) and (7)) are related by:

$$C_u(\mathbf{x}) = 2\Phi(\mathbf{x}).$$

Observe by Proposition 3.5 that there exists an equilibrium corresponding to the minimum of Φ . Since C_u and Φ are minimum on the same mass distributions and using Inequality (6), we get

Corollary 3.11. On the class of linear functions with real nonnegative coefficients, both prices of stability are 1.

4. The α -Uniform Graphical NBG for Some Graphs

This section considers that the underlying undirected graph can be path, cycle and complete bipartite graph. From the example of the path, we derive the embryo of an algorithm outputting an equilibrium, which could be adapted to general graphs. Using the linearity of the cost functions, without loss of generality, we can assume that the total mass is equal to $1 \ (r = 1)$.

We can observe that, in a α -uniform NBG,

Rule 1. An equilibrium cannot have an uncharged vertex with only uncharged neighbours.

Indeed, the cost of an uncharged vertex with uncharged neighbours is zero, and the mass distribution cannot be an equilibrium because the costs of vertices are strictly positive.

Rule 2. An equilibrium cannot have one uncharged vertex with only one charged neighbour, unless $\alpha > 1$.

Indeed, the cost of an uncharged vertex with only one charged neighbour is less than that of the charged neighbour itself when $\alpha < 1$, and the mass distribution cannot be an equilibrium by definition.

Rule 3. If an equilibrium \mathbf{x} has an uncharged vertex i with k charged neighbours, then $\alpha \geq \frac{1}{k}$. If $\alpha = \frac{1}{k}$, then all the neighbours of i have the same mass, and none of them has charged neighbours.

Indeed, suppose that vertex i is not charged in \mathbf{x} . The definition of equilibrium in α -uniform NBGs implies these inequalities: for any neighbour j of i, $C_j(\mathbf{x}) \geq x_j$, and $C_i(\mathbf{x}) = \alpha \sum_{\ell \in N[i]} x_\ell \geq C_j(\mathbf{x})$. These inequalities are valid when $\alpha \geq \frac{1}{k}$. If $\alpha = \frac{1}{k}$, then $C_i(\mathbf{x}) = \frac{1}{k} \sum_{\ell \in N[i]} x_\ell \geq x_j$ for all $j \in N[i]$, i.e., the average of the k neighbours masses is at least the mass of each neighbour, so all masses are equal. Moreover, $C_i(\mathbf{x}) = C_j(\mathbf{x})$ for all j, so no neighbour of i can receive an additional cost from a neighbour.

Rule 4. Let u and v be two vertices having the same neighbourhood. If a mass distribution \mathbf{x} is an equilibrium, then $x_u = x_v$.

Indeed, if we let $N=\alpha\sum_{\ell\in N[u]}x_\ell=\alpha\sum_{\ell\in N[v]}x_\ell$, then the definition of equilibrium in α -uniform NBGs implies the equalities $C_u(\mathbf{x})=x_u+N$ and $C_v(\mathbf{x})=x_v+N$. Then $x_u\neq x_v$, say $x_u>x_v$, implies that $C_u(\mathbf{x})>C_v(\mathbf{x})$, so x_u is uncharged, contradicting $x_u>x_v$.

4.1. The Case When the Underlying Graph is a Path

In this subsection, we consider the α -uniform case for different values of α , in a quite simple graph: the path with n vertices, P_n .

Paths are seemingly harder to deal with than cycles; even in the uniform case, they provide different interesting cases: for instance, for given n and α , one may have infinitely many equilibria. In the following, we do not necessarily provide the complete computations.

First, we can look for equilibria $\mathbf{x} = (x_1, \dots, x_n)$ where all vertices are charged or, if uncharged, have the same cost as charged vertices. We shall call such equilibria *uniform-cost* or *simply uniform*. Hence:

$$\forall i, j \in V, \quad C_i(\mathbf{x}) = C_j(\mathbf{x}).$$

Let c denote this common cost. To calculate this type of equilibrium, we shall consider it as a solution to the system of equations (8) below. This allows having a system of equalities rather than inequalities; on the other hand, there are more unknowns. The first three equations represent the fact that the costs of the vertices are identical: the first and the third correspond to the vertices 1 and n. The fourth one corresponds to the constraint that the total mass equals 1.

We then have:

$$x_1 + \alpha x_2 = c$$

$$\forall 1 < i < n, \quad \alpha x_{i-1} + x_i + \alpha x_{i+1} = c$$

$$\alpha x_{n-1} + x_n = c$$

$$\sum_{i \in [n]} x_i = 1$$

$$\forall 1 < i < n, \quad x_i > 0.$$

$$(8)$$

If we denote $M_{n,\alpha}$ the $(n+1) \times (n+1)$ matrix

$$\begin{pmatrix} 1 & \alpha & & & & & -1 \\ \alpha & 1 & \alpha & & & & -1 \\ & \ddots & \ddots & \ddots & & & -1 \\ & & \alpha & 1 & \alpha & & -1 \\ & & & \ddots & \ddots & \ddots & -1 \\ & & & & \alpha & 1 & -1 \\ 1 & 1 & \cdots & 1 & 1 & 1 & 1 & 0 \end{pmatrix},$$

where all blank entries are 0, a solution of System (8) above gives in particular a solution to the linear system

$$M_{n,\alpha} \cdot (x,c) = \begin{pmatrix} 0 \\ 0 \\ \vdots \\ 0 \\ 1 \end{pmatrix}, \tag{9}$$

which will help us to find an equilibrium in P_n (we know that there exists at least one). The same is true for cycles, with only a slight modification of the matrix (see Section 4.2).

The solutions corresponding to uniform-cost equilibria depend on the determinant of matrix $M_{n,\alpha}$ and thus also on the value of α .

Case when n=2. We have $det(M_{2,\alpha})=-2\alpha+2$.

For $\alpha=1$, we have $det(M_{2,\alpha})=0$ and any mass distribution is a uniform-cost equilibrium. For $\alpha\neq 1$, we have at most one uniform-cost equilibrium. For reasons of symmetry this equilibrium is $(\frac{1}{2},\frac{1}{2})$.

Case when n=3. By computation, we get $det(M_{3,\alpha})=-4\alpha+3$. Hence, using the same argument as previously, there is at most one uniform-cost equilibrium for $\alpha\neq\frac{3}{4}$. By computation, this equilibrium would be

$$\mathbf{x}_0^* = \left(\frac{\alpha - 1}{4\alpha - 3}, \frac{2\alpha - 1}{4\alpha - 3}, \frac{\alpha - 1}{4\alpha - 3}\right).$$

For this to be an equilibrium, its entries must be nonnegative, which is the case if and only if $0 \le \alpha \le \frac{1}{2}$ or $\alpha \ge 1$.

For $\alpha = \frac{3}{4}$, System (9) has no solution. Hence, there is no uniform-cost equilibrium. We can look for non-uniform equilibria (with at least one uncharged vertex). Two cases are possible:

- if the middle vertex 2 is uncharged, then the only equilibrium must be $\mathbf{x}_1^* = (\frac{1}{2}, 0, \frac{1}{2})$, and this is a valid equilibrium only if $\alpha \geq \frac{1}{2}$.
- there is no equilibrium where vertex 1 or 3 is uncharged, say $x_1 = 0$, $x_2 > 0$, $x_3 > 0$, since the cost in vertex 1 would be less than the cost in vertex 3. The equilibrium $\mathbf{x}_2^* = (0, 1, 0)$ is possible only if $\alpha \geq 1$.

So, to sum up, there are three equilibria, \mathbf{x}_0^* , \mathbf{x}_1^* and \mathbf{x}_2^* if $\alpha > 1$. Otherwise, if $\alpha = 1$, there are two equilibria, \mathbf{x}_2^* (= \mathbf{x}_0^*) and \mathbf{x}_1^* . If $1 > \alpha > \frac{1}{2}$, then \mathbf{x}_1^* is the only equilibrium. If $\alpha = \frac{1}{2}$, the only equilibrium is \mathbf{x}_1^* (= \mathbf{x}_0^*). And if $\frac{1}{2} > \alpha \geq 0$, then \mathbf{x}_0^* is the only equilibrium.

Case when n=4: We have $det(M_{4,\alpha})=2(\alpha^2+\alpha-1)(\alpha-2)$, whose nonnegative roots are 2 and $\phi=\frac{\sqrt{5}-1}{2}\approx 0.618$.

Hence, if $\alpha \neq 2$ and $\alpha \neq \phi$, we have at most one uniform-cost equilibrium. The solution to System (9) is then $x_1 = x_4 = \frac{1}{4-2\alpha}$, $x_2 = x_3 = \frac{1-\alpha}{4-2\alpha}$, which yields nonnegative values, i.e., a uniform equilibrium when $0 \leq \alpha \leq 1$. As mentioned above, a search for non-uniform equilibria can be easily done, but we prefer to focus on the case $\alpha = \phi$ because it leads to infinitely many equilibria. First, any quadruple (x_1, x_2, x_3, x_4) such that

$$x_1 + x_4 = \frac{1}{2 - \phi} \approx 0.724,\tag{10}$$

$$x_2 = \frac{-\phi}{2 - \phi} + x_4(1 + \phi) \approx -0.447 + 1.618 x_4, \tag{11}$$

$$x_3 = \frac{1}{2 - \phi} - x_4(1 + \phi) \approx 0.724 - 1.618 x_4 \tag{12}$$

is a solution to System (9). The nonnegativity condition then implies that $x_4 \in \left[\frac{\phi}{(\phi+1)(2-\phi)}, \frac{1}{(\phi+1)(2-\phi)}\right]$, i.e. $\approx 0.276 \le x_4 \le \approx 0.447$; then any triple (x_1, x_2, x_3) verifying (10)–(12) gives, together with x_4 , a uniform equilibrium. All these solutions have the same cost, namely $\frac{1-\phi^2}{2-\phi} \approx 0.447$.

Case when n=5: We obtain $det(M_{5,\alpha})=(\alpha+1)(\alpha-1)(\alpha^2+8\alpha-5)$, whose nonnegative roots are 1 and $\phi=\sqrt{21}-4\approx 0.583$.

Calculations show that there is no solution to System (9) when $\alpha = \phi$, implying that there is no uniform equilibrium. More calculations lead to the following results for $\alpha \in [0, 1]$:

- if $0 \le \alpha \le \frac{1}{2}$, there is a unique solution: a uniform equilibrium.
- if $\frac{1}{2} \le \alpha < 1$, then $\mathbf{x}_0^* = (\frac{1}{3}, 0, \frac{1}{3}, 0, \frac{1}{3})$ is the only equilibrium, and it is non-uniform unless $\alpha = \frac{1}{2}$.
- if $\alpha=1$, \mathbf{x}_0^* is an equilibrium, and any 5-tuple $(x_1,x_2,0,x_4,x_5)$ such that $x_1+x_2=x_4+x_5=\frac{1}{2}$ and $x_2+x_4\geq\frac{1}{2}$ (e.g., $(\frac{1}{8},\frac{3}{8},0,\frac{1}{4},\frac{1}{4})$) is a non-uniform equilibrium, except the distributions $(x_1,x_2,0,x_1,x_2)$, which are uniform, with cost $x_1+x_2=\frac{1}{2}$.

General case: We observe that the four previous determinants, $det(M_{2,\alpha})$, $det(M_{3,\alpha})$, $det(M_{4,\alpha})$, $det(M_{5,\alpha})$, show no regularity, and it looks hard to find a general form for them, for their roots, and for the solutions to System (9).

The first three Rules given above have the following implications when the graph is a path.

Rule 1 implies that an equilibrium cannot have three or more consecutive uncharged vertices. Rule 2 implies that an equilibrium cannot have two consecutive uncharged vertices unless $\alpha \geq 1$. Rule 3 implies that no equilibrium has uncharged vertices when $0 \leq \alpha < \frac{1}{2}$.

Because such a game has at least one equilibrium by Theorem 3.1, we have that

- either $det(M_{n,\alpha}) \neq 0$: the unique solution to System (9) is nonnegative;
- or $det(M_{n,\alpha}) = 0$: among the solutions to System (9), at least one is nonnegative.

From these three Rules and the above results on small values of n, we can conjecture that:

Conjecture 1. For $n \ge 2$ and $\alpha < \frac{1}{2}$, we have $det(M_{n,\alpha}) \ne 0$; therefore, there is a unique equilibrium (which has a uniform cost) in P_n .

Example 4.1. In path P_6 with $\alpha=\frac{1}{4}$, the unique equilibrium is $\frac{1}{76}(15,11,12,12,11,15)$, with cost $\frac{71}{304}\approx .23$; for $\alpha=\frac{1}{3}$, it is $\frac{1}{38}(8,5,6,6,5,8)$, with cost $\frac{29}{114}\approx .25$. In P_7 with $\alpha=\frac{1}{4}$, it is $\frac{1}{240}(41,30,33,32,33,30,41)$, with cost $\frac{97}{480}\approx .20$; and for $\alpha=\frac{1}{3}$, it is $\frac{1}{71}(13,8,10,9,10,8,13)$, with cost $\frac{47}{213}\approx .22$.

The above rules lead to a starting point for an algorithm finding an equilibrium in a path with n vertices, which, however, has too high a worst-case complexity due to Step 2:

- Step 1: compute $det(M_{n,\alpha})$.
 - (a) if $det(M_{n,\alpha}) \neq 0$, there is a unique solution to System (9).
 - if the solution is nonnegative, we have a uniform equilibrium. We know that this is always the case if $\alpha < \frac{1}{2}$.
 - if the solution is negative, we must search for non-uniform equilibria (see Step 2).
 - (b) if $det(M_{n,\alpha}) = 0$, either there is no solution to System (9), or infinitely many. In the latter case, if some of these solutions are nonnegative, we have obtained uniform equilibria (see the example when n = 4). Otherwise, we are back to the search for non-uniform equilibria.

• Step 2: search for a non-uniform equilibrium: try with uncharged vertices, respecting Rules 1 and 2 above (Rule 3 is respected because we are in a case when no uniform equilibrium has been found).

This sketch of an algorithm can be adapted to general graphs, with modification of the determinant. Note that uncharged vertices mean fewer unknowns but induce inequalities on the costs instead of equalities.

Now, we restrict ourselves to the cases $\alpha = \frac{1}{2}$ and $\alpha = 1$, the study of general α being seemingly out of reach. We recall Conjecture 1 when $\alpha < \frac{1}{2}$.

General case for $\alpha = \frac{1}{2}$. Both ends of the path must be charged. Rule 3 above shows that if there is one uncharged vertex $x_i = 0$, then $x_{i-1} = x_{i+1}$, and either the vertex i-1 or i+1 is an end, or $x_{i-2} = x_{i+2} = 0$; similarly, $x_{i-3} = x_{i+3} = x_{i-1}$, and so on. There are two cases.

 $x_{i-2}=x_{i+2}=0$; similarly, $x_{i-3}=x_{i+3}=x_{i-1}$, and so on. There are two cases. If n is odd, then $(\frac{2}{n+1},0,\frac{2}{n+1},0,\frac{2}{n+1},\dots,0,\frac{2}{n+1})$ is the only equilibrium, with uniform cost equal to $\frac{2}{n+1}$.

If n is even, n = 2q, then all vertices are charged, and the only equilibrium is given by

$$x_{2k} = kx_2, \ 1 \le k \le q$$

$$x_{2k+1} = x_1 - kx_2, \ 0 \le k \le q - 1$$

$$x_1 = \frac{1}{q+1}$$

$$x_2 = \frac{1}{q(q+1)}$$

with uniform cost equal to $\frac{2q+1}{2q(q+1)}$. For instance, the equilibrium for n=10 is

$$(\frac{1}{6}, \frac{1}{30}, \frac{2}{15}, \frac{1}{15}, \frac{1}{10}, \frac{1}{10}, \frac{1}{15}, \frac{2}{15}, \frac{1}{30}, \frac{1}{6}) = \frac{1}{30}(5, 1, 4, 2, 3, 3, 2, 4, 1, 5);$$

its uniform cost is $\frac{11}{60}$. Observe that the odd positions are 5, 4, 3, 2, 1 and the even positions are 1, 2, 3, 4, 5.

General case for $\alpha = 1$.

Remark 4.2. Let $\mathbf{x} = (x_1, \dots, x_n)$ be an equilibrium. When $\alpha = 1$, a simple observation is that (in paths as well as in cycles) if $x_i = 0$, $x_{i+1} > 0$ and $x_{i+2} > 0$, then $x_{i+3} = 0$.

The search for uniform-cost solutions is straightforward (no need to compute the determinant) and divides into three cases.

• If n=3k+2, there is a simple infinity of solutions $(x_1,x_2,0,x_1,x_2,0,\ldots,x_1,x_2,0,x_1,x_2)$, with $x_1\geq 0, x_2\geq 0$, and $x_1+x_2=\frac{3}{n+1}$. This includes $(\frac{3}{n+1},0,0,\frac{3}{n+1},0,0,\ldots,\frac{3}{n+1},0)$ and its symmetric $(0,\frac{3}{n+1},0,0,\frac{3}{n+1},0,\ldots,0,\frac{3}{n+1})$. The cost for all vertices is $x_1+x_2=\frac{3}{n+1}$. We can see that this means that $\alpha-1$ divides $det(M_{n,\alpha})$.

• When n=3k+1 or n=3k, there is a unique solution, respectively $(\frac{3}{n+2},0,0,\frac{3}{n+2},0,0,\ldots,\frac{3}{n+2})$ or $(0,\frac{3}{n},0,0,\frac{3}{n},0,\ldots,0,\frac{3}{n},0)$, which means that in both cases $det(M_{n,1})\neq 0$.

Still for $\alpha = 1$, the study of non-uniform-cost equilibria is similar to that for cycles. See below.

4.2. The Case When the Underlying Graph is a Cycle

We apply here the same argument as for paths: we build a new matrix

$$M_{n,\alpha}^* = \begin{pmatrix} 1 & \alpha & & & \alpha & -1 \\ \alpha & 1 & \alpha & & & -1 \\ & \ddots & \ddots & \ddots & & & -1 \\ & & \alpha & 1 & \alpha & & -1 \\ & & & \ddots & \ddots & \ddots & -1 \\ \alpha & & & & \alpha & 1 & -1 \\ 1 & 1 & \cdots & 1 & 1 & 1 & 1 & 0 \end{pmatrix}$$

and its corresponding linear system (9^*) .

Cycles and their determinants are more regular than paths, but no general pattern has been found for their determinants, roots, or solutions to (9^*) .

Rules 1, 2 and 3, as well as the sketch of the algorithm above, can be adapted to cycles. Conjecture 1 becomes:

Conjecture 2. For $n \ge 2$ and $\alpha < \frac{1}{2}$, we have $det(M_{n,\alpha}^*) \ne 0$; therefore there is a unique equilibrium (which has a uniform cost) in C_n .

Unlike what happens for paths, we can observe that in C_n , the mass distribution described by $x_i = \frac{1}{n}$, $1 \le i \le n$, is always a uniform-cost equilibrium. We sketch some results for $\alpha = \frac{1}{2}$ and $\alpha = 1$.

General case for $\alpha=\frac{1}{2}$. There is a simple infinity of equilibria with uniform cost when n is even, given by (x_1,x_2,\ldots,x_1,x_2) , with $x_1\geq 0, x_2\geq 0, x_1+x_2=\frac{2}{n}$. This includes $(0,\frac{2}{n},\ldots,0,\frac{2}{n})$ and $(\frac{1}{n},\ldots,\frac{1}{n})$. The cost of each vertex is $x_1+x_2=\frac{2}{n}$. When n is odd, the unique solution is with $x_i=\frac{1}{n}$.

General case for $\alpha = 1$. As for paths, it is straightforward to see that:

- If n=3k, there is a double infinity of solutions, $(x_1,x_2,x_3,\ldots,x_1,x_2,x_3)$, with $x_1\geq 0$, $x_2\geq 0$, $x_3\geq 0$ and $x_1+x_2+x_3=\frac{3}{n}$. This means that $(\alpha-1)^2$ divides $det(M_{n,\alpha}^*)$.
 - If n = 3k + 1 or 3k + 2, the only solution is with $x_i = \frac{1}{n}$.

Using Remark 4.2, one can see that non-uniform solutions are combinations of configurations of the type

$$(\dots 0, x, 0, 0, x, 0, x, 0, ax, (1-a)x, 0, bx, (1-b)x, 0, \dots),$$

with 0 < a < 1, $a \le b < 1$, and the sum of charges equal to 1.

4.3. The Case When the Underlying Graph is a Complete Bipartite Graph

We consider the complete bipartite graph $K_{p,q}$ with $p+q=n, p \geq q$, and a mass distribution $\mathbf{x}=(x_1,\ldots,x_p,x_{p+1},\ldots,x_{p+q})$ with r=1.

Using Rule 4 given above, we have $x_i = x_j$ for $1 \le i < j \le p$ and $x_k = x_\ell$ for $p+1 \le k < \ell \le p+q$. Let $a=x_1$ and $b=x_{p+1}$.

We start with the search for equilibria with uncharged vertices. We may assume that either a=0 (and $b=\frac{1}{q}$) or b=0 (and $a=\frac{1}{p}$). We can apply Rule 3 to determine when the equilibrium exists according to the value α . In the former case, the equilibrium with a=0 exists when $\alpha \geq \frac{1}{q}$. Similarly in the latter case, the equilibrium with b=0 exists when $\alpha \geq \frac{1}{p}$.

We see that if none of these two conditions on α is fulfilled, i.e., $\alpha < \frac{1}{p}$, then, since an equilibrium always exists, we must have a uniform equilibrium with no uncharged vertices.

Now we search for a uniform equilibrium with no uncharged vertices. By definition, we have $a+\alpha qb=b+\alpha pa$, i.e., $a(1-\alpha p)=b(1-\alpha q)$, and pa+qb=r=1. Since $a\neq 0$ and $b\neq 0$, we can consider two cases: (i) $1-\alpha p=1-\alpha q=0$, (ii) both $1-\alpha p$ and $1-\alpha q$ are nonzero.

- (i) If $1 \alpha p = 1 \alpha q = 0$, then p = q and the only condition remaining is $a + b = \frac{1}{p}$: there is an infinity of equilibria, given by $(a,b) = (a,\frac{1}{p}-a), 0 \le a \le \frac{1}{p}$, and the common cost is $\frac{1}{p}$.
 - (ii) If both $1 \alpha p$ and $1 \alpha q$ are nonzero, then $a = b \frac{1 \alpha q}{1 \alpha n}$.
- (1) $\frac{1}{p} < \alpha < \frac{1}{q}$. Then a and b have different signs, and no uniform equilibrium with no uncharged vertices exists.
 - (2) $\alpha < \frac{1}{p}$ or $\alpha > \frac{1}{q}$. If $p + q 2\alpha pq$ has the same sign as $1 \alpha p$ and $1 \alpha q$, then

$$a = \frac{1 - \alpha q}{p + q - 2\alpha pq}, \ b = \frac{1 - \alpha p}{p + q - 2\alpha pq}$$

gives the only uniform equilibrium, with common cost $\frac{1-\alpha^2pq}{p+q-2\alpha pq}$. Otherwise, we have to search for a non-uniform equilibrium.

Note that the case p = q = 1 gives the path P_2 , p = q = 2 gives the cycle C_4 , and q = 1 gives the star, see below.

Particular case of the star. The graph now is $K_{n-1,1}$.

- (1) If $x_n = 0$, i.e., only the center is uncharged, then $x_i = \frac{1}{n-1}$, $1 \le i \le n-1$, and necessarily $\alpha \ge \frac{1}{n-1}$. In this case, we have an equilibrium, which is uniform only for $\alpha = \frac{1}{n-1}$.
- (2) If all leaves are uncharged, then $x_n = 1$. This leads to an equilibrium whenever $\alpha \ge 1$, and this equilibrium is uniform for $\alpha = 1$.
- (3) If there is no uncharged vertex, then $b(1-\alpha)=a(1-(n-1)\alpha)$ and b+(n-1)a=1. If $\alpha=1$, then a=0 and b=1. If $\alpha=\frac{1}{n-1}$, then b=0 and $a=\frac{1}{n-1}$. These are two uniform equilibria but with uncharged vertices.

If $\alpha < 1$ and $\alpha > \frac{1}{n-1}$, then a and b have opposite signs and no uniform equilibrium exists.

If $\alpha > 1$ or $\alpha < \frac{1}{n-1}$, then a has the same sign as b. We obtain $a = \frac{1-\alpha}{n-2\alpha(n-1)}$ and $b = \frac{1-(n-1)\alpha}{n-2\alpha(n-1)}$. Both numbers are positive and yield a uniform equilibrium.

Summarizing for the star: if $\alpha < \frac{1}{n-1}$, there is one uniform equilibrium, with all vertices charged. For all $\alpha \geq \frac{1}{n-1}$, there is one equilibrium with the centre uncharged, which is uniform for $\alpha = \frac{1}{n-1}$. If $\alpha = 1$, there is one uniform equilibrium with all uncharged leaves. If $\alpha > 1$, there is one uniform equilibrium with all charged vertices and one non-uniform equilibrium with all uncharged leaves.

References

- [1] Fidaa Abed, José R Correa, and Chien-Chung Huang. Optimal coordination mechanisms for multi-job scheduling games. In *European Symposium on Algorithms*, pages 13–24. Springer, 2014.
- [2] Ehsan Aryafar, Alireza Keshavarz-Haddad, Michael Wang, and Mung Chiang. Rat selection games in hetnets. In *INFOCOM*, 2013 Proceedings IEEE, pages 998–1006. IEEE, 2013.
- [3] Baruch Awerbuch, Yossi Azar, Yossi Richter, and Dekel Tsur. Tradeoffs in worst-case equilibria. *Theoretical Computer Science*, 361(2-3):200–209, 2006.
- [4] Sayan Bandyapadhyay, Aritra Banik, Sandip Das, and Hirak Sarkar. Voronoi game on graphs. *Theoretical Computer Science*, 562:270–282, 2015.
- [5] Martin Beckmann, Charles B McGuire, and Christopher B Winsten. Studies in the economics of transportation. *The Economic Journal*, 67(265), 1957.
- [6] Dietrich Braess. Über ein paradoxon aus der verkehrsplanung. *Unternehmensforschung*, 12:258–268, 1968.
- [7] Ioannis Caragiannis, Michele Flammini, Christos Kaklamanis, Panagiotis Kanellopoulos, and Luca Moscardelli. Tight bounds for selfish and greedy load balancing. In Automata, Languages and Programming: 33rd International Colloquium, ICALP 2006, Venice, Italy, July 10-14, 2006, Proceedings, Part I 33, pages 311–322. Springer, 2006.
- [8] George Christodoulou and Martin Gairing. Price of stability in polynomial congestion games. *ACM Transactions on Economics and Computation (TEAC)*, 4(2):1–17, 2015.
- [9] George Christodoulou and Elias Koutsoupias. On the price of anarchy and stability of correlated equilibria of linear congestion games. In *Algorithms–ESA 2005: 13th Annual European Symposium, Palma de Mallorca, Spain, October 3-6, 2005. Proceedings 13*, pages 59–70. Springer, 2005.
- [10] George Christodoulou, Elias Koutsoupias, and Akash Nanavati. Coordination mechanisms. In *Proceedings of the 31st International Colloquium on Automata, Languages and Programming (ICALP)*, pages 345–357, 2004.
- [11] V Chvátal. On the computational complexity of finding a kernel, report crm300. *Université de Montréal, Centre de Recherches Mathématiques*, 1973.
- [12] Riccardo Colini-Baldeschi, Roberto Cominetti, Panayotis Mertikopoulos, and Marco Scarsini. When is selfish routing bad? the price of anarchy in light and heavy traffic. *Operations Research*, 68(2):411–434, 2020.
- [13] Riccardo Colini-Baldeschi, Roberto Cominetti, and Marco Scarsini. On the price of anarchy of highly congested nonatomic network games. In *Algorithmic Game Theory: 9th International Symposium, SAGT 2016, Liverpool, UK, September 19–21, 2016, Proceedings 9*, pages 117–128. Springer, 2016.
- [14] José R Correa and Nicolás E Stier-Moses. Wardrop equilibria. *Encyclopedia of Operations Research and Management Science*. *Wiley*, 2011.

- [15] Artur Czumaj and Berthold Vöcking. Tight bounds for worst-case equilibria. In *Proceedings of the 13th Annual ACM-SIAM Symposium on Discrete Algorithms*, pages 413–420, 2002.
- [16] Christoph Dürr and Nguyen Kim Thang. Nash equilibria in voronoi games on graphs. In *European Symposium on Algorithms*, pages 17–28. Springer, 2007.
- [17] Christoph Dürr and Nguyen Kim Thang. Non-clairvoyant scheduling games. In *International Symposium on Algorithmic Game Theory*, pages 135–146. Springer, 2009.
- [18] Martin Gairing, Thomas Lücking, Marios Mavronicolas, and Burkhard Monien. Computing Nash equilibria for scheduling on restricted parallel links. In *Proceedings of the 36th ACM Symposium on Theory of Computing (STOC)*, pages 613–622, 2004.
- [19] Michael R Garey and David S Johnson. *Computers and intractability*, volume 174. Freeman San Francisco, 1979.
- [20] Nicole Immorlica, Li Li, Vahab S. Mirrokni, and Andreas Schulz. Coordination mechanisms for selfish scheduling. In *Proceedings of the 1st International Workshop on Internet and Network Economics (WINE)*, pages 55–69, 2005.
- [21] Elias Koutsoupias and Christos Papadimitriou. Worst-case equilibria. In *Annual Symposium on Theoretical Aspects of Computer Science*, pages 404–413. Springer, 1999.
- [22] Samson Lasaulce and Hamidou Tembine. *Game theory and learning for wireless networks: fundamentals and applications*. Academic Press, 2011.
- [23] John F Nash Jr. Equilibrium points in n-person games. *Proceedings of the national academy of sciences*, 36(1):48–49, 1950.
- [24] Noam Nisan, Tim Roughgarden, Eva Tardos, and Vijay V Vazirani. *Algorithmic game theory*, volume 1. Cambridge University Press Cambridge, 2007.
- [25] Robert W Rosenthal. A class of games possessing pure-strategy nash equilibria. *International Journal of Game Theory*, 2:65–67, 1973.
- [26] Tim Roughgarden. The price of anarchy is independent of the network topology. In *Proceedings of the thiry-fourth annual ACM symposium on Theory of computing*, pages 428–437, 2002.
- [27] Tim Roughgarden. Intrinsic robustness of the price of anarchy. *Journal of the ACM (JACM)*, 62(5):32, 2015.
- [28] Tim Roughgarden and Éva Tardos. How bad is selfish routing? *Journal of the ACM (JACM)*, 49(2):236–259, 2002.
- [29] Andreas S Schulz and Nicolás E Stier Moses. On the performance of user equilibria in traffic networks. In *SODA*, volume 3, pages 86–87, 2003.
- [30] Petra Schuurman and Tjark Vredeveld. Performance guarantees of local search for multiprocessor scheduling. *Informs Journal on Computing*, 361(1):52–63, 2007.
- [31] Sachio Teramoto, Erik D Demaine, and Ryuhei Uehara. Voronoi game on graphs and its complexity. In 2006 IEEE Symposium on Computational Intelligence and Games, pages 265–271. IEEE, 2006.
- [32] Nguyen Kim Thang. \mathcal{NP} -hardness of pure Nash equilibrium in Scheduling and Connection Games. In *Proceedings of the 35th International Conference on Current Trends in Theory and Practice of Computer Science (SOFSEM)*, pages 413–424, 2009.

- [33] Adrian Vetta. Nash equilibria in competitive societies, with applications to facility location, traffic routing and auctions. In *Foundations of Computer Science*, 2002. *Proceedings. The 43rd Annual IEEE Symposium on*, pages 416–425. IEEE, 2002.
- [34] John Glen Wardrop. Road paper. some theoretical aspects of road traffic research. *Proceedings of the institution of civil engineers*, 1(3):325–362, 1952.
- [35] Zijun Wu, Rolf H Möhring, Yanyan Chen, and Dachuan Xu. Selfishness need not be bad. *Operations Research*, 69(2):410–435, 2021.