

Thermal and optical characterization of materials at high temperature

Léa Penazzi ^{(1),(2),*}, Vincent Schick ^{(1),(2)}, Yves Jannot ^{(1),(2)}, Olivier Farges^{(1),(2)}, Benjamin Remy^{(1),(2)}, Johann Meulemans^{(2),(3)}

(1) : Université de Lorraine, Laboratoire LEMTA, Vandoeuvre-lès-Nancy, France

- (2) : Laboratoire Commun CNRS Canopée
- (3) : Saint-Gobain Research Paris, Aubervillers, France

Workshop TREE

14-16 Nov 2022, Noisy-le-Grand



* lea.penazzi@univ-lorraine.fr



Thermal and optical characterization platform

Experimental facilities



Multi-spectral pyrometry and infrared thermography



- 6 cameras :

- 3 InSb Broad-band (1,5µm-5,5µm) of which 2 multi-spectral
- 1 EM-CCD (0,3µm-1,1µm)
- 1 InGas (0,8µm-2,5µm)
- 1 HgCdTe (8µm-9,5µm)

- 4 black bodies :

- Extended from -10°C to 100°C 10X10cm
- Extended from 20°C to 550°C 30X30cm
- With cavity from 20°C to 1600°C
- With cavity from 500 to 2600°C

- Spectrometry :

- 2 vari-spectra in visible and near IR
- 2 mini-spectrometers covering the range of vari-spectra
- Vacuum FT spectrometer, UV Vis IR ($\lambda \in [200 \text{ nm} 600 \mu \text{m}]$)
- Array spectrometers UV Vis NIR ($\lambda \in [200 \text{ nm} 2.5 \mu\text{m}]$)
- Integrating spheres Vis / IR
- Bidirectional reflection/transmission measurement bench






Characterization of thermal-physical properties




 3D thermal diffusivity measurement (X,Y,Z) from 20°C to 1500°C under vaccum, N₂ or Air (sample from 0,1 to 10mm thickness)






Heat capacity measurements by DSC from 20°C to 1600°C



 Thermal conductivity measurement by hot wire method from 20°C to 1500°C







Realization of custom-made devices for the thermal characterization of materials



- Measurement with variable hygrometry (bio-sourced materials)
- Thermal properties measurements of :
 - Super-insulating material (< 26 mW/m/K)
 - o Liquids
 - o Textile felts
 - Cosmetic products
 - Phase change materials ...
- Thermal properties measurements **under pressure**









Thermal and optical characterization platform

Examples of realization



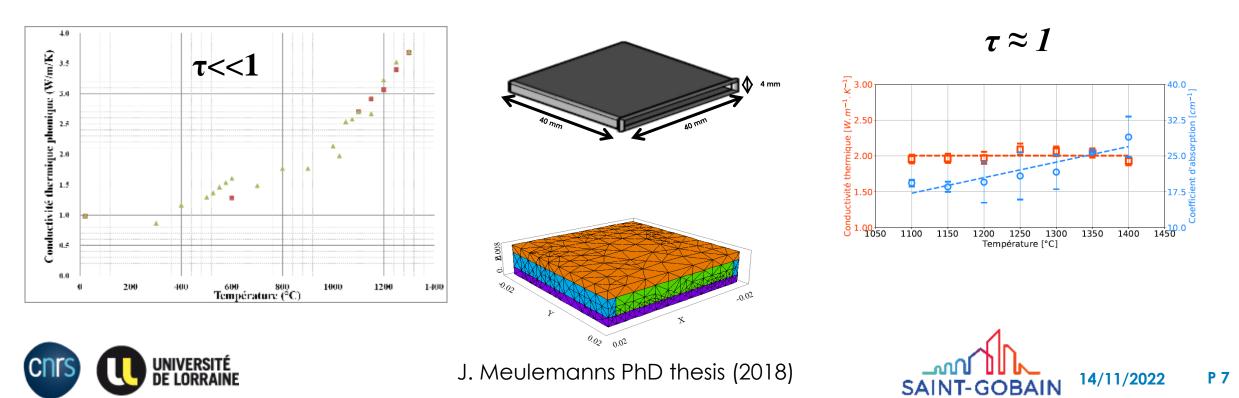
Thermal properties measurements at high temperature



Thermal conductivity of SiO₂-based semi-transparent liquid with flash method + calorimetry Need for appropriate modeling of coupled heat transfer

Semi-analytical approach

Deterministic approach (P₁)



Thermal properties measurements at high temperature

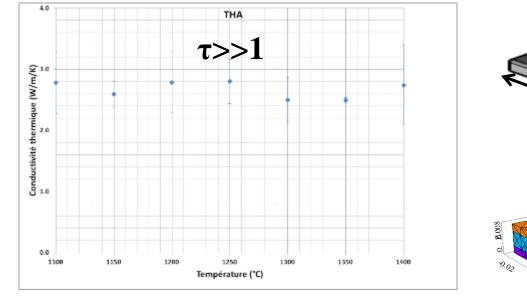


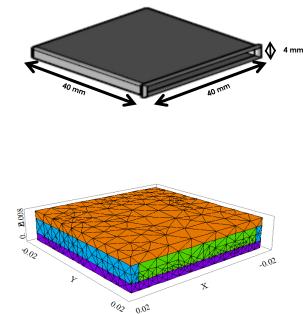
Thermal conductivity of SiO₂-based semi-transparent liquid with flash method + calorimetry

Need for appropriate modeling of coupled heat transfer

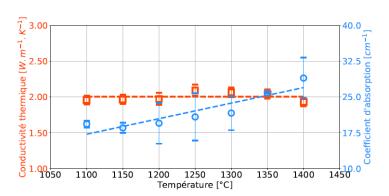
Semi-analytical approach

Deterministic approach (P₁)





 $\tau \approx 1$







J. Meulemanns PhD thesis (2018)

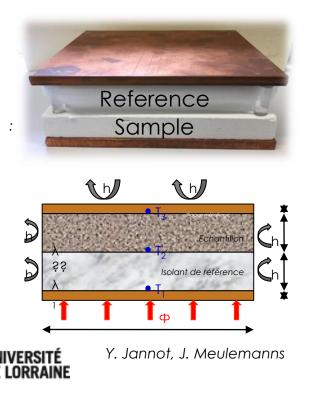
Technical insulating material \rightarrow 1000°C



Thermal conductivity of small samples of 15 X 15cm **Difficulty** : porous medium / heterogeneous /semi-transparency

- Steady state flux metric method
- Temperature / Temperature method

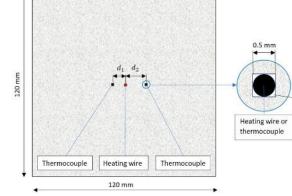
-



2 developed methods



High-temperature funace [Saint-Gobain website]







Insulating ceramic plates made of alumina (thickness : 100mm) [M. Schumann & L. San-Miguel, 2017]




Technical insulating material \rightarrow 1500°C



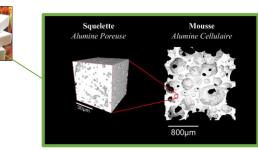
Difficulty : Modeling conductive-radiative heat transfer in heterogeneous media

L. Penazzi / O. Farges / Y. Jannot / B. Remy / V. Schick

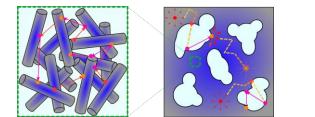



Silica foam (Up to 1200°C)





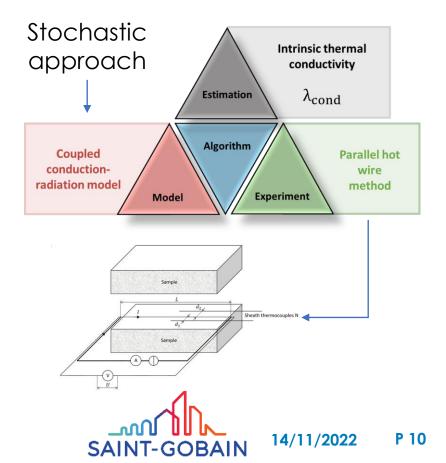
Alumina foam (Up to 1650°C-1800°C)





Equivalent homogeneous medium





Scattering

Reflection Conduction





Temperature measurement by multi and hyperspectral methods on opaque and semi-transparent materials

PhD thesis K. ENNASS (2021 - 2024) - Labcom project CANOPEE

B. Remy / V. Schick / J. Meulemans (SGR)



Heat trempering of **flat glass**

More accurate measurement of temperatures and heat fluxes during these processes

IVERSITÉ



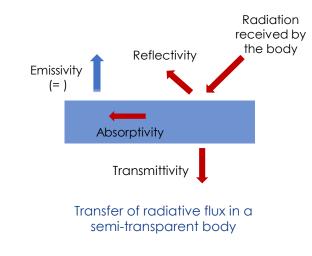
Automotive windshield forming

Reduction of energy consumption and associated carbon footprint



Mineral wool fiberization





Emissivité ε_{λ} ($\varepsilon_{\lambda} = \alpha_{\lambda}$) Project : Measurement above 1500°C



European project ESFR-SMART (WP2.5) + SIMPLE project on the MOX properties.

B. Remy / V. Schick / N. Chauvin (CEA)

Thermal conductivity of $(U,Pu)O_2$ nuclear fuel: taking into account the composition and microstructure of the material and the burn rate in the reactor.

PhD thesis P. BONEV (2020 - 2023) - Projet européen ESFR SMART / SIMPLE (Oct. 2022)


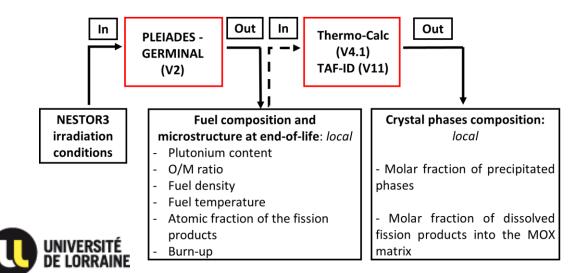
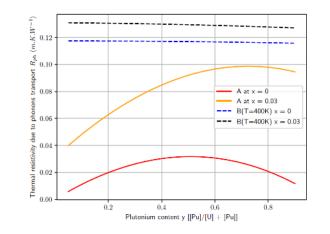


Figure 2 : Evolution radiale de la microstructure







Key points

Up to 1500°C :

- High temperature **metrology** and instrumentation
- Development of **coupled conductive-radiative models** → Estimation of intrinsic thermal

Challenges to overcome beyond 1500°C :

- Specific metrology and regulation equipments
- Enhanced difficulties to model the **coupling between different physics** phenomena :
 - Convection heat losses
 - o Radiation preponderant
 - Oxydation ...





properties of materials



Thank you for your attention, questions?

