

A generalized rational approximation of exponential integration (REXI) for massively parallel time integration

Martin Schreiber, Jed Brown

▶ To cite this version:

Martin Schreiber, Jed Brown. A generalized rational approximation of exponential integration (REXI) for massively parallel time integration. 2023. hal-04363335

HAL Id: hal-04363335 https://hal.science/hal-04363335

Preprint submitted on 24 Dec 2023

HAL is a multi-disciplinary open access archive for the deposit and dissemination of scientific research documents, whether they are published or not. The documents may come from teaching and research institutions in France or abroad, or from public or private research centers.

L'archive ouverte pluridisciplinaire **HAL**, est destinée au dépôt et à la diffusion de documents scientifiques de niveau recherche, publiés ou non, émanant des établissements d'enseignement et de recherche français ou étrangers, des laboratoires publics ou privés.



Distributed under a Creative Commons Attribution 4.0 International License

A GENERALIZED RATIONAL APPROXIMATION OF EXPONENTIAL INTEGRATION (REXI) FOR MASSIVELY PARALLEL TIME INTEGRATION

MARTIN SCHREIBER* AND JED BROWN[†]

6 Abstract. Solving partial differential equations (PDEs) is one of the most traditional tasks in scientific computing. In this work, we consider numerical solutions of initial value problems (IVPs) 8 problems partly or entirely given by linear PDEs and how to compute solutions with a method 9 we refer to as rational approximation of exponential integration (REXI). REXI replaces a typically 10 sequential timestepping method with a sum of rational terms, leading to the possibility to parallelize over this sum. Hence, this method can potentially exploit additional degrees of parallelization for 11 scaling problems limited in their spatial scalability to large-scale supercomputers. 12

The main contribution of this work lies in developing the "unified REXI" in which we show 13 14 algebraic equivalence to other methods developed up to five decades ago. Such methods cover, e.g., diagonalization of the Butcher table for implicit Runge-Kutta methods, Cauchy-contour integration-15based methods, and direct approximations. To our best knowledge, this is the first time of such a 1617 comparison and deep investigation of all these methods.

Finally, we will show the applicability of REXI to the nonlinear shallow-water equations on the 18 rotating sphere, including HPC results. While previous REXI studies have focused on exposing more 19 20 parallelism to enable faster time to solution, we also consider efficiency at prescribed accuracy and 21 find that diagonalized Gauss Runge-Kutta methods (formulated as REXI) are compelling highly 22 efficient methods.

23 Key words. Exponential integrators, rational approximation, parallel-in-time, Cauchy contour, 24 Butcher table, diagonalization

25AMS subject classifications.

1 2

3

4 5

1. Introduction. Time integration of IVPs is one of the most traditional tasks in 26scientific computing, having seen two centuries of research. The IVPs we are interested 27in are given entirely or partly by linear autonomous PDEs, which are ubiquitous in 28applications ranging from daily weather forecasting [11] to full waveform inversion 29 [43]. Integration of such systems is sequential in time using conventional methods such 30 as explicit and diagonally implicit Runge-Kutta [29, 21]: Without special structure 31 [20], the state at each stage is necessary to compute the next stage, either explicitly 32 or implicitly. The time step size is typically limited by stability and/or accuracy 33 requirements and the method is purely sequential in the time dimension. 34

With the desire to solve PDEs with ever-higher resolutions, the demands on high-35 performance computers (HPC) have increased. The steady and ongoing increase in 36

Submitted to the editors DATE.

Grenoble Alpes / Laboratoire Jean Kuntzmann / Inria, Grenoble, France (mar-*Univ. tin.schreiber@univ-grenoble-alpes.fr), Department of Informatics, Technical University of Munich, Germany (martin.schreiber@tum.de), https://www.martin-schreiber.info

[†]Department of Computer Science, University of Colorado, Boulder, USA (jed@jedbrown.org, https://jedbrown.org)

Funding: This project has received funding from the Federal Ministry of Education and Research and the European High-Performance Computing Joint Undertaking (JU) under grant agreement No 955701. The JU receives support from the European Union's Horizon 2020 research and innovation programme and Belgium, France, Germany, Switzerland.

Martin Schreiber gratefully acknowledges KONWIHR funding as part of the project "Parallel in Time Integration with Rational Approximations targeting Weather and Climate Simulations".

Jed Brown acknowledges support from the U.S. Department of Energy, Office of Science, Office of Advanced Scientific Computing Research, applied mathematics program. 1

M. SCHREIBER AND J. BROWN

HPC performance is provided almost exclusively by increased parallelism; increasing 37 38 resolution in space (spatial scalability) can be solved in the same amount of time per time step, but the wallclock time to simulate for a fixed physical duration increases due 39 to the increasing number of time steps to satisfy the Courant-Friedrichs-Lewy (CFL) 40constraint [9] for transport phenomena. Consequently, refinement to increase accuracy 41 on a transient physical problem is always a scaling challenge, and many applications 42 are unable to increase spatial resolution without sacrificing external timelines such as 43 IPCC assessment reports [6] or design/manufacturing timelines. Parallelism in the 44 time dimension is seen as an opportunity to utilize greater parallelism to meet strin-45gent simulation timelines. The Rational Approximation of Exponential Integration 46(REXI) family of methods, which we briefly explain next, are a promising candidate 47 for hyperbolic PDEs. Consider a linear autonomous PDE given by $\frac{\partial \mathcal{U}(t)}{\partial t} = \mathcal{L}\mathcal{U}(t)$ with $\mathcal{U}(t)$ the current state and \mathcal{L} a linear differential operator. Discretizing state 48 49 variable and operator in space leads to 50

51 (1.1)
$$\frac{\partial U(t)}{\partial t} = LU(t)$$

with L the discrete linear operator and U(t) the discrete state variables at time t. Solving such IVPs have been intensively studied over the last decades with various approaches, and one of the direct methods is the application of an exponential integration

56 (1.2)
$$U(t + \Delta t) = \exp(\Delta tL)U(t)$$

with the solution U(t) at time t. We want to emphasize that no time discretization has been introduced and that the only approximations are related to space. The REXI method exploits the feature that $\exp(\Delta tL)$ only needs to be approximated within a spectrum related to time step size Δt and the spectrum of L. In the present work, we can express a variety of different time integration methods by what we refer to as the "unified REXI" formulation given by

63 (1.3)
$$U(t + \Delta t) \approx \gamma U(t) + \underbrace{\sum_{n=1}^{N} \beta_n (\Delta t L - \alpha_n)^{-1} U(t)}_{\text{Parallelization}}$$

with the time step size given by Δt , and (typically) complex valued REXI coefficients α_n , β_n and real-valued γ is a new generalization that we will use in the following sections. The remainder of this work investigates different ways to infer these REXI coefficients and their relation to a class of Runge-Kutta methods. Based on this, we will study their numerical properties in the linear and nonlinear context.

69 2. Related Work.

2.1. Exponential integration. Exponential integration methods are formu lated for nonlinear systems factored as

72 (2.1)
$$\frac{\partial U(t)}{\partial t} = LU(t) + N(U(t)),$$

where the linear part L is intended to capture the "fast" dynamics and N is the remaining nonlinear part. An exact ansatz for advancing this split equation over a

 $\mathbf{2}$

75 finite time interval is given by

76 (2.2)
$$U(t+\Delta t) = \exp(\Delta tL)U(t) + \int_0^{\Delta t} \exp((\Delta t - \tau)L)N(U(t+\tau))d\tau$$

In this form, the linear parts are integrated precisely by an exponential function, hence overcoming potential stiffness challenges caused by the linear parts. Due to this advantageous property, the interest in these exponential integrators has steadily increased over the last decades (see, e.g., [25, 19]) where various approaches have been taken to approximate the integral of the nonlinearities. One of the most commonly known approximations of the integral is, e.g., given by (see [10])

83 (2.3)
$$U(t + \Delta t) = \varphi_0(\Delta tL)U(t) + \Delta t\varphi_1(\Delta tL)N(U(t))$$

where we used the notations $\varphi_0(Z) = e^Z$ and $\varphi_1(Z) = \frac{e^Z - I}{Z}$. We skip further examples for discretized exponential integrator formulations and only like to point out the φ functions to be omnipresent in higher-order exponential integration methods, which is generally given, e.g., by

88 (2.4)
$$\varphi_{i+1}(Z) = (\varphi_i(Z) - \varphi_i(0)) Z^{-1} \text{ for } i \ge 0.$$

An investigation of all different varieties of discretizations of exponential integra-89 tors incorporating the nonlinearities is beyond the scope of this work, and we continue 90 91 on the linear parts. These linear parts can be either given by full linear PDEs or by time integrating only a part of linear PDEs where the underlying requirement of time 92integration results in problems of the form $U(t+\Delta t) = \varphi_0(\Delta tL)U(t) = \exp(\Delta tL)U(t)$. 93 In contrast to state-of-the-art time integration methods, which are used in operational 94 codes, exponential integrators for linear operators avoid any time-discretization er-95 rors. However, the computational complexity can be tremendous and triggered the 96 development of various ways to tackle this challenge [25]. We will briefly summarize 97 the ones recently researched, namely based on Krylov subspaces and REXI. 98

The exponential can be approximated using Krylov subspace solvers (see [26, 99 39, 40, 8) where we see polynomial approximations (e.g., based on Chebyshev) as 100 a subclass of them. The advantage of such methods is their simplicity – assuming 101 the Krylov solver framework given – since only vector multiplications with the linear 102 operator are required. However, the potential drawbacks of Krylov subspace solvers 103 104 are their inherent property of sequential iterations over the Krylov subspace, hence not providing ways to exploit additional degrees of parallelization. An alternative is 105to use the REXI method, which will be discussed in the next section in further detail. 106

2.2. REXI. The particular way to evaluate the φ functions in the present work 107 is strongly related to Padé approximations, which can be used as a first instance to 108 approximate the φ functions. This approximation is most naturally related to how 109 all Runge-Kutta formulations, e.g., based on the Butcher table, can be formulated for 110 111 linear autonomous operators. However, higher-order polynomials in the denominator also make the development of solvers for such Padé approximations more challenging, 112113and a partial fraction decomposition can be used. This well-known decomposition transforms a higher-order Padé approximation into a sum of lower-order terms, which 114 can eventually be used to develop solvers parallelized over all terms. Although not 115being explained in the context of Padé approximations, REXI methods using the 116 partial fraction decomposed form have been developed in different contexts. They 117

can be interpreted as a Padé approximation, which is why they are mentioned in this context.

In what follows, we will provide an overview of different methods, which can all 120 be phrased in REXI form. One of the earliest REXI formulations for hyperbolic PDE 121time integrators is related to the Laplace transformation (cf. [23, 7]). Here, the PDE is 122 transformed with the Laplace operator, where the backward transform is conducted 123 with a Cauchy Contour integral. This transformation can be again related to an 124 exponential integration scheme, namely to the Cauchy Contour method mentioned 125below, see also [41]. More recently, time integration based on Laplace transformations 126with a circle-based Cauchy contour integration have been more intensively studied 127in [28] with ODEs, in particular filtering properties. However, it needed a more 128 extensive (community) effort to develop other, e.g., higher-order methods around 129 them, as has been extensively the case for exponential integration methods. This lack 130of advancements with the REXI Laplace transform is also why we only concentrate 131 on exponential integration-based formulations. We want to point out that the same 132approaches could also be taken from the Laplace transform perspective. 133

Another way to infer REXI coefficients originates from the REXI method based on Gaussian basis functions originally developed in [18], which only targets purely oscillatory problems (hence L has only imaginary or zero eigenvalues). This method also showed excellent properties regarding the wallclock-time vs. error for the linear shallow-water equations on the plane (see [33]) and on the rotating sphere [32, 34].

Although initially developed for analytical reasons, the Cauchy contour integra-139 140 tion method can indeed be used for REXI time integration. As pointed out above, one of the first times this has been used as a REXI-like method was with the Laplace trans-141formations. However, exponential formulations (see Eq. 2.2) provide a more direct 142 and substantial established way to integrate in time. Here, the property of φ_i being 143an analytical function plays a fundamental role in the Cauchy contour integration 144method as well as the exponentially fast converging trapezoidal rule to approximate 145146 the contour [41]. This method has already been used in different works: The approximation of $\varphi_i(x)$ evaluations on scalar values has been used in various works to 147overcome singularities of $\varphi_{i>0}$ singularities at the origin, see, e.g., [5]. It has been 148 used mainly for parabolic problems [35], also pointing out the potential of paralleliza-149tion for the first time, as well as using a Carathéodory-Fejér method [31]. Regarding 150real applications, it was applied to nonlinear shallow-water equations on the rotating 151sphere [34], providing improved wallclock time-to-solution by using an enlarged and 152shifted contour to avoid numerical cancellation errors. 153

2.3. Parallel-in-time. Overcoming the wallclock time limitations of simula-154tions, which cannot be accomplished by any further increase of parallelization in 155the spatial dimension, is the main focus of the parallel-in-time algorithms. Here, two 156different types of approaches exist: (a) minimally-invasive methods that take existing 157time integration methods and incorporate them into an iterative-in-time correction 158scheme (see, e.g., Parareal [22] and PFASST [24]); and (b) invasive methods that 159replace an existing time stepping with one that works entirely differently. Very often, 160one likes to use a combination of these approaches to enhance the convergence speed 161 of the correction scheme in time. REXI is an invasive parallel-in-time algorithm (see 162163 [33]) since it requires efficient complex-valued solvers for each REXI term.

164 **3. Unified REXI formulation.** We start directly with the REXI formulation 165 which will provide a standard fundament for the different variants to infer REXI 166 coefficients. Given a discrete linear operator L, we can use an eigendecomposition 167 $L = Q\Lambda Q^{-1}$ with the eigenvectors stored in the columns of Q and the eigenvalues 168 placed correspondingly on the diagonal of Λ .

169 (3.1)
$$\frac{\partial U(t)}{\partial t} = LU(t) = Q\Lambda Q^{-1}U(t)$$

170 where Q and Λ are the matrices with the eigenvectors and eigenvalues on the diagonal,

respectively. In terms of the characteristic variable $u = Q^{-1}U$ and due to diagonalonly Λ , we get independent equations of the form

173
$$\frac{\partial u_i(t)}{\partial t} = \lambda_i u_i(t)$$

with λ_i the individual Eigenvalues on the diagonal of Λ . In characteristic variables, the unified REXI formulation (1.3) becomes

176 (3.2)
$$u_i(t + \Delta t) \approx \gamma u_i(t) + \sum_{n=1}^N \beta_n (\Delta t \lambda_i - I \alpha_n)^{-1} u_i(t).$$

Since each component u_i is decoupled, we can freely drop the subscript. For the purpose of time integration, the linear operator L is completely described by its eigenvalues λ , where imaginary components $\Im(\lambda)$ represent oscillation and negative real values $\Re(\lambda) < 0$ describe a diffusive/damping behavior. Note that substituting $\lambda = 1, t = 0, \Delta t = x, u(0) = 1$ in (3.2) yields $\exp(x) = \gamma + \sum_n \beta_n (x - \alpha_n)^{-1}$, which provides intuition as a sum of rational functions.

3.1. Exploiting symmetry of coefficients. We note that it is possible to reduce the workload by a factor of two for real-valued operators L when the poles α consist of complex conjugate pairs (see, e.g., [23, 18]). This optimization does not change the relative performance of the methods we consider here, so for simplicity, we do not apply it.

3.2. REXI-derived higher-order φ forms. Particular higher-order exponential time integrators such as (2.3) require evaluations of higher-order $\varphi_{i|i>0}$. REXI coefficients for these functions are so far computed with methods tailored to them, see [18, 32]. We briefly present an new alternative way to compute them which is easily applicable. Given REXI coefficients for

$$\varphi_i(x) \approx \gamma + \sum_n \beta_n (x - \alpha_n)^{-1}$$

188 we can compute higher-order REXI approximations with

189
$$\varphi_{i+1}(x) = \frac{\varphi_i(x) - \varphi_i(0)}{x} = \frac{\gamma + \sum_n \frac{\beta_n}{x - \alpha_n} - \varphi_i(0)}{x}$$

190
$$=\sum_{n} \left(\frac{\beta_{n}}{\alpha_{n}(x-\alpha_{n})}\right) + \frac{1}{x} \left(\underbrace{\sum_{n} \left(-\frac{\beta_{n}}{\alpha_{n}}\right) + \gamma - \varphi_{i}(0)}_{=0}\right) = \sum_{n} \frac{\frac{\beta_{n}}{\alpha_{n}}}{x-\alpha_{n}}.$$

191 The cancellation of the terms is a consequence of the stationary modes which require 192 $\sum_{n} \left(-\frac{\beta_n}{\alpha_n}\right) + \gamma = \varphi_i(0)$. Note that this leads to different coefficients compared to 193 tailored computations.

3.3. Linear solvers for REXI terms. Efficient solvers are required for each 194 195REXI term. Over the last decades, this efficiency aspect turned out to be a very challenging task. E.g., in the context of shallow-water equations, this results in the 196 original Helmholtz problem (rather than a backward Euler time step) where it is 197 known that no off-the-shelf solvers such as GMRES and multigrid methods work in 198 a highly-scalable way (see, e.g., [12]). This is ongoing research, and in the present 199 work, we are using solvers developed in spherical harmonics formulations, hence a 200 solver tailored particularly to one PDE problem. 201

4. **REXI methods.** These sections cover various ways to infer REXI coefficients, which represent, from our point of view, the most interesting cases. The goal is not to show all methods in great detail but their fundamental properties.

Although we present methods in characteristic form (3.2), the proposed methods also hold in system form (1.3). In the following, we will use the error

207 (4.1)
$$e(z) = \left| \gamma + \sum_{n} \beta_n (z - \alpha_n)^{-1} - \exp(z) \right|$$

to compute the deviation from $\varphi_0(z) = \exp(z)$ with $z = \lambda \Delta t$ denoting the point on the complex plane to evaluate. Since approximating diffusive problems is relatively straightforward, we focus on purely oscillatory problems with $\lambda \in i \mathbb{R}$. The REXI methods we consider have complex-conjugate poles α , thus $e(z) = e(\bar{z})$ and so we only plot errors for $\Im[z] \ge 0$.

4.1. B-REXI: Butcher/Bickart. A Butcher table [2] provides a canonical representation of *s*-stage Runge-Kutta methods [29, 21] in terms of a matrix $A \in \mathbb{R}^{s \times s}$ and completion vector $b \in \mathbb{R}^s$, with $c = A\mathbf{1}$ determining the abscissa (which we will see are related to REXI poles and $\mathbf{1}$ is a column vector of ones). The coefficients are selected to achieve the desired order of accuracy and stability properties as well as solution procedure, such as explicit, diagonally implicit, and fully implicit.

For fully nonlinear and non-autonomous ODEs $\frac{\partial u}{\partial t} = f(t, u)$, a Runge-Kutta method in Butcher form requires solving a system of stage equations

221 (4.2)
$$y_s = u_n + \Delta t \sum_{j=1}^{S} A_{sj} f(t + c_j \Delta t, y_j), \quad i = 1, ..., S$$

and evaluating the completion formula $u_{n+1} = u_n + \Delta t \sum_{j=1}^{S} b_j f(t + c_j \Delta t, y_j)$. Here, Δt is the time step size, and $\mathbf{y} = \{y_j\}_{j=1}^{S}$ is the vector of stage solutions. For linear autonomous equations, we can choose characteristic variables, in which case $f(t, u) = \lambda u$, and the stage equations (4.2) reduce to $\mathbf{y} = \mathbf{1}u + \Delta t \lambda A \mathbf{y}$ and

226 (4.3)
$$u_{n+1} = \underbrace{\left[1 + \Delta t \lambda b^T (I - \Delta t \lambda A)^{-1} \mathbf{1}\right]}_{R(\Delta t \lambda)} u_n,$$

227 where we have identified the stability function $R(z) \approx \exp(z)$.

4.1.1. Derivation. We now show that unified REXI is algebraically equivalent to Runge-Kutta methods with a diagonal Butcher matrix A, starting with a decomposition inspired by the solution method developed independently by [3, 1]. Given an eigendecomposition $A = EDE^{-1}$ (which exists for the collocation methods we will consider [16]), we can rewrite (4.3) as

233 (4.4)
$$u_{n+1} = \left[1 + \Delta t \lambda b^T E (I - \Delta t \lambda D)^{-1} E^{-1} \mathbf{1}\right] u_n.$$

7

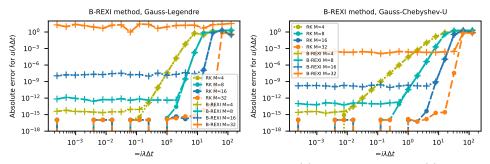


FIG. 4.1. Error studies for the B-REXI method with (a) Gauss-Legendre and (b) Chebyshev quadrature points for the error given in Eq. (4.1). Each color refers to the same number of stages, marked to B-REXI or RK form. The non-diagonalized version provides significantly better results compared to the diagonalized version. In particular, results with B-REXI using 32 or more stages suffer from significant defects in the solution.

234 With $W = \text{diag}(E^{-1}\mathbf{1})^{-1}$, we may transform to

235 (4.5)
$$u_{n+1} = \left[1 + \Delta t \lambda \underbrace{b^T E W^{-1}}_{\tilde{b}^T} (I - \Delta t \lambda D)^{-1} \underbrace{W E^{-1} \mathbf{1}}_{\mathbf{1}}\right] u_n,$$

which is a diagonal Runge-Kutta method with A replaced by D and the original completion vector b replaced by \tilde{b} . Rewriting this to a REXI form leads to

$$u_{n+1} = u_n + \Delta t \tilde{\boldsymbol{b}}^T \left(- (\Delta t D)^{-1} \right) \left(I + (\Delta t \lambda D - I)^{-1} \right) \mathbf{1} u_n$$

238 (4.6)
$$= \underbrace{\left(1 - \tilde{\boldsymbol{b}}^T D^{-1} \mathbf{1} \right)}_{\gamma} u_n + \underbrace{\left(- \tilde{\boldsymbol{b}}^T D^{-2} \right)}_{\beta^T} \left(\Delta t \lambda - \underbrace{D^{-1}}_{\operatorname{diag}(\alpha)} \right)^{-1} \mathbf{1} u_n.$$

Equation 239 Finally, we can write this in the unified REXI formulation (1.3) with

$$\begin{array}{ll} \underline{240}\\ \underline{241} \end{array} (4.7) \qquad \gamma = 1 - \tilde{\boldsymbol{b}}^T D^{-1} \mathbf{1} \qquad \beta^T = -\tilde{\boldsymbol{b}}^T D^{-2} \qquad \alpha = \operatorname{diag} \left(D^{-1} \right). \end{array}$$

We have derived a transformation from implicit RK method with nonzero eigenval-242 ues to REXI form with the same stability function. Given a REXI method, one 243 can construct an equivalent diagonal RK method (with complex coefficients) via 2.44 $D = \operatorname{diag}(\alpha)^{-1}$ and $\tilde{\boldsymbol{b}}^T = -\beta^T D^2$. Note that a conventional Butcher table A, \boldsymbol{b}^T 245is not uniquely determined by this procedure. We remark that standard techniques 246for analyzing Runge-Kutta methods can readily be applied to REXI methods. This 247includes barriers such as Theorem 4.3 of [20], which establishes that diagonal (parallel) 248RK methods can be no more than second order accurate for nonlinear problems. 249

4.1.2. Error studies. We choose the Gauss-Legendre and Chebyshev quadra-250ture points for the error studies, with results given in Figure 4.1. We can observe 252that increasing the number of stages in the non-diagonalized version (using a dense Butcher table) always improves accuracy per stage. In contrast, B-REXI accuracy 253254degrades when too many stages are used, becoming apparent beyond 8 stages. This effect is related to ill-conditioning that can be interpreted via the condition number 255of the eigenbasis E that effects diagonalization (4.5) or via the 1-norm of the com-256pletion vector $\tilde{\boldsymbol{b}}$, as shown in Figure 4.2. Note that completion vectors must sum 257to 1 so $\|\boldsymbol{b}\|_1 = 1$ is optimal (and indeed holds for the original completion vector \boldsymbol{b}); 258

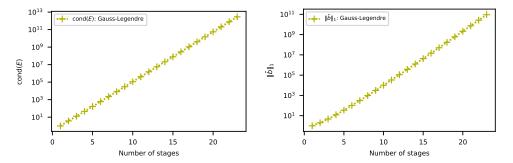


FIG. 4.2. Condition number of the eigenbasis E for the B-REXI method on Gauss-Legendre collocation points (left) and 1-norm of completion vector $\tilde{\mathbf{b}}$ for the diagonalized method (right). The rounding errors incurred by the exponential growth precludes use of this approach for many stages.

a large 1-norm indicates the existence of large positive and negative entries, leading
to cancellation errors. Despite this downside, the numerical experiments of §6 will
show that these B-REXI (diagonalized Gauss Runge-Kutta) methods with lower stage
counts are remarkably efficient compared to the other (better-conditioned) families.

263 **4.1.3.** Relation to Crank-Nicolson. Since this will be relevant for the results 264section, we would like to show the relation between the B-REXI approximation with a single pole using the Gauss-Legendre quadrature using just a simple pole (centered 265at the interval). This will lead to the terms $\gamma = -1$, $\alpha = 2$ and $\beta = -4$ which 266 yields the REXI approximation $\exp(x) \approx -1 + \frac{-4}{x-2} = \frac{1+\frac{1}{2}x}{1-\frac{1}{2}x}$ with the equation on the 267 right hand side matching the Crank-Nicolson formulation. This REXI approximation 268with a single term resembles the Crank-Nicolson formulation with a midpoint rule 269(forward Euler on nominator and backward Euler on denominator for $x = \Delta t L$ and a 270half-time step size). This will explain that later numerical results with B-REXI match 271the Crank-Nicolson method. Using more REXI poles will result in even higher-order 272273approximations.

4.2. T-REXI: Terry's Rational Approximation of the Exponential Integrator. The approach which we will refer to as T-REXI was introduced in [18]. Several steps are required to gain the α and β coefficients. Since these steps account for the computational workload and the properties, we briefly describe the derivation, including a discussion on the advantages and limitations of this method.

4.2.1. Derivation. The first step consists of an approximation of a Gaussian basis function $\psi_c(x)$ as follows:

281 (4.8)
$$\psi_h(x) = (4\pi)^{-\frac{1}{2}} e^{-x^2/(4h^2)} \approx Re\left(\sum_{k=-W}^W \frac{\omega_k}{i\frac{x}{h} + (\mu + ik)}\right)$$

Using W = 11, hence L = 2W + 1 = 23 terms in total, is sufficient for an accurate approximation up to numerical double precision (see [18]). The advantage of this representation is an efficient representation of the Gaussian basis function in Fourier space. The proxy with the Gaussian basis function allows for computing the coefficients ν_k for an approximation of an oscillatory function within an approximate range

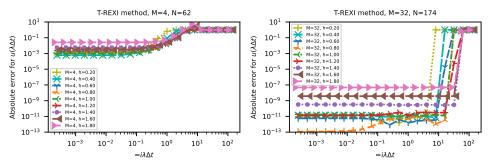


FIG. 4.3. Error studies for the T-REXI method for different M and h values. M relates to the number of Gaussian functions via 2M+1 to approximate an oscillation with N = 2(2M+L) number of REXI terms. Left image: We can observe a very high error for a low number of Gaussian basis bumps, which cannot be improved by changing h. Right image: Using significantly more Gaussian functions leads to significant improvements. In particular, we observe that optimal values for h influence the quality of the approximation. An optimum can be observed for $h \approx 0.8$.

287 $x \in [-Mh; Mh]$ in Fourier space, yielding

288 (4.9)
$$\exp(ix) \approx \sum_{k=-M}^{M} \nu_k \psi_h(x+kh).$$

289 Both steps are then combined, resulting in the approximation

290 (4.10)
$$Re\left(\exp(ix)\right) \approx \sum_{n=-M-W}^{M+W} Re\left(\beta_n^{Re}(ix+\alpha_n)^{-1}\right)$$

where we only showed the Re one. We combine Re and Im to the form

292 (4.11)
$$\exp(ix) \approx \sum_{n=-M-W}^{M+W} \beta_n (ix - \alpha_n)^{-1}$$

eventually leading to the REXI formulation with $\gamma = 0$, but x related directly to the imaginary value on the complex plane. So far, we only targeted the φ_0 function, and we like to point out that this method can also be used to approximate other φ_i terms (see [18]) or directly with the REXI coefficients (see §3.2). We want to emphasize that this approximation was derived only for purely oscillatory functions and, hence, does not include approximations with non-zero real eigenvalues components.

4.2.2. Error studies. We investigate the errors of the T-REXI method in Fig-299ure 4.3. On the left image, we can observe that we need a minimum number of 300 Gaussian basis functions to approximate the oscillations. The right image shows ex-301 ceptionally accurate results for $h \approx 0.8$ in the range $x \in [0; 10]$ and a rather large 302 region of accuracy of about $e(x = 128) < 10^{-11}$. Other figures (not included) show 303 that increasing M leads to a linear increase of the size of the region of high accuracy 304 (see [18]) with an optimum value of $h \approx 0.8$. For the remainder of this work, we will 305 use $h \approx 1.0$ as a compromise between accuracy and total workload. 306

4.3. CI-REXI: Cauchy Contour Integral method. Cauchy Contour Inte gral (CI) methods offer an alternative way to infer the REXI coefficients (see e.g.
 [42, 4, 34]). We start with the general CI equation given by

310 (4.12)
$$g(x) = \frac{1}{2\pi i} \oint_{\Gamma} \frac{g(z)}{z - x} dz$$

where g(x) is one of the analytic φ_i functions (2.4), Γ the contour enclosing the eigenvalue λ for ODEs and all eigenvalues on the diagonal of Λ for PDEs.

4.3.1. REXI Derivation. Regarding the contour, we can use different approaches. In what follows, we used parametrized contours $\Gamma = \{\sigma(w) | w \in [0; 1]\}$ with the contour function $\sigma(w) : \mathbb{R} \to \mathbb{C}$. Using integration by substitution and the contour function, we obtain

317 (4.13)
$$g(x) = \frac{1}{2\pi i} \oint_0^1 \frac{g(\sigma(w))}{\sigma(w) - x} \sigma'(w) dw = \oint_0^1 \frac{i(2\pi)^{-1} g(\sigma(w)) \sigma'(w)}{x - \sigma(w)} dw.$$

Using the trapezoidal rule, which is exponentially fast converging on periodic boundaries (see [41]) with N trapezoidal points in total, we obtain

320 (4.14)
$$g(x) \approx \frac{1}{N} \sum_{n=1}^{N} \frac{i(2\pi)^{-1} g(\sigma(w_n)) \sigma'(w_n)}{x - \sigma(w_n)}$$
 with $w_n = \frac{n}{N}$.

Again, we can infer a unified REXI formulation (1.3) by setting

322 (4.15)
$$\alpha_n = \sigma(w_n) \qquad \beta_n = \frac{ig(\sigma(w_n))\sigma'(w_n)}{N2\pi} \qquad \gamma = 0.$$

An ellipse contour is given by $\sigma(w) = R_x \cos(iw2\pi) + iR_y \sin(iw2\pi) - \mu$ with μ related to the center of the ellipse. This leads to the coefficients

325 (4.16)
$$\alpha_n = R_x \cos(iw2\pi) + iR_y \sin(iw2\pi) - \mu$$

326 (4.17)
$$\beta_n = \frac{i}{N} \exp(\sigma(w)) \left(-R_x \sin(iw2\pi) + iR_y \cos(iw2\pi)\right)$$

A study of all kinds of contour shapes (rectangle, bean, polygonal shapes, etc.) is beyond the scope of this work. In the next section, we will mainly focus on the circle to show interesting characterizations and use the ellipse for numerical studies to show its superiority to another REXI method. In the following, we will refer to the special case of a circle as CI-REXI and to the ellipse case as CI-EL-REXI.

4.3.2. Characterization and numerical issues. Next, we characterize the REXI terms, referred to as the β characterization, with an overview in Figure 4.4. We remind the reader that REXI approximates functions with a linear combination of rational basis functions. Depending on the placement of these functions (related to α_n) and the weighting of each basis (related to β_n), we have three different cases:

a) Obsolete REXI terms: Contours $Re(\sigma(x)) \to -\infty$ relating to areas of the contour in the distant negative real axis on the complex plane have exponentially fast decaying β coefficients, hence $\lim_{\sigma\to-\infty}\beta_n = \lim_{\sigma\to-\infty}\frac{i\exp(Re(\sigma(w_n)))\sigma'(w_n)}{N2\pi} = 0$. Once a particular β_n coefficient undershoots a threshold ϵ_{β} , the corresponding REXI term can be removed if $\beta_n < \overline{\epsilon}_{\beta}$ and $\overline{\epsilon}_{\beta} = \epsilon_{\beta}/N$. The last equation incorporates that a higher numerical resolution results in smaller values of the β weights.

b) Regular REXI terms: This characterization refers to those REXI terms that can be incorporated in the approximation in a useful way.

c) Cancellation-prone REXI terms: These terms are related to the contour Re $(\sigma(x)) \rightarrow +\infty$. Approximating the exp function in the far distance to the right of the origin leads to exponentially increasing the β values. An oscillatory function is also parallel to the imaginary axis, which is approximated. Both effects lead to

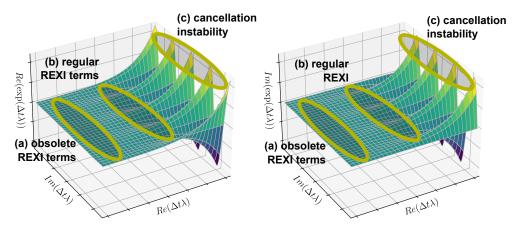
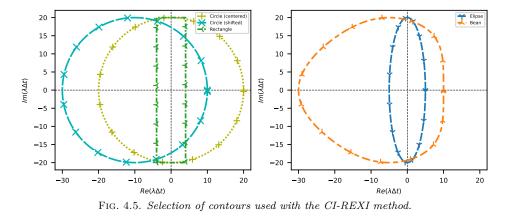


FIG. 4.4. Complex plane for the real (left image) and imaginary (right image) value of $\exp(x)$. We highlight the different areas related to the different β characterizations.



very large positive and negative numbers, resulting in severe cancellation errors in this region. Consequently, this region should be avoided.

351Examples of different contours are provided in Figure 4.5. Each contour targets a particular problem. The circle can be used for the approximation of a small spectral radius $\lambda \Delta t < 10$. Once requiring a larger approximation along the imaginary axis, the 353 radius cannot be enlarged without sacrificing accuracy due to cancellation errors in 354 β_n , see (c) above. This can be avoided by enlarging the radius and choosing the value 355 μ , hence shifting the circle, to exclude a contour across areas with Re(x) > 10, which 356leads to the shifted circle. Other contours are, e.g., given by the ellipse or rectangle 357 targeting the approximation of a spectrum on or close to the imaginary axis and 358 the bean contour targeting an approximation of diffusive and oscillatory problems. 359 Studies about these contours are beyond the scope of this work and we will focus on 360 the (shifted) circle and ellipse throughout the remainder of this paper. 361

4.3.3. Error studies. We conduct error studies using the shifted circle CI-REXI method. The first study is based on a circle centered at the origin, with studies for different radii. The second is for a circle which is shifted to overcome problems related to the cancellation effects (see (c) above).

Results are given in Figure 4.6 with plots based on a fixed number of N = 256

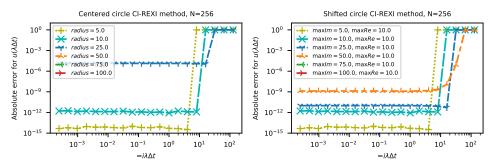


FIG. 4.6. Error studies for the centered circle (left) and shifted circle (right) CI-REXI method. The centered circle suffers from cancellation effects for large radii, whereas the shifted circle limits these effects. In particular, for a larger imaginary spectrum to be approximated, adding more REXI poles leads to improved accuracy, which is not the case for the centered circle CI-REXI method.

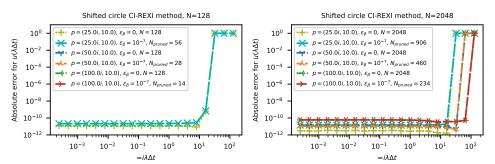


FIG. 4.7. Error studies for the shifted circle with N = 128 REXI poles (left) and N = 2048 REXI poles (right) with different ϵ_{β} pruning values. We can observe significant reductions in the number of required REXI poles.

REXI poles. We can observe that the errors significantly increase for the centered circle once the radius exceeds a certain threshold. In particular, errors for a larger radius – including a larger spectrum on the imaginary axis – are outside the plotting range. The results for using a higher number of REXI poles do not significantly improve the results. Using a shifted and enlarged circle, we can gain improved results that overcome cancellation errors.

So far, we only investigated the error itself but neglected the total workload. 373 Pruning β with ϵ_{β} (exploiting characterization (a)), we can reduce some workload 374 significantly as depicted in Figure 4.7 for larger radii. For a moderate number of REXI 375 376 poles N = 128 (left image), we observe a pruning close to the accuracy of REXI itself, hardly impacting the results. In contrast, larger radii already suffer from inaccuracies 377 of the used quadrature, with errors outside the plotting range. For a larger number of 378 REXI poles N = 2048 (right image), we observe very robust pruning, hardly affecting the accuracy of the REXI approximation quality but leading to a significant reduction 380 381 of the workload.

5. Stability, normalization & filtering. So far, we have only studied errors in approximating the φ_0 function with REXI methods. However, once we use REXI methods for time integrating differential equations, additional properties such as stability and convergence are assumed to be relevant. We will investigate these properties in this section for the ODE $\frac{du(t)}{dt} = \lambda u(t)$.

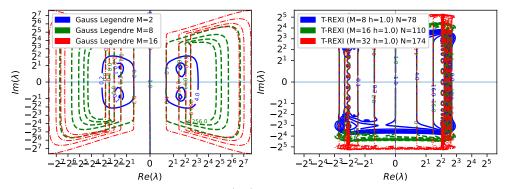


FIG. 5.1. Stability plots. For B-REXI (left): we observe an excellent stability behavior known for collocation methods. T-REXI (right): We observe instabilities at the imaginary axis for the boundaries of the approximation range.

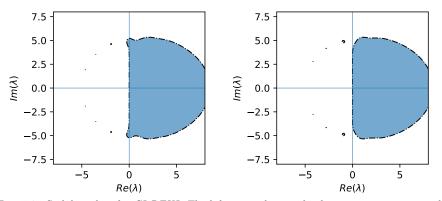


FIG. 5.2. Stability plots for CI-REXI. The left image depicts the discrete contour points chosen so that one α pole lies on the imaginary axis. This leads to instabilities. The right image depicts a half-shifted variant of it.

5.1. Stability. The stability plots are generated based on the stability function R(λ), which is defined by the execution of a single-time step $u(t + \Delta t) = R(\Delta t \lambda)u(t)$. We will plot the amplification factor $|R(\lambda)|$ of the solution u(t) over a time step $\Delta t = 1$.

B-REXI (left image in Figure 5.1): The stability reflects the A-stability of these methods on the entire left half plane. In particular, stability is given for the entire imaginary axis, a known property of collocation methods.

T-REXI (right image in Figure 5.1): We can observe that T-REXI provides excellent stability for purely imaginary values. However, we can observe instabilities on the imaginary axis once we reach the boundaries of the approximation range. This can be avoided by an additional T-REXI filter, which could be applied to obtain stability also outside the approximation range (see [18]).

CI-REXI: Finally, we look at the CI-REXI method based on Cauchy contour integral methods in Figure 5.2. The left image shows an unstable region along the imaginary axis. This is caused by an α pole directly placed on the imaginary axis. We can avoid this by choosing the support points of the trapezoidal rule differently. The right image shows a solution to this by shifting them by a half interval, effectively avoiding this instability, and CI-REXI becomes unconditionally stable for oscillatory systems. To summarize, if using the CI-REXI method, one should avoid placing poles

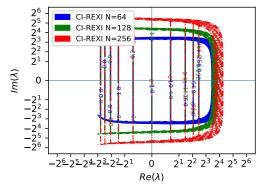


FIG. 5.3. Contour lines for stability plots for CI-REXI with half-shifted intervals. We can observe an excellent stability region over this entire range.

406 near the eigenvalues of the linear operator.

407 A contour plot comparing CI methods with an increasing number of poles and 408 approximation range is provided in Figure 5.3. We adopted the contour of the circle 409 to pass through the points $\pm 10i$, $\pm 20i$, and $\pm 40i$ on the imaginary axis for increasing 410 the number of poles while keeping the contour never exceeding 10 on the real axis.

5.2. Normalization. This section concerns particular problems for stationary 411 or nearby modes requiring special treatment with the T-REXI method. So far, we 412 only assessed errors for a single time step, and this section will investigate the accuracy 413 and conservation properties of stationary modes concerning REXI methods. We will 414 use Dahlquist's equation (5) with $\lambda = 10^{-3}i$, which is time-integrated until t = 100415 using different REXI methods. The particular choice of this low frequency is related 416 to almost stationary modes of PDEs. Such modes play an important role, e.g., for 417 geostrophic balance in atmospheric simulations, and not preserving them might lead 418to spurious/parasitic modes. 419

An investigation of the results at the absolute ODE errors at t = 100 is given in Figure 5.4. The left column shows REXI methods as they have been computed with the methods from before. We can observe that the CI-REXI method (top left image) has REXI coefficients preserving the stationary modes. However, the T-REXI suffers from significant defects in it. A normalization can be used to overcome this problem where stationary modes require $\sum_n \frac{\beta_n}{x - \alpha_n} = s = 1$ and we can ensure this by simply rescaling β_n so that $\beta_n^{\text{new}} = \frac{\beta_n}{s}$.

⁴²⁷ The results for this are given in the right column, where we observe relatively ⁴²⁸ small improvements for the CI-REXI method (right top image). However, for the T-⁴²⁹ REXI method, the errors significantly drop from 10^{-8} to about 10^{-13} once applying ⁴³⁰ this normalization. We also do not see any accuracy degradation for very large time ⁴³¹ step sizes. Hence, this normalization can be used without impacting the accuracy of ⁴³² other choices of λ , and we will use it throughout the remainder of this work.

433 We close with two side comments: First, studies for purely stationary modes 434 ($\lambda = 0$, not shown here) showed that the errors are increasing for smaller time step 435 sizes, but only due to round-off errors. Overall, these results still lie within the range 436 of numerical precision; hence, we skipped them here. Second, we skipped the B-REXI 437 method since it is not prone to this problem for a number of REXI terms usable as 438 solvers.

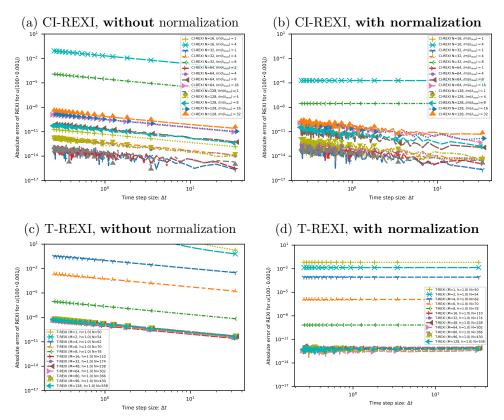


FIG. 5.4. Error studies for different REXI methods of time step size Δt vs. absolute error at u(t = 100). The left column shows errors without normalization, and the right column shows errors with normalization for near-stationary modes. As we can observe in the first row, the normalization for near-stationary modes with the CI-REXI method does not lead to any significant improvements. In contrast, significant improvements can be observed for the T-REXI method. See the text for a detailed explanation of the results.

439 **5.3.** Filtering. This brief section points out the filtering capabilities of the different REXI methods. We define a filter to apply a reduction of the amplitude of 440 $\varphi_i(x)$ for a particular set of eigenvalues. It is, in particular, desirable to filter out 441 (setting them close to zero) the so-called "fast modes" for x starting at a threshold 442 and to have a smooth transition of the change in amplitude towards filtering out 443 modes. Since diffusive problems already have a reduction of amplitude given natu-444 rally by their mathematical properties, we will again solely focus on purely oscillatory 445 problems, with results also applicable to a mix of oscillatory/diffusive problems. 446

Using the **B-REXI** method, we can observe that the stability contour follows exactly the imaginary axis. Hence, there is no filtering at all. For the **T-REXI** method, we skip a discussion of filtering due to the inherent instability at the boundaries of the approximation range and point out to an additional filter proposed in [18]. The **CI-REXI** method has a natural filtering. This is due to the property that points outside the contour are rapidly approaching 0 as a property of the Cauchy contour integral.

6. Comparison of REXI methods. This section aims to provide guidance about which REXI method is best, and we will explore this in different ways. A

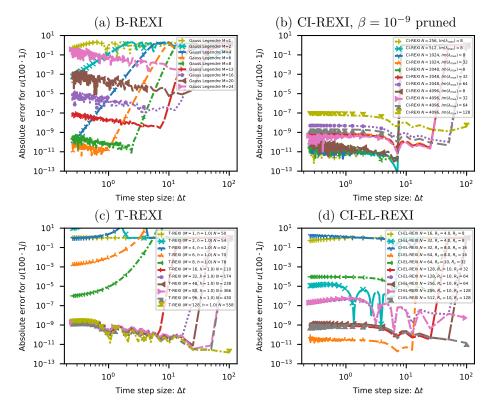


FIG. 6.1. Error studies for different REXI methods of time step size Δt vs. absolute error at u(t = 100). B-REXI (left top) is suitable only for smaller timestep sizes. CI-REXI can be tuned to allow also very large time step sizes. T-REXI requires many poles for small time step sizes and allows also very large time step sizes. CI-EL-REXI allows also very large time step sizes and in addition requires the least number of poles for similar accuracy.

full exploration of all parameter combinations is obviously not possible. Hence, we focused on the ones that were most rational to us based on far more experiments than shown here. We first continue with concrete examples using a linear oscillatory ODE based on the Dahlquist equation followed by a PDE with the nonlinear shallow-water equations on the rotating sphere to gain insight into numerical properties once we apply this to more realistic test cases.

Based on the eigendecomposition, we classify linear operators as oscillatory, diffusive, or both. A purely oscillatory system [10] requires imaginary-only eigenvalues $(i\lambda \in \mathbb{R})$ whereas a diffusive behavior is based on negative real eigenvalues ($\lambda \in \mathbb{R}$ and $\lambda < 0$). Since oscillatory/hyperbolic systems belong to the most challenging problems for REXI methods, we will solely focus on them.

6.1. ODE. We investigate the ODE systems again with Dahlquist's equation (5) using $\lambda = 1$ and the simulation results at t = 100. We use $u(0) = (1 + i)/\sqrt{2}$ as an initial condition. We compare various REXI methods in Figure 6.1. The total numbers of REXI coefficients are given by N.

The **B-REXI** method (left upper image) performs extremely well for small step sizes where only a few poles are required. For larger time step sizes of $\Delta t \approx 10$, using 16 poles is sufficient to gain single precision accuracy.

474 The **CI-REXI** method (right top image) is tuned with a contour never exceeding

475 a real value of 10 and to include the points on the imaginary axis given by $Im(\lambda_{max})$. 476 The CI-REXI method clearly outperforms the B-REXI method for medium-sized time

477 step sizes and also allows taking very large time step sizes.

The **T-REXI** method (left bottom image) requires a significant number of REXI poles if only small time step sizes should be taken. This improves once larger step sizes are taken since the initial overheads of the large number of poles (due to the rational approximation of the Gaussian) have less relative impact on the number of REXI coefficients.

In addition, we also investigated the **CI-EL-REXI** (right bottom image) method, which is a natural choice for purely oscillatory problems. We chose the semi-major axis of the ellipse along the real axis in an empirical way and never exceeding 10 to avoid numerical issues. This method *outperforms both CI-REXI and T-REXI almost everywhere* regarding accuracy and number of terms required to solve it.

6.2. PDE example. In this final section, we will investigate different REXI 488 methods with the shallow-water equations (SWE) on the rotating sphere. We decided 489not to investigate many different PDEs, but to go into depth of exponential integration 490for a single one which is of purely hyperbolic nature. We chose the SWE since they 491are frequently used to assess the quality and performance of discretizations in time 492 and space concerning horizontal aspects of the full Euler equations solving the fluid 493 dynamics equations related to the atmosphere. In velocity form, the nonlinear SWE 494 495are given by

496 (6.1)
$$\frac{\partial}{\partial t} \begin{pmatrix} \Phi \\ \vec{V} \end{pmatrix} = \underbrace{\begin{pmatrix} -\overline{\Phi}\nabla \cdot \vec{V} \\ -\nabla\Phi \end{pmatrix}}_{L_g: \text{ linear gravity}} + \underbrace{\begin{pmatrix} 0 \\ -f\vec{k}\times\vec{V} \end{pmatrix}}_{L_c: \text{ linear Coriolis}} + \underbrace{\begin{pmatrix} -\nabla \cdot \left(\Phi'\vec{V}\right) \\ -\vec{V}\cdot\nabla\vec{V} \end{pmatrix}}_{N: \text{ nonlinear term}}$$

497 with the horizontal velocity \vec{V} on the longitude/latitude field, geopotential $\Phi = g \cdot h$ 498 with height h, average geopotential $\overline{\Phi} = g \cdot \overline{h}$ with average height \overline{h} , a linearization 499 around a state $\overline{h} = 10^5 m$, Coriolis effect $f = 2\Omega \sin(\phi)$ with latitude ϕ and angular 500 rate of rotation Ω . We like to emphasize that no (hyper)viscosity is used in this PDE 501 to avoid a simplification of the problem due to diffusive effects.

502 We use this PDE due to its particularly interesting features: The linear gravity term L_q is the stiffest one and can be solved with exponential integrators either 503analytically or with REXI. We want to point out that a comparison of some methods 504has already been under investigation in former work [34] but solely with the CI-505506REXI method and the geopotential field, which has also been identified to be the best Strang-split method. Anyhow, this study also lacked comparisons with other 507variables, particularly other REXI methods, which will lead to new revelations, as 508 presented in the following sections. Since including the T-REXI method would not 509provide any beneficial insight, since the CI-REXI method is computationally much 510cheaper and provides additional benefits, we skip this method in the following studies.

6.2.1. Spatial discretization. We solve these equations using the SWEET software¹ which utilizes spherical harmonics (SH) to solve these equations. Such a global spectral basis leads to a substantial reduction of spatial errors (besides a lack of nonlinear interactions at the limit of resolution), hence allowing us to put the focus on time integration methods. We like to refer to [32, 15] for a detailed description of the spherical harmonics. In particular, we work with the vorticity-divergence formulation

¹https://sweet.gitlabpages.inria.fr/sweet-www/

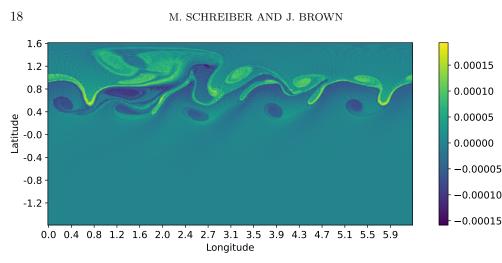


FIG. 6.2. Vorticity field of barotropic instability benchmark after 8 days of inviscid shallow-water equations. We see the development of various large and small-scale vortices.

in spectral space to avoid spurious modes if one would convert the velocity to spectral space. The standard $\frac{2}{3}$ rule [27] is used for anti-aliasing to evaluate bi-non-linearities.

6.2.2. Time stepping solvers. We can find highly efficient solvers in spherical harmonics space for direct exponential integration (without numerical approximations), REXI, and implicit Euler time integrators.

Regarding the direct exponential integration, we can straightforwardly find a direct solution using the vorticity divergence form, see also [38]. Due to orthogonality, each mode can be separately written as

$$\begin{bmatrix} \partial_t \Phi' \\ \partial_t \delta \end{bmatrix} = \begin{bmatrix} & -\overline{\Phi} \\ -\nabla^2 & \end{bmatrix} \begin{bmatrix} \Phi' \\ \delta \end{bmatrix} = \begin{bmatrix} & G \\ D & \end{bmatrix} \begin{bmatrix} \Phi' \\ \delta \end{bmatrix}$$

with the famous identity $\nabla^2 = -n(n+1)$ for this harmonic. Using $D = -\nabla^2$ and $G = -\overline{\Phi}$ for convenience, we find the eigenvectors Q and eigenvalues $diag(\Lambda)$

$$Q = \begin{bmatrix} -\sqrt{\frac{G}{D}} & +\sqrt{\frac{G}{D}} \\ 1 & 1 \end{bmatrix} \qquad Q^{-1} = \begin{bmatrix} \frac{1}{2}\sqrt{\frac{D}{G}} & \frac{1}{2} \\ -\frac{1}{2}\sqrt{\frac{D}{G}} & \frac{1}{2} \end{bmatrix} \qquad \Lambda = \begin{bmatrix} -\sqrt{DG} & \\ & \sqrt{DG} \end{bmatrix}.$$

We can then use $U(t + \Delta t) = Q \exp(\Delta t \Lambda)Q^{-1}$. From an algebraic perspective, this method matches the method in [17], which uses a rather cumbersome derivation using Laplace transforms, whereas our derivation is more elegant and short. This method is also used for investigating errors

For the exponential integration of the full linear terms $L = L_g + L_c$, this would relate to the Hough modes [44] and no direct exponential solution has been derived yet. Hence, it requires evaluations of the form $(\Delta tL - \alpha)^{-1}$ with complex-valued α . The first time this was solved for REXI using spherical harmonics was based on a method requiring transformations to grid space [32]. The present work is based on an implicit time stepper [37] of the form $(I - \Delta tL)^{-1}$ which has been transformed to solve a REXI term by simply using a complex-valued time step size. We also used it for the implicit time integration of L as it has been originally suggested.

6.2.3. Benchmark. Our benchmark is based on the barotropic instability test case (see [14]). This benchmark is initialized with a geostropically balanced initial

Short notation	Description
ERK(X, o = N)	Explicit Runge-Kutta with order N
IRK(X)	Backward Euler using 2nd order Crank-Nicolson
SS(X,Y)	2nd order Strang-splitting as explained in the text with $F_1 = X$
	and $F_2 = Y$
EXP(X)	Direct exponential integration on X
REXI(X)	A particular REXI method on X
ETDRK(X,Y)	2nd order ETDRK method with X being exponentially inte-
	grated and Y treated as the nonlinearity
X + Y	Time tendencies of terms X and Y are added

TABLE 6.1

Overview of time integration methods. Note that they can be composed together.

537 condition, which is perturbed by a small Gaussian bump (see reference for detailed 538 initial conditions). We time integrate this system for 8 days with results in Figure 6.2.

6.2.4. Time integration. Regarding the particular Runge-Kutta (RK) based time integrators, we used 2nd order midpoint, 3rd order Heun, and classical 4th order RK. The reference solution to compute the errors is based on the 4th order RK with a time step size of $\Delta t = 5$.

Besides the methods already introduced, our investigation also includes the 2nd order Strang splitting (SS) method [36]. With SS, a PDE given by two terms $\frac{d}{dt}U =$ $F_1(U) + F_2(U)$ can be integrated with 2nd order accuracy if a 2nd order accurate time

integrator $R_{F_i}^{\Delta t}$ is provided for time step size Δt by $U(t + \Delta t) = R_{F_1}^{\frac{1}{2}\Delta t} \circ R_{F_2}^{\Delta t} \circ R_{F_1}^{\frac{1}{2}\Delta t}$. We use a function-like notation to refer to the particular time integration methods. An overview of this is given in Table 6.1 where we use X and Y as representatives for either term in the PDE such as L_g , L_c , and N or to refer to another time integrator. In the latter case, e.g., ERK, EXP, REXI, and IRK can both be used in the Strang-Splitting SS as arguments.

6.2.5. Hardware, parallelization & batch configuration. All results have 552been computed on the Thin Nodes of SUPERMUC-NG. Each node is equipped with two Intel SkylakeXeon Platinum 8174, resulting in two NUMA domains. For the 554spatial parallelization, we use solely OpenMP on one NUMA domain, resulting in a spatial scaling of up to 24 cores. Scalability for REXI is then based on MPI first 556by utilizing the 2nd NUMA domain, then other compute nodes. We gratefully ac-557knowledge the usage of the SHTNS library [30] which is based on FFTW [13]. We 558 precomputed transformation plans and reused them for all studies to ensure the uti-559lization of the same ones over all studies. Each batch job is set to timeout after 1 560 hour, which follows the idea that the simulations should be finished within a specific 561 time frame. 562

6.2.6. Performance comparison for splitting L_g and $L_c + N$. We start with a comparison of standard methods in Figure 6.3 which we will use as a baseline for further comparisons with REXI-based methods. Plots are given for the three prognostic variables, which we define here as the variables required as input to one time step, since results differ for all of them.

First, the higher-order 3rd- and 4th-order RK method can outperform other lowerorder methods for smaller time step sizes depending on the variable under study. This

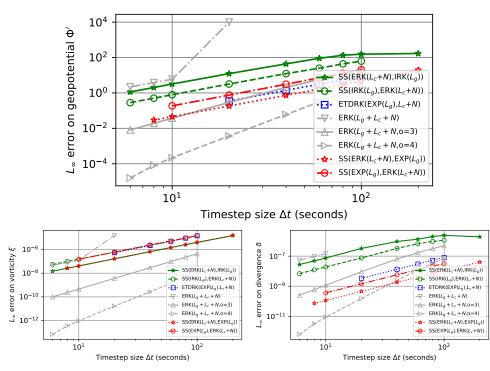


FIG. 6.3. Studies without **REXI** methods (but using direct exponentiation) on all prognostic variables with error vs. time step size for the barotropic instability benchmark. We also include 2nd, 3rd, and 4th order Runge-Kutta based methods with gray lines.

570 is a known phenomenon for higher-order time integration methods, and we wanted 571 to include it to also see its max. stable time step size. We are primarily interested in 572 very large time step sizes while still having a moderately small error.

The best method concerning the geopotential and the divergence variable is the Strang-split $SS(ERK(L_c+N), EXP(L_g))$, which we account for by the more accurate treatment with the exponential treatment of both variables. Since the vorticity field is not treated exponentially (time tendency for this in L_g is null), there's also no benefit visible in the comparison of the vorticity field.

The ETDRK method itself – although assumed to be an excellent off-the-shelf method – does not provide the overall best results compared to the rather straightforward Strang splitting. We can observe it to be the 2nd best for the geopotential and even lower ranked for the other variables. We account for that by the way a 2nd order accurate Strang-splitting is performed. This can be interpreted as a subcycling of time steps by executing two half-time steps for one of the terms (the time step size limiting one).

Next, we will continue with REXI studies by comparing them with the best Strang-split exponential and implicit methods from the previous results in Figure 6.4. Overall, we can observe a 2nd order convergence even if using only a single pole for the B-REXI methods.

Matching results for SS(REXI, ERK) B-REXI N=1 and SS(IRK, ERK) are observed which is explained in §4.1.3: This particular B-REXI method resembles exactly the Crank-Nicolson method but uses one complex-valued pole to solve the system of equations.

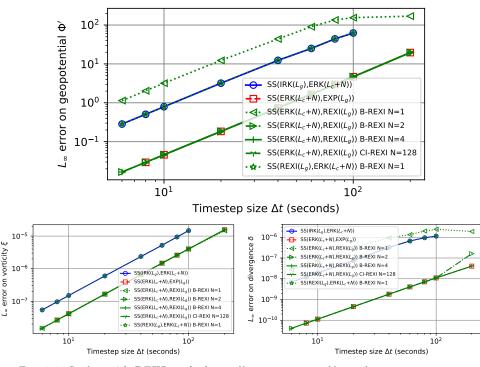


FIG. 6.4. Studies with **REXI** methods on all prognostic variables with error vs. time step size for the barotropic instability benchmark.

The other B-REXI methods outperform all alternatives except for the direct exponential integration EXP. We see one particularly interesting and highly important 594effect: The B-REXI method does not provide any further advantages using more than 595 N = 2 poles. Even using N = 4 poles, the results are not further improved. A par-596597ticularly important point is the comparison of the CI-REXI method with B-REXI, where absolutely no benefits are visible for N = 128 poles using CI-REXI compared 598to N = 2 poles using B-REXI. This clearly indicates that significant computational 599savings of a factor of 64 can be accomplished in this case compared to the former 600 601 work.

We close this section by HPC studies in Figure 6.5. For sake of better overview, we only plotted the most promising candidates (ETDRK is worse than B-REXI methods, the explicit RK order 3 and 4 methods are better for larger wallclock times (smaller time steps), but unstable otherwise).

We start by comparing the performance of the direct exponential method EXP with the REXI method, where we would expect that the direct method is faster, which is not the case. We account for that by the direct method to be computationally more intensive (square root, exponential, etc., see §6.2.2) in order to solve for this term, whereas the B-REXI methods only require to evaluate two or 4 rational approximations. For the CI-REXI method, which requires N = 128 terms this is again different due to the higher MPI overheads resulting in a lower performance than the others.

Although the Strang-splitting method with the implicit term is computationally quite efficient to evaluate, its overall wallclock time performance is not optimal.

615 **6.2.7. Performance comparison for splitting into** L and N. Next, we in-616 vestigate the performance of REXI methods using a splitting into the linear term

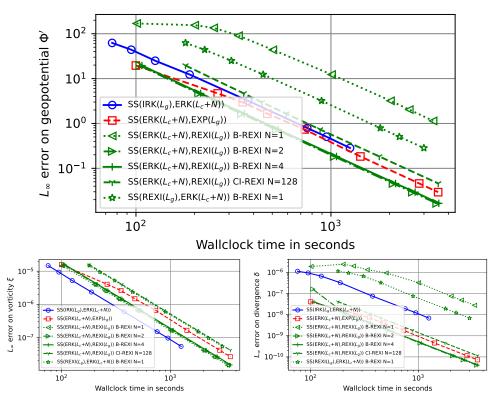


FIG. 6.5. Studies *including REXI methods* with wallclock time vs. time step size for the barotropic instability benchmark.

617 $L = L_g + L_c$ and the nonlinear term N. This leads to the situation that no direct 618 computation of $\exp(\Delta t L)$ is possible, as previously explained. Plots are given in Fig-619 ure 6.6 where some data points of ETDRK are missing due to the 1h time out of the 620 job (see discussion before).

For the geopotential Φ' , we can observe significant improvements in terms of accuracy. In particular, we can take very large time step sizes and still observe a convergence, whereas the 2nd order IRK-like methods already stagnate. With respect to the ETDRK scheme, its performance is worse compared to the best (straightforward) Strang-split methods.

For the vorticity η we can observe that the ETDRK method does not lead to any improvement. The best methods are the Strang-split IRK-based ones and some REXI-based methods. Hence, we do not see any improvement in the accuracy of the vorticity field by using exponential integration methods. This is kind of surprising at first glimpse since we expected a better treatment of the vorticity due to the exponential integration of the Coriolis effect. However, the errors in the nonlinear parts dominate the overall errors. Hence, this does not provide any better results.

⁶³³ The divergence δ study shows REXI methods to be the best ones. Again, the ⁶³⁴ accuracy cannot be improved by using more than N = 2 poles. Everything beyond ⁶³⁵ that would be an additional computational burden. The ETDRK methods again show ⁶³⁶ a poorer performance than the more straightforward approach.

Finally, we investigate the wallclock time vs. errors with results given in Figure 6.7.
We can observe that fully explicit ERK methods actually provide excellent results due

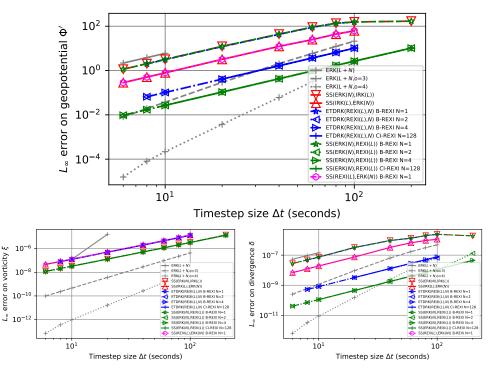


FIG. 6.6. Studies using non-REXI methods (using direct exponentiation) on all prognostic variables with error vs. time step size for the barotropic instability benchmark. (ETDRK data points are missing due to 1h timeouts of the job.)

to their computationally efficient way. In particular, the classical 4th-order accurate
 ERK method provides excellent results across all prognostic variables.

641 A closer look at the geopotential Φ' errors shows that the B-REXI-based methods 642 with N=2 poles are to be preferred compared to all other methods. Again, the ETDRK 643 method shows no real benefits.

Investigating the vorticity η leads to a different interpretation: Now, the implicit Strang-split method provides the best results which can be easily explained by the situation that the exponential treatment of the L_c term did not lead to any beneficial results already in the error vs. time step size plots and additional computational time is required here. Finally, ETDRK are literally the worst in here, not paying off at all. The errors on the divergence δ show similar results compared to the geopotential, which is why we skip a detailed discussion here.

651 **6.2.8. Summary of PDE results.** The CI-REXI method with N = 128 poles 652 is not beneficial at all compared to B-REXI with N = 2 poles. Using only N = 2 poles 653 with the B-REXI method already provides the best results, and no improvement can 654 be gained by adding more poles. This is actually quite surprising, with expectations of 655 exponential integration methods to always provide significantly better results. How-656 ever, using such a higher-order approximation seems to provide sufficient accuracy so 657 that the errors from the splitting approach dominate the overall errors.

We would like to emphasize that all the statements are specific to the SWE on the rotating sphere PDE and should not be generalized.

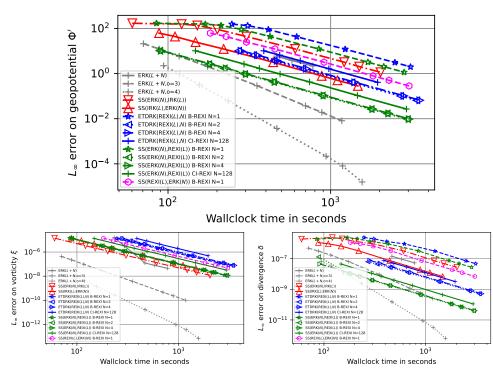


FIG. 6.7. Studies using non-REXI methods (using direct exponentiation) on all prognostic variables with error vs. time step size for the barotropic instability benchmark. (ETDRK data points are missing due to 1h timeouts of the job.)

660 **7. Summary and Conclusions.** Exponential integration methods are consid-661 ered to be a way to integrate with high efficiency. As part of that, φ functions need 662 to be solved, which turn out to be computationally rather challenging.

This paper investigated different ways to approximate φ functions with rational 663 approximations of exponential integration (REXI). The coefficients of REXI meth-664 ods can be derived in many ways and we introduced a generalized REXI approach, 665 finally allowing to express many different methods in this way. We showed this 666 for the Butcher/Bickard-based REXI, Cauchy Contour integration based REXI and 667 T(erry)-REXI method. All methods have been introduced in a way making its ca-668 pabilities and limitations easily graspable. With respect to physical properties, the 669 T-REXI method requires special treatment for (quasi-)stationary modes and became 670 671 obsolete with CI-REXI. In addition, we derived an elegant way to compute higherorder φ functions based on REXI coefficients for lower-order φ . 672

An in-depth investigation of the approximation quality of each REXI method has 673 been conducted including an explanation of numerical issues for all of the methods. 674 Next, we put it into the context of time integration methods. We first used linear 675 676 ODEs where we studies and discussed properties of stability, convergence and also the filtering capabilities. Second, we performed in-depth studies using the nonlinear 677 678 shallow-water equations on the rotating sphere. Surprisingly, the best REXI method turned out B-REXI with only N = 2 poles, leading to a significant reduction of 679 computational effort compared to former REXI methods in this context using N = 128680 poles. Consequently, regarding demands on computational resources, B-REXI showed 681 682 a reduction of a factor of 64 compared to previous work. This also means that a

higher-order implicit Runge-Kutta method is competitive to traditional exponentialintegration methods for this PDE.

Acknowledgements. Both authors like to thank Pedro S. Peixoto for pointing out the potential relation of exponential integration methods to Laplace transforms and Peter Lynch's work in this context. Martin Schreiber is grateful to NCAR for providing financial support and a very inspiring office space with a splendid view to the flatirons, which strongly supported this work. Both authors thank Matthew Normile for preliminary work as well as Finn Capelle and Raphael Schilling who indirectly contributed to this work with the REXInsight software.

The authors gratefully acknowledge the Gauss Centre for SC e.V. (www.gausscentre.eu) for funding this project by providing computing time on the GCS Supercomputer SUPERMUC-NG at Leibniz Supercomputing Centre (www.lrz.de).

695

REFERENCES

- [1] T. A. BICKART, An Efficient Solution Process for Implicit Runge-Kutta Methods, SIAM Journal
 on Numerical Analysis, 14 (1977), pp. 1022–1027, https://doi.org/10.1137/0714069.
- [2] J. C. BUTCHER, Implicit Runge-Kutta Processes, AMS, 18 (1964), pp. 50–64.
- [3] J. C. BUTCHER, On the implementation of implicit Runge-Kutta methods, BIT, 16 (1976),
 pp. 237-240, https://doi.org/10.1007/BF01932265.
- [4] T. BUVOLI, A Class of Exponential Integrators Based on Spectral Deferred Correction, (2015),
 pp. 1–22, http://arxiv.org/abs/1504.05543.
- [5] T. BUVOLI, A class of exponential integrators based on spectral deferred correction, SIAM Journal on Scientific Computing, 42 (2020), pp. A1–A27, https://doi.org/10.1137/19M1256166.
- [6] K. E. A. CALVIN, IPCC, 2023: Climate Change 2023: Synthesis Report. Contribution of Working Groups I, II and III to the Sixth Assessment Report of the Intergovernmental Panel on Climate Change. IPCC, Geneva, Switzerland., tech. report, Intergovernmental Panel on Climate Change (IPCC), July 2023, https://doi.org/10.59327/IPCC/AR6-9789291691647, https://www.ipcc.ch/report/ar6/syr/ (accessed 2023-11-09). Edition: First.
- [7] C. CLANCY AND P. LYNCH, Laplace transform integration of the shallow-water equations. Part
 I: Eulerian formulation and Kelvin waves, Quarterly Journal of the Royal Met. Society,
 137 (2011), pp. 792–799, https://doi.org/10.1002/qj.793.
- [8] C. CLANCY AND J. A. PUDYKIEWICZ, On the use of exponential time integration methods in atmospheric models, Tellus, Series A: Dynamic Meteorology and Oceanography, 65 (2013), https://doi.org/10.3402/tellusa.v65i0.20898.
- [9] R. COURANT, H. LEWY, AND K. FRIEDRICHS, Über die partiellen Differenzengleichungen der mathematischen Physik, Mathematische Annalen, (1932).
- [10] S. M. COX AND P. C. MATTHEWS, Exponential time differencing for stiff systems, Journal of Computational Physics, 176 (2002), pp. 430–455, https://doi.org/10.1006/jcph.2002.6995.
- [11] ECMWF, The Strength of a Common Goal: A Roadmap To 2025, (2016), https://www.ecmwf.
 int/sites/default/files/ECMWF_Roadmap_to_2025.pdf.
- 722
 [12] O. G. ERNST AND M. J. GANDER, Why it is Difficult to Solve Helmholtz Problems with Classical 723

 724
 Iterative Methods, vol. 83, 2012, https://doi.org/10.1007/978-3-642-22061-6.
- 724 [13] M. FRIGO, A Fast Fourier Transform Compiler, 1999.
- [14] J. GALEWSKY, R. K. SCOTT, AND L. M. POLVANI, An initial-value problem for testing numerical models of the global shallow-water equations, Tellus, Series A: Dynamic Meteorology and Oceanography, 56 (2004), pp. 429–440, https://doi.org/10.1111/j.1600-0870.2004.00071.x.
- [15] J. HACK AND R. JAKOB, Description of a global shallow water model based on the spectral transform method, vol. NCAR/TN-34, 1992. Publication Title: NCAR Technical Note.
- [16] E. HAIRER, S. NORSETT, AND G. WANNER, Solving ordinary differential equations I: Nonstiff
 problems, 1987.
- [17] E. HARNEY AND P. LYNCH, Laplace transform integration of a baroclinic model, Quarterly
 Journal of the Royal Met. Society, (2019), pp. 347–355, https://doi.org/10.1002/qj.3435.
- [18] T. S. HAUT, T. BABB, P. G. MARTINSSON, AND B. A. WINGATE, A high-order time-parallel scheme for solving wave propagation problems via the direct construction of an approximate time-evolution operator, IMA Journal of Numerical Analysis, 36 (2016), pp. 688–716, https: //doi.org/10.1093/imanum/drv021.
- [19] M. HOCHBRUCK AND A. OSTERMANN, Exponential integrators, vol. 19, 2010, https://doi.org/

M. SCHREIBER AND J. BROWN

- 739 10.1017/S0962492910000048. ISSN: 09624929 Publication Title: Acta Numerica.
- [20] K. R. JACKSON AND S. P. NØRSETT, The potential for parallelism in RK methods. Part 1: RK
 formulas in standard form, SIAM Journal on Numerical Analysis, 32 (1995), pp. 49–82.
- [21] W. KUTTA, Beitrag zur näherungsweisen integration totaler Differentialgleichungen, Z. Math.
 Phys., (1901), pp. 435–453.
- [22] J. L. LIONS, Y. MADAY, AND G. TURINICI, Résolution d'EDP par un schéma en temps *"pararéel"*, Comptes Rendus de l'Academie des Sciences Series I: Mathematics, 332 (2001),
 pp. 661–668, https://doi.org/10.1016/S0764-4442(00)01793-6. ISBN: 0764-4442.
- [23] P. LYNCH, Filtering integration schemes based on the Laplace and Z transforms, 1991. ISSN:
 00270644 Issue: 3 Pages: 653–666 Publication Title: Monthly Weather Review Volume:
 119.
- [24] M. MINION, R. SPECK, M. BOLTEN, M. EMMETT, AND D. RUPRECHT, Interweaving PFASST
 and Parallel Multigrid, (2014), pp. 1–20, https://doi.org/10.1137/14097536X.
- [25] C. MOLER AND C. VAN LOAN, Nineteen Dubious Ways to Compute the Exponential of a Matrix, Twenty-Five Years Later, SIAM Review, 45 (2003), pp. 3–49, https://doi.org/10.
 1137/S00361445024180.
- [26] J. NIESEN AND W. M. WRIGHT, A Krylov subspace algorithm for evaluating the phi-functions appearing in exponential integrators, ACM Transactions on Mathematical Software, 38 (2012), p. 20, https://doi.org/10.1145/2168773.2168781.
- [27] S. A. ORSZAG, On the Elimination of Aliasing in Finite-Difference Schemes by Filtering High Wavenumber Components, (1971), p. 1. 2/3 rule.
- 760 [28] A. C. ROJAS MENDOZA AND P. D. S. PEIXOTO, Numerical Solution of Ordinary Differential 761 equations using Laplace transform integration, master's thesis, Univ. de São Paulo, 2020.
- [29] C. RUNGE, Über die numerische Auflösung von Differentialgleichungen, Mathematische An nalen, 46 (1895).
- [30] N. SCHAEFFER, Efficient spherical harmonic transforms aimed at pseudospectral numerical simulations, Geochemistry, Geophysics, Geosystems, 14 (2013), pp. 751–758.
- [31] T. SCHMELZER AND L. N. TREFETHEN, Evaluating matrix functions for exponential integrators via carathéodory-fejér approximation and contour integrals, Electronic Transactions on Numerical Analysis, 29 (2007), pp. 1–18, https://doi.org/10.1007/s00586-009-1106-6.
- [32] M. SCHREIBER AND R. LOFT, A parallel time integrator for solving the linearized shallow water
 equations on the rotating sphere, Numerical Linear Algebra with Applications, 26 (2018).
- [33] M. SCHREIBER, P. S. PEIXOTO, T. HAUT, AND B. WINGATE, Beyond spatial scalability limitations with a massively parallel method for linear oscillatory problems, International Journal of High Performance Computing Applications, 32 (2017), pp. 913–933.
- [34] M. SCHREIBER, N. SCHAEFFER, AND R. LOFT, Exponential integrators with parallel-in-time rat.
 approx. for the shallow-water equations on the rotating sphere, Parallel Computing, 85
 (2019), pp. 56–65, https://doi.org/10.1016/j.parco.2019.01.005. Publisher: Elsevier B.V.
- [35] D. SHEEN, I. H. SLOAN, AND V. THOMÉE, A parallel method for time-discretization of parabolic problems based on contour integral representation and quadrature, Mathematics of Computation, 69 (1999), pp. 177–196.
- [36] STRANG, GILBERT, On the Construction and Comparison of Difference Schemes, SIAM Journal
 on Numerical Analysis, 5 (1968), pp. 506–517, https://doi.org/10.1137/0705041.
- 782 [37] C. TEMPERTON, Treatment of the Coriolis Terms in Semi-Lagrangian Spectral Models, (1995).
- [38] J. THUBURN, T. RINGLER, W. SKAMAROCK, AND J. KLEMP, Numerical representation of geostrophic modes on arbitrarily structured C-grids, Journal of Computational Physics, 228 (2009), pp. 8321–8335, https://doi.org/10.1016/j.jcp.2009.08.006.
- [39] M. TOKMAN, Efficient integration of large stiff systems of ODEs with exponential propagation iterative (EPI) methods, Journal of Computational Physics, 213 (2006), pp. 748–776.
- [40] M. TOKMAN, A new class of exponential propagation iterative methods of Runge-Kutta type
 (EPIRK), Journal of Computational Physics, 230 (2011), pp. 8762–8778, https://doi.org/
 10.1016/j.jcp.2011.08.023. Publisher: Elsevier Inc.
- [41] L. N. TREFETHEN AND J. A. C. WEIDEMAN, The Exponentially Convergent Trapezoidal Rule,
 56 (2014), pp. 385–458.
- [42] L. N. TREFETHEN, J. A. C. WEIDEMAN, AND T. SCHMELZER, Talbot quadratures and rational approximations, BIT Numerical Mathematics, 46 (2006), pp. 653–670.
- [43] J. VIRIEUX, A. ASNAASHARI, R. BROSSIER, L. MÉTIVIER, A. RIBODETTI, AND W. ZHOU, An introduction to full waveform inversion, 2014, https://doi.org/10.1190/1.9781560803027.
 [43] J. VIRIEUX, A. ASNAASHARI, R. BROSSIER, L. MÉTIVIER, A. RIBODETTI, AND W. ZHOU, An introduction to full waveform inversion, 2014, https://doi.org/10.1190/1.9781560803027.
 [43] J. VIRIEUX, A. ASNAASHARI, R. BROSSIER, L. MÉTIVIER, A. RIBODETTI, AND W. ZHOU, An introduction to full waveform inversion, 2014, https://doi.org/10.1190/1.9781560803027.
 [43] P. DE CARL, C. METIVIER, A. RIBODETTI, AND W. ZHOU, An introduction to full waveform inversion, 2014, https://doi.org/10.1190/1.9781560803027.
- [44] H. WANG, J. P. BOYD, AND R. A. AKMAEV, On computation of Hough functions, Geoscientific
 Model Development, 9 (2016), pp. 1477–1488, https://doi.org/10.5194/gmd-9-1477-2016.
 ISBN: 1471239314.