

The banana genome hub: a community database for genomics in the Musaceae

Gaëtan Droc, Guillaume Martin, Valentin Guignon, Marilyne Summo, Guilhem Sempéré, Eloi Durant, Alexandre Soriano, Franc-Christophe Baurens, Alberto Cenci, Catherine Breton, et al.

▶ To cite this version:

Gaëtan Droc, Guillaume Martin, Valentin Guignon, Marilyne Summo, Guilhem Sempéré, et al.. The banana genome hub: a community database for genomics in the Musaceae. Horticulture research, 2022, 9, 10.1093/hr/uhac221 . hal-04361050

HAL Id: hal-04361050 https://hal.science/hal-04361050

Submitted on 22 Dec 2023

HAL is a multi-disciplinary open access archive for the deposit and dissemination of scientific research documents, whether they are published or not. The documents may come from teaching and research institutions in France or abroad, or from public or private research centers. L'archive ouverte pluridisciplinaire **HAL**, est destinée au dépôt et à la diffusion de documents scientifiques de niveau recherche, publiés ou non, émanant des établissements d'enseignement et de recherche français ou étrangers, des laboratoires publics ou privés.

Article

The banana genome hub: a community database for genomics in the Musaceae

Gaëtan Droc^{1,2,3,*}, Guillaume Martin^{1,2,3}, Valentin Guignon^{3,4}, Marilyne Summo^{1,2,3}, Guilhem Sempéré^{3,5,6}, Eloi Durant^{3,7,8}, Alexandre Soriano^{1,2,3}, Franc-Christophe Baurens^{1,2}, Alberto Cenci^{3,4}, Catherine Breton^{3,4}, Trushar Shah⁹, Jean-Marc Aury¹⁰, Xue-Jun Ge^{11,12}, Pat Heslop Harrison^{11,13}, Nabila Yahiaoui^{1,2}, Angélique D'Hont^{1,2} and Mathieu Rouard^{3,4,*}

¹CIRAD, UMR AGAP Institut, F-34398 Montpellier, France

²UMR AGAP Institut, Univ Montpellier, CIRAD, INRAE, Institut Agro, F-34398 Montpellier, France

³French Institute of Bioinformatics (IFB) - South Green Bioinformatics Platform, Bioversity, CIRAD, INRAE, IRD, F-34398 Montpellier, France

⁴Bioversity International, Parc Scientifique Agropolis II, 34397 Montpellier, France

⁵CIRAD, UMR INTERTRYP, F-34398 Montpellier, France

⁶INTERTRYP, Université de Montpellier, CIRAD, IRD, 34398 Montpellier, France

⁷Syngenta Seeds SAS, Saint-Sauveur, 31790, France

⁸DIADE, Univ Montpellier, CIRAD, IRD, Montpellier, 34830, France

⁹IITA, Nairobi P.O. Box 30709-00100, Kenya

¹⁰Génomique Métabolique, Genoscope, İnstitut François Jacob, CEA, CNRS, Univ Evry, Université Paris-Saclay, 2 rue Gaston Crémieux, 91057 Evry, France
¹¹Key Laboratory of Plant Resources Conservation and Sustainable Utilization, South China Botanical Garden, Chinese Academy of Sciences, Guangzhou 510520, China

¹²Center of Conservation Biology, Core Botanical Gardens, Chinese Academy of Sciences, Guangzhou 510520, China

¹³Department of Genetics and Genome Biology, University of Leicester, Leicester LE1 7RH, UK

*Corresponding authors. E-mail: m.rouard@cgiar.org; gaetan.droc@cirad.fr

Abstract

The Banana Genome Hub provides centralized access for genome assemblies, annotations, and the extensive related omics resources available for bananas and banana relatives. A series of tools and unique interfaces are implemented to harness the potential of genomics in bananas, leveraging the power of comparative analysis, while recognizing the differences between datasets. Besides effective genomic tools like BLAST and the JBrowse genome browser, additional interfaces enable advanced gene search and gene family analyses including multiple alignments and phylogenies. A synteny viewer enables the comparison of genome structures between chromosome-scale assemblies. Interfaces for differential expression analyses, metabolic pathways and GO enrichment were also added. A catalogue of variants spanning the banana diversity is made available for exploration, filtering, and export to a wide variety of software. Furthermore, we implemented new ways to graphically explore gene presence-absence in pangenomes as well as genome ancestry mosaics for cultivated bananas. Besides, to guide the community in future sequencing efforts, we provide recommendations for nomenclature of locus tags and a curated list of public genomic resources (assemblies, resequencing, high density genotyping) and upcoming resources—planned, ongoing or not yet public. The Banana Genome Hub aims at supporting the banana scientific community for basic, translational, and applied research and can be accessed at https://banana-genome-hub.southgreen.fr.

Introduction

The Musaceae, known as the banana family, belongs to the monocotyledons, that comprise crops of great economic value as well as ornamental plants. Notably, Musaceae includes the genus Musa with bananas, a top-ten crop for food security, and arguably the favorite fruit worldwide [1]. Its sister genus, Ensete, contains Ensete ventricosum, an important crop for food security in Ethiopia [2] and ornamental plants like Ensete glaucum widely distributed in Asia. The final monospecific genus in Musaceae includes Musella lasiocarpa from southwest China and possibly extinct in the wild. Wild species within Musaceae are diploids, with basic chromosome numbers of x=9, 10 and 11. The Musa cultivars grown for fruit result from hybridization between different wild diploid Musa species and subspecies. They are parthenocarpic, sterile or poorly fertile and mostly cultivated as vegetatively propagated triploids (2n = 3x = 33) although some cultivars are diploids or tetraploids, most of cultivars bear large structural variations in their chromosomes, transmitted from different wild ancestors. All these features make banana breeding very complex. Genomic characterization has a great potential to significantly contribute to better conservation strategies, improved use of banana genetic resources and increased sustainability of crop production [3, 4]. Increasing the availability of genomic resources and facilitating their use has been much needed [5, 6].

In 2012, the first Musaceae reference genome, representative of *Musa acuminata* (A genome), was published [7] alongside the Banana Genome Hub [8] (https://banana-genome-hub. southgreen.fr). In the last decade, this reference was iteratively improved [9, 10] while a number of new genome assemblies of different *Musaceae* species have also been generated. The next

Received: 13 July 2022; Accepted: 22 September 2022; Published: 28 September 2022; Corrected and Typeset: 1 December 2022 © The Author(s) 2022. Published by Oxford University Press on behalf of Nanjing Agricultural University. This is an Open Access article distributed under the terms of the Creative Commons Attribution License (https://creativecommons.org/licenses/by/4.0/), which permits unrestricted reuse, distribution, and reproduction in any medium, provided the original work is properly cited. sequenced genome was that of Musa balbisiana (B genome) [11], first as a draft genome and later as a chromosome-scale assembly from a double haploid [12]. In the meantime, draft assemblies of Musa itinerans [13], E. ventricosum [14], Musa textilis [15] and other subspecies of M. acuminata were produced [16]. A pangenome composed of the 15 individuals belonging to Ensete and Musa was also developed [17]. Benefiting from easier and cheaper access to long reads sequencing technologies and scaffolding methods, chromosome scale genome assemblies were released for Musa schizocarpa [18], Ensete glaucum [19] and a telomere-to-telomere assembly of M. acuminata was published [10]. Thanks to available reference genomes, a broad range of studies have been conducted to explore multiple aspects including genetic diversity [20], plant genome evolution [21-23], chromosome structural variation [24], gene family analyses [25-28], trait-phenotype [29, 30], association genetics [31-33] and genetic engineering [34]. All these topics need access to various types of datasets and related query or visualisation interfaces.

Here, we present an overhauled and enriched version of the Banana Genome Hub (BGH), a community database that serves as a central online platform for whole genome sequences and related omics data on *Musaceae*. We detail the implemented interfaces, and the way data were collected and curated. Finally, we list and discuss the status of sequencing projects and propose a locus name nomenclature for future projects about the genomics of *Musaceae*.

Tools and interfaces

We implemented a list of web interface and collected data to facilitate functional and comparative genomics-oriented data analyses (Figure 1). Some interfaces focus on exploration of individual genes or of a list of genes to check their location on the genome, presence in gene families, their expression patterns, their functional annotations (i.e. Gene Ontologoy (GO)) as well as associated SNP markers. Other tools enable a more global exploration of chromosome structures by looking at synteny, presence absence variation and genome ancestry mosaics. From a technical perspective, the BGH core has been developed with the Tripal toolkit (i.e. Drupal v7, Tripal v3), an open-source project supporting the development of biological databases [8, 35, 36] complemented by the development of additional modules [37]. All these elements are further described below.

Gene(s) query including orthogroups and omics-related datasets

Users have multiple ways to search for genes in the system, either using a gene locus (or a list of them), keywords, genomic coordinates powered by MegaSearch [38] or using the BLAST graphical interface searches from Sequenceserver [39] (Figure 2A). Results are connected to genome browsers [37] specific to each genome. Comparisons between genomes are facilitated by tracks showing gene annotations projected on other genomes using the lift-over tool. It allows at a glance to see missing genes and investigate possible errors in the prediction of structural gene annotation [40] (Figure 2B).

Any gene search result lists several information including gene membership to orthogroups or gene families in *Musaceae*. The three versions corresponding to the *M. acuminata* reference genome ("DH Pahang" v1, v2 and v4) were conserved in the system for traceability. To enable orthogroup visualization, we developed extension modules that support visualisation of multiple genome alignment and phylogenetic tree with all functionalities provided by MSAviewer [41] and PhyloTree [42] respectively (Figure 2C).

For users interested in gene expression patterns for specific gene(s), we built interactive interfaces based on the shiny apps technology (R package) to enable manipulation of data results from published studies [29, 43, 44]. For instance, it is possible to search for genes annotated as RGA2, a putative nucleotidebinding and leucine-rich repeat (NB-LRR)-type resistance (R) gene known to be involved in the resistance to Fusarium wilt when overexpressed [45], and to check their level of expression in a study linked to Fusarium wilt [29] (Figure 3A).

Also, additional datasets can be uploaded in the Diane suite [46] to perform differential gene expression analyses, expressionbased clustering and gene regulatory network analyses in which *Musa* references genomes were added. Besides, when a list of genes is identified, users can quickly test in a few clicks for Gene Ontology enrichment for several genomes and without the need to extract functional annotations and use external software (Figure 3B).

With regards to other OMICS, there have been increasing numbers of proteomics and metabolomics experiments in banana [30, 47–50]. To complement these resources and enable various options like experimental data overlay on metabolic pathways, we set up the latest version of PathwayTools v25 [51], named MusaCyc, that comprises a comprehensive set of interfaces to cover user needs. For instance, the carotenoid pathway has been actively studied in banana [52–54] and the Phytoene desaturase (PDS) enzyme, that can cause albinism when disrupted, was used as a proof of concept for gene editing. Using MusaCyc, the PDS gene can be easily found (Figure 3C).

Genetic variant search and usage

This section, powered by the GIGWA tool [55, 56], gives access to a range of studies related to genetic diversity [57], GWAS [31, 33], Genomic selection or chromosome structure exploration [58, 59]. Notably, available studies include SNPs of the diploid banana panel that was designed specifically for GWAS analyses [31] while corresponding plant material for this panel can be ordered for phenotyping at the International Transit Center (ITC) via the Musa Germplasm Information System (MGIS) website [60, 61]. After filtering with advanced functionality, the datasets can be exported in multiple formats for subsequent analyses such as genetic diversity studies or directly visualized in JBrowse, IGV, Flapjack (and flapjack-bytes) (Figure 4). In addition, this catalogue of variants is compliant with BrAPI v1 & v2 [62] and can be accessed programmatically and used in third party client or databases.


Pangenome viewer and exploration

A single reference genome is not enough to capture genetic diversity in a species or a genus [63, 64]. To capture the diversity of gene content across *Musaceae*, a draft cross genus (*Musa-Ensete*) pangenome was built. It revealed distinct presence/absence patterns between genera [17]. While global results were analysed, exploration of specific regions along pan-chromosomes is still to be done. To make this easier, we implemented an instance of the Panache software [65] which enables the exploration of gene presence/absence variations (PAV) within pan-chromosomes. With it, users can automatically search for PAV areas and visualize them in the interface, where each line corresponds to one of the re-sequenced individuals (Figure 5A). Multiple sorting options (taxonomy, presence or absence of a given gene, etc.) are proposed to guide users toward genomic regions rich in PAV or showing a particular pattern.



See all tools

Available Tools



Primer Designer Primer Designer allows users to design new target-specific primers in one step as well as to check the specificity of pre existing primers with BLAST.



Search for highest similarity for your sequence of interest.



Using Diane Analyse your own transcriptomics data

Genomes



Musa acuminata (Maia Oa) The selected accession, named 'Maia Oa' belongs to the subspecies of Musa acuminata spp. zebrina native to southeast Asia.

The genome seque read m



Musa acuminata (Calcutta 4) The selected accession, named Calcutta 4 belongs to the subspecies of Musa acuminata burnannica native to southeast Asia. According to MusaPedia, read



Musa acuminata (Banksii) The selected accession, named 'Banksii belongs to the subspecies of Musa acuminata spp. banksii native to southeast Asia in Papua New Guinea. Ban read more



Musa troglodytarum (Fe'i bananas) Karat (Musa troglodytarum L) is an autotripolid Fe'i banana (TTT) collected from Kosrae of The Federated States of Micronesia. kar read more



Musa beccarii Musa beccarii, endemic to Borneo, is the only species in the Musa genus, including the economically important bananas and plantai read more



Musa acuminata (DH Pahang)

Ensete glaucum (Snow banana) Ensete glaucum (2n=18) is cultivated as an ornamental plant, for its unique swollen bulbous base and large leaves. It is native from Asia with a la read more



Musa itinerans (Yunnan banana) Musa itinerans, known also as Yunnan banana, is a close relative to both banana progenitors with wide distribution across

subtropical Chin read



See all genomes

Figure 1. Screenshot of the Banana Genome Hub homepage showing a subset of available genome sequence and visualisation and analytical tools.

Genome ancestry mosaics viewer

Cultivated bananas result from a relatively limited number of sexual events with inter(sub) specific hybridizations and recombination [67]. The different ancestral contributions can be represented as genomic segments of distinct origin along the chromosomes. To provide access to recent studies that reported recombination between A and B genomes [59] and genome ancestry mosaics for a panel of diploid and triploid bananas [66], we embedded a new tool, called GeMo [67]. By selecting an samples like "Grande Naine" (AAA), an autotriploid cultivar belonging to the Cavendish subgroup, users can immediately spot the ancestral contributors of the *M. acuminata* subspecies, predominantly "banksii", "zebrina", "malaccensis" (Figure 5B). This viewer is intended to become a registry for any future studies performing in silico chromosome painting on Musaceae individuals but also enable user to manipulate their own data in a non-persistent way.

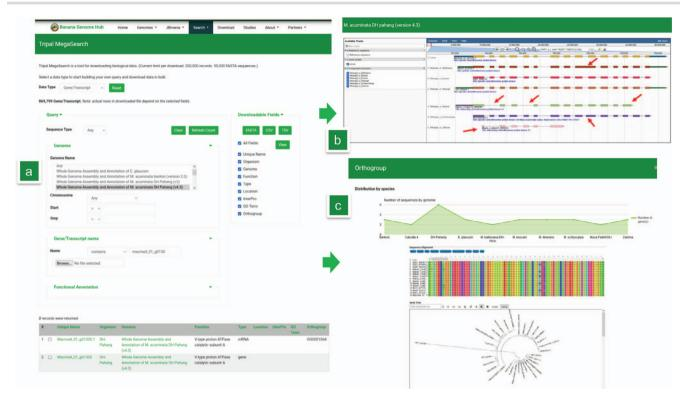


Figure 2. (A) Gene search interface enabling access results hits that can be visualized in (B) genome browser (JBrowse) with Liftoff tracks. Red arrows indicate region that are inconsistent between gene prediction and that might need curation and (C) in an orthogroup context with associated multiple alignments and phylogenetic tree

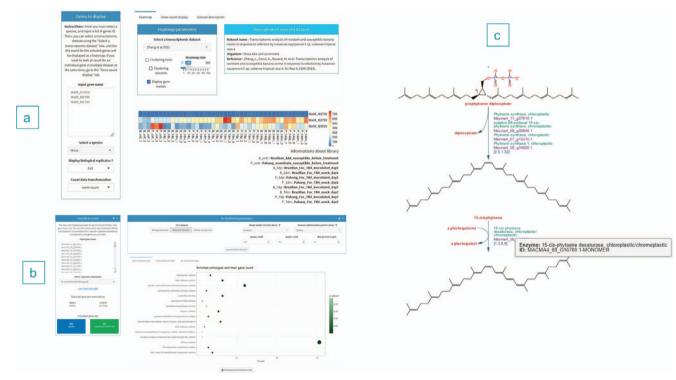


Figure 3. (A) Transcriptomic interface with a list of RGA2 genes from *M. acuminata* "DH Pahang" submitted to visualize their level of expression for a study on Fusarium wilt. (B) GO enrichment interface with a list of genes submitted. (C) First steps of the carotenoid pathways with Phytoene desaturase (PDS) identified by MusaCyc in the *Musa acuminata* genome.

Synteny viewer

The Zingiberales order evolution was shaped by lineage specific ancient whole genome duplications [7, 22] and within the *Musaceae*, for which the crown age was estimated at 59.19 Ma [68], a large number of chromosome rearrangements occurred [24, 69]. As an example, *M. acuminata* and *M. balbisiana* differ by a large translocation on chromosome1/3 and a large inversion on chromosome 5 [12]. To explore the chromosome structure between



Figure 4. Overview of the genetic variant interface powered by GIGWA (A) Main interface for the GWAS panel with discriminated variants between 2 groups (seeded vs non-seeded) (B) Statistics of SNPs along Chromosome 2. (C) SNP visualization in JBrowse from the GIGWA interface (D) Data export online for graphical previews of genotype data in Flapjack-bytes.

genome assemblies, SynVisio [70] was implemented for syntenic block visualization. It enables the comparison of two or more genomes (Figure 5C) and supports multi-resolution analysis and interactive filtering. Users can compare genomes one to one or in multi-genome mode. Conveniently, it also allows downloading high-quality images. Such a tool will be increasingly relevant as new assemblies are produced to visualize and understand fusion and fission events between chromosomes in *Musaceae* where different basic chromosome numbers exist (from 7 to 11 haploid chromosomes).

Database construction and content Collection of genome assemblies and gene annotation

We collected 16 publicly released *Musaceae* nuclear genome sequences (8 high-quality and 8 draft sequences) that were released publicly (Table 1) as well as 91 chloroplast assemblies [68, 71–75]. Functional annotations from InterPro were obtained using InterProScan [76]. Gene ontology (GO) were retrieved by combining results from interpro2go and BlastP on SwissProt and TrEMBL [77]. For each assembly, they were compared and mapped using Liftoff [40]. When available, TE annotations from published studies were inserted into JBrowse.

Only minimal modifications of the assemblies or annotations from their description in publications are intended, to facilitate comparisons and traceability. In some cases, however, we improved the gene annotation: in agreement with data providers, we filtered *M. balbisiana* PKW for TE and released a new annotation; we also released a new annotation for *M. balbisiana* "DH PKW" where we reversed some chromosomes to be consistent with the orientation in *M. acuminata* "DH Pahang" and *Musa schizocarpa*.

Transcriptomics and pathway related datasets

Transcriptomics data supplied by the community were included [12, 43, 44, 79, 81]. RNAseq data were mapped using STAR [82] and added in JBrowse as mapped tracks and in the download section. Whenever possible, derived reads count from published transcriptomics studies were collected and connected to the transcriptomics interface [29, 43, 44]. For pathway related information, enzymes and metabolic pathways were predicted from the protein-coding genes of *M. acuminata* "DH Pahang" v4. Enzyme Classification (EC) numbers were predicted combining both tools PRIAM [83] and BlastKOALA [84]. As a result, data were inferred for 774 pathways, 6762 enzymatic reactions and 97 transport reactions. A total of 8220 enzymes have been annotated and are available in the pathway tools section of the BGH.

Comparative genomic analysis

We identified syntenic genes in the five chromosome scale assemblies available for *Musaceae*. Protein-coding genes were processed to identify reciprocal best hits (RBH) with BLASTP (e-value 1e-10) followed by MCScanX (e-value 1e-5, max gaps 25) [85].

Gene family identification

Protein-coding genes from *E. glaucum* v1, *M. acuminata* ("DH Pahang" v2, Zebrina "Maia Oa", "Calcutta 4" and "Banksii"), *M. balbisiana* v1.1 and *M. schizocarpa* v1 were processed using OrthoFinder v2.5.2 [86] with default parameters. We built the alignments and gene trees by applying our phylogenomic workflow, as implemented in GreenPhylDB [87].

Genetic variants

SNP markers from multiple studies were retrieved and inserted into the GIGWA v2 genotyping database [55]. Quality checks, read mapping on reference genomes, SNP calling and variant effect in

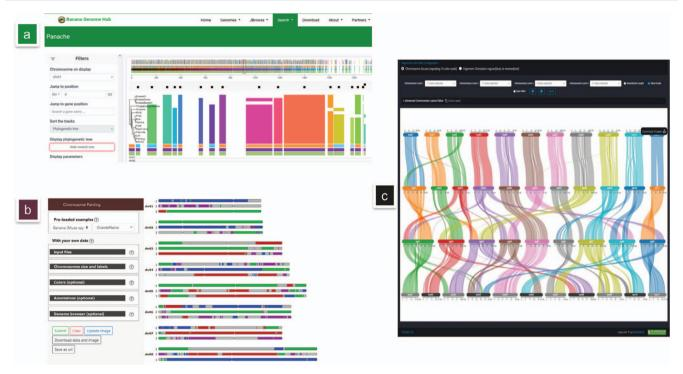


Figure 5. Overview of proposed web interfaces for comparative genomics within Musaceae. (A) Overview of the Musaceae Pangenome represented with the Panache interface. (B) Examples of genome ancestry mosaics. (C) Synteny between Ensete glaucum, Musa acuminata, Musa balbisiana and M. schizocarpa using Synvisio.

genic regions were conducted as described in [1]. The outputs of the analyses were produced in the variant call format (VCF), then loaded in GIGWA with associated metadata [55].

Pangenome

Pangenome assembly, gene annotation and PAV matrix were collected from [17]. The study was based on 15 accessions across *Musa* and *Ensete* sequenced with short read technologies. To define the presence-absence of genes in the different accessions, they assembled the pangenome iteratively and annotated the genes in the new contigs, then proceeded with read mapping.

Genome and transcriptome sequencing status

The curated list of SRA genomic resources was searched on NCBI SRA [88] by filtering on Taxonomic ids for *Musa* and *Ensete* and metadata was extracted from BioSample metadata descriptions. Information on ongoing projects was obtained by personal communications and interactions within the scientific community.

Discussion and perspectives

The Banana Genome Hub is a comprehensive platform dedicated to the genomics of a specific plant family – the *Musaceae* - as it has been developed for other families such as the Rosaceae [89] or the Juglandaceae [90]. The core functionalities are similar by providing access to genome datasets via JBrowse [91], BLAST, synteny and gene families viewers. However, the BGH has some specificities taking into account the nature of the plant and the existing ecosystems of tools and databases in the community.

An innovative pangenomics-related interface, Panache [65], has been implemented to support exploration of presenceabsence variation (PAV). Both provides possible valuable resources for the design and exploration of precision genetics studies being conducted in the genus *Musa* [52, 92]. Besides, as a vegetatively propagated plant with low fertility, unravelling the genome ancestry mosaics of cultivated bananas has been initiated to decipher it complex domestication history [66] and we provide a unique way to store and visualize, through GeMo, future work in that direction. For functional oriented studies, users have now access to handy interface to check gene expression and functional enrichment.

Furthermore, the BGH intends to complement other databases on bananas and contribute to a better conservation and use of *Ensete* and *Musa* genetic resources. Contrary to the other portal [89, 90], the BGH does not intend to develop its own breeding module but rather proposes to implement BrAPI standards [62] to increase interoperability with the Banana instance of Breedbase [93]; which has been specifically designed for this purpose and that is actively supported by some banana breeding programs. Like GDR [89], a catalogue of variants is curated to provide facilitated access to data for SNP-based published studies. This catalogue, maintained by a different system, is shared with the Musa Germplasm Information System (MGIS) [60] to connect with the existing diversity of genetic resources conserved and documented in genebanks.

While the *Musaceae* family contains 80 species classified in three genera, the Banana Genome Hub includes all publicly available whole genomes for eight species from two genera. Therefore, the BGH is designed to hold more whole genomes, and still has high potential to grow and to propose new tools to efficiently exploit new datasets considering specificities of the crop (e.g. polyploidy, structural variations). We will continue to curate and add new genome assemblies and related OMICS data as they become publicly available. Given the level of structural variation including chromosome rearrangements that are now well documented between the six species, high quality (N50 nearing average chromosome length) genome sequences (currently supported by Hi-C and/or long-molecule sequencing and genetic mapping data) are required as references.

Table 1. List of genome sequence assemblies accessible via Banana Genome Hub. (CS: chromosome scale; SR: short reads; LR: long reads)

Species	Genotype	Version	Technology	Status	Comments	References
Musa acuminata	DH Pahang	1	Sanger + Illumina SR	High quality draft	1st reference (A genome)	[7]
M. acuminata	DH Pahang	2	Illumina SR + optical map	Improved high quality draft	6 /	[9]
M. acuminata	DH Pahang	4	Nanopore LR + Illumina	Telomere to telomere	Final version	[10]
M. acuminata	Banksii	2	Illumina + PacBio LR	Draft	CS in progress	[16]
M. acuminata	Maia Oa	1	Illumina SR	Draft	CS in progress	[16]
M. acuminata	Calcutta 4	1	Illumina SR	Draft	CS in progress	[16]
Musa balbisiana	PKW	1	Illumina SR	Draft		[11]
M. balbisiana	DH PKW	1.1	Illumina SR, PacBio LR + Hi-C	Chromosome scale	B genome reference	[12]
Musa itinerans	-	1	Illumina SR	Draft		[13]
Musa schizocarpa	-	1	Nanopore LR + Bionano	Chromosome scale	S genome	[18]
Ensete glaucum	-	1	Nanopore LR + Hi-C	Chromosome scale		[19]
Ensete ventricosum	Bedadeti	3	Illumina SR	Draft (download only)		[14, 78]
Musa textilis (abaca)	abuad	-	Illumina SR PacBio LR	Draft (download only)	CS in progress	[15]
M. acuminata	Dwarf Cavendish	1	Illumina SR	Draft (download only)		[79]
Musa troglodytarum	Karat	1	Nanopore LR + Illumina SR + PacBio LR + Hi-C	Chromosome scale		[80]
Musa beccarii		1	Nanopore LR + Hi-C	Chromosome scale		Early advance

Table 2. Examples of genebanks or germplasm collection where material can be requested for research purposes

Collection name	Country	# Available Accessions	Distribution	Conditions	Access
International Transit Center (ITC)	Belgium	990	International	Free of charges (SMTA)	https://www.crop-diversity.org/ mgis/moos/how-to-order
CRB Plantes Tropicales Antilles CIRAD-INRAe (CRB-PT)	Guadeloupe, France	381	International	Free except transport (SMTA)	http://crb-tropicaux.com/Portail
International Institute of Tropical Agriculture (IITA)	Nigeria	275	Regional (Africa)	Free of charges (SMTA)	https://www.genesys-pgr.org

To guide sampling for future sequencing projects and in an attempt to manage redundancy in data generation, we compile information from public sources or gleaned in conferences or from personal communications that will be regularly updated online (https://banana-genome-hub.southgreen.fr/ content/sequencing-status). The first observation is that if no genome assembly of known Musa cultivars, mostly triploids, has been released at chromosome-scale, some are underway as well as for additional wild species. Increasing accuracy of longmolecule sequencing is important to assembling haplotypes in triploid hybrids that are so important regionally and in trade. High quality whole-genome assemblies underpin exploitation of survey sequence data for allele mining or GWAS (Genome Wide Association Studies) to identify functional variants. Re-sequencing is ongoing in several germplasm collections, which will help identifying allelic and potentially copy number variation. Also, assemblies are available for chloroplast genomes on wild species, sometimes redundantly, and future effort might focus on cultivated groups and systematically cover the diversity of the family.

Whenever possible, plant material used to generate genomic data should be deposited in genebanks or national collections

(Table 2) where passport data, possibly associated with phenotype information, is documented and material distribution processes are streamlined. For instance, use of accessions from the International Transit Center (ITC) [60, 61] or the CRB Plantes Tropicales Antilles CIRAD-INRAe can facilitate traceability, reproducibility, and data integration with previous and future experiments since accessions can be sent internationally, virus indexed and free of charge for research purposes. Furthermore, missing accessions of interest can be also proposed to ITC for conservation.

Regarding gene annotation, we recommend adopting a defined nomenclature for locus tag that would consider the wide range of wild *Musaceae* species (Table S1). However, we acknowledge that further work is necessary to address the case of groups and subgroups in cultivated bananas.

Finally, we encourage scientists generating genomics data in Musaceae to contact us or the Genomics Thematic group of MusaNet (https://musanet.org) early in the publication process to make sure that general standards (chromosome orientation, gene locus) are consistent with existing resources and eventually to get support to create dedicated pages and associated tools (BLAST, JBrowse, download).

Acknowledgements

This work was partially supported of the CGIAR Research Program on Roots, Tubers and Bananas (RTB), the Agropolis Foundation (ID 1504-006) "GenomeHarvest" project through the French Investissements d'avenir programme (Labex Agro: ANR-10-LABX-0001-01). XJ. G. acknowledges support of the National Natural Science Foundation of China (No. 32070237, 31261140366). This work is technically supported by the South Green Bioinformatics platform and the CIRAD - UMR AGAP HPC Data Center. We warmly thank all data providers who proactively enrich the BGH with datasets and feedback including Sebastien Carpentier, Julie Sardos, Sijun Zheng, Nicolas Roux (Alliance Bioversity International - CIAT), David Studholme (University of Exeter), Boas Pucker (CeBiTec), Chunyan Xu, Xiaodong Fang (BGI), Ana Almeida (California State University East Bay), Wei Hu (CATAS), Mark Davey (KU Leuven), Dave Edwards, Philipp Bayer (University of Western Australia), Jose de Vega (Earlham Institute). We are grateful to Gabriel Sachter-Smith, Pat Heslop-Harrison, Julie Sardos, Ziwei Wang and Megan Hansen who provided the beautiful pictures for the homepage.

Author Contributions

M.R. and G.D. designed and managed the project. G.D. constructed the core database; V.G., M.S., E.D., G.S. developed additional modules. G.D., G.M., F-C.B., C.B. and M.R. collected and analysed datasets. P. H-H., T.S., XJ. G., N.Y., A.DH. supported the Hub with key resources. M.R. drafted the manuscript, and all authors were involved in manuscript revision and approved the submitted version.

Data availability statement

For data download, the BGH is structured by organism with regards to individual genome assemblies and also by studies that provide directory listing of the related datasets. A global download section, supported by Drupal Filebrowser module, provides FTP-like browsing capabilities for datasets (e.g. FASTA, GFF, BAM/CRAM, VCF). The catalogue of variants can also be accessed using Breeding API (BrAPI) [62]. The BGH is proposed as a FAIR (Findable, Accessible, Interoperable and Re-usable) compliant resource [94] (https://bio.tools/Banana_Genome_Hub), and according to FAIR checker (https://fair-checker.france-bioinformatique.fr/check), it scored a high level in terms of accessibility and findability (Figure S1).

Conflict of interests

The authors declare that they have no conflict of interest.

Supplementary data

Supplementary data is available at Horticulture Research online.

References

- Rouard M, Sardos J, Sempéré G et al. A digital catalog of highdensity markers for banana germplasm collections. PLANTS, PEOPLE, PLANET. 2022;4:61–7.
- 2. Borrell JS, Goodwin M, Blomme G et al. Enset-based agricultural systems in Ethiopia: a systematic review of production trends, agronomy, processing and the wider food security applications

of a neglected banana relative. PLANTS, PEOPLE, PLANET. 2020;**2**: 212–28.

- de Langhe E, Laliberte B, Chase R et al.. The 2016 Global Strategy for the conservation and use of Musa genetic resources-key strategic elements. Acta Horticulturae. 2018;1196:71–78.
- Ortiz R, Swennen R. From crossbreeding to biotechnologyfacilitated improvement of banana and plantain. *Biotechnol Adv.* 2014;**32**:158–69.
- Borrell JS, Biswas MK, Goodwin M et al. Enset in Ethiopia: a poorly characterized but resilient starch staple. Ann Bot. 2019;123: 747–66.
- 6. Chen F, Song Y, Li X et al. Genome sequences of horticultural plants: past, present, and future. *Horticulture Research*. 2019;**6**:112.
- D'Hont A, Denoeud F, Aury J-M et al. The banana (Musa acuminata) genome and the evolution of monocotyledonous plants. Nature. 2012;488:213–7.
- Droc G, Lariviere D, Guignon V et al. The Banana genome hub. Database. 2013;2013:bat035–5.
- Martin G, Baurens F-C, Droc G et al. Improvement of the banana "Musa acuminata" reference sequence using NGS data and semi-automated bioinformatics methods. BMC Genomics. 2016;17:243.
- Belser C, Baurens F-C, Noel B et al. Telomere-to-telomere gapless chromosomes of banana using nanopore sequencing. Commun Biol. 2021;4:1–12.
- Davey MW, Gudimella R, Harikrishna JA et al. A draft Musa balbisiana genome sequence for molecular genetics in polyploid, inter- and intra-specific Musa hybrids. BMC Genomics. 2013;14:683.
- Wang Z, Miao H, Liu J et al. Musa balbisiana genome reveals subgenome evolution and functional divergence. Nature Plants. 2019;5:810–21.
- Wu W, Yang Y-L, He W-M et al. Whole genome sequencing of a banana wild relative Musa itinerans provides insights into lineage-specific diversification of the Musa genus. Sci Rep. 2016;6:31586.
- Harrison J, Moore KA, Paszkiewicz K et al. A draft genome sequence for Ensete ventricosum, the drought-tolerant "tree against hunger.". Agronomy. 2014;4:13–33.
- Galvez LC, Koh RBL, Barbosa CFC et al. Sequencing and de novo assembly of abaca (Musa textilis Née) var. Abuab genome. Genes (Basel). 2021;12:1202.
- Rouard M, Droc G, Martin G et al. Three new genome assemblies support a rapid radiation in Musa acuminata (wild Banana). Genome Biology and Evolution. 2018;10:3129–40.
- 17. Rijzaani H, Bayer PE, Rouard M et al. The pangenome of banana highlights differences between genera and genomes. The Plant Genome. 2022n/a;**15**:e20100.
- Belser C, Istace B, Denis E et al. Chromosome-scale assemblies of plant genomes using nanopore long reads and optical maps. Nature Plants. 2018;4:879–87.
- 19. Wang Z, Rouard M, Biswas MK *et al.* A chromosome-level reference genome of Ensete glaucum gives insight into diversity and chromosomal and repetitive sequence evolution in the Musaceae. *GigaScience.* 2022;**11**:giac027.
- Christelová P, Langhe ED, Hřibová E et al. Molecular and cytological characterization of the global Musa germplasm collection provides insights into the treasure of banana diversity. Biodivers Conserv. 2017;26:801–24.
- Wendel JF, Jackson SA, Meyers BC et al. Evolution of plant genome architecture. Genome Biol. 2016;17:37.
- Garsmeur O, Schnable JC, Almeida A et al. Two evolutionarily distinct classes of Paleopolyploidy. Mol Biol Evol. 2014;31:448–54.

- Sass C, Iles WJD, Barrett CF et al. Revisiting the Zingiberales: using multiplexed exon capture to resolve ancient and recent phylogenetic splits in a charismatic plant lineage. *PeerJ*. 2016;4:e1584.
- 24. Martin G, Carreel F, Coriton O *et al*. Evolution of the banana genome (Musa acuminata) is impacted by large chromosomal translocations. *Mol Biol Evol*. 2017;**34**:2140–52.
- Cenci A, Guignon V, Roux N *et al.* Genomic analysis of NAC transcription factors in banana (Musa acuminata) and definition of NAC orthologous groups for monocots and dicots. *Plant Mol Biol.* 2014;**85**:63–80.
- Hu W, Zuo J, Hou X et al. The auxin response factor gene family in banana: genome-wide identification and expression analyses during development, ripening, and abiotic stress. Front Plant Sci. 2015;6:742.
- Backiyarani S, Anuradha C, Thangavelu R et al. Genome-wide identification, characterization of expansin gene family of banana and their expression pattern under various stresses. Biotech. 2022;12:101.
- Miao H, Sun P, Liu Q *et al*. Molecular identification of the key starch branching enzyme-encoding gene SBE2.3 and its interacting transcription factors in banana fruits. *Hortic Res.* 2020;7: 1–15.
- 29. Zhang L, Cenci A, Rouard M *et al.* Transcriptomic analysis of resistant and susceptible banana corms in response to infection by Fusarium oxysporum f. sp. cubense tropical race 4. Sci Rep. 2019;**9**:8199.
- Wesemael J, Hueber Y, Kissel E et al. Homeolog expression analysis in an allotriploid non-model crop via integration of transcriptomics and proteomics. Sci Rep. 2018;8:1353.
- 31. Sardos J, Rouard M, Hueber Y et al. A genome-wide association study on the seedless phenotype in Banana (Musa spp.) reveals the potential of a selected panel to detect candidate genes in a Vegetatively propagated crop. PLoS One. 2016;11:e0154448.
- Nyine M, Uwimana B, Swennen R et al. Trait variation and genetic diversity in a banana genomic selection training population. PLoS One. 2017;12:e0178734.
- Nyine M, Uwimana B, Akech V et al. Association genetics of bunch weight and its component traits in east African highland banana (Musa spp. AAA group). Theor Appl Genet. 2019;132: 3295–308.
- Naim F, Dugdale B, Kleidon J et al. Gene editing the phytoene desaturase alleles of Cavendish banana using CRISPR/Cas9. Transgenic Res. 2018;27:451–60.
- Ficklin SP, Sanderson L-A, Cheng C-H et al. Tripal: a construction toolkit for online genome databases. Database (Oxford). 2011;2011.
- Sanderson L-A, Ficklin SP, Cheng C-H et al. Tripal v1.1: a standards-based toolkit for construction of online genetic and genomic databases. Database. 2013;2013: bat075-bat075.
- Staton M, Cannon E, Sanderson L-A et al. Tripal, a community update after 10 years of supporting open source, standardsbased genetic, genomic and breeding databases. Brief Bioinform. 2021;22.
- Jung S, Cheng C-H, Buble K et al. Tripal MegaSearch: a tool for interactive and customizable query and download of big data. Database. 2021;2021:baab023.
- Priyam A, Woodcroft BJ, Rai V et al. Sequenceserver: a modern graphical user Interface for custom BLAST databases. Mol Biol Evol. 2019;36:2922–4.
- Shumate A, Salzberg SL. Liftoff: accurate mapping of gene annotations. Bioinformatics. 2021;37:1639–43.

- Yachdav G, Wilzbach S, Rauscher B et al. MSAViewer: interactive JavaScript visualization of multiple sequence alignments. Bioinformatics. 2016;32:3501–3.
- Shank SD, Weaver SKosakovsky Pond SL. Phylotree.Js a JavaScript library for application development and interactive data visualization in phylogenetics. BMC Bioinformatics. 2018;19:276.
- Zorrilla-Fontanesi Y, Rouard M, Cenci A et al. Differential root transcriptomics in a polyploid non-model crop: the importance of respiration during osmotic stress. Sci Rep. 2016;6:22583.
- Cenci A, Hueber Y, Zorrilla-Fontanesi Y et al. Effect of paleopolyploidy and allopolyploidy on gene expression in banana. BMC Genomics. 2019;20:244.
- Dale J, James A, Paul J-Y *et al.* Transgenic Cavendish bananas with resistance to Fusarium wilt tropical race 4. Nat Commun. 2017;8:1496.
- Cassan O, Lèbre SMartin A. Inferring and analyzing gene regulatory networks from multi-factorial expression data: a complete and interactive suite. BMC *Genomics*. 2021;22:387.
- Drapal M, Carvalho EB, Rouard M et al. Metabolite profiling characterises chemotypes of Musa diploids and triploids at juvenile and pre-flowering growth stages. Sci Rep. 2019;9:4657.
- Drapal M, Amah D, Schöny H et al. Assessment of metabolic variability and diversity present in leaf, peel and pulp tissue of diploid and triploid Musa spp. Phytochemistry. 2020;176: 112388.
- Price EJ, Drapal M, Perez-Fons L et al. Metabolite database for root, tuber, and banana crops to facilitate modern breeding in understudied crops. Plant J. 2020;101:1258–68.
- Du L, Song J, Forney C et al. Proteome changes in banana fruit peel tissue in response to ethylene and high-temperature treatments. Horticulture Research. 2016;3:16012.
- Karp PD, Midford PE, Billington R et al. Pathway tools version 23.0 update: software for pathway/genome informatics and systems biology. Brief Bioinform. 2021;22:109–26.
- Paul J-Y, Khanna H, Kleidon J et al. Golden bananas in the field: elevated fruit pro-vitamin a from the expression of a single banana transgene. Plant Biotechnol J. 2017;15:520–32.
- Amah D, van Biljon A, Brown A et al. Recent advances in banana (musa spp.) biofortification to alleviate vitamin a deficiency. Crit Rev Food Sci Nutr. 2019;59:3498–510.
- 54. Kozicka M, Elsey J, Ekesa B *et al.* Reassessing the costeffectiveness of high-Provitamin a bananas to reduce vitamin a deficiency in Uganda. *Front Sustain Food Syst.* 2021;**5**.
- Sempéré G, Pétel A, Rouard M et al. Gigwa v2—extended and improved genotype investigator. Gigascience. 2019;8.
- Sempéré G, Larmande PRouard M. Managing High-Density Genotyping Data with Gigwa. In: Edwards D, ed. Plant Bioinformatics: Methods and Protocols. Springer US: New York, NY, 2022, 415–27.
- 57. Sardos J, Breton C, Perrier X et al. Hybridization, missing wild ancestors and the domestication of cultivated diploid bananas. *Frontiers in Plant Science* 2022;**13**.
- Baurens F-C, Martin G, Hervouet C et al. Recombination and large structural variations shape interspecific edible bananas genomes. Mol Biol Evol. 2019;36:97–111.
- Cenci A, Sardos J, Hueber Y *et al*. Unravelling the complex story of intergenomic recombination in ABB allotriploid bananas. *Ann* Bot. 2021;**127**:7–20.
- Ruas M, Guignon V, Sempere G et al. MGIS: managing banana (Musa spp.) genetic resources information and high-throughput genotyping data. Database (Oxford). 2017;2017.

- 61. Van den houwe I, Chase R, Sardos J *et al*. Safeguarding and using global banana diversity: a holistic approach. CABI Agriculture and Bioscience. 2020;**1**:15.
- Selby P, Abbeloos R, Backlund JE et al. BrAPI—an application programming interface for plant breeding applications. Bioinformatics. 2019;35:4147–55.
- 63. Yang X, Lee W-P, Ye K *et al*. One reference genome is not enough. Genome Biol. 2019;**20**:104.
- Khan AW, Garg V, Roorkiwal M et al. Super-Pangenome by integrating the wild side of a species for accelerated crop improvement. Trends Plant Sci. 2020;25:148–58.
- Durant É, Sabot F, Conte M et al. Panache: a web browserbased viewer for linearized pangenomes. Bioinformatics. 2021;37: 4556–8.
- Martin G, Cardi C, Sarah G et al. Genome ancestry mosaics reveal multiple and cryptic contributors to cultivated banana. Plant J. 2020;102:1008–25.
- Summo M, Comte A, Martin G et al. GeMo: a web-based platform for the visualization and curation of genome ancestry mosaics. Database. 2022;2022:baac057.
- Fu N, Ji M, Rouard M et al. Comparative plastome analysis of Musaceae and new insights into phylogenetic relationships. BMC Genomics. 2022;23:223.
- 69. Wang Z, Rouard M, Biswas MK *et al.* A chromosome-level reference genome of Ensete glaucum gives insight into diversity, chromosomal and repetitive sequence evolution in the Musaceae. *GigaScience*. 2022;**11**:giac027.
- Bandi V, Gutwin C. Interactive Exploration of Genomic Conservation. In: 46th Graphics Interface Conference on Proceedings of Graphics Interface 2020 (GI'20). Canadian Human-Computer Communications Society: Waterloo, Canada, 2020.
- Martin G, Baurens F-C, Cardi C et al. The complete chloroplast genome of Banana (Musa acuminata, Zingiberales): insight into plastid monocotyledon evolution. PLoS One. 2013;8: e67350.
- Li W, Liu YGao L-Z. The complete chloroplast genome of the endangered wild Musa itinerans (Zingiberales: Musaceae). Conservation Genet Resour. 2017;9:667–9.
- 73. Shetty SM, Shah MUM, Makale K et al. Complete chloroplast genome sequence of Musa balbisianaCorroborates structural heterogeneity of inverted repeats in wild progenitors of cultivated bananas and plantains. *The Plant Genome*. 2016;9: plantgenome2015.09.0089.
- 74. Song W, Ji C, Chen Z *et al.* Comparative analysis the complete chloroplast genomes of nine Musa species: genomic features, comparative analysis, and phylogenetic implications. *Front Plant* Sci. 2022;**13**.
- Wu C-S, Sudianto E, Chiu H-L et al. Reassessing Banana phylogeny and organelle inheritance modes using genome skimming data. Front Plant Sci. 2021;12:713216.

- Zdobnov EM, Apweiler R. InterProScan an integration platform for the signature-recognition methods in InterPro. Bioinformatics. 2001;17:847–8.
- Magrane M, Consortium U. UniProt knowledgebase: a hub of integrated protein data. Database (Oxford). 2011;2011.
- Yemataw Z, Muzemil S, Ambachew D et al. Genome sequence data from 17 accessions of Ensete ventricosum, a staple food crop for millions in Ethiopia. Data in Brief. 2018;18:285–93.
- 79. Busche M, Pucker B, Viehöver P *et al*. Genome sequencing of Musa acuminataDwarf Cavendish reveals a duplication of a large segment of chromosome 2. *Genetics*. 2020;**10**:37–42.
- Li Z, Wang J, Fu Y et al. The Musa troglodytarum L genome provides insights into the mechanism of non-climacteric behaviour and enrichment of carotenoids. BMC Biol. 2022;20:186.
- Sambles C, Venkatesan L, Shittu OM et al. Genome sequencing data for wild and cultivated bananas, plantains and abacá. Data in Brief. 2020;33:106341.
- Dobin A, Davis CA, Schlesinger F et al. STAR: ultrafast universal RNA-seq aligner. Bioinformatics. 2013;29:15–21.
- Claudel-Renard C, Chevalet C, Faraut T et al. Enzyme-specific profiles for genome annotation: PRIAM. Nucleic Acids Res. 2003;**31**:6633–9.
- Kanehisa M, Sato YMorishima K. BlastKOALA and GhostKOALA: KEGG tools for functional characterization of genome and Metagenome sequences. J Mol Biol. 2016;428:726–31.
- Wang Y, Tang H, DeBarry JD et al. MCScanX: a toolkit for detection and evolutionary analysis of gene synteny and collinearity. Nucleic Acids Res. 2012;40:e49.
- Emms DM, Kelly S. OrthoFinder: solving fundamental biases in whole genome comparisons dramatically improves orthogroup inference accuracy. *Genome Biol.* 2015;16:157.
- Guignon V, Toure A, Droc G et al. GreenPhylDB v5: a comparative pangenomic database for plant genomes. Nucleic Acids Res. 2021;49:D1464–71.
- Leinonen R, Sugawara H, Shumway M et al. The sequence read archive. Nucleic Acids Res. 2011;39:D19–21.
- Jung S, Ficklin SP, Lee T et al. The genome database for Rosaceae (GDR): year 10 update. Nucleic Acids Res. 2014;42:D1237–44.
- 90. Guo W, Chen J, Li J et al. Portal of Juglandaceae: a comprehensive platform for Juglandaceae study. Hortic Res. 2020;**7**:1–8.
- 91. Buels R, Yao E, Diesh CM *et al.* JBrowse: a dynamic web platform for genome visualization and analysis. *Genome* Biol. 2016;**17**:66.
- Tripathi JN, Ntui VO, Shah T et al. CRISPR/Cas9-mediated editing of DMR6 orthologue in banana (Musa spp.) confers enhanced resistance to bacterial disease. Plant Biotechnol J. 2021;19:1291–3.
- Morales N, Ogbonna AC, Ellerbrock BJ et al. Breedbase: a digital ecosystem for modern plant breeding. G3 Genes|Genomes|Genetics. 2022;12:jkac078.
- Wilkinson MD, Dumontier M, Aalbersberg IJ et al. The FAIR guiding principles for scientific data management and stewardship. Scientific Data. 2016;3:160018.