

Learning mixtures-of-experts from heterogenous and high-dimensional data

Faïcel Chamroukhi




CMStatistics, December 17, 2023




Real-world data are complex



- Heterogenous, Multimodal, High-Dimensional, Unlabeled, Possibly Massive ...
- Need for adapted analysis tools




Acoustics : scene listening (marine, terrestrial)



Health & Well Being : Activity recog.




Predictive Maintenance




Health : Medical images




Dual-energy computed tomography



Climate/Environment : meteorological data







Faïcel Chamroukhi



Scientific Challenges



- Establish well-principled (with statistical guarantees) predictions in heterogeneous and high-dimensional situations,
- Construct efficient algorithms that operate in unsupervised way and provide interpretable solutions with computational guarantees.

Scientific framework

 \hookrightarrow Latent variable models : $f(x|\theta) = \int_{\mathcal{Z}} f(x, z|\theta) dz$

 $\,\hookrightarrow\,$ Inference, unsupervised representation and Selection in high-dimension

- **1** Scientific Challenges
- 2 Latent Variable Models
 - Mixture models
 - Mixtures of Experts Models
- 3 High-Dimensional Learning
 - Learning with high-dimensional predictors
 - Learning with functional predictors

Approximation capabilities of finite mixture distributions



Density approximation in Unsupervised Learning

- **Data** : observations $\{x_i\}$ from $X \in \mathbb{X} \subset \mathbb{R}^d$ of density (multimodal) $f \in \mathcal{F}$
- **Objective** : approximate the density *f* (and represent the data, e.g. *clustering*)
- Solution : Approximate f within the class H^φ = ⋃_{K∈ℕ*} H^φ_K of finite location-scale mixture h^φ_K (of K-components) of density φ (e.g., Gaussian), where

$$\mathcal{H}_{K}^{\varphi} = \left\{ h_{K}^{\varphi}\left(\boldsymbol{x}\right) := \sum_{k=1}^{K} \pi_{k} \frac{1}{\sigma_{k}^{d}} \varphi\left(\frac{\boldsymbol{x} - \boldsymbol{\mu}_{k}}{\sigma_{k}}\right), \boldsymbol{\mu}_{k} \in \mathbb{R}^{d}, \sigma_{k} \in \mathbb{R}_{+}, \pi_{k} > 0 \,\forall k \in [K], \sum_{k=1}^{K} \pi_{k} = 1 \right\}$$

Theorem : Universal approximation of finite location-scale mixtures

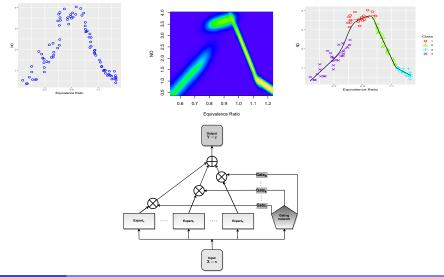
- (a) Given any p.d.f $f, \varphi \in \mathcal{C}$ and a compact set $\mathbb{X} \subset \mathbb{R}^d$, there exists a sequence $(h_K^{\varphi}) \subset \mathcal{H}^{\varphi}$, such that $\lim_{K \to \infty} \sup_{\boldsymbol{x} \in \mathcal{X}} |f(\boldsymbol{x}) h_K^{\varphi}(\boldsymbol{x})| = 0$.
- (b) For $p \in [1, \infty)$, if $f \in \mathcal{L}_p$ (Lebesgue p.d.f) and $\varphi \in \mathcal{L}_\infty$ (essentially bounded p.d.f), there exists a sequence $(h_K^{\varphi}) \subset \mathcal{H}^{\varphi}$, such that $\lim_{K \to \infty} \|f h_K^{\varphi}\|_{\mathcal{L}_p} = 0$.

[J. Communications in Statistics - Theory and Methods, 2022] [PhD, TT Nguyen 2021]

Heterogeneous regression-type data



Mixtures-of-Experts as good candidates to model a response Y given covariarte.s X when governed by a hidden structure accounting for heterogeneity



Apprentissage par Modèles de Mélanges d'Experts (ME)



- **Context**: *n* observations { x_i, y_i } from a pair (X, Y) $\in \mathbb{X} \times \mathbb{Y}$ with unknown conditional p.d.f $f \in \mathcal{F} = \{f : \mathbb{X} \times \mathbb{Y} \to \mathbb{R}_+ | \int_{\mathbb{Y}} f(y|x) d\lambda(y) = 1, \forall x \in \mathbb{X} \}$
- **High-dimensional setting** : $\mathbb{X} \subseteq \mathbb{R}^d$, $\mathbb{Y} \subseteq \mathbb{R}^q$, with $d, q \gg n$ and heterogeneous.
- **Objectifs :** Regression ; Clustering ; Model selection
- **Solution :** Approximate *f* within the class of **mixtures-of-experts** :

Let φ be a p.d.f (compactly supported on $\mathbb{Y} \subseteq \mathbb{R}^q$), we define the functional classes :

- Location-scale family : $\mathcal{E}_{\varphi} = \left\{ \phi_q(\boldsymbol{y}; \boldsymbol{\mu}, \sigma) := \frac{1}{\sigma^q} \varphi\left(\frac{\boldsymbol{y}-\boldsymbol{\mu}}{\sigma}\right); \boldsymbol{\mu} \in \mathbb{Y}, \sigma \in \mathbb{R}_+ \right\}.$
- Mixture of location-scale experts with softmax activation network : SGaME :

$$\mathcal{H}_{S}^{\varphi} = \left\{ \left| \begin{array}{c} h_{K}^{\varphi}(\boldsymbol{y}|\boldsymbol{x}) := \sum_{k=1}^{K} g_{k}\left(\boldsymbol{x};\boldsymbol{\gamma}\right) \phi_{q}\left(\boldsymbol{y};\boldsymbol{\mu}_{k},\sigma_{k}\right) \\ \\ + \sum_{k=1}^{K} g_{k}\left(\boldsymbol{x};\boldsymbol{\mu}_{k},\sigma_{k}\right) \\ \\ + \sum_{k=1}^{K} g_{k}\left(\boldsymbol{x};\boldsymbol{\mu}_{k},\sigma_$$

Theorem : Approximation capabilities of isotropic mixtures-of-experts SGaME

- (a) For $p \in [1, \infty)$, $f \in \mathcal{F}_p \cap \mathcal{C}$, $\varphi \in \mathcal{F} \cap \mathcal{C}$, $\mathbb{X} = [0, 1]^d$, there exists a sequence $(h_K^{\varphi}) \subset \mathcal{H}_S^{\varphi}$ such that $\lim_{K \to \infty} \left\| f h_K^{\varphi} \right\|_{\mathcal{L}_p} = 0$.
- (b) For $f \in \mathcal{F} \cap \mathcal{C}$, if $\varphi \in \mathcal{F} \cap \mathcal{C}$, d = 1, there exists a sequence $(h_K^{\varphi}) \subset \mathcal{H}_S^{\varphi}$ such that $\lim_{K \to \infty} h_K^{\varphi} = f$ almost uniformly.

[PhD TT. Nguyen, 2021] [Journal of Stat. Distributions and Applicat., 2021] [Neurocomputing, 2019] [WIREs DMKD 2018]

Open-Source Toolkit



Learning via the EM algorithm

SaMUraiS : open source software for statistical time-series analysis



SaMUraiS : StAtistical Models for the UnsupeRvised segmentAtIon of time-Series

Available algorithms and Packages

RHLP : Regression with Hidden Logistic Process R software Matlab software R software Matlab software HMMR : Hidden Markov Model Regression Matlab software **PWR** : Piece-Wise Regression R software MBHLP · Multivariate RHI P Matlab software R software Matlab software MHMMR : Multivariate HMMR R software MPWR : Multivariate PWR R software Matlab software

Include estimation, segmentation, approximation, model selection, and sampling

Principled robustness in learning with MoE

System×

Principled robustness in regression and clustering

kth exi

- Questionings : Prediction (non-linear regr., classification) & clustering in presence of Outliers, with potentially skewed, heavy-tailed distributions
- Answering : Robust MoE that accommodate asymmetry, heavy tails, and outliers

$$m(y|\mathbf{r}, \mathbf{x}; \boldsymbol{\theta}) = \sum_{k=1}^{K} \underbrace{g_k(\mathbf{r}; \boldsymbol{\alpha})}_{\text{Softmax Gating Network}} \underbrace{S\mathcal{T}(y; \mu(\mathbf{x}; \boldsymbol{\beta}_k), \sigma_k, \boldsymbol{\lambda}_k, \nu_k)}_{\text{Skew-t Expert Network}}$$

 $\pi_k = [0.4, 0.6], \, \mu_k = [-1, 2] \, ; \, \sigma_k = [1, 1] \, ; \, \nu_k = [3, 7] \, ; \, \lambda_k = [14, -12] \, ; \,$

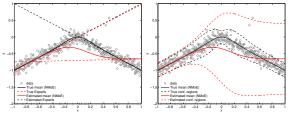
Flexible and robust generalization of the standard MoE models


For $\{\nu_k\} \to \infty$, STMoE reduces to SNMoE; For $\{\lambda_k\} \to 0$, STMoE reduces to TMoE. For $\{\nu_k\} \to \infty$ and $\{\lambda_k\} \to 0$, StMoE approaches the NMoE.

[Neurocomputing, 2017]	[Neural Networks, 2016c]	[IJCNN 2016]
Faïcel Chamroukhi	CMStatistics, December 17, 2023	8/22

Robust learning with mixtures-of-experts models








n = 500 observations with 5% of outliers (x; y = -2) : Normal fit

Tone data with 10 outliers (0, 4) : Normal fit



n = 500 observations with 5% of outliers (x; y = -2) : Robust fit

Tone data with 10 outliers (0, 4) : Robust fit

[Neurocomputing, 2017]

[Neural Networks, 2016c]

CMStatistics, December 17, 202

Open-Source Toolkit



MEteorits : open-source soft. Robust learning with mixtures-of-experts models



MEteorits : Mixtures-of-ExperTs modEling for cOmplex and non-noRmal dIsTributionS

Available algorithms and Packages

NMoE : Normal Mixture-of-Experts SNMoE : Skew-Normal Mixture-of-Experts tMoE : Robust MoE using the *t*-distribution StMoE : Skew-t Mixture-of-Experts




- Meteorits include sampling, fitting, prediction, clustering with each MoE model

- Non-normal mixtures (and MoE) is a very recent topic in the field

Dual-energy computed tomography (DECT) image Clustering



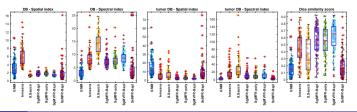
- Learning from Multimodal information in Healthcare/Radiology
- Cancer detection in Radiology : DECT clustering [Diagnostics (AI in medicine), 2022] Spatial mixture of functional regressions for dual-energy CT images $m(\boldsymbol{y}|\boldsymbol{x}, \boldsymbol{v}; \boldsymbol{\theta}) = \sum_{k=1}^{K} \alpha_k(\boldsymbol{v}; \boldsymbol{\alpha}) f_k(\boldsymbol{y}|\boldsymbol{x}; \boldsymbol{\theta}_k)$ where $\alpha_k(\boldsymbol{v}; \boldsymbol{\alpha}) = \frac{w_k \phi_3(\boldsymbol{v}; \boldsymbol{\mu}_k, \mathbf{R}_k)}{\sum_{\ell=1}^{K} w_\ell \phi_3(\boldsymbol{v}; \boldsymbol{\mu}_\ell, \mathbf{R}_\ell)}$





(b) Dice=0.84, DB=1.64/6.92

DECT multimodal Data : 3D voxels & energy levels Expert Annotation Automatic Annotation



Learning with high-dimensional predictors



Questioning : Prediction (non-linear regr., classification) & clustering in presence of

- [1.] High-dimensional predictors : $X_i \in \mathbb{R}^p$ with $p \gg n$
- [2.] Functional predictors : $X_i(t)$, $t \in \mathcal{T} \subseteq \mathbb{R}$ {eg. continuously recorded variables}

 $\,\hookrightarrow\,$ Look for parsimonious and interpretable methods

[1.] HDME : High-Dimensional Mixtures-of-Experts

• Learning : PMLE $\widehat{\theta}_n \in \arg \max_{\theta} \sum_{i=1}^n \log h_K^{\varphi}(y_i | x_i; \theta) - \mathsf{pen}(\theta)$

•
$$\hookrightarrow$$
 LASSO penalty : $\operatorname{Pen}_{\lambda}(\boldsymbol{\theta}) = \sum_{k=1}^{K} \lambda_k \|\boldsymbol{\beta}_k\|_1 + \sum_{k=1}^{K-1} \gamma_k \|\boldsymbol{w}_k\|_1$
Experts Net.

- \hookrightarrow encourages sparse solutions & performs estimation and feature selection
- → computationally attractive (Avoid matrix inversion; univariate updates)
 > Software Toolbox HDME on Github (GaussRMoE, LogisticRMoE, PoissonRMoE)

[PhD] Bao Tuyen Huynh. Estimation and Feature Selection in High-Dimensional Mixtures-of-Experts Modes/s . PhD Thesis, Normandie Université, 2019.


[J] Chamroukhi &Huynh. Regularized Maximum Likelihood Estimation and Feature Selection in Mixtures-of-Experts Models. Journal de la Société Francaise de Statistique, Vol. 160(1), pp :57–85, 2019

[J] Huynh & C. Estimation and Feature Selection in Mixtures of Generalized Linear Experts Models. arXiv :1810.12161, 2019


Model selection




(a) Raw Ethanol data set

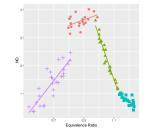



Collection of MoE models with linear mean functions characterized by 2-5 clusters



(b) Our best data-driven MoE model







Measuring uncertainty in high-dimensional learning



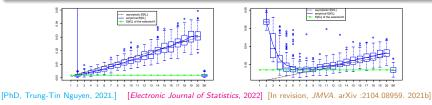
Questioning : Prediction (non-linear regr., classification) & clustering in presence of High-dimensional predictors : Data $\mathcal{D}_n = (\mathbf{X}_i, Y_i)_{i=1}^n$ where $\mathbf{X}_i \in \mathbb{R}^p$ with $p \gg n$ HDME : High-Dimensional MoE : PMLE $\hat{\theta}_n \in \arg\max_{\theta} \sum_{i=1}^n \log h_K^{\varphi}(y_i|\mathbf{x}_i; \theta) - \operatorname{pen}(\theta)$

Theorem : Non-asymptotic oracle inequality for collection of MoE models

Result : \exists constants C et $\kappa(\rho, C_1) > 0$ ($C_1 > 1$) s.that whenever for $\mathbf{m} \in \mathcal{M}$, pen(\mathbf{m}) $\geq \kappa(\rho, C_1)$ [($C + \ln n$) dim ($\mathcal{H}_{\mathbf{m}}$) + $z_{\mathbf{m}}$], the estimator PMLE $\hat{h}_{\widehat{\mathbf{m}}}$ satisfies

$$\mathbb{E}\left[\mathrm{JKL}_{\rho}^{\otimes n}\left(f,\widehat{h}_{\widehat{\mathbf{m}}}\right)\right] \leq C_{1} \inf_{\mathbf{m}\in\mathcal{M}} \left(\inf_{h_{\mathbf{m}}\in\mathcal{H}_{\mathbf{m}}} \mathrm{KL}^{\otimes n}\left(f,h_{\mathbf{m}}\right) + \frac{\mathsf{pen}(\mathbf{m})}{n}\right) + \frac{\kappa\left(\rho,C_{1}\right)C_{1}\xi}{n} + \frac{\eta + \eta'}{n}$$

■ A non-asymptotic result. If pen(m) is well chosen, then our PMLE behaves in a comparable manner compared to **the best (oracle) model** $\mathcal{H}_{\mathbf{m}^{\star}}$ in the collection, minimizing the risk : $\inf_{\mathbf{m}\in\mathcal{M}} \left(\inf_{h_{\mathbf{m}}\in\mathcal{H}_{\mathbf{m}}} \operatorname{KL}^{\otimes n}(f,h_{\mathbf{m}}) + \frac{\operatorname{pen}(\mathbf{m})}{n} \right) (f \text{ is unknown}).$



Functional Data Analysis (Open-Source Toolkit)



FLaMingoS : open source software for learning from functions



FLaMingoS : Functional Latent datA Models for clusterING heterogeneOus time-Series

Available algorithms and Packages

mixRHLP : Mixture of Regressions with HLPs
mixHMM : Mixture of Hidden Markov Models (HMMs)
mixHMMR : Mixture of HMM Regressions
PWRM : Piece-Wise Regression Mixture
uReMix : Unsupervised Regression Mixtures



- \hookrightarrow A flexible full generative modeling for FDA
- \hookrightarrow Could be extended to the multivariate case without a major effort

System×

[2.] Learning with functional predictors




FIGURE – n = 35 daily mean temperature measurement curves (X_i) in different stations (Left) and the log of precipitation values (Y_i) visualized with the climate regions (Z_i) (Right).

- Relate functional predictors $\{X(t) \in \mathbb{R}; t \in \mathcal{T} \subset \mathbb{R}\}$ to a scalar response $Y \in \mathcal{Y} \subset \mathbb{R}$
- Regression and classification of heterogeneous responses given functional predictors
 - (1) generative functional modeling, sparsity and feature selection (high-dimension)
 - (2) User guideline : keep an interpretable fit

[2.] Functional Mixtures-of-Experts (and Different Learning strategies, in particular)

$$= Y_i = \beta_{\boldsymbol{z}_i,0} + \int_{\mathcal{T}} X_i(t) \beta_{\boldsymbol{z}_i}(t) dt + \varepsilon_i \text{ avec } h_{\boldsymbol{z}}(X_i(.)) = \alpha_{\boldsymbol{z}_i,0} + \int_{\mathcal{T}} X_i(t) \alpha_{\boldsymbol{z}_i}(t) dt$$

Lasso-type Regularized MLE w.r.t the <u>derivatives</u> of the $\alpha(\cdot)$ and $\beta(\cdot)$ functions

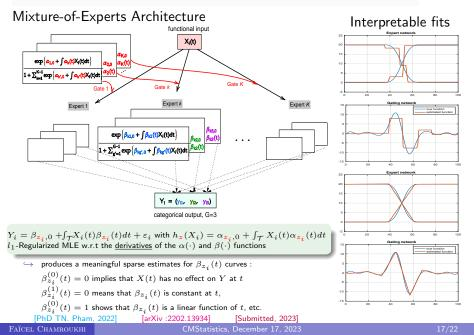
[Preprint] Chamroukhi, Pham, Hoang, McLachlan. Functional Mixtures-of-Experts. arXiv :2202.02249, Feb, 2022 (Under Review, Statistics and Computing)

Faïcel Chamroukhi

CMStatistics, December 17, 2023

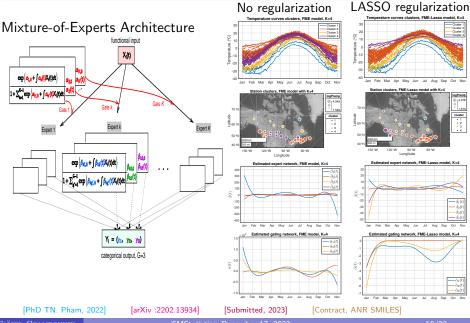
Interpretable learning with time-series inputs





Interpretable learning with time-series inputs





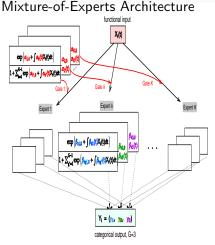
el Chamroukhi

CMStatistics, December 17, 202


18/22

Interpretable learning with time-series inputs







produces a meaningful sparse estimates for $\beta_{z_i}(t)$ curves : $\beta_{z_i}^{(0)}(t) = 0$ implies that X(t) has no effect on Y at t $\beta_{z_i}^{(1)}(t) = 0$ means that $\beta_{z_i}(t)$ is constant at t, $\beta_{z_i}^{(0)}(t) = 1$ shows that $\beta_{z_i}(t)$ is a linear function of t, etc. [PhD TN. Pham, 2022] [arXiv:2202.13934]








Jan Feb Mar Apr May Jun Jul Aug Sep Oct Nov









[Contract, ANR SMILES]

Faïcel Chamroukhi

[Submitted, 2023]

Interpretable learning with functional inputs



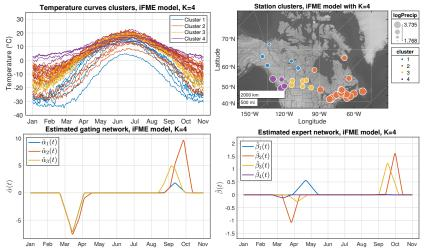


FIGURE – Clustering of temperatures (g.) predicted (log)-precipitations (d.) (Atlantic, Pacific, Continental and Arctic), and parameter functions (bg - bd.)

Some references



- Faicel Chamroukhi, Thien Nhat Pham, Van Ha Hoang and Geoffrey J McLachlan. Functional Mixtures-of-Experts. arXiv preprint arXiv:2202.02249, 2022
- TrungTin Nguyen, Faicel Chamroukhi, Hien D. Nguyen and Geoffrey J. McLachlan. Approximation of probability density functions via location-scale finite mixtures in Lebesgue spaces. Communications in Statistics Theory and Methods Taylor & Francis., Vol. 52(14), pages :5048-5059, 2023
- Nguyen, TrungTin, Nguyen, Hien Duy, Chamroukhi, Faicel and Forbes, Florence. A non-asymptotic approach for model selection via penalization in high-dimensional mixture of experts models. Electronic Journal of Statistics Institute of Mathematical Statistics and Bernoulli Society., Vol. 16(2), pages :4742-4822, 2022
- Chamroukhi, Faicel, Brivet, Segolene, Savadjiev, Peter, Coates, Mark and Forghani, Reza. DECT-CLUST : Dual-Energy CT Image Clustering and Application to Head and Neck Squamous Cell Carcinoma Segmentation. Diagnostics, Vol. 12(12), pages :3072, 2022
- Nguyen Hien Duy, Nguyen TrungTin, Chamroukhi Faicel and McLachlan Geoffrey John. Approximations of conditional probability density functions in Lebesgue spaces via mixture of experts models. Journal of Statistical Distributions and Applications SpringerOpen., Vol. 8(1), pages :1-15, 2021
- Nguyen, T Tin, Nguyen, Hien D, Chamroukhi, Faicel and McLachlan, Geoffrey J. Approximation by finite mixtures of continuous density functions that vanish at infinity. Cogent Mathematics & Statistics Cogent OA., Vol. 7(1), pages :1750861, 2020
- Faicel Chamroukhi and Bao T. Huynh. Regularized Maximum Likelihood Estimation and Feature Selection in Mixtures-of-Experts Models. Journal de la Soci Franse de Statistique, Vol. 160(1), pages :57-85, March, 2019



Thank you for your attention !

