

Generating Constraint Programs for Variability Model Reasoning: A DSL and Solver Agnostic Approach

Camilo Correa, Jacques Robin, Raùl MAZO

▶ To cite this version:

Camilo Correa, Jacques Robin, Raùl MAZO. Generating Constraint Programs for Variability Model Reasoning: A DSL and Solver Agnostic Approach. ACM SIGPLAN International Conference on Generative Programming: Concepts and Experiences, Oct 2023, Lisboa, Portugal. 10.1145/3624007.3624060. hal-04330769

HAL Id: hal-04330769 https://hal.science/hal-04330769

Submitted on 8 Dec 2023

HAL is a multi-disciplinary open access archive for the deposit and dissemination of scientific research documents, whether they are published or not. The documents may come from teaching and research institutions in France or abroad, or from public or private research centers. L'archive ouverte pluridisciplinaire **HAL**, est destinée au dépôt et à la diffusion de documents scientifiques de niveau recherche, publiés ou non, émanant des établissements d'enseignement et de recherche français ou étrangers, des laboratoires publics ou privés.

Generating Constraint Programs for Variability Model Reasoning: A DSL and Solver Agnostic Approach

Camilo Correa Restrepo camilo.correa-restrepo@univparis1.fr Université Paris 1 Panthéon-Sorbonne Paris, France Jacques Robin jacques.robin@esiea.fr ESIEA Paris, France Raul Mazo raul.mazo@ensta-bretagne.fr Lab-STICC, ENSTA-Bretagne Brest, France 56 57

58 59

60

61

62

63

64

65

66

67

68

69

70

71

72

73

74

75

76

77

78

79

80

81

82

83

84

85

86

87

88

89

90

91

92

93

94

95

96

97

98

99

100

101

102

103

104

105

106

107

108

109

110

Abstract

1

2

3

4 5

6

7

8

9

10

11

12

13

14

15

16

17

18

19

20

21

22

23

24

25

26

27

28

29

30

31

32

33

34

35

36

41

42

43

44

Verifying and configuring large *Software Product Lines (SPL)* requires automation tools. Current state-of-the-art approaches involve translating Variability Models (VM) into a formalism accepted as input by a constraint solver. There are currently no standards for the Variability Modeling Languages (VML). There is also a variety of constraint solver input languages. This has resulted in a multiplication of ad-hoc architectures and tools specialized for a single pair of VML and solver, fragmenting the SPL community. To overcome this limitation, we propose a novel architecture based on model-driven code generation, where the syntax and semantics of VMLs can be declaratively specified as data, and a standard, humanreadable, formal pivot language is used between the VML and the solver input language. This architecture is the first to be fully generic by being agnostic to both VML and the solver paradigm. To validate the genericity of the approach, we have implemented a prototype tool together with declarative specifications for the syntax and semantics of two different VMLs and two different solver Families. One VML is for classic, static SPL (Feature Model) and the other is for run-time reconfigurable dynamic SPL with soft constraints to be optimized during configuration. The two solver families are Constraint Satisfaction Program (CSP) and Constraint Logic Programming (CLP).

37 CCS Concepts: • Software and its engineering → Soft ³⁸ ware product lines; Software architectures; • Comput ³⁹ ing methodologies → Model verification and valida ⁴⁰ tion.

Keywords: Software Product Lines, Automated Reasoning, Generic Architecture, Configuration Automation

- Permission to make digital or hard copies of all or part of this work for
 personal or classroom use is granted without fee provided that copies are not
 made or distributed for profit or commercial advantage and that copies bear
 this notice and the full citation on the first page. Copyrights for components
 of this work owned by others than ACM must be honored. Abstracting with
 credit is permitted. To copy otherwise, or republish, to post on servers or to
 redistribute to lists, requires prior specific permission and/or a fee. Request
 permissions from permissions@acm.org.
- GPCE, October 22–27, 2023, Cascais, Portugal
- © 2023 Association for Computing Machinery.
 ACM ISBN 078-1 4503 XXXX X (18/06 \$15.00)
- ACM ISBN 978-1-4503-XXXX-X/18/06...\$15.00
- 54 https://doi.org/XXXXXXXXXXXXXXX

ACM Reference Format:

1 Introduction

Software Product Lines Engineering (SPLE) [38] is a collection of engineering techniques for managing the design, development, and subsequent evolution of large sets of software products that share partially overlapping sets of requirements and reusable software assets implementing them. Considered as one whole, these products form the eponymous Software Product Line (SPL). Crucially, each product in a SPL is a variant that includes a specific subset of the requirements and reusable assets. This variability makes SPLE unique: it needs to be managed across the entire product line to control the quality and consistency of the products. To carry this out, SPLE prescribes the construction, verification and maintenance of an additional software artifact called a Variability Model, that represents the relationships holding among the SPL's variable requirements and the reusable assets implementing them. These models have been used for three main distinct purposes:

- *Software Mass Customization* [29] from a baseline software version with automated variant code generation from reusable artifacts.
- **Design Space Exploration** [32], *i.e.*, determining which set of design choices best satisfices¹ a set of hard (*i.e.*, must have) and soft (*i.e.*, nice to have) requirements.
- Context-aware *Autonomic Adaptation* [31, 50] through runtime self-reconfiguration.

The third purpose involves embarking the VM as a runtime artifact to support re-exploring the design space during operations to find an alternative configuration that restores requirement satisficing following an operational context change that rendered the current configuration inadequate. SPLs for such self-adaptive systems are called *Dynamic SPLs (DSPL)* [25].

¹*Satisfice* is a portmanteau word derived from *satisfying* and suffice, conveying satisfaction to a sufficent extent rather than necessarily completely.

167

168

169

170

171

172

173

174

175

176

177

178

179

180

181

182

183

184

185

186

187

188

189

190

191

192

193

194

195

196

197

198

199

200

201

202

203

204

205

206

207

208

209

210

211

212

213

214

215

In all three cases, the models support the semi-automatic 111 derivation of correct configurations, i.e., choices of cohesive 112 113 and consistent requirements that satisfy the business, technical and regulatory constraints captured by the Variabil-114 115 ity Model. Real-life, industrial SPLs are too large and complex to be *manually* verified, troubleshooted and correctly 116 configured [33]. To make things worse, these tasks need 117 to be repeated after each evolution of the SPL during its 118 119 life-cycle that routinely spans over multiple decades [11]. Automated reasoning must thus be used to repeatedly verify, 120 121 troubleshoot and (re)configure an SPL at initial design-time, evolution-time and even runtime throughout its life-cycle. 122 In most cases, the *augmented* intelligence [20] flavor of auto-123 mated reasoning is required, in which the reasoning must be 124 explainable to the team of human engineers and operators 125 managing the SPL and that have the final say concerning 126 each configuration or defect correction choice. 127

Today, there is no accepted standard for SPL Variability Models, so every SPLE automation tool uses its own *Domain-Specific Variability Modeling Language (DSVML)*.
However, despite superficial syntactic differences, at the semantic level, most DSVMLs used for Software Mass Customization define cohesive requirement sets, generally called *features*, and share four key expressive capabilities:

- SFM1 Organize these features into abstraction and composition hierarchies and associate the lowest level ones with reusable and composable concrete software assets implementing them.
- SFM2 Distinguish between *mandatory* features shared by all configurations from *optional elements* specific to strict configuration space subsets.
- SFM3 Specify ranges of alternative possibilities for the refinement of a higher-level feature into a set of lowerlevel features.
 OPULT Opulation of the set of lowerlevel features.
- SFM4 Specify simple required co-occurence or exclusion constraints between two features across the abstraction hierarchy.

149

150

151

152

DSVML providing such expressive capabilities are generally referred to as *Simple Feature Models (SFM)*. Four additional expressive capabilities are provided by DSVML which are often called *Extended Feature Models (EFM)*:

- EFM1 Structure features into sets of attributes of various
 types rather than limiting them to Boolean variables.
- **EFM3** Specify multiplicity constraints on those attributes and on relationships among features.
- **EFM4** Specify complex constraints on the values of attributes of features located anywhere in the abstraction hierarchy.

Whether SFM or EFM, all models used for Software Mass
 Customization only contain *hard* constraints that must be

collectively consistent and fully satisfied by all valid configurations. In contrast, models used for Design Space Exploration and Autonomic Adaptation also contain *soft* constraints to satisfice as much as possible rather than necessarily fully; thus their modeling languages need to be semantically more expressive.

A wide variety of approaches have been proposed to implement SPL model verification and model-guided SPL configuration in SPLE automation tools. Just like for Variability Modeling Languages, there is also currently no accepted standard API for such tools. Nevertheless, the overwhelming majority of them include a translator of the DSVML to some logical *Knowledge Representation Language (KRL)*. This allows them to reuse practically scalable *Inference Engines (IE)* developed over the last 50 years for formal software engineering and artificial intelligence. Four main paradigms of such IEs have been used to automate SPL model verification and model-guided configurations:

- SATisfiability (SAT) solvers [24] and their extensions with Satisfiability Modulo Theories (SMT) [16].
- Constraint Satisfaction Problem (CSP) solvers and their extensions for Constraint Optimization Problems (COP) [17].
- Logic Programming (LP) engines and their Constraint LP (CLP) extensions [21].
- **Description Logic (DL)** engines and their semantic web ontology reasoning extensions [5].

Notably, the foundational feature-based SPLE tool FODA used an LP engine [27], the original version of VariaMos [47] used a CLP engine, FeatureIDE [43], FlamaPy [22], Splot [35], Glencoe [42], Kernel Haven [28] and pure::variants [10], all use a SAT solver, Familiar can use either an SMT or a CSP solver [2], COFFEE used a CSP solver [48] and AUFM used a DL engine [37].

Each pair of KRL and IE from these paradigms corresponds to a different trade-off in terms of semantic expressiveness, inference scalability and reasoning explainability. The best KRL for a given SPL reasoning task is thus very much dependent on both the nature of the task and the semantic expressiveness of the DSVML used to model variability [7]. Since SPLE is a heavy upfront investment method whose "Return on Investment" takes a fairly long time before becoming tangible [38], SPLE projects have long life cycles. Therefore, both the expressiveness requirements of a DSVML and the automated reasoning tasks to analyze the VM and correctly (re)configure the SPL can evolve significantly during its life cycle.

The main common limitation of the state-of-the-art SPLE automation tools listed above is their *ad-hoc* architectures that tightly couples a single DSVML with an IE from a given automated reasoning paradigm. This impedes one from making the choice of IE follow in lockstep the evolution of the DSVML and reasoning task requirements at a cost that is low

277

278

279

310

311

312

313

314

315

316

317

318

319

320

321

322

323

324

325

326

327

328

329

330

enough to avoid denting the long-term benefits of adoptingSPLE.

In an attempt to overcome this severe limitation of current
 state-of-the-art SPLE tools, we try, in this paper, to answer
 the following open research question:

How to architect an SPLE automation tool so that IEs from
various paradigms can be seamlessly plugged in and out of
it at minimal development cost to adapt the tool's reasoning
capabilities to the evolution, throughout the SPL's life cycle, of
both the semantic expessiveness of the DSVMLs that it supports
for variability modeling and the analysis and configuration
automation tasks to run on the Variability Model?

Our first research hypothesis to answer this question is that such an architecture must satisfy the following requirements:

233

234

235

236

248

249

250

251

252

253

275

- **REQ1** Support low-cost extension of existing DSVMLs and addition of new DSVMLs.
- REQ2 Support low-cost addition of new automated reasoning tasks to run on the VM.
- REQ3 The architecture must be agnostic *w.r.t.* the logical
 KRL and IE paradigm used for automated reasoning
 on the VM, supporting low-cost addition of inter operability with solvers from different paradigms.
- REQ4 The architecture must be agnostic *w.r.t.* the DSVML
 editor tool, accepting the VM as input data exportable
 from multiple popular editors.

To satisfy these requirements, we propose the following design principles, inspired from *Model-Driven Engineering* [41]:

- **DP1** The concrete and abstract syntaxes of the DSVML should be decoupled from one another.
- DP2 They both should be *declaratively* specified as data in a
 widely used exchange format, rather than hard-coded
 in the SPLE tool.
- DP3 The semantics of the DSVML should also be *declar-atively* specified as data in a widely used exchange
 format encoding a mapping from the abstract syntax
 elements to expressions in a formal KRL.
- 261 DP4 The set of reasoning automation tasks to be run on the
 262 VM should also be *declaratively* specified as data in a
 263 widely used exchange format, which must furthermore
 264 be decoupled from any specific IE KRL.
- DP5 The many-to-many translation from the multiple 265 DSVMLs to the multiple IE KRLs should be decoupled 266 267 into a pipeline of N many-to-one transformations to a standard pivot intermediate language followed 268 by M one-to-many transformations from this pivot, 269 to avoid the combinatorially explosive cost of devel-270 oping and evolving NxM direct DSVML to IE KRL 271 272 transformations.
- DP6 This standard pivot language must be easily inter-pretable by a wide range of stakeholders.

Our second research hypothesis is that REQ1 and REQ4 can be satisfied by the combination of DP1 to DP3, REQ2 can be satisfied by DP4 and REQ3 by that of DP5. In the rest of the paper, we attempt to verify our two hypotheses.

To do so we proceed as follows. In section 2, we start 280 by presenting two SPLE reasoning task examples that we 281 have used as a first step toward validating these hypothe-282 ses. While they are small enough to fit in this article, they 283 are purposely representative of very different VM language 284 families used for very different VM purposes. In that sec-285 tion, we also explain how these tasks can be carried out 286 by leveraging, as intermediate pivot language between the 287 two different input DSVML and any logical IE input KRL, 288 the ISO standard for logical IE interoperability CLIF (Com-289 mon Logic Interchange Format) [1] following the original 290 proposal of [14]. Next, in section 3, we propose a detailed 291 SPLE tool architecture following the design principles DP1 292 to DP5 listed above. We then discuss the prototype SPLE tool 293 PLEIADES (Product Line Engineering Intelligent Assis-294 tant for Defect detection Explanation and Solving) that 295 we (a) implemented to show the practical feasibility of this 296 architecture and (b) tested on the two example tasks pre-297 sented in section 2. In section 5, we then compare PLEIADES 298 with state-of-the-art SPLE tools. Since none of them aimed 299 to satisfy requirements REQ1 through REQ4, nor explicitly 300 followed design principles DP1 to DP5, this comparison is 301 grounded on various tool versatility criteria which are met 302 by following these principles. In section 6 we discuss the 303 limitations of both the presented architecture and its cur-304 rent implementation in terms of satisfaction of requirements 305 REQ1 to REQ4 and the future work that we intend to carry 306 out to overcome them. Finally in section 7, we conclude by 307 recapitulating the original contributions of the presented 308 research. 309

2 Background and Running Examples

To illustrate our approach on concrete examples, we now present two of them. The first concerns a defect detection verification task on an SFM. The second concerns an optimal reconfiguration search for a DSPL that leverages a DSVML specifically designed for that purpose and presented in [40]. They thus represent two intentionally distant points in the space of the VM diversity encountered in the literature.

2.1 Variability Modeling Languages

2.1.1 Simple Feature Models. In Fig. 1, we present a minimalist SFM example. Its graphical concrete syntax shows features as rectangular vertices in a directed graph and the hierarchical decomposition of features in mandatory and optional sub-features as edges ending with a filled or empty circle (respectively). This decomposition forms a tree. Edges ending with an arrow represent exclusion or co-occurence

401

402

403

404

405

406

407

408

409

410

411

412

413

414

415

416

417

418

419

420

421

422

423

424

425

426

427

428

429

430

431

432

433

434

435

436

437

438

439

440

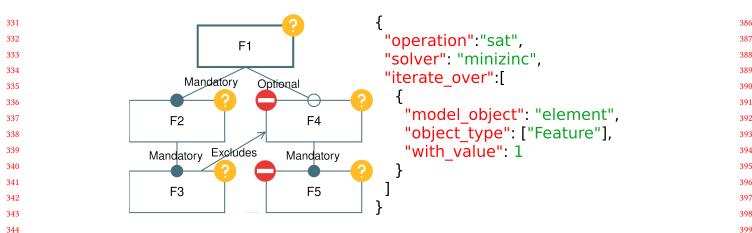


Figure 1. First part of our running example with a synthetic Feature Model. The query specifying the iterative search for dead features in the model is beside the model.

constraints among feature pairs in different branches of the
 tree.

350 Verification reasoning tasks on such VMs generally search 351 for defects, which were comprehensively categorized in [7]. 352 In figure 1 we show a SFM which contains two dead feature 353 defects. A feature is said to be "dead" if, although it is present 354 in the VM, it can never be selected in any valid configuration 355 due to contextual constraints relating to other features. Fol-356 lowing principle DP4, the text beside the SFM diagram is the 357 declarative specification in JSON [15] of the search for dead 358 feature defects reasoning task. The one-way widgets on the 359 top-left features F4 and F5 visualize the result of this task. It 360 detects that F4 and F5 are dead. F4 is dead as excluded by the 361 selection of F3, which must be selected in all configurations 362 as a mandatory descendant of the top-level feature F1. F5 is 363 also dead as a child of F4, a dead feature. 364

2.1.2 Sawyer et al.'s DSPL VML. In Fig.2, we present a
second example of reasoning task. This time it is a search
for an optimal reconfiguration leveraging the context-aware
DPSL VM of a flood early-warning system. The vocabulary
of concepts and relations of this DSPL DSVML [40] is much
more extensive than that of SFMs used in the first example.
They are the following:

- *Hard goals*, shown as green parallelograms, determine the functional requirements of the system and are analogous to features in feature models. Hard goals are structured in a decomposition hierarchy where higher level ones can be achieved by achieving all their lower level components.
- Soft Goals, shown as blue clouds, encode the non-functional requirements of the system and can be satisficed on a 0 to 4 scale, which is encoded as "--", "-", "=", "+", "+" in the model. They are themselves structured into a decomposition hierarchy. The level of satisficing of a higher level soft goal in this hierarchy is the average of the satisficing level of its lower level components.

- *Context Variables*, shown in blue rectangles on the right, encode the state of the system's context among symbolic value enumerations.
- *Operationalizations*, shown as gray hexagons, are concrete software assets that can implement the hard goals.
- *Bundles*, shown as white circles, contain integer range expressions for the multiplicity of the operationalizations that can implement a hard goal.
- *Claims*, shown as white trapezoids, express the level to which operationalizations satisfy soft Goals as a function of which has been selected.
- *Soft Influences*, shown as grey ellipses, relate the context variables to the soft goals, and determine the required level of satisfaction when the given state is determined by the context, e.g., if CV1 is "Low", the required level of satisfaction of SG5 is "++".

The VM in Fig. 2 models the various redundant means of communications available to transfer sensor data in a distributed autonomic flood early-warning system. It also supports determining which set of means represent the best trade-off between energy consumption, fault tolerance and prediction accuracy in various flood risk contexts.

The contrast between the VM of figures 1 and 2 highlights the great diversity of DSVMLs and the reasoning tasks to carry out on them.

2.2 CLIF and Model Transformation

The language used to encode the semantics of the different variability modeling languages, CLIF, is part of a larger family of (logic) languages "designed for use in the representation and interchange of information and data among [...] computer systems" [1] named *Common Logic*. CLIF has not been created *ex nihilo*, but rather, is a simplified descendant of the Knowledge Interchange Format Version 3 [23] KRL. It

385

345

346

347

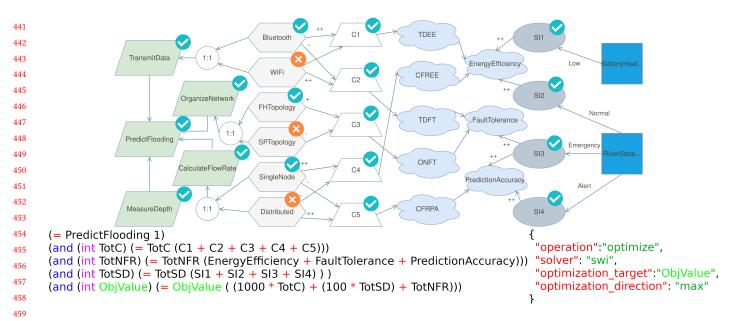


Figure 2. Second part of our running example with a model using Sawyer et al.'s DSPL VML. This model reproduces the original example from the paper [40] for a flood early-warning system. As with our other example, in addition to a reasoning query to solve (on the bottom right), this time, an optimization problem to find an optimal configuration whose additional constraints are shown below the model (bottom left).

uses a LISP [34] derived syntax to represent logical expressions. For example $(a \land b)$ would be rendered as (and a b) where *a* and *b* can also be nested subexpressions.

Figure 3 exemplifies the overall mechanism underlying the architecture. Given a fragment of a diagram and the corre-sponding semantics specification given as a JSON [15] object, our architecture would allow then for the construction of the human- and machine-readable semantics in CLIF. It would then allow one to target different solvers based purely on the CLIF semantics. The object, then, of this article, is to provide a detailed account of how this is achieved and how this archi-tecture overcomes the key limitation of ad-hoc architectures and tools specialized for a single pair of variability modeling language and solver.

2.3 Reasoning Tasks

One of the primary goals of our approach is to allow practi-tioners to perform reasoning tasks on their models through a simple specification mechanism to avoid the need to under-stand the particular details of the underlying implementation or how to perform meta-programming, for example. Both of our running examples (Figs. 1 and 2) include a JSON object that encodes the reasoning request that is to be made about the model. For the Feature Model, we perform an iterative reasoning task that corresponds to searching for dead fea-tures [7]. This object informs the backend of the operations required for the reasoning task. The first attribute "opera-tion" determines what type of problem will be solved(e.g. a satisfiability check, finding a concrete solution, or solving

an optimization problem). The second, **"solver**", tells the system which runtime to utilize for the query.

The two attributes above are always required and set the main parameters of the system. The (optional) attribute **"iter-ate_over"** allows the user to perform a succession of queries on the model. Its value is a list of objects that *determine* how the elements will be modified in each run of the iteration. In the concrete case of Fig. 1, it will iterate over all *"Features"*, setting their associated variable to 1, i.e., selected. The result of the reasoning task is then overlayed on the model as a red prohibition/one way sign showing that those two features are not selectable in any valid configuration.

The other attributes depicted in Fig. 2, "optimization_target" and "optimization_direction" serve a different purpose. They parametrize the search for optimal solutions where the optimization expression is a variable in the desired direction, e.g. maximizing it. At the very bottom of Fig. 2 are the textual constraints that complement the graphical model and permit the construction of the optimization problem. They are writ-ten in CLIF right alongside the Graphical models and are part of them, exhibiting our support for hybrid textual/graphical models. The key takeaway of these constraints is that they define a set of equations related to the model elements and ultimately allow one to equate the optimization variable to a complex expression. In this case, our objective variable is **ObjValue** which is defined as a weighted (shown below) sum over the satisfaction level of claims, soft influences and soft goals as defined above. Since we seek to simulate the behaviour of a context-aware Dynamic SPL, we also provide

.

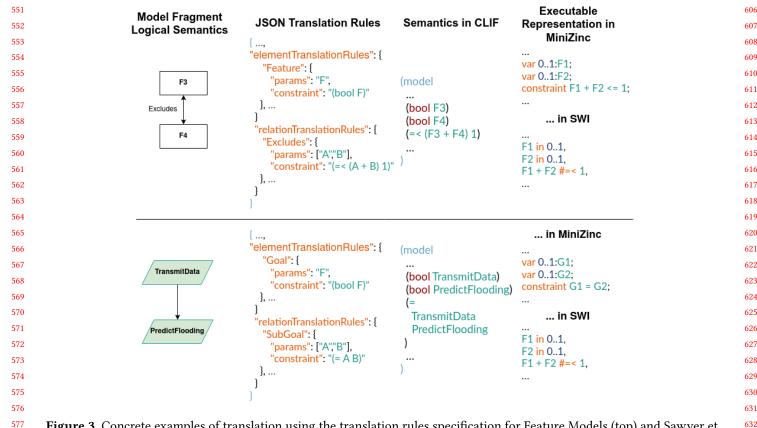


Figure 3. Concrete examples of translation using the translation rules specification for Feature Models (top) and Sawyer et al.'s DSPL Variability Modeling Language (bottom).

the context values to influence the search for an optimal solution by setting the context variables (blue boxes on the right) to one of their possible values.

(and (int ObjValue)
 (= ObjValue ((1000*TotC)+(100*TotSD)+TotNFR)))

Overview of the Architecture

As mentioned in the introduction, the key contribution of this article is a generic architecture for reasoning on VMs that is agnostic to both the input VM and the IE used for reasoning (and hence its KRL). We propose a client-server web architecture in which variability model verification and configuration reasoning functionalities are provided as web services accessible through a REST API endpoint. With this approach, multiple VM editor clients can send HTTP requests for VM verification or SPL configuration tasks and receive as response the result of the automated reasoning per-formed by the constraint solvers hosted by the server. This choice of a web service architecture allows fully separating the concern of editing a VM from the concern of reasoning on it. It also insures full decoupling of the implementation platforms respectively used for (a) VM editing, (b) translation of VM reasoning requests into constraint solver inputs and back from constraint solver outputs into VM reasoning

responses and (c) constraint solving. Additionally, it provides an installation-free friction-less usage of the reasoning services.

3.1 High-Level Component Structure and Control Flow of the Architecture

The UML diagram in Fig. 4 shows the structural model of the PLEIADES architecture that we propose for SPLE reasoning services. It shows its main components, the signatures of the operations that they implement, together with the data types of each signature parameter. While this diagram is technically a class diagram, to remain as agnostic as possible with respect to the modeling or programming paradigm, it contains the very general concepts of components (*a.k.a.*, service, module or package in different implementation platforms) and data types, rather than classes, which may have implied the adoption of class-based object-orientation to implement our architecture.

The SPLE Reasoning Web Service is the top-level component of the architecture. It answers web requests that contain as their payload a serialized JSON representation of the reasoning request to execute on the server. As shown at the top-left of Fig. 4, this Serialized Reasoning Request includes four top-level properties: (a) the VM to analyze, (b)

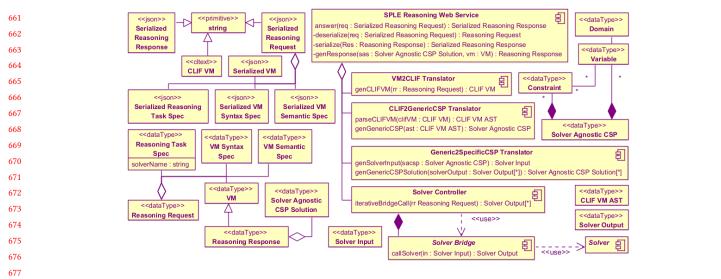


Figure 4. High-level components and data types of the PLEIADES architecture

680 the specification of the reasoning task to carry out for the 681 analysis, (c) the abstract syntax specification of the VML 682 used by the VM to model the variability of an SPL, and (d) 683 the semantic specification of the VML in the form of a map-684 ping between VML model elements and logical sentences 685 in CLIF. It is the fact that the reasoning request comes with 686 declarative specifications of the abstract syntax and formal 687 semantics of the VML in which the VM is modeled that 688 allows VM reasoning services following this PLEIADES ar-689 chitecture to be VML agnostic. And it is also the fact that the 690 VML's formal semantics are expressed in CLIF, a standard 691 for logical inference engine interoperability, whose expres-692 siveness subsumes that of all constraint solvers widely used 693 for SPLE automated reasoning, that allows VM reasoning 694 services following the PLEIADES architecture to be solver 695 agnostic.

696 In addition to its public answer operation endpoint, the 697 SPLE Reasoning Web Service also encapsulates three pri-698 vate operations: one to deserialize the reasoning request 699 JSON string into an instance of the Reasoning Request 700 data type, one to generate the instance of the Reasoning 701 Response data type from the result returned by the solver 702 called to answer the Reasoning Request in a solver agnos-703 tic format and one to serialize this Reasoning Response 704 data type instance into a JSON string.

705 This top-level component also has access to the operations 706 of its nested components. Let us now review them in top-to-707 bottom order as depicted in Fig. 4. The first is the VM2CLIF 708 Translator which translates the VM data structure contained 709 in the Reasoning Request data structure into a CLIF text 710 by simultaneously leveraging the VM syntax and semantic 711 specifications that accompany the VM in the Reasoning 712 Request.

The second is the CLIF2GenericCSP Translator which translates the CLIF text representing the semantics of the VM into a semantically equivalent solver-agnostic CSP representation of the VM. As shown at the top right of Fig.4, this representation is simply a set of constraints relating variables, each one associated with its domain of possible values. This translation occurs in two steps. The first is to parse the CLIF text into an *Abstract Syntactic Tree (AST)* and the second is to generate, from this AST, the constraints, variables and domain data types of the solver-agnostic CSP. 716

717

718

719

720

721

722

723

724

725

726

727

728

729

730

731

732

733

734

735

736

737

738

739

740

741

742

743

744

745

746

747

748

749

750

751

752

753

754

755

756

757

758

759

760

761

762

763

764

765

766

767

768

769

770

The third is the Generic2SpecificCSP Translator which translates this solver-agnostic representation of a CSP into one accepted as input by the solver chosen in the Reasoning Task Specification. This component is also used to translate the solver output back in the other direction into a Solver Agnostic CSP Solution. Note that due to its purely declarative, relational and intentional nature, a CSP and its solution can be uniformly represented by the same three data types: Constraint, Variable and Domain. A CSP solution is merely a CSP with less constraints and more variables with domains reduced to a singleton [17]. As shown at the bottom-left of 4, the Reasoning Response data type associates the value of those singleton domains with the VM element represented by the CSP variable whose domain has been reduced to a single value. That value is injected in the Reasoning Response that is then serialized and sent back to the client VM editor.

The fourth is the Solver Controller, the most complex component of the architecture. Understanding its role requires realizing that many VM verification tasks cannot be directly executed through a single call to a constraint solver. They rather require meta-programming an iteration over the VM elements in which, at each step, the initial CSP representation of the VM is modified by adding or removing some

714 715

713

678

827

828

829

830

831

832

833

834

835

836

837

838

839

840

841

842

843

844

845

846

847

848

849

850

851

852

853

854

855

856

857

858

859

860

861

862

863

864

865

866

867

868

869

870

871

872

873

874

875

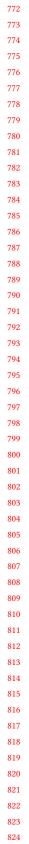
876

877

878

879

880



825

771

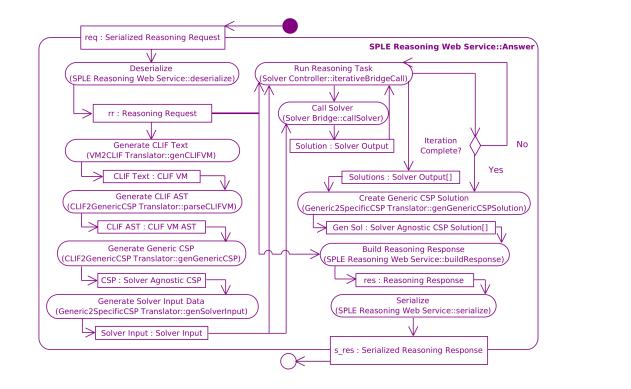


Figure 5. Activity diagram detailing the operation of our achitecture.

constraints and the solver is called on this modified CSP [39]. Depending on the result returned by the solver at each step, the iteration proceeds to the next step or stops. During the iteration, the results of each solver call are accumulated in a set. The IterativeBridgeCall operation of the Solver Controller implements this iteration. It returns a set of Solver Output data type instances.

As an example of this need for iteration, let us consider the search for so-called *dead features* in a feature model: *i.e.*, those that cannot be selected in any valid configuration. The declarative specification of this task as a JSON object is shown beside the model of Fig.3. It defines a strategy for the Solver Controller to find dead features in the VM [7]. It consists of iterating over the VM features, and, for each of them, adding to the CSP, representing the VM, the new constraint that this feature is selected ("with_value": 1) and checking whether this makes the CSP unsatisfiable. To be able to repeatedly call the requested solver, the Solver Controller encapsulates a set of bridges, one for each solver to be integrated in the SPLE Reasoning Web Service. The role of each bridge is to start a new instance of the solver, call its API to pass the CSP to solve at each iteration of the IterativeBridgeCall operation and pass the result of each such call back to the Solver Controller.

The control flow of the top-level answer operation of the root SPLE Reasoning Web Service component is modeled by the UML activity diagram of Fig.5. It shows the input and output parameter of the answer and in what order this operation internally calls the other operations of the architecture. It also shows the data structures that these calls exchange as arguments. At a high-level, this activity is divided in three main phases. The first is the pipeline on the left side of Fig.5 that progressively transform the Serialized Reasoning Request received from the VM web client editor into an input for the solver (Solver Input) chosen as a property of the Serialized Reasoning Request. The second is the loop of calls to the solver made by the Solver Controller shown in the top right quadrant of Fig.5. The third and last phase is another pipeline, shown in the bottom right quadrant of Fig.5, that translates the solver outputs accumulated during the iteration into a Serialized Reasoning Response to send back to the web client editor.

3.2 Revisiting Requirements and Design Principles

In light of the requirements and design principles we've outlined in the Introduction, it is important to highlight how our architecture reflects these principles and above all meets the requirements. Design principles **DP1** and **DP2** are reflected first in the clear separation of the data types shown in Fig. 4, where every concern has its own dedicated data structure (and hence treatment in the function signatures in the components). They are also reflected in the envisioned operation of the architecture shown in Fig. 5, where they are taken as user-specified specifications (as part of the Reasoning Request) instead of being hard-coded into the architecture. The

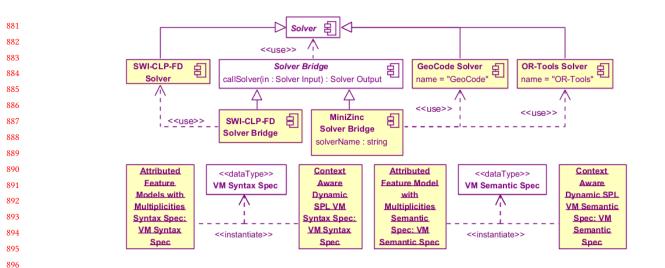


Figure 6. Current PLEIADES prototype instantiating the generic architecture

899 same is also true for Principle DP3 when it comes to the spec-900 ification of the semantics. As for the widely used exchange format, JSON [15] is well supported and certainly widely 901 902 used. In addition, concerning the enconding into a formal KRL, this is covered by the translation into CLIF based on the 903 904 semantics specification, allowing virtually any DSVML with 905 first order semantics to be translated into it. Considering 906 that we have met these principles with our architecture, this 907 would cover requirements REQ1 and REQ3.

Design Principle **DP4** is handled in much the same way 908 909 as **DP2**, wherein JSON is again used to allow the user to 910 tailor his specification for his reasoning task with no need to 911 manually hard-code it in the system, as described in Section 2.3. This would then cover requirement REQ2. Principle 912 DP5 is, firstly, contingent on the earlier principles being met, 913 914 and, second, is covered by the VM transformation outlined 915 in Fig. 5. Indeed, a significant portion of the architecture is dedicated to enabling this translation, as evidenced by both 916 917 the component solely dedicated to it (VM2CLIF Translator 918 shown in Fig. 4) and the subsequent components that are dedicated to the treatment of the generated CLIF to arrive 919 at the solvers' input. To be clear, what this achieves is to 920 921 completely decouple integrating DSVMLs and IEs into the 922 architecture by linking both through CLIF and meeting re-923 quirement REQ3.

924 Design principle **DP6** stands alone as it is tied to a consid-925 eration that is not purely functional, as are the requirements, 926 but rather, it is tied to the very nature of the architecture, that 927 is, easing the use and analysis of VMs by different stakehold-928 ers without needing to dive into the details of the specific 929 underlying solvers. This also aids users to construct (and debug) new DSVMLs as they can examine the semantics in 930 CLIF of their models independent of any particular solving 931 932 technology.

4 Prototype

To validate our architecture and its feasibility for constructing a reasoning platform that covers all of the requirements outlined above, we have implemented a prototype in Python based on this architecture. Fig. 6 shows how the prototype specializes the components outlined in the architecture. This prototype's internal component structure closely reflects the architecture. A key element of our prototype is the integration of multiple solvers from different solver families: SWI Prolog [51] and MiniZinc [36] (which allows us to target multiple Constraint and Integer Programming Solver libraries). To implement the pivot language, we wrote our own "CLIF Parser" with the TextX library [18] based on the grammar described in the latest version of the ISO standard [1]. 936

937

938

939

940

941

942

943

944 945

946

947

948

949

950

951

952

953

954

955

956

957

958

959

960

961

962

963

964

965

966

967

968

969

970

971

972

973

974

975

976

977

978

979

980

981

982

983

984

985

986

987

988

989

990

We demonstrate our approach within an open-source tool called VariaMos [47] for all visualization concerns, and for the specification of the concrete visual syntax, the abstract syntax and the formal semantics in JSON format. The examples shown in Figs. 1 and 2, and the results shown, were all done within this tool. We have modified the tool so that the reasoning requests can be made directly from it by specifying the address of the reasoning web service. We have made the prototype available on GitHub as an open source tool².

5 Related Work

5.1 State of the art VM tools

In this section, we examine state-of-the-art tools with aims similar to ours that are currently available, mature and well documented as reported by a recent survey [26], with the addition of some others that we consider particularly relevant. The tools we've identified are: Feature IDE [43], its related project FAMILIAR [2], FlamaPy [22], the COFFEE Framework [48], SPLOT [35], Glencoe [42], ClaferTools [4], Kernel

934 935

933

897

²https://github.com/ccr185/semantic_translator. The use manual is in the repository's wiki page: https://github.com/ccr185/semantic_translator/wiki

		Tools										
		(1)	(2)	(3)	(4)	(5)	(6)	(7)	(8)	(9)	(10)	(11)
Architecture	Standard Modeling Language	Р	Ν	Ν	Р	Р	Ν	Ν	Ν	Ν	N	Y
	Architecture Complexity	36	14	9	36	27	?	4	32	?	?	50
	Structural(a) & Behavioral Models(b)	(a)	(a)	Ν	(a)	Y	Ν	Ν	Ν	Ν	Ν	Y
	Architectural Pattern	Α	В	С	D	Ε	F	F	G	Η	?	Ι
	Integer Attributes	Y	Ν	Y	Y	Ν	Ν	Ν	Y	Ν	?	Y
Variability	First Order Constraints	Ν	Ν	Y	Р	Ν	Ν	Y	Ν	Ν	Ν	Y
Model Support	Context Aware Dynamic SPL	Р	Р	Ν	Ν	Ν	Ν	Ν	Y	Ν	Ν	Y
	Human Interpretable VM Semantic	Р	Ν	Ν	Ν	Ν	Ν	Ν	Р	Ν	Ν	Y
	Language											
	Integer Domains	Р	Р	Y	Y	Ν	Ν	Ν	Y	Ν	?	Y
Solver Support	First Order Constraints	Ν	Ν	Ν	Ν	Ν	Ν	Ν	Y	Ν	?	Y
Solver Support	Optimization	Y	?	Y	Y	Y	Y	?	Y	Ν	?	Y
	Meta-Programming	Y	Y	Y	Р	Y	?	Y	?	Y	?	Y
	Incremental Solutions	Y	Y	Y	Y	Y	Y	Y	Y	Y	?	Y
	Declarative Verification Task	Ν	Ν	Р	Ν	Y	Ν	Ν	Ν	Ν	?	Y
Reasoning Task	Specification Language											
Spec Support	Declarative Configuration Task	Ν	Ν	Р	Ν	Y	Ν	Ν	Ν	Ν	?	Y
	Specification Language											
Standards	Leverages Existing Standards	Ν	Ν	Ν	Р	Ν	Ν	Ν	Ν	Ν	?	Y

Table 1. Characteristics of State of the Art Tools

Tools: (1) FeatureIDE; (2) FlamaPy; (3) FAMILIAR; (4) COFFEE; (5) Kernel Haven; (6) SPLOT; (7) Glencoe; (8) ClaferTools; (9) Pure::Variants; (10) Gears; (11) Our Approach
 Architecural Patterns: ^A Java API + Eclipse Plugin; ^B CLI + Python API (Plugin-Based); ^C CLI + Java API + Eclipse Plugin; ^D 3-Layered Web Service; ^E 3 Layered Monolith with
 Plugin System; ^F Client/Server (With no further details); ^G Haskell API/Web Server + Web Client; ^H IDE Plugins (With no further details); ^I Multi Layer Python API/Web Server +
 Pivot Language

Legend: Y – Yes; N – No; P – Partial Fulfillment; ? – Unknown/Unclear;

Haven [28], pure::variants [10], and Gears [30]. Though most
of these tools also cover other use-cases such as modeling,
visualization or code generation, we focus on the verification
pipelines.

In Table 1 we present an analysis of the characteristics of these tools. We divide our analysis into five main dimensions:

• First, we examine the different approaches from a purely architectural perspective. Of interest are the following characteristics: whether the approaches are well docu-mented with standard modeling languages like the UML; the detail and granularity of the models as a function of the quantity of elements they contain; whether the models are structural, behavioral, or both; and, finally, what general architectural pattern is applied for their tool. We also analyze the interaction with model editors as part of their architectural patterns related to requirement REQ4. Next, we analyze the support their respective approaches

have for the diversity of variability modeling languages.
This includes the treatment of integers, and first-order constraints among the elements of a variability model.
Two other key factors are whether the languages support

concepts of context-aware dynamic SPLs and whether the semantics of the variability models are expressed in a human-interpretable language, or whether they are implicit as part of the tools' internal pipelines. This is related to requirement **REQ1** and the types of languages supported by competing tools.

• We analyze in a similar way the support for different solver features among the tools. We must, nevertheless, highlight the fact that our analysis of these features relates to the capabilities of the solvers themselves and not necessarily as they are used within the tool. For instance, though FeatureIDE has a mechanism to handle numeric attributes in their models, and their solving backend, a modified SAT4J [9], it cannot run automated verification or configuration tasks on these aspects of the models. Among the characteristics we examine we find the treatment of integer domains; whether there are first order constraints; whether optimization can be run in addition to pure solving; whether there are meta-programming mechanisms to control the behavior of the solvers; and whether the solvers can present series of solutions without restarting

1157

1158

1159

1160

1161

1162

1163

1164

1165

1166

1167

1168

1169

1170

1171

1172

1173

1174

1175

1176

1177

1178

1179

1180

1181

1182

1183

1184

1185

1186

1187

1188

1189

1190

1191

1192

1193

1194

1195

1196

1197

1198

1199

1200

1201

1202

1203

1204

1205

1206

1207

1208

1209

1210

- the search space exploration from scratch. This is tied to
 our requirement **REQ3** and the backend support offered
 by the different tools.
- We also analyze the support for declarative specifications of the reasoning tasks to be performed and whether this is declarative and user-specifiable. This is related to requirement REQ2.
- Finally, we analyze the use of internationally recognized standards as part of the proposals as part of our analysis tied to our design principle DP6.

1111 From this one can conclude that all of the approaches cited 1112 follow an approach of transforming the variability model 1113 into an input for a constraint solver. (It is worth repeating 1114 that here the term "constraint" is to be understood in its gen-1115 eral sense, thus including other families such as SAT solvers, 1116 SMT solvers, etc.) We, therefore, have integrated these ideas 1117 and seek to generalize them to provide a truly generic ar-1118 chitecture to perform these tasks and, moreover, lift the veil 1119 on the details of how these transformations are performed. 1120 Notably, the characteristics of the competing approaches 1121 tied in directly to our formulation of the requirements for 1122 the architecture. 1123

1125 5.2 Domain Specific Languages in SPL

1124

1126 A key feature of our architecture is its agnosticity w.r.t. DSVMLs; while one can make use of Feature Models and all 1127 its derivatives, the use of DSLs as alternative VMLs has been 1128 well attested in the literature, whose fit as alternatives to 1129 feature models is highlighted in [12], with some of the first 1130 1131 proposals aiming to integrate textual DSVMLs directly into 1132 artefacts [6]. This was further explored in a survey article [49] where all the possible combinations of DSLs and Feature 1133 Models (and variations thereof) were explored, concluding 1134 that they may coexist to different degrees in a project, or 1135 that one may outright replace the VM with a DSVML model. 1136 1137 Though their focus was primarily on textual-based DSLs, other authors have found it important to construct Graphi-1138 cal DSL based proposals. In this vein, the work of Demuth et 1139 al. [19] is particularily important. They proposed a tool that 1140 would allow one to construct DSLs and their meta-models all 1141 as part of a single graphical tool. This allows the generation 1142 of artefacts from the models since all of their elements are 1143 ultimately mapped to a restricted subset of UML, though the 1144 analysis capabilities were quite limited. 1145

There have been other approaches to use and integrate 1146 Graphical DSLs for Variability Modeling, such as [44], pre-1147 senting a case study of a DSL for creating variants of robot 1148 1149 software. Several approaches hinged on creating custom UML profiles [13, 52] to aid in the automated generation of 1150 websites. A large set of industrial case studies where Graphi-1151 1152 cal DSLs for managing variability were employed has also been presented [46], highlighting the use of a commercial 1153 DSL development tool [45]. This tool has also been used for 1154 1155

creating a graphical DSL for an automatic performance test generation approach based on a product line approach [8].

These approaches, however, are all held back by one fundamental limitation which is the need for an ad-hoc implementation to construct a formal representation (if they do so at all), which does not allow one to tailor the underlying reasoning to the particular characteristics of the DSL, as we have done with Sawyer et al.'s language [40], which, though originally a graphical DSL for DPSL without any code generation capabilities, we have brought directly into our approach as a key demonstrator of its capabilities.

6 Evaluation and Discussion

6.1 Requirements coverage

Given the novelty of our approach, and the mechanism employed, we begin first with an analysis of the coverage of our requirements by our approach. This analysis is informed both by our analysis of the architecture in Section 3 and the lessons learned from the prototype implementation.

- **REQ1** Support low-cost extension of existing DSVMLs and addition of new DSVMLs: Our approach is specifically designed to use a declarative specification of the modeling languages, and, within reason, any VML could be handled by our approach. We illustrate this variety by implementing and testing our implementation with two languages that differ greatly syntactically and semantically.
- **REQ2** Support low-cost addition of new automated reasoning tasks to run on the VM: Our architecture is designed to handle precisely this, with a view on exposing a large variety of operations to the user so that as new DSVMLs are created, it is simple to create the corresponding reasoning tasks. As a consequence, the prototype reflects this and has been demonstrated to be robust enough to support very different reasoning tasks through the same mechanism.
- **REQ3** The architecture must be agnostic w.r.t. the logical KRL and IE paradigm used for automated reasoning on the VM, supporting low-cost addition of interoperability with solvers from different paradigms: Given that multi-solver support has been a key design goal for the architecture, this is covered by the Nto-one-to-M translation approach through CLIF, so that there is no hard-coded bias towards any IE and allowing easy integration of new IEs.
- **REQ4** The architecture must be agnostic w.r.t. the DSVML editor tool, accepting the VM as input data exportable from multiple popular editors: Our architecture seeks to be as independent as possible from any particular modeling tool by relying on the declarative specifications of the languages to perform all processing instead of relying on a particular set of technologies.

1211Our prototype implementation has been developed1212and tested initially on the VariaMos [47] modeling1213framework which has been modified to allow for the1214declarative specifications needed for the prototype.1215Further integration with other tools will require1216determining how to add this functionality to them.

1218 6.2 Limitations of the architecture and prototype

1219 The architecture has one important omission that is worth 1220 discussing. The architecture has an underlying assumption 1221 that the models are graphical models with possibly a portion of the model being text (constraints in CLIF). This has an 1222 important effect on the abstract syntax and therefore inter-1223 pretation of the models: it is not yet clear how to deal with 1224 purely textual VMLs that don't use a well-known data in-1225 terchange format like JSON. The reason for this is simple. 1226 Textual VMLs with their own grammar and structure would 1227 need their parser to be integrated into the architecture. In 1228 addition to this, a more abstract, common representation of 1229 1230 both the hybrid and textual models would need to be con-1231 structed such that it would serve the base for constructing the semantics. Nevertheless, this seems possible with some 1232 modifications to the architecture, with, in particular, a more 1233 capable input management system. 1234

The prototype we present is limited in some key ways. We 1235 1236 have developed the prototype utilizing the VariaMos modeling environment, which has the underlying assumption 1237 that all the graphical models are directed graphs where the 1238 nodes can be typed and have attributes. This is sufficiently 1239 general for the DSLs we've observed in the literature, though 1240 1241 one could imagine DSLs that use a more complex underlying structure. We seek nevertheless to combat this limitation 1242 through the abstract syntax specification mechanism which 1243 has only been partially implemented in the current prototype, 1244 given the limitation outlined in the previous paragraph. 1245

1247 6.3 Threats to validity

1246

In addition to the limitations above, our work is subject to 1248 internal and external threats to validity. In terms of Internal 1249 Validity our primary concern is how feasible our architec-1250 ture is. To counter this threat, we have created a prototype 1251 that covers as closely as possible the proposed architecture. 1252 The converse of this is the correctness of the prototype, that 1253 we've endeavored to test extensively. We have sought, there-1254 fore, to demonstrate its capacity to provide the functionality 1255 envisioned in the architecture. Another further threat is tied 1256 to the correctness of our architectural design. We have uti-1257 lized a standard and well-understood modeling language 1258 1259 (UML) for its definition and have sought to collect feedback from colleagues and users of the tool, both from a developer's 1260 perspective and from an end-user perspective. 1261

Now, in terms of external validity, we recognize that we
can't provide guarantees on the exhaustiveness of the tools
surveyed, more recent efforts that the authors are unaware

of might have been proposed in the meantime. Nevertheless, we have sought to base our overview on a recent and well sourced survey of these very tools. An additional threat concerns our ability to manage purely textual languages within the architecture, as mentioned in the previous section. To combat this we have designed a flexible and modular architecture capable of being modified in this direction.

6.4 Future Work

To overcome our limitations, work continues in several directions: first, textual languages, beginning with UVL, are being integrated; second, work continues on enlarging the set of reasoning requests possible, including having a more fine grained control over the variables used for iteration; third, more output languages, beginning with the Z3 SMT solver, are being integrated and tested, to further guarantee the robustness of CLIF as pivot representation; and, finally, work is being done on adding an incremental solving component (as opposed to iterative) in order to make interactions far more efficient. This will all imply minor refinements of the architecture, though we believe the core will remain unchanged.

Another future work we envision is to treat the architecture itself as an SPL, such that we could create fully configurable distributions for particular needs, i.e. include commercial solvers if the licenses are present, and, more importantly, give a larger freedom on the query formulation. We see value in this direction because the decision system for DSPLs can be modeled and then exported for whatever solver is supported, or even combinations of solvers, which could enable portfolio [3] constraint solving using multiple engines.

7 Conclusion

In this paper, we have presented an innovative software architecture to provide automated reasoning for SPLE. As we have seen in section 5, its main contribution is to be the first proposal focused on being agnostic with respect to both the VML used to model variability, and the constraint solving paradigm used to implement the reasoning. Such agnosticism allows fully decoupling the VM and SPL asset editing tools from the automated reasoning tools. We have put forward four requirements for an architecture to achieve such agnosticism. We then have presented fairly detailed structural and behavioral models for the architecture and discussed why it satisfies those requirements. Its key ideas are (a) to avoid combinatorial explosion of components by using a pivot standard semantic language and (b) pass as parameters declarative specifications of (i) the abstract syntax and semantics of the VML used by the VM to analyze and (ii) the analysis task itself.

We have validated this architecture by quickly refining and instantiating these models allowing for four distinct SPLE reasoning pipelines already available in our PLEIADES 1316

1317

1318

1319

1320

1266

1267

1268

1269

1270

1377

1378

1379

1380

1381

1382

1383

1384

1385

1386

1387

1388

1389

1390

1391

1392

1393

1394

1395

1396

1397

1398

1399

1400

1401

1402

1403

1404

1405

1406

1407

1408

1409

1410

1411

1412

1413

1414

1415

1416

1417

1418

1419

1420

1421

1422

1423

1424

1425

1426

1427

1428

1429

1430

1321 framework prototype. Each one combines any of two VML

- languages, respectively feature models and a context-aware
- dynamic SPL VML, with solvers from two logical reason-
- ing paradigms, respectively CLP, through libraries of SWI-

1325 Prolog, and CSP, through the CSP solver integration layer MiniZinc. We hope that our demonstration of the feasibility 1326 of VML and solver agnostic SPLE reasoning services together 1327 1328 with the simplicity of instantiating the PLEIADES architecture we propose into a working implementation, reusing 1329 1330 various VML and solvers, will foster more reuse of third party SPL model editors and third party solvers in the SPLE 1331 1332 community.

1333

1343

1344

1375

1334 References

- [1] 2018. Information Technology Common Logic (CL) A Framework for a Family of Logic-Based Languages – ISO/IEC 24707:2018. Technical Report. International Organization for Standardization, Geneva, CH.
 [338] 70 pages.
- Mathieu Acher, Philippe Collet, Philippe Lahire, and Robert B. France.
 2013. FAMILIAR: A Domain-Specific Language for Large Scale Management of Feature Models. *Science of Computer Programming* 78, 6 (June 2013), 657–681. https://doi.org/10.1016/j.scico.2012.12.004
 - [3] Roberto Amadini, Maurizio Gabbrielli, and Jacopo Mauro. 2015. SUNNY-CP: a sequential CP portfolio solver. In Proceedings of the 30th Annual ACM Symposium on Applied Computing. 1861–1867.
- 1345 [4] Michał Antkiewicz, Kacper Bąk, Alexandr Murashkin, Rafael Olaechea,
 1346 Jia Hui (Jimmy) Liang, and Krzysztof Czarnecki. 2013. Clafer Tools
 1347 for Product Line Engineering. In Proceedings of the 17th International
 1348 Software Product Line Conference Co-Located Workshops. ACM, Tokyo
 1348 Japan, 130–135. https://doi.org/10.1145/2499777.2499779
- [5] Franz Baader, Ian Horrocks, Carsten Lutz, and Uli Sattler. 2017. Introduction to description logic. Cambridge University Press.
- [6] Don Batory, Clay Johnson, Bob MacDonald, and Dale Von Heeder. 2000.
 Achieving Extensibility through Product-Lines and Domain-Specific Languages: A Case Study. In Software Reuse: Advances in Software Reusability, Gerhard Goos, Juris Hartmanis, Jan Van Leeuwen, and
 William B. Frakes (Eds.). Vol. 1844. Springer Berlin Heidelberg, Berlin, Heidelberg, 117–136. https://doi.org/10.1007/978-3-540-44995-9_8
- [7] David Benavides, Sergio Segura, and Antonio Ruiz-Cortés. 2010. Automated Analysis of Feature Models 20 Years Later: A Literature Review. *Information Systems* 35, 6 (Sept. 2010), 615–636. https://doi.org/10.1016/j.is.2010.01.001
- [8] Maicon Bernardino, Avelino F. Zorzo, and Elder M. Rodrigues. 2016.
 Canopus: A Domain-Specific Language for Modeling Performance Testing. In 2016 IEEE International Conference on Software Testing, Verification and Validation (ICST). IEEE, Chicago, IL, USA, 157–167. https://doi.org/10.1109/ICST.2016.13
 [9] Domiel Le Berre and Aume Degreein. In d. The Soft4: Library Belacea
- [9] Daniel Le Berre and Anne Parrain. [n. d.]. The Sat4j Library, Release
 2.2. ([n. d.]).
- [10] Danilo Beuche. 2011. Modeling and Building Software Product Lines
 with Pure::Variants. In Proceedings of the 15th International Software
 Product Line Conference, Volume 2. ACM, Munich Germany, 1–1. https://doi.org/10.1145/2019136.2019190
- [11] Goetz Botterweck and Andreas Pleuss. 2014. Evolution of Software Product Lines. In *Evolving Software Systems*, Tom Mens, Alexander Serebrenik, and Anthony Cleve (Eds.). Springer Berlin Heidelberg, Berlin, Heidelberg, 265–295. https://doi.org/10.1007/978-3-642-45398-4_9
 [17] Lee Line and Line
- [12] Barrett R. Bryant, Jeff Gray, and Marjan Mernik. 2010. Domain-Specific
 Software Engineering. In *Proceedings of the FSE/SDP Workshop on Future of Software Engineering Research*. ACM, Santa Fe New Mexico

USA, 65-68. https://doi.org/10.1145/1882362.1882376

- [13] Juan José Cadavid, Juan Bernardo Quintero, David Esteban Lopez, Jesus Andrés Hincapié, Antonio Brogi, Araújo João, and Raquel Anaya. 2009. A Domain Specific Language to Generate Web Applications.. In *ClbSE*. 139–144.
- [14] Camilo Correa, Raul Mazo, Andres O. Lopez, and Jacques Robin. 2023.
 A Lightweight Method to Define Solver-Agnostic Semantics of Domain Specific Languages for Software Product Line Variability Models.
 In SOFTENG 2023 The 9th International Conference on Advances and Trends in Software Engineering. IARIA: International Academy, Research and Industry Association, Venise, Italy.
- [15] Douglas Crockford. 2006. The Application/Json Media Type for JavaScript Object Notation (JSON). Request for Comments RFC 4627. Internet Engineering Task Force. https://doi.org/10.17487/RFC4627
- [16] Leonardo De Moura and Nikolaj Bjørner. 2011. Satisfiability modulo theories: introduction and applications. *Commun. ACM* 54, 9 (2011), 69–77.
- [17] Rina Dechter and David Cohen. 2003. *Constraint Processing*. Morgan Kaufmann.
- [18] I. Dejanović, R. Vaderna, G. Milosavljević, and Ž. Vuković. 2017. TextX: A Python tool for Domain-Specific Languages implementation. *Knowledge-Based Systems* 115 (2017), 1–4. https://doi.org/10.1016/j. knosys.2016.10.023
- [19] Andreas Demuth, Roberto E. Lopez-Herrejon, and Alexander Egyed. 2011. Cross-Layer Modeler: A Tool for Flexible Multilevel Modeling with Consistency Checking. In Proceedings of the 19th ACM SIGSOFT Symposium and the 13th European Conference on Foundations of Software Engineering. ACM, Szeged Hungary, 452–455. https://doi.org/10.1145/2025113.2025189
- [20] Douglas C Engelbart. 1962. Augmenting Human Intellect: A Conceptual Framework. *Menlo Park*, CA 21 (1962).
- [21] Thom Frühwirth and Slim Abdennadher. 2003. Essentials of constraint programming. Springer Science & Business Media.
- [22] José A Galindo and David Benavides. 2020. A Python Framework for the Automated Analysis of Feature Models: A First Step to Integrate Community Efforts. In Proceedings of the 24th Acm International Systems and Software Product Line Conference-Volume b. 52–55.
- [23] Michael R Genesereth and Richard E Fikes. 1992. Knowledge Interchange Format-Version 3.0: Reference Manual. (1992).
- [24] Carla P Gomes, Henry Kautz, Ashish Sabharwal, and Bart Selman. 2008. Satisfiability Solvers. Foundations of Artificial Intelligence 3 (2008), 89–134.
- [25] Svein Hallsteinsen, Mike Hinchey, Sooyong Park, and Klaus Schmid.
 2008. Dynamic Software Product Lines. *Computer* 41, 4 (April 2008),
 93–95. https://doi.org/10.1109/MC.2008.123
- [26] José Miguel Horcas, Mónica Pinto, and Lidia Fuentes. 2023. Empirical Analysis of the Tool Support for Software Product Lines. *Software and Systems Modeling* 22, 1 (Feb. 2023), 377–414. https://doi.org/10.1007/ s10270-022-01011-2
- [27] Kyo C. Kang, Sholom G. Cohen, James A. Hess, William E. Novak, and A. S. Peterson. 1990. *Feature-Oriented Domain Analysis (FODA) Feasibility Study:*. Technical Report. Defense Technical Information Center, Fort Belvoir, VA. https://doi.org/10.21236/ADA235785
- [28] Christian Kröher, Sascha El-Sharkawy, and Klaus Schmid. 2018. KernelHaven – An Experimentation Workbench for Analyzing Software Product Lines. In Proceedings of the 40th International Conference on Software Engineering: Companion Proceeedings. 73–76. https: //doi.org/10.1145/3183440.3183480 arXiv:2110.05858 [cs]
- [29] CharlesW Krueger. 2001. Easing the transition to software mass customization. In *International Workshop on Software Product-Family Engineering*. Springer, 282–293.
- [30] Charles Krueger and Paul Clements. 2018. Feature-Based Systems and Software Product Line Engineering with Gears from BigLever. In Proceedings of the 22nd International Systems and Software Product

- 1431 Line Conference-Volume 2. 1–4.
- 1432[31] Philippe Lalanda, Julie A McCann, and Ada Diaconescu. 2013. Au-
tonomic computing: principles, design and implementation. Springer
Science & Business Media.1434Science & Business Media.
- [134] [32] Shih-Hsi Liu. 2010. Design Space Exploration for Distributed Real-Time.
 VDM Verlag Dr. Müller.
- [33] Mike Mannion. 2002. Using First-Order Logic for Product Line Model
 Validation. In Software Product Lines: Second International Conference, SPLC 2 San Diego, CA, USA, August 19–22, 2002 Proceedings. Springer, 176–187.
- In a construction of the construction
- [35] Marcilio Mendonca, Moises Branco, and Donald Cowan. 2009.
 S.P.L.O.T.: Software Product Lines Online Tools. In *Proceedings of the 24th ACM SIGPLAN Conference Companion on Object Oriented Programming Systems Languages and Applications*. ACM, Orlando Florida USA, 761–762. https://doi.org/10.1145/1639950.1640002
- [36] Nicholas Nethercote, Peter J. Stuckey, Ralph Becket, Sebastian Brand,
 Gregory J. Duck, and Guido Tack. 2007. MiniZinc: Towards a Standard
 (CP Modelling Language. In *Principles and Practice of Constraint Programming CP 2007*, Christian Bessière (Ed.). Vol. 4741. Springer Berlin
 Heidelberg, Berlin, Heidelberg, 529–543. https://doi.org/10.1007/9783-540-74970-7 38
- [451 [37] Mahdi Noorian, Alireza Ensan, Ebrahim Bagheri, Harold Boley, and
 [452 Yevgen Biletskiy. 2011. Feature Model Debugging Based on Description
 [453 Logic Reasoning.. In Proceedings of the 17th International Conference on Distributed Multimedia Systems, DMS 2011, October 18-20, 2011,
 [454 Convitto della Calza, Florence, Italy, Vol. 11. Citeseer, 158–164.
- [455 [38] Klaus Pohl, Günter Böckle, and Frank van der Linden. 2005. Software
 Product Line Engineering: Foundations, Principles, and Techniques (1st ed ed.). Springer, New York, NY.
- [39] Camille Salinesi and Ral Mazo. 2012. Defects in Product Line Models and How to Identify Them. In *Software Product Line - Advanced Topic*, Abdelrahman Elfaki (Ed.). InTech. https://doi.org/10.5772/35662
- [460 [40] Pete Sawyer, Raul Mazo, Daniel Diaz, Camille Salinesi, and Danny
 [461 Hughes. 2012. Using Constraint Programming to Manage Configura[462 tions in Self-Adaptive Systems. *Computer* 45, 10 (2012), 56–63.
- 1463
 [41] DC Schmidt. 2006. Model-Driven Engineering. Computer 39, 2 (2006), 25–31.

 1464
 25–31.
- [404] [42] Anna Schmitt, Christian Bettinger, and Georg Rock. 2018. Glencoe-a
 [465] Tool for Specification, Visualization and Formal Analysis of Product
 [466] Lines. In *Transdisciplinary Engineering Methods for Social Innovation* [467] of Industry 4.0. IOS Press, 665–673.
- [43] Thomas Thüm, Christian Kästner, Fabian Benduhn, Jens Meinicke, Gunter Saake, and Thomas Leich. 2014. FeatureIDE: An Extensible Framework for Feature-Oriented Software Development. *Science of Computer Programming* 79 (Jan. 2014), 70–85. https://doi.org/10.1016/ j.scico.2012.06.002
- 1472[44]Susumu Tokumoto. 2010. Product Line Development Using Multiple1473Domain Specific Languages in Embedded Systems. (2010).
- [45] Juha-Pekka Tolvanen and Steven Kelly. 2018. Describing Variability with Domain-Specific Languages and Models. In *Proceedings of the* 22nd International Systems and Software Product Line Conference -Volume 1. ACM, Gothenburg Sweden, 300–300. https://doi.org/10.
 [477 1145/3233027.3233059
- 1478[46]Juha-Pekka Tolvanen and Steven Kelly. 2019. How Domain-Specific
Modeling Languages Address Variability in Product Line Development:
Investigation of 23 Cases. In Proceedings of the 23rd International Sys-
tems and Software Product Line Conference Volume A (Paris, France)1481(SPLC '19). Association for Computing Machinery, New York, NY, USA,
155-163. https://doi.org/10.1145/3336294.3336316
- [47] VariaMos Team. 2023. VariaMos Framework. https://variamos.com/.
 Accessed: 2023-03-27.
- 1485

- [48] Angela Villota. 2022. Coffee : A Framework Supporting Expressive Variability Modeling and Flexible Automated Analysis. Ph. D. Dissertation. Université Panthéon-Sorbonne - Paris I.
- [49] Markus Voelter and Eelco Visser. 2011. Product Line Engineering Using Domain-Specific Languages. In 2011 15th International Software Product Line Conference. IEEE, Munich, Germany, 70–79. https://doi. org/10.1109/SPLC.2011.25
- [50] Danny Weyns. 2020. An introduction to self-adaptive systems: A contemporary software engineering perspective. John Wiley & Sons.
- [51] Jan Wielemaker, Tom Schrijvers, Markus Triska, and Torbjörn Lager. 2010. SWI-Prolog. arXiv:1011.5332 [cs]
- [52] Tewfik Ziadi, Loïc Hélouët, and Jean-Marc Jézéquel. 2004. Towards a UML Profile for Software Product Lines. In Software Product-Family Engineering, Takeo Kanade, Josef Kittler, Jon M. Kleinberg, Friedemann Mattern, John C. Mitchell, Oscar Nierstrasz, C. Pandu Rangan, Bernhard Steffen, Madhu Sudan, Demetri Terzopoulos, Dough Tygar, Moshe Y. Vardi, Gerhard Weikum, and Frank J. van der Linden (Eds.). Vol. 3014. Springer Berlin Heidelberg, Berlin, Heidelberg, 129–139. https://doi.org/10.1007/978-3-540-24667-1_10

Received 7 July 2023; revised 10 September 2023; accepted XX YYYY ZZZZ

1486

1487

1488

1489

1490

1491

1492

1493

1494

1495

1496

1497

1498

1499

1500

1501

1502

1536 1537 1538

1533

1534

1535

1539