

# Faster Treewidth-based Approximations for Wiener Index

Giovanna K Conrado, Amir K Goharshady, Pavel Hudec, Pingjiang Li, Harshit J Motwani

## ▶ To cite this version:

Giovanna K Conrado, Amir K Goharshady, Pavel Hudec, Pingjiang Li, Harshit J Motwani. Faster Treewidth-based Approximations for Wiener Index. 2024. hal-04327333v2

# HAL Id: hal-04327333 https://hal.science/hal-04327333v2

Preprint submitted on 12 Feb 2024 (v2), last revised 27 Apr 2024 (v3)

**HAL** is a multi-disciplinary open access archive for the deposit and dissemination of scientific research documents, whether they are published or not. The documents may come from teaching and research institutions in France or abroad, or from public or private research centers.

L'archive ouverte pluridisciplinaire **HAL**, est destinée au dépôt et à la diffusion de documents scientifiques de niveau recherche, publiés ou non, émanant des établissements d'enseignement et de recherche français ou étrangers, des laboratoires publics ou privés.

## **Faster Treewidth-based Approximations for**

## <sup>2</sup> Wiener Index

3 Giovanna Kobus Conrado 🖂 💿

₄ Amir Kafshdar Goharshady ⊠ **(** 

5 Pavel Hudec ⊠ **D** 

6 Pingjiang Li 🖂

### 7 Harshit Jitendra Motwani 🖂 💿

 $_{\scriptscriptstyle 8}$   $\,$  Department of Computer Science and Engineering

9 Department of Mathematics

10 Hong Kong University of Science and Technology (HKUST)

<sup>11</sup> Clear Water Bay, Hong Kong, China

#### <sup>12</sup> — Abstract

The Wiener index of a graph *G* is the sum of distances between all pairs of its vertices. It is a widely used graph property in chemistry, initially introduced to examine the link between boiling points and structural properties of alkanes, which later found notable applications in drug design. Thus, computing or approximating the Wiener index of molecular graphs, i.e. graphs in which every vertex models an atom of a molecule and every edge models a bond, is of significant interest to the computational chemistry community.

In this work, we build upon the observation that molecular graphs are sparse and tree-like and focus on developing efficient algorithms parameterized by treewidth to approximate the Wiener index. We present a new randomized approximation algorithm using a combination of tree decompositions and centroid decompositions. Our algorithm approximates the Wiener index within any desired multiplicative factor  $(1 + \epsilon)$  in time  $O(n \cdot \log n \cdot k^3 + \sqrt{n} \cdot k/\epsilon^2)$ , where *n* is the number of vertices of the graph and *k* is the treewidth. This time bound is almost-linear in *n*.

Finally, we provide experimental results over standard benchmark molecules from PubChem and the Protein Data Bank, showcasing the applicability and scalability of our approach on real-world chemical graphs and comparing it with previous methods.

28 2012 ACM Subject Classification Applied computing → Chemistry; Theory of computation →
 29 Graph algorithms analysis; Theory of computation → Data structures design and analysis

30 Keywords and phrases Computational Chemistry, Treewidth, Wiener Index

<sup>31</sup> Digital Object Identifier 10.4230/LIPIcs.CVIT.2016.23

### 32 **1** Introduction

<sup>33</sup> MOTIVATION. The Wiener index of a graph G is the sum of the distances between all pairs <sup>34</sup> of vertices in G. Besides being a natural problem to compute, it is also a well-studied graph <sup>35</sup> invariant with applications in computational chemistry and biology. Indeed, it is one of <sup>36</sup> computational chemistry's oldest and most important topological indices [37].

<sup>37</sup> HISTORY. In chemistry, the Wiener index was first considered by Harry Wiener in [40].

<sup>38</sup> It was initially studied to establish connections between alkanes' boiling points and the

<sup>39</sup> underlying graphs' structural properties. This study later motivated the development of other
 <sup>40</sup> topological indices in computational chemistry. Further development of QSAR (Quantitative

40 topological indices in computational chemistry. Further development of QSAR (Quantitative 41 Structure-Activity Relationship) and QSPR (Quantitative Structure-Property Relationship)

<sup>41</sup> Structure-Activity Relationship) and QSFR (Quantitative Structure-Froperty Relationship) <sup>42</sup> models led to the discovery of positive correlations of even more chemical and physical

<sup>42</sup> properties to the Wiener index [28, 37, 38, 42]. Due to its simplicity and usefulness, the

Wiener index was also studied by computer scientists and mathematicians [16, 35]. The use

© Giovanna Kobus Conrado, Amir Kafshdar Goharshady, Pavel Hudec, Pingjiang Li, and Harshit Jitendra Motwani; licensed under Creative Commons License CC-BY 4.0

42nd Conference on Very Important Topics (CVIT 2016).

Schloss Dagstuhl – Leibniz-Zentrum für Informatik, Dagstuhl Publishing, Germany

Editors: John Q. Open and Joan R. Access; Article No. 23; pp. 23:1–23:16 Leibniz International Proceedings in Informatics

#### 23:2 Faster Treewidth-based Approximations for Wiener Index

of neural networks in chemical graph theory has led to a renewed interest in topological indices and their application in molecular mining, toxicity detection, and computer-aided 46 drug discovery. Several studies have been conducted on this topic, such as [5, 15, 17, 24, 41]. 47 Given the significance of the Wiener index for chemists and the abundance of large molecules, 48 it is imperative to develop faster algorithms for computing it. Indeed, there are many previous 49 works in this direction [7, 9, 14, 21, 29]. 50 PARAMETERIZED ALGORITHMS. Parameterized algorithms aim to tackle computationally 51 intractable problems and identify subsets of instances that can be solved efficiently [11]. In 52 parameterized complexity, we consider an additional parameter k along with the input size 53 n for measuring the runtime. This is in contrast to classical complexity theory, which only 54 considers the input size of the problem. Many parameterized algorithms focus on NP-hard 55 problems and provide runtime bounds that depend polynomially on the size of the problem 56 but have non-polynomial dependence on the parameter k. If we know that k is small in 57 real-world instances, this leads to solutions that are effectively polynomial-time, i.e. they 58 take polynomial time on all the real-world instances where this parameter is small. 59

FIXED-PARAMETER TRACTABLE (FPT). Given an input of size n and a parameter k, an algorithm with a running time of  $O(f(k) \cdot n^c)$ , for some constant c and computable function f, is called *Fixed-Parameter Tractable (FPT)* [11]. The intuition is the same as above. If the parameter k is small in all real-world instances of the problem, then the algorithm would in practice have a polynomial runtime. Crucially, the degree c of this polynomial does not depend on either k or n.

TREEWIDTH. Treewidth is one of the most important structural parameters of graphs and 66 has been extensively studied in combinatorics and graph theory. Intuitively speaking, it 67 measures the tree-likeness of a graph [4]. Trees and forests have a treewidth of 1 and cliques 68 on n vertices have treewidth n-1. The main advantage of treewidth in algorithm design 69 arises when we are designing parameterized algorithms for NP-hard problems by considering 70 it as the parameter of the problem. Many families of commonly-studied graphs, such as 71 trees, cacti, series-parallel graphs, outer-planar graphs, and control-flow graphs of structured 72 programs, have bounded treewidth [2, 4, 11]. This allows efficient dynamic programming 73 techniques using the tree decomposition of the graph [2]. See Section 2 for a formal definition. 74

TREEWIDTH OF MOLECULES. Extending this idea, computational chemists and biologists 75 have also explored the treewidth of various important classes of molecules [43, 45]. In our 76 experimental results (Section 4), we observe that a significant majority of molecules in the 77 PubChem repository [19] have a treewidth of at most 10. Even large proteins from the 78 Protein Data Bank [32] are observed to have a treewidth of at most 5. Since a significant 79 fraction of molecules have bounded treewidth, exploring and designing treewidth-based 80 parameterized algorithms for computational problems in chemistry and biology is a natural 81 step. In fact, the same has been done in several works in the literature [1, 7, 10, 39, 44]. We 82 extend this line of research by presenting significantly faster treewidth-based approaches for 83 approximating the Wiener index. 84

OUR CONTRIBUTION. In this paper, we introduce a novel randomized algorithm that approximates the Wiener index of a graph using its tree decomposition. The unique aspect of our algorithm is the incorporation of tree and centroid decompositions. This idea significantly enhances efficiency in answering distance queries within the graph. This is then plugged directly into an established randomized algorithm to approximate the Wiener index, obtaining the same approximation guarantees by an asymptotically faster method. Both theoretical analysis and experimental results demonstrate that our algorithm

#### G.K. Conrado et al.

Algorithm	Time Complexity	Type	Ref.	
Floyd-Warshall	$O(n^3)$	Exact	[18]	
Onthe general Damma Coonching	$O(n \cdot \log^{k-1} n)$	Exact	[7]	
Orthogonal Range Searching	$O(n \cdot \log n)$	Parameterized	[7]	
Treewidth-based	$O(n^2 \cdot k^2)$	Exact	[0]	
Dynamic Programming	$\bigcup (n \cdot k)$	Parameterized	[8]	
BFS	$O(n^2 \cdot k)$	Exact	[20 46]	
DFS	$O(n \cdot \kappa)$	Parameterized	[30, 46]	
Classical Approximation	$O(n^{5/2}/\epsilon^2)$	Randomized	[91]	
Classical Approximation	$O(n^{-1}/\epsilon)$	Approximation	[21]	
		Parameterized		
Our Algorithm	$O(n \cdot \log n \cdot k^3 + \sqrt{n} \cdot k/\epsilon^2)$	Randomized	Sec. 3	
		Approximation		

**Table 1** Comparison of Different Algorithms for Computing the Wiener Index. Here, n denotes the number of vertices, k denotes the treewidth, and  $\epsilon$  represents the error of approximation.

<sup>92</sup> outperforms current methods in calculating the Wiener index for molecular graphs, which

<sup>93</sup> are commonly encountered in computational chemistry and biology.

COMPARISON WITH PREVIOUS RESULTS. Table 1 compares the runtime complexity of our 94 algorithm with previous methods. Here, n is the number of vertices in the graph, k is the 95 treewidth, and  $\epsilon$  is the error in the approximation, i.e. we are reporting the runtime for a 96  $(1 + \epsilon)$ -approximation of the Wiener index. We refer to Section 4 for a detailed experimental 97 evaluation of our algorithm on datasets from PubChem [19] and the Protein Data Bank [32]. 98 The most classical approach to compute the Wiener index is simply performing an all-pairs 99 shortest path computation using Floyd-Warshall and then summing up the distances. This 100 will lead to a time complexity of  $O(n^3)$ . In [7], the authors provided the first parameterized 101 algorithm for the Wiener index based on treewidth. Their algorithm is a divide-and-conquer 102 method based on orthogonal range searching and repeatedly finds small cuts using the tree 103 decomposition. They achieve a runtime bound of  $O(n \cdot \log^{k-1} n)$ . Note that this is not 104 FPT. In [8], an FPT algorithm was provided based on dynamic programming on the tree 105 decomposition. This algorithm has a quadratic dependence on n. For unweighted graphs, 106 given that a graph with treewidth k has  $O(n \cdot k)$  vertices, running a BFS from each vertex 107 would lead to a total runtime of  $O(n^2 \cdot k)$ . Finally, [21] provides an algorithm on general 108 graphs, not using any parameters, that approximates the average pairwise distance within a 109 factor of  $(1 + \epsilon)$  with a probability of at least 2/3 by taking a random sample of the distances 110 between pairs of vertices. Note that the Wiener index is  $n^2$  times the average distance. Thus, 111 this algorithm is directly applicable to our setting, as well. Our algorithm builds upon the 112 classical approximation of [21] and uses a tree decomposition and a centroid decomposition 113 to speed up the sampling. 114

#### **115 2 Preliminaries**

<sup>116</sup> In this section, we introduce the Wiener index and define some basic concepts of parameterized <sup>117</sup> complexity. We refer to [11] for more details. This is followed by a short presentation of the <sup>118</sup> classical approximation algorithm of [21], which forms the basis of our approach.

WIENER INDEX [40]. The Wiener Index of an undirected graph G = (V, E) is defined as the all-pairs sum of distances among vertices of the graph. Formally,

$$W(G) \coloneqq \sum_{u,v \in V} d(u,v)$$

#### 23:4 Faster Treewidth-based Approximations for Wiener Index

Additionally, we define the average distance between pairs of vertices in G as  $\overline{d}(G) := W(G)/n^2$ .

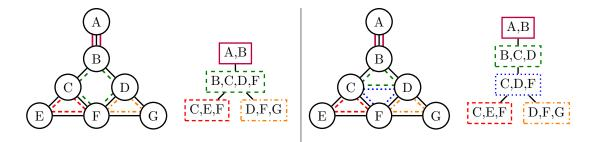
121▶ Remark 1. In this work we assume that our graphs are connected, unweighted, and122undirected. In the context of molecular graphs, all types of covalent bonds—be they single,123double, or triple—are represented as a single undirected edge in the corresponding graph.124For a disconnected graph, the Wiener index is simply +∞. However, in some applications,125the Wiener index of a disconnected graph is defined as the sum of the Wiener indices of its126connected components. In such cases, each connected component can be processed separately.

<sup>127</sup> TREE DECOMPOSITION (TD) [23, 33, 34]. A tree decomposition of a given graph  $G = (V, E_G)$ <sup>128</sup> is a tree  $T = (\mathcal{B}, E_T)$  satisfying the following conditions:

- = Every node  $b \in \mathcal{B}$  of T, which is called a *bag*, contains a subset of vertices  $V_b \subseteq V$ .
- The bags cover the entire vertex set V of G, i.e.  $\bigcup_{b \in \mathcal{B}} V_b = V$ . In other words, every vertex appears in at least one bag.
- For every edge in the original graph G, there exists a bag that contains both endpoints of the edge. More formally, for every  $e = \{u, v\} \in E_G$ , there is a bag  $b \in \mathcal{B}$ , s.t.  $u, v \in V_b$ .
- Every vertex  $v \in V$  appears in a connected subtree of T, meaning that the set  $\mathcal{B}_v = \{b \in \mathcal{B} \mid v \in V_b\}$  forms a connected subgraph of T.
- <sup>136</sup> ► Remark 2. An equivalent statement of the last condition above is that for every three bags <sup>137</sup>  $b_1, b_2, b_3 \in \mathcal{B}$ , if  $b_3$  is on the unique path from  $b_1$  to  $b_2$  in T, then  $V_{b_1} \cap V_{b_2} \subseteq V_{b_3}$ .

TREEWIDTH [33]. The width of a tree decomposition T is defined as  $w(T) := \max_{b \in \mathcal{B}} |V_b| - 1$ , i.e. the size of the largest bag minus one. Furthermore, the *treewidth* of the graph G, denoted as tw(G), is defined as the minimum width amongst all possible tree decompositions of G.

Intuitively speaking, treewidth measures the structural likeness of a graph to a tree. Specifically, the smaller the treewidth of a graph, the more tree-like it appears, in the sense that a graph of treewidth k can be decomposed into small parts (bags), each of size at most k + 1, which are connected to each other in a tree-like manner T. Figure 1 showcases an illustration containing two distinct tree decompositions of a graph G, each having a different width. Since only forests have treewidth of 1, the tree decomposition on the right is optimal, and tw(G) = 2.



**Figure 1** A Graph G and Two Tree Decompositions of G of Width 3 (left) and 2 (right).

Treewidth is a parameter indicating graph sparsity, providing an upper bound on the number of edges. Specifically, in a graph with n vertices and treewidth k, the number of edges is  $O(n \cdot k)$ . More precisely, the number of edges is less than or equal to  $n \cdot k - k \cdot (k + 1/2)$  [31]. Additionally, we have the following ubiquitous lemma:

▶ Lemma 3 (Cut Lemma [11]). Let  $T = (\mathcal{B}, E_T)$  be a tree decomposition of  $G = (V, E_G)$ . Consider two vertices  $u, v \in V$  and two arbitrary bags  $b_u, b_v \in \mathcal{B}$  such that  $u \in b_u$  and  $v \in b_v$ . If <sup>154</sup>  $b \in \mathcal{B}$  is a bag on the unique path from  $b_u$  to  $b_v$  in T, then any path from u to v in G will <sup>155</sup> intersect  $V_b$ . Additionally, if  $e = \{b_1, b_2\} \in E_T$  is an edge on the unique path from  $b_u$  to  $b_v$  in <sup>156</sup> T, then any path from u to v in G will intersect  $V_{b_1} \cap V_{b_2}$ .

<sup>157</sup> COMPUTING TREE DECOMPOSITIONS. It is well-known that the treewidth of a graph, as <sup>158</sup> well as an optimal tree decomposition with O(n) bags, can be computed by a linear-time <sup>159</sup> FPT algorithm (parameterized by the treewidth itself) [3]. Additionally, there are many <sup>160</sup> well-optimized tools for this task. Thus, in the sequel, we assume without loss of generality <sup>161</sup> that an optimal tree decomposition of our graph is given as a part of the input.

<sup>162</sup> CENTROID [25]. Consider a tree  $T = (V_T, E_T)$  with *n* vertices. We define a *centroid node* of <sup>163</sup> *T* as a node whose removal breaks the tree down into several subtrees such that no resulting <sup>164</sup> subtree has a size greater than n/2. In other words, a centroid is a 1/2 separator of *T*. It is <sup>165</sup> well-known that every tree has at least one centroid node, which can be obtained in linear <sup>166</sup> time by dynamic programming.

<sup>167</sup> CENTROID DECOMPOSITION (CD) [6, 12]. A centroid decomposition of T is another tree T'<sup>168</sup> on the same set of vertices as T, recursively defined as follows:

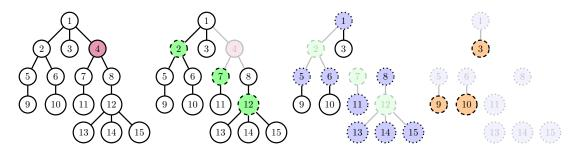
169 When  $|V_T| = 1$ , we simply have T' = T.

For a more complex tree, we first identify a centroid node r of T, then position this node as the root of T'.

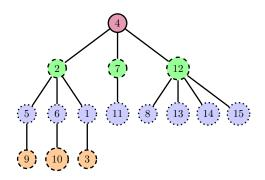
172 — Once we have selected a centroid node r and removed it from T, we end up separating

the original tree into several connected subtrees. Let us denote these as  $T_1, T_2, \ldots, T_m$ .

For each subtree  $T_i$ , we find a centroid decomposition  $T'_i$  with a root  $r_i$ . We make each  $r_i$  a child of r.



**Figure 2** A Graph G and the Steps of Building its Centroid Decomposition. Each step highlights the centroid vertex of each of the current components of the graph.



**Figure 3** The Resulting Centroid Decomposition of *G*.

#### 23:6 Faster Treewidth-based Approximations for Wiener Index

Figure 2 shows the steps of computing a centroid decomposition. Each color corresponds to a distinct layer of the centroid decomposition, with the node representing the centroid of the similarly colored dotted subtree. In this illustration, the node 4 is identified as the centroid of the initial tree. Following the removal of node 4, nodes 2, 7, and 12 are selected as the centroids of each resulting subtree. Subsequent centroids are determined in a recursive manner. The final centroid decomposition is shown in Figure 3.

PROPERTIES OF CDs. The height of a CD is bounded by  $O(\log n)$ , where *n* is the number of vertices in the original tree. This is because, with every new layer added to the centroid decomposition, each connected component splits into several parts, each no larger than 1/2the size of the original component. Consequently, we can append at most  $O(\log n)$  layers to the centroid decomposition. Additionally, CDs satisfy the following useful lemma:

**Lemma 4** (Proof in Appendix A). Let  $u, v \in V_T$  be two vertices of the original tree T and l be their lowest common ancestor in the centroid decomposition T'. The unique path connecting u and v in T must visit l.

- <sup>190</sup> COMPUTING CENTROID DECOMPOSITIONS. Given a tree T with n vertices, there are a <sup>191</sup> variety of algorithms in the literature that compute a centroid decomposition T' of T in <sup>192</sup> O(n). Examples include [6, 12].
- <sup>193</sup> LOWEST COMMON ANCESTOR QUERIES. Consider a rooted tree T with n vertices. Suppose <sup>194</sup> we have q offline queries, each providing two vertices  $u, v \in T$  and asking for their lowest <sup>195</sup> common ancestor. The classical algorithm of Gabow and Tarjan [20] solves this problem and <sup>196</sup> answers all queries in O(n+q).
- <sup>197</sup> APPROXIMATION ALGORITHM OF [21]. The work [21] provides an elegant and simple <sup>198</sup> approximation algorithm for the average distance  $\overline{d}(G)$  between pairs of vertices. Since the <sup>199</sup> Wiener index is simply  $n^2 \cdot \overline{d}(G)$ , the same algorithm can be reused for our problem. Given
- a graph G and an error bound  $\epsilon$  as the input, the algorithm in [21] works as follows:
- 1. Uniformly select  $\Theta(\sqrt{n}/\epsilon^2)$  pairs of vertices.
- 202 2. Find the distance between each selected pair of vertices.
- 203 3. Output the average of the computed distances.
- Surprisingly, this algorithm provides a  $(1 + \epsilon)$ -approximation of  $\overline{d}(G)$  with probability 2/3.

▶ **Theorem 5** ([21], Theorem 5.1). Given G and  $\epsilon$  as input, the algorithm above outputs a (1 +  $\epsilon$ )-approximation of  $\overline{d}(G)$  with probability at least 2/3.

As a direct corollary, a  $(1 + \epsilon)$ -approximation of the Wiener index can be computed in the same time complexity by simply multiplying the result of this algorithm by  $n^2$ .

<sup>209</sup> COMPLEXITY ANALYSIS. For general graphs, each distance query can take  $O(n^2)$  time. <sup>210</sup> Thus, the total runtime of the algorithm above is  $O(n^{5/2}/\epsilon^2)$ . However, if the underlying <sup>211</sup> graph G is guaranteed to have small treewidth k, then it can have at most  $O(n \cdot k)$  vertices. <sup>212</sup> Thus, each distance query can be answered in  $O(n \cdot k)$  by a BFS. This reduces the runtime <sup>213</sup> to  $O(n^{3/2} \cdot k/\epsilon^2)$ .

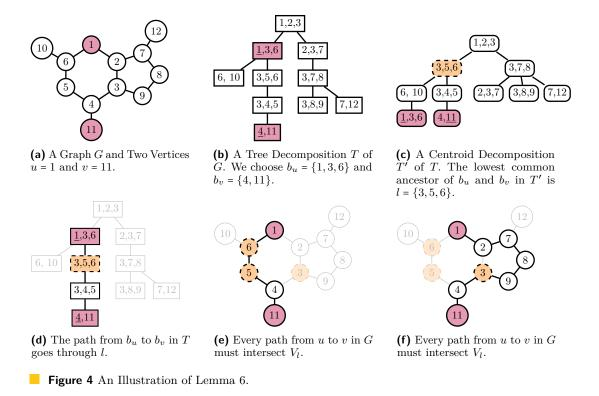
In this work, we build upon this simple randomized algorithm and use the treewidth to obtain a faster algorithm for distance queries. This allows us to reduce the runtime dependence on n to almost-linear.

#### <sup>217</sup> **3** Our Algorithm

<sup>218</sup> In this section, we present our treewidth-based algorithm. Our algorithm follows the same <sup>219</sup> steps as the approximation algorithm of [21], except that we exploit the tree decomposition to perform distance queries faster. Our main novel idea is to look not only at a tree decomposition of the underlying graph but also at a centroid decomposition of this tree decomposition. Thus, our algorithm exploits the desirable properties of both types of decomposition, as formalized by the lemma below:

▶ Lemma 6. Let  $G = (V, E_G)$  be a graph,  $T = (\mathcal{B}, E_T)$  a tree decomposition of G and T' =  $(\mathcal{B}, E_{T'})$  a centroid decomposition of T. Consider two vertices  $u, v \in V$  and arbitrary bags  $b_u, b_v \in \mathcal{B}$  such that  $u \in b_u$  and  $v \in b_v$ . Let l be the lowest common ancestor of  $b_u$  and  $b_v$ in the centroid decomposition T'. Any path that goes from u to v in G intersects  $V_l$ .

**Proof.** Consider the path  $\pi_T$  from  $b_u$  to  $b_v$  in the tree decomposition T. By Lemma 4, we have  $l \in \pi_T$ . By Lemma 3, any bag in  $\pi_T$  intersects every path from u to v in G. This is illustrated in Figure 4.



Based on the lemma above, if we precompute the distances from each vertex appearing in a bag l of the centroid decomposition T' to the vertices appearing in descendants of l in T', then we can answer distance queries in O(k). In other words, to find the distance from uto v, we first find two bags  $b_u$  and  $b_v$  containing them, then compute  $l = lca(b_u, b_v)$ . Now, we know that every path from u to v has to go through l, thus

$$d_G(u, v) = \min_{w \in V_l} (d_G(u, w) + d_G(w, v)).$$

- <sup>231</sup> Here,  $d_G$  denotes the distance in graph G.
- <sup>232</sup> OUR ALGORITHM FOR WIENER INDEX. Based on the discussion above, given  $\epsilon > 0$ , a graph
- $G = (V, E_G)$  and a tree decomposition  $T = (\mathcal{B}, E_T)$  of G with width k, our algorithm turns
- $_{234}$  G into a weighted graph and takes the following steps:

#### 23:8 Faster Treewidth-based Approximations for Wiener Index

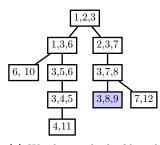
- Step 1 (Centroid Decomposition). Compute a centroid decomposition T' of the tree decomposition T.
- **Step 2** (Local Precomputation). For every two vertices  $u, v \in V$ , if there is a bag  $b \in \mathcal{B}$
- that contains both of them, i.e.  $u, v \in V_b$ , then compute the distance  $d_G(u, v)$  and add a direct edge with weight  $d_G(u, v)$  between u and v.
- <sup>240</sup> Step 3 (Ancestor-Descendant Precomputation). Let  $b_1, b_2 \in \mathcal{B}$  be two bags such
- that  $b_1$  is an ancestor of  $b_2$  in the centroid decomposition T'. For every  $u \in V_{b_1}$  and  $v \in V_{b_2}$ , compute the distance  $d_G(u, v)$  and add a direct edge with weight  $d_G(u, v)$  between u and v.
- Step 4 (Sampling). Uniformly select  $\Theta(\sqrt{n}/\epsilon^2)$  pairs of vertices of G as in the algorithm of [21].
- <sup>246</sup> **Step 5** (Distance Queries). For each pair of vertices  $(u, v) \in V^2$  selected in the <sup>247</sup> previous step, compute  $d_G(u, v)$ .
- **Step 6** (Output). Output the average of all the distances obtained in the previous step.
- For Step 1, we can rely on previous algorithms that compute centroid decompositions, such as [6, 12]. Steps 4 and 6 are straightforward. We now provide details of Steps 2, 3, and 5, followed by correctness proofs and runtime analyses.
- DETAILS OF STEP 2. This step is inspired by [8]. Given the graph  $G = (V, E_G)$  and its tree decomposition  $T = (\mathcal{B}, E_T)$ , our goal is to create shortcut edges between any pair of vertices that appear in the same bag. We provide a recursive procedure as follows:
- i. Choose a leaf bag  $\ell$  of the tree decomposition T.
- ii. Perform an all-pairs shortest-path algorithm, such as Floyd-Warshall, in  $G[V_{\ell}]$ , i.e. only on the vertices and edges in  $\ell$ . If a path of length d is found between u and v, add a direct  $\{u, v\}$  edge with weight d to G.
- iii. Let  $T^* = T \ell$  and  $G^* = G \{v \in V_\ell \mid \not \supseteq b \in \mathcal{B} \mid b \neq \ell \land v \in V_b\}$ . In other words, we are removing the leaf bag  $\ell$  from our tree decomposition and also removing any vertex that appeared only in this bag from the graph G.
- iv. Run the algorithm recursively on  $(G^*, T^*)$ . This causes more shortcut edges to be added in G.
- v. Repeat Step ii, i.e. perform another all-pairs shortest-path in  $G[V_{\ell}]$  and add the resulting shortcut edges to G.
- <sup>266</sup> Figure 5 provides an example of this step.

**Lemma 7** (Proof in Appendix B). The procedure above runs in time  $O(n \cdot k^3)$ . After its execution, T is still a valid tree decomposition of G, and for every pair of vertices  $u, v \in V$ , if there exists a bag  $b \in \mathcal{B}$  containing both of them, then there is a direct (shortcut) edge from u to v with weight  $d_G(u, v)$ .

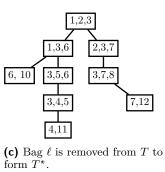
▶ Remark 8. Throughout our algorithm, we always keep at most one edge, i.e. the edge with minimum weight, between every pair  $\{u, v\}$  of vertices.

DETAILS OF STEP 3. In this step, we process our centroid decomposition T' in a bottom-up manner. For every bag  $b \in \mathcal{B}$ , we consider the subtree  $T'_b$  of the centroid decomposition T', consisting of b and all of its descendants in T'. Let  $G_b$  be the induced subgraph of G that contains all the vertices in  $T'_b$ , i.e.

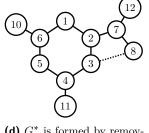
$$G_b = G\left[\bigcup_{b' \in T_b'} V_{b'}\right].$$

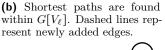


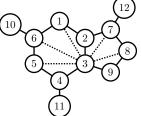
3-9



(a) We choose the leaf bag  $\ell = \{3, 8, 9\}$ .







(d)  $G^*$  is formed by removing vertex 9 from G, since it only appears in bag  $\ell$  in T.

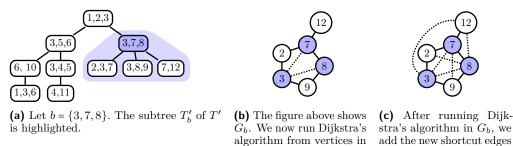
(e) After recursively running the algorithm on  $(G^*, T^*)$ , new edges are added to G.

 $\begin{array}{c}
10 \\
6 \\
5 \\
4 \\
11
\end{array}$   $\begin{array}{c}
12 \\
7 \\
8 \\
9 \\
11
\end{array}$ 

(f) Shortest paths are again found within  $G[V_{\ell}]$  and any new edges found are added to G. In this example, no new edges were found.

**Figure 5** An Example of Step 2 on the Graph and Decomposition of Figure 4.

For every vertex  $v \in V_b$  that appears in the bag b, our algorithm runs a shortest-path computation, such as Dijkstra's algorithm [13], from b in the graph  $G_b$  and finds its distances to all other vertices of  $G_b$ , adding the corresponding shortcut edges. See Figure 6 for an example.



 $\{3, 7, 8\}.$  picutred above to G.

**Figure 6** An Example of Step 3 on the Graph and Decompositions of Figure 4.

▶ Lemma 9. The procedure above runs in  $O(n \cdot \log n \cdot k^3)$ . After its execution, for every two bags  $b_1, b_2 \in \mathcal{B}$  such that  $b_1$  is an ancestor of  $b_2$  in the centroid decomposition T' and every two vertices  $u \in V_{b_1}$  and  $v \in V_{b_2}$ , we have a shortcut edge from u to v with weight  $d_G(u, v)$ .

**Proof.** Let  $\alpha_b$  and  $\delta_b$  be the number of ancestors and descendants of b in T', respectively. The graph  $G_b$  has  $O(\delta_b \cdot k)$  vertices and thus  $O(\delta_b \cdot k^2)$  edges. Moreover, we perform O(k)

#### 23:10 Faster Treewidth-based Approximations for Wiener Index

Dijkstras $^*$  over this graph, one for each vertex in the bag b. Thus, our total runtime is

$$\sum_{b \in \mathcal{B}} O(\delta_b \cdot k^3) = \sum_{b \in \mathcal{B}} O(\alpha_b \cdot k^3) = O(n \cdot \log n \cdot k^3).$$

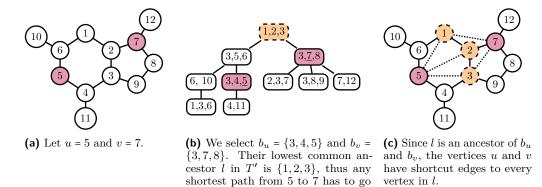
The latter equality is because every vertex has  $O(\log n)$  ancestors.

For the second part, consider a shortest path  $\pi$  from u to v in G. Let  $\pi_T$  be the path 281 from  $b_1$  to  $b_2$  in the tree decomposition T. By Lemma 3,  $\pi$  intersects the vertices of every 282 bag b in  $\pi_T$ . Without loss of generality, we can assume that  $\pi$  stays in these bags, i.e. it only 283 visits vertices in  $\bigcup_{b \in \pi_T} V_b$ . Note that if  $\pi$  leaves  $\pi_T$ , then it has to reenter it, but the exit and 284 entry vertices are in the same bag and, by Lemma 7, there is already a shortcut edge between 285 them. Additionally, since  $b_1$  is an ancestor of  $b_2$  in the centroid decomposition T', there was a 286 point in the construction of T' when  $b_1$  was chosen as the centroid of a connected component 287 containing  $b_2$ . Thus, all the bags in  $\pi_T$  were also in the same connected component. Hence, 288 every b is a descendant of  $b_1$ . Therefore, the entire path  $\pi$  is included in  $G_b$  and the Dijkstra 289 from u finds the shortest path to v and adds the corresponding shortcut edge. 290

DETAILS OF STEP 5. Suppose our goal is to compute  $d_G(u, v)$ . We first pick two bags  $b_u$ and  $b_v$  such that  $u \in b_u$  and  $v \in b_v$ . We then find the lowest common ancestor  $l = lca(b_u, b_v)$ . By Lemma 4, every path from u to v has to intersect  $V_l$ . Thus, we compute

$$d_G(u,v) = \min_{w \in V_l} \left( d_G(u,w) + d_G(w,v) \right)$$

Note that since l is an ancestor of both  $b_u$  and  $b_v$ , we have the distances needed on the RHS as weights of direct shortcut edges. This is illustrated in Figure 7



**Figure 7** An Example of Step 5 on the Graph and Decompositions of Figure 4.

**Lemma 10.** The procedure above returns the correct distances in  $O(n + k \cdot \sqrt{n}/\epsilon^2)$ .

through vertices 1, 2, or 3.

**Proof.** Correctness is already argued above. Since the centroid decomposition T' has O(n)bags, preprocessing and answering offline lowest common ancestor queries takes  $O(n + \sqrt{n}/\epsilon^2)$  [20]. For each of the  $\sqrt{n}/\epsilon^2$  queries generated in Step 4, we should compute the minimum of O(k) values since  $|V_l| \le k + 1$ .

<sup>\*</sup>Our graph is weighted at this point, but all edge weights and distances are non-negative integers less than n. Thus, Dijkstra runs in linear time on the number of vertices and edges. Intuitively, instead of keeping a priority queue of vertices in our Dijkstra, we can simply keep an array A[n] of lists where A[i]contains all vertices of distance i to the source.

#### G.K. Conrado et al.

<sup>298</sup> Finally, the following is our main theorem in this work:

▶ **Theorem 11.** Given an  $\epsilon > 0$ , an undirected unweighted graph  $G = (V, E_G)$  with n vertices and a tree decomposition  $T = (\mathcal{B}, E_T)$  of G with O(n) bags and width k, our algorithm runs in time  $O(n \cdot \log n \cdot k^3 + \sqrt{n} \cdot k/\epsilon^2)$  and produces a  $(1 + \epsilon)$ -approximation of the Wiener index W(G) with probability at least 2/3.

Proof. Correctness of the approximation ratio and success probability follows from Theorem 5 since our algorithm is the same as [21] except for how we answer distance queries. Step 1 takes O(n) using well-known algorithms such as [6, 12]. Step 2 takes  $O(n \cdot k^3)$  based on Lemma 7. Step 3 takes  $O(n \cdot \log n \cdot k^3)$  as shown in Lemma 9. Step 4 simply takes  $O(\sqrt{n}/\epsilon^2)$  samples from the uniform distribution and Step 5 takes  $O(n + k \cdot \sqrt{n}/\epsilon^2)$  time as per Lemma 10. Finally, Step 6 takes  $O(\sqrt{n}/\epsilon^2)$  time. Summing these up leads to the desired asymptotic time complexity.

#### **4** Experimental Results

In this section, we present our experimental results, comparing the runtimes of our algorithm 311 with previous approaches. We implemented the main algorithms in C++ and provided 312 the same inputs, i.e. graph G, tree decomposition T and  $\epsilon = 0.1$  to all of them. To obtain 313 this input, we first used pysmiles [26], RDKit [27] and NetworkX [22] for preprocessing 314 molecular data and turning them into graphs. We also used FlowCutter [36] to compute 315 tree decompositions. All our experiments were conducted on an Intel Core i5 (2.3 GHz, 316 Quad-core) Machine with 8 GB of RAM running MacOS. We enforced a time limit of 1000 317 seconds per instance. 318

BENCHMARKS. We used the following datasets for our experiments: (i) PubChem [19] and (ii) Protein Data Bank (PDB). Specifically, we report results on 100 randomly-selected protein molecules from the PDB database and 1,311,229 molecules from PubChem.

PDB. The Protein Data Bank (PDB) [32] is an extensive repository of three-dimensional structural data for large biological molecules, including proteins, DNA and RNA. We randomly selected 100 protein molecules from this database. Table 2 shows some statistics about these molecules. We observed that even the large molecules in this dataset have small treewidth.

**Table 2** Statistics of the PDB Benchmarks

	Minimum	Maximum	Average
Number of Vertices	682	80652	9027
Number of Edges	743	82055	9240
Treewidth	2	5	2.95

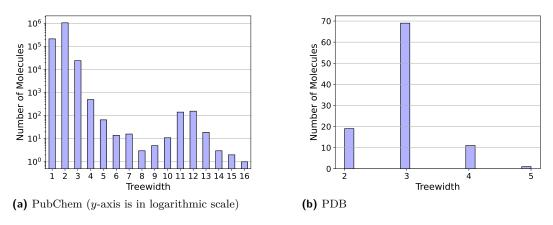
PUBCHEM. PubChem [19] is an open chemistry database of the National Institutes of Health 326 (NIH). It includes information on chemical structures, identifiers, chemical and physical 327 properties, and biological activities of small molecules. As benchmarks, we took the following 328 datasets from PubChem: Common Chemistry CAS, Nature Catalysis, Wikipedia, Nature 329 Communications, Wiley, Springer Nature, Nature Chemistry, Nature Portfolio Journals, 330 Springer Materials, Drug and Medication, Nature Synthesis, Nature Chemical Biology, 331 KEGG, DrugBank. Collectively, these datasets contained 1,311,229 molecules at the time of 332 writing. See Table 3 for the statistics over this set of benchmarks. 333

#### 23:12 Faster Treewidth-based Approximations for Wiener Index

**Table 3** Statistics of the PubChem Benchmarks

Metric	Minimum	Maximum	Average
Number of Vertices	2	568	21
Number of Edges	1	643	22
Treewidth	1	16	1.8

TREEWIDTH OF THE MOLECULES. As mentioned in Tables 2 and 3, we observed that the chemical compounds in both benchmark suites exhibit bounded treewidth. Figure 8 provides a histogram for each benchmark suite. Notably, the vast majority of PubChem compounds have a treewidth of less than 10, with very few molecules having treewidths of up to 16. In addition, the large protein molecules in the PDB dataset also have bounded treewidths of at most 5.

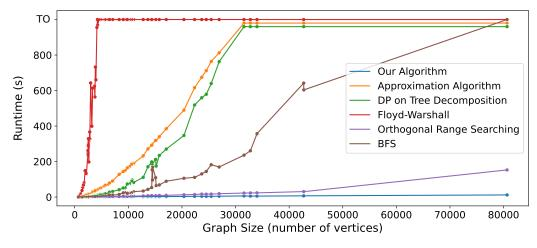


**Figure 8** Treewidth Distribution in Our Benchmarks

RESULTS. Figure 9 compares the performance of our algorithm and previous methods over the
PDB dataset, whereas Table 4 provides the same comparison for PubChem. Our approach's
better asymptotic complexity leads to significant gains in efficiency when considering the
large graphs in PDB. However, no benefit is observed over the PubChem molecules, since
they are all small and every algorithm can handle them in under 1 ms.

**Table 4** Runtime Comparison of the Algorithms of Table 1 over PubChem Benchmarks. All times are in milliseconds.

Algorithm	Maximum	Minimum	Average
Our Algorithm	1.425	0.187	0.296454
Approximation Algorithm	1.283	0.203	0.297342
DP on Tree Decomposition	1.256	0.192	0.296152
Floyd-Warshall	2.261	0.199	0.288638
Orthogonal Range Searching	1.121	0.199	0.292404
BFS	1.097	0.205	0.290523



**Figure 9** Runtime Comparison of the Algorithms of Table 1 over PDB Benchmarks. Each dot corresponds to one benchmark molecule.

#### 345 **5** Conclusion

In this work, we considered the problem of computing the Wiener index of a graph with *n* vertices and treewidth *k*. We provided a novel algorithm using a combination of tree decompositions and centroid decompositions, which achieves an almost-linear FPT runtime of  $O(n \cdot \log n \cdot k^3 + \sqrt{n} \cdot k/\epsilon^2)$  and outputs a  $(1 + \epsilon)$ -approximation of the Wiener index with probability at least 2/3. To the best of our knowledge, this is the first sub-quadratic time FPT algorithm for this problem. We also showed that many real-world molecular graphs have small treewidth and thus our algorithm is applicable in practice.

#### **6** Acknowledgments

The research was partially supported by the Hong Kong Research Grants Council ECS
 Project Number 26208122.

### 23:14 Faster Treewidth-based Approximations for Wiener Index

356		References
357	1	Tatsuya Akutsu and Hiroshi Nagamochi. Comparison and enumeration of chemical graphs.
358		Computational and structural biotechnology journal, 5(6):e201302004, 2013.
359	2	Hans L. Bodlaender. Dynamic programming on graphs with bounded treewidth. In ICALP,
360		volume 317, pages 105–118, 1988.
361	3	Hans L. Bodlaender. A linear-time algorithm for finding tree-decompositions of small treewidth.
362		SIAM J. Comput., 25(6):1305–1317, 1996.
363	4	Hans L Bodlaender et al. A tourist guide through treewidth. 1992.
364	5	Danail Bonchev. Chemical graph theory: introduction and fundamentals, volume 1. CRC Press,
365		1991.
366	6	Gerth Stølting Brodal, Rolf Fagerberg, Christian N. S. Pedersen, and Anna Östlin. The
367		complexity of constructing evolutionary trees using experiments. In <i>ICALP</i> , volume 2076,
368		pages 140–151, 2001.
369	7	Sergio Cabello and Christian Knauer. Algorithms for graphs of bounded treewidth via
370		orthogonal range searching. Computational Geometry, 42(9):815–824, 2009.
371	8	Shiva Chaudhuri and Christos D Zaroliagis. Shortest paths in digraphs of small treewidth.
372		part i: Sequential algorithms. Algorithmica, 27:212–226, 2000.
373	9	Victor Chepoi and Sandi Klavžar. The wiener index and the szeged index of benzenoid systems
374		in linear time. Journal of chemical information and computer sciences, 37(4):752–755, 1997.
375	10	Giovanna K Conrado, Amir K Goharshady, Harshit J Motwani, and Sergei Novozhilov.
376		Parameterized algorithms for topological indices in chemistry. arXiv preprint arXiv:2303.13279,
377		2023.
378	11	Marek Cygan, Fedor V Fomin, Łukasz Kowalik, Daniel Lokshtanov, Dániel Marx, Marcin
379		Pilipczuk, Michał Pilipczuk, and Saket Saurabh. Parameterized algorithms. Springer, 2015.
380	12	Davide della Giustina, Nicola Prezza, and Rossano Venturini. A new linear-time algorithm for
381		centroid decomposition. In SPIRE, pages 274–282, 2019.
382	13	E Dijkstra. A note on two problems in connexion with graphs. Numerische Mathematik,
383		1:269-271, 1959.
384	14	Andrey A Dobrynin, Ivan Gutman, Sandi Klavžar, and Petra Žigert. Wiener index of hexagonal
385		systems. Acta Applicandae Mathematica, 72:247–294, 2002.
386	15	Alexander G Dossetter, Edward J Griffen, and Andrew G Leach. Matched molecular pair
387		analysis in drug discovery. Drug Discovery Today, 18(15-16):724–731, 2013.
388	16	Roger C Entringer, Douglas E Jackson, and DA Snyder. Distance in graphs. Czechoslovak
389		Mathematical Journal, 26(2):283–296, 1976.
390	17	Ernesto Estrada and Eugenio Uriarte. Recent advances on the role of topological indices in
391		drug discovery research. Current Medicinal Chemistry, 8(13):1573–1588, 2001.
392	18	Robert W Floyd. Algorithm 97: shortest path. Communications of the ACM, 5(6):345, 1962.
393	19	National Center for Biotechnology Information. Pubchem database. https://pubchem.ncbi.
394		nlm.nih.gov.
395	20	Harold N. Gabow and Robert Endre Tarjan. A linear-time algorithm for a special case of
396		disjoint set union. In <i>STOC</i> , pages 246–251, 1983.
397	21	Oded Goldreich and Dana Ron. Approximating average parameters of graphs. Random
398	~~	Structures & Algorithms, 32(4):473–493, 2008.
399	22	Aric Hagberg, Pieter Swart, and Daniel S Chult. Exploring network structure, dynamics, and
400		function using networkx. Technical report, Los Alamos National Lab.(LANL), Los Alamos,
401	22	NM (United States), 2008.
402	23	Rudolf Halin. S-functions for graphs. Journal of geometry, 8:171–186, 1976.
403	24	Christoph Helma. Predictive toxicology. CRC Press, 2005.
404	25	Camille Jordan. Sur les assemblages de lignes. Journal für die reine und angewandte Mathem-
405	26	atik, 70:185–190, 1869.
406	26	Peter C Kroon. pysmiles: A python library for parsing smiles strings. https://pypi.org/
407		project/pysmiles/.

#### G.K. Conrado et al.

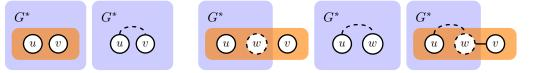
- 27 Gregory Landrum. Rdkit: Open-source cheminformatics. https://www.rdkit.org. 408
- Jerzy Leszczynski. Handbook of computational chemistry, volume 3. Springer Science & 28 409 Business Media, 2012. 410
- 29 Bojan Mohar and Tomaž Pisanski. How to compute the wiener index of a graph. Journal of 411 mathematical chemistry, 2(3):267–277, 1988. 412
- 30 Edward F Moore. The shortest path through a maze. In Proc. of the International Symposium 413 on the Theory of Switching, pages 285–292, 1959. 414
- Jaroslav Nešetřil and Patrice Ossona De Mendez. Structural properties of sparse graphs. In 415 31
- Building Bridges: Between Mathematics and Computer Science, pages 369–426. Springer, 2008. 416 32 RCSB. Protein data bank. https://www.rcsb.org.
- 417
- 33 Neil Robertson and Paul D Seymour. Graph minors. iii. planar tree-width. Journal of 418 Combinatorial Theory, Series B, 36(1):49-64, 1984. 419
- 34 Neil Robertson and Paul D. Seymour. Graph minors. ii. algorithmic aspects of tree-width. 420 Journal of algorithms, 7(3):309-322, 1986. 421
- 35 L'ubomír Šoltés. Transmission in graphs: a bound and vertex removing. Mathematica Slovaca, 422 41(1):11-16, 1991.423
- Ben Strasser and KIT algorithms group. Flowcutter: Software for computing flow-based 36 424 balanced graph cuts. https://github.com/kit-algo/flow-cutter-pace17. 425
- Nenad Trinajstic. Chemical graph theory. Routledge, 2018. 426 37
- 38 Stephan Wagner and Hua Wang. Introduction to chemical graph theory. CRC Press, 2018. 427
- Pengfei Wan, Jianhua Tu, Shenggui Zhang, and Binlong Li. Computing the numbers of 39 428 independent sets and matchings of all sizes for graphs with bounded treewidth. Applied 429 Mathematics and Computation, 332:42–47, 2018. 430
- Harry Wiener. Structural determination of paraffin boiling points. Journal of the American 40 431 chemical society, 69(1):17-20, 1947. 432
- 41 Jun Xu and Arnold Hagler. Chemoinformatics and drug discovery. Molecules, 7(8):566-600, 433 2002.434
- 42 Ling Xue and Jurgen Bajorath. Molecular descriptors in chemoinformatics, computational 435 combinatorial chemistry, and virtual screening. Combinatorial chemistry & high throughput 436 screening, 3(5):363-372, 2000. 437
- Atsuko Yamaguchi, Kiyoko F Aoki, and Hiroshi Mamitsuka. Graph complexity of chemical 43 438 compounds in biological pathways. Genome Informatics, 14:376-377, 2003. 439
- 44 Atsuko Yamaguchi, Kiyoko F Aoki, and Hiroshi Mamitsuka. Finding the maximum common 440 subgraph of a partial k-tree and a graph with a polynomially bounded number of spanning 441 trees. Information Processing Letters, 92(2):57-63, 2004. 442
- Atsuko Yamaguchi and Kiyoko F Aoki-Kinoshita. Chemical compound complexity in biological 45 443 pathways. Quantitative Graph Theory: Mathematical Foundations and Applications, page 471, 444 2014.445
- 446 46 Konrad Zuse. Der plankalkül. 1972.

#### 23:16 Faster Treewidth-based Approximations for Wiener Index

#### 447 A Proof of Lemma 4

**Proof.** We prove this lemma through induction on the size n of the tree. If n is at most 3, 448 the lemma holds trivially. Now assume that the lemma holds for all trees with a size less 449 450 than n. Let us consider a general tree of size n. In the first step, we identify a centroid node of T, denoted as c. The node c fragments T into several connected components. If 451 any arbitrary vertices  $u, v \in V_T$  exist in the same connected component  $T_i$ , then in the 452 corresponding centroid decomposition T', they will appear in  $T'_i$  as per the definition of 453 centroid decomposition. According to the inductive hypothesis, their path must cross their 454 lowest common ancestor in  $T'_i$ . In case they belong to different connected components, say 455  $T'_i$  and  $T'_i$ , any path originating from  $T'_i$  and terminating at  $T'_i$  must traverse the node c. 456 This is because c separates  $T_i$  and  $T_j$ . In this scenario, their lowest common ancestor would 457 be the root c, as the remaining nodes on the path from u to v are either in  $T_i$  or  $T_j$  and, 458 hence, cannot serve as the common ancestor. 459

#### 460 B Proof of Lemma 7



(a) When u and v appear in  $G^*$ , a shortcut edge will be calculated during the recursive call on  $G^*$ .

(b) If v is not in  $G^*$ , its path to u must contain a vertex w that is in the same bag  $\ell$  as u and v and that also appears in  $G^*$ . A shortcut edge from u to w will be added during the processing of  $G^*$  and thus the path from u to v can be calculated in Step v.

**Figure 10** An Illustration of Lemma 7.

<sup>461</sup> **Proof.** We run the Floyd-Warshall algorithm twice on each bag of the tree decomposition, <sup>462</sup> once in Step ii and once in v. Since each bag has k + 1 vertices and the tree decomposition <sup>463</sup> has O(n) bags, the total runtime is  $O(n \cdot k^3)$ . The procedure above adds new shortcut edges <sup>464</sup> only between pairs of vertices that were already in the same bag, thus the tree decomposition <sup>465</sup> remains valid.

We prove the last property by induction on  $|\mathcal{B}|$ . If  $|\mathcal{B}| = 1$ , then the first Floyd-Warshall 466 in Step ii adds all the necessary shortcut edges. Otherwise, let  $u, v \in V_{\ell}$  be two vertices that 467 appear in the leaf bag  $\ell$  and let  $p \in \mathcal{B}$  be the parent of  $\ell$  in T. If there is a path between u 468 and v that is entirely within  $V_{\ell}$ , then Step ii adds a shortcut edge summarizing this path. 469 Thus, if  $u', v' \in G^*$ , then  $d_{G^*}(u, v) = d_G(u, v)$ . Moreover, both u and v have to appear in p, 470 since they each appear in a connected subtree. Hence, by induction hypothesis, the recursive 471 call in Step iv adds the required shortcut edge between u and v. Now consider the case 472 where either u or v (or both) are not in  $G^*$ . Take a shortest path  $\pi$  from u to v in G. If  $\pi$ 473 is entirely within  $V_{\ell}$ , then Step ii adds the shortcut edge. Otherwise, we use Lemma 3 to 474 break  $\pi$  down as  $\pi = \pi_1 \cdot w_1 \cdots w_2 \cdot \pi_2$  where  $\pi_1$  is the longest prefix of  $\pi$  that only contains 475 vertices from  $V_{\ell} \setminus V_p$  and  $\pi_2$  is the longest such suffix. By Lemma 3, we have  $w_1, w_2 \in V_{\ell} \cap V_p$ . 476 Since they are both in  $V_p \subseteq V_{G^*}$ , Step iv adds a shortcut edge from  $w_1$  to  $w_2$ . Hence, Step v 477 adds a shortcut edge from u to v with the correct weight. Finally, if u and v are vertices 478 that appear in the same bag  $b \neq \ell$ , then the recursive call on  $(G^*, T^*)$  adds a shortcut edge 479 between them. 480