

ChromAnnot a webserver for deep LC-HRMS/MS chromatogram annotation

Samuel Bertrand, Jean-Marie Mottu, Catherine Roullier, Yann Guitton

▶ To cite this version:

Samuel Bertrand, Jean-Marie Mottu, Catherine Roullier, Yann Guitton. ChromAnnot a webserver for deep LC-HRMS/MS chromatogram annotation. 15émes journées scientifiques du RFMF, May 2023, Perpignan, France. 2023. hal-04321190

HAL Id: hal-04321190 https://hal.science/hal-04321190

Submitted on 4 Dec 2023

HAL is a multi-disciplinary open access archive for the deposit and dissemination of scientific research documents, whether they are published or not. The documents may come from teaching and research institutions in France or abroad, or from public or private research centers. L'archive ouverte pluridisciplinaire **HAL**, est destinée au dépôt et à la diffusion de documents scientifiques de niveau recherche, publiés ou non, émanant des établissements d'enseignement et de recherche français ou étrangers, des laboratoires publics ou privés.

IN Nantes **Université**

so ner

ChromAnnot a webserver for deep LC-HRMS/MS chromatogram annotation

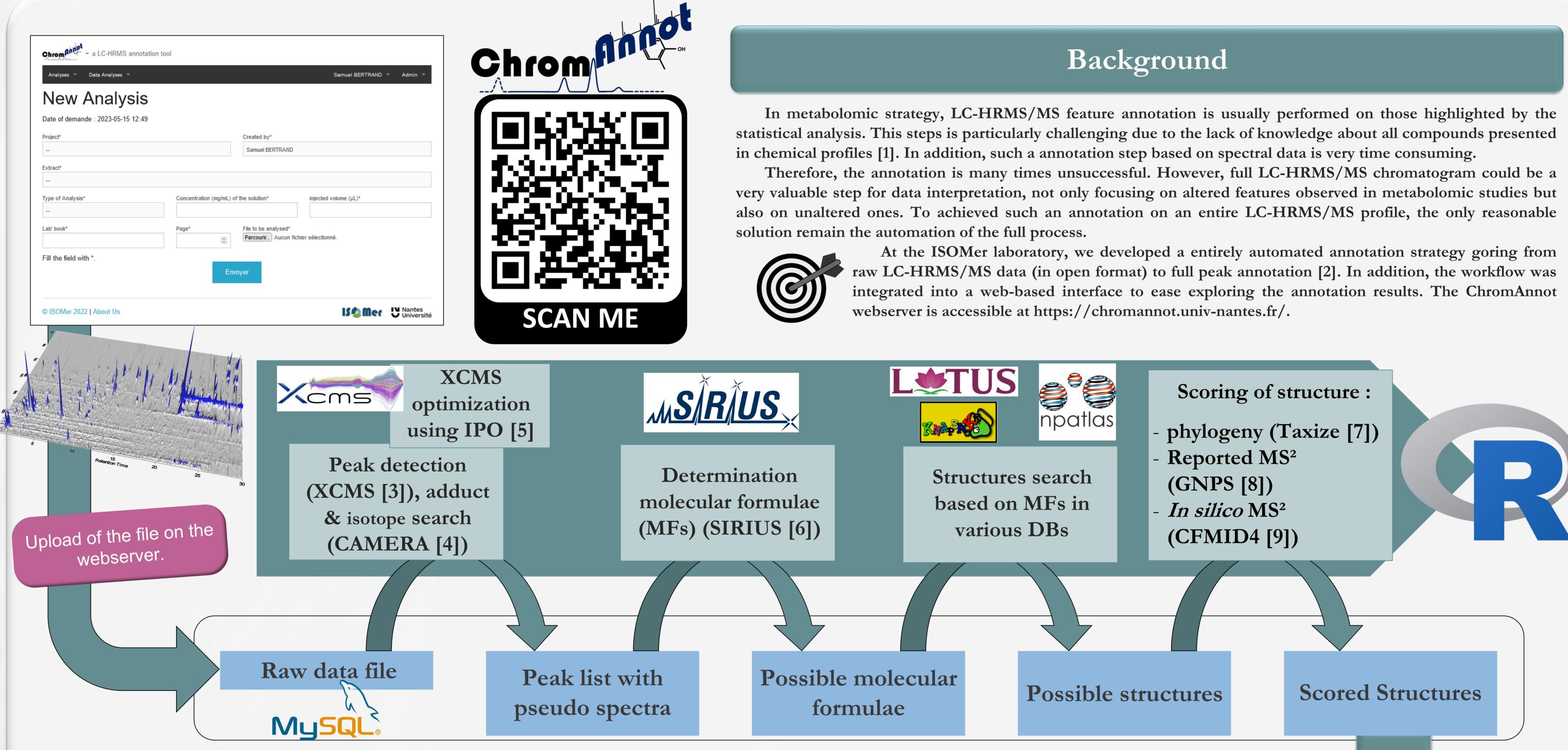
Samuel BERTRAND,^{a*} Jean-Marie. MOTTU,^b Catherine ROULLIER,^a Yann GUITTON^c

^aInstitut des Substances et Organismes de la Mer, ISOMer, Nantes Université, UR 2160, Nantes, France ^bLaboratoire des Sciences du Numérique de Nantes-UMR6004, Université de Nantes, France ^cLaboratoire d'Etude des Résidus et Contaminants dans les Aliments (LABERCA), LUNAM Universite', Oniris, Nantes 44307, France

Corresponding Author: Samuel.bertrand@univ-nantes.fr

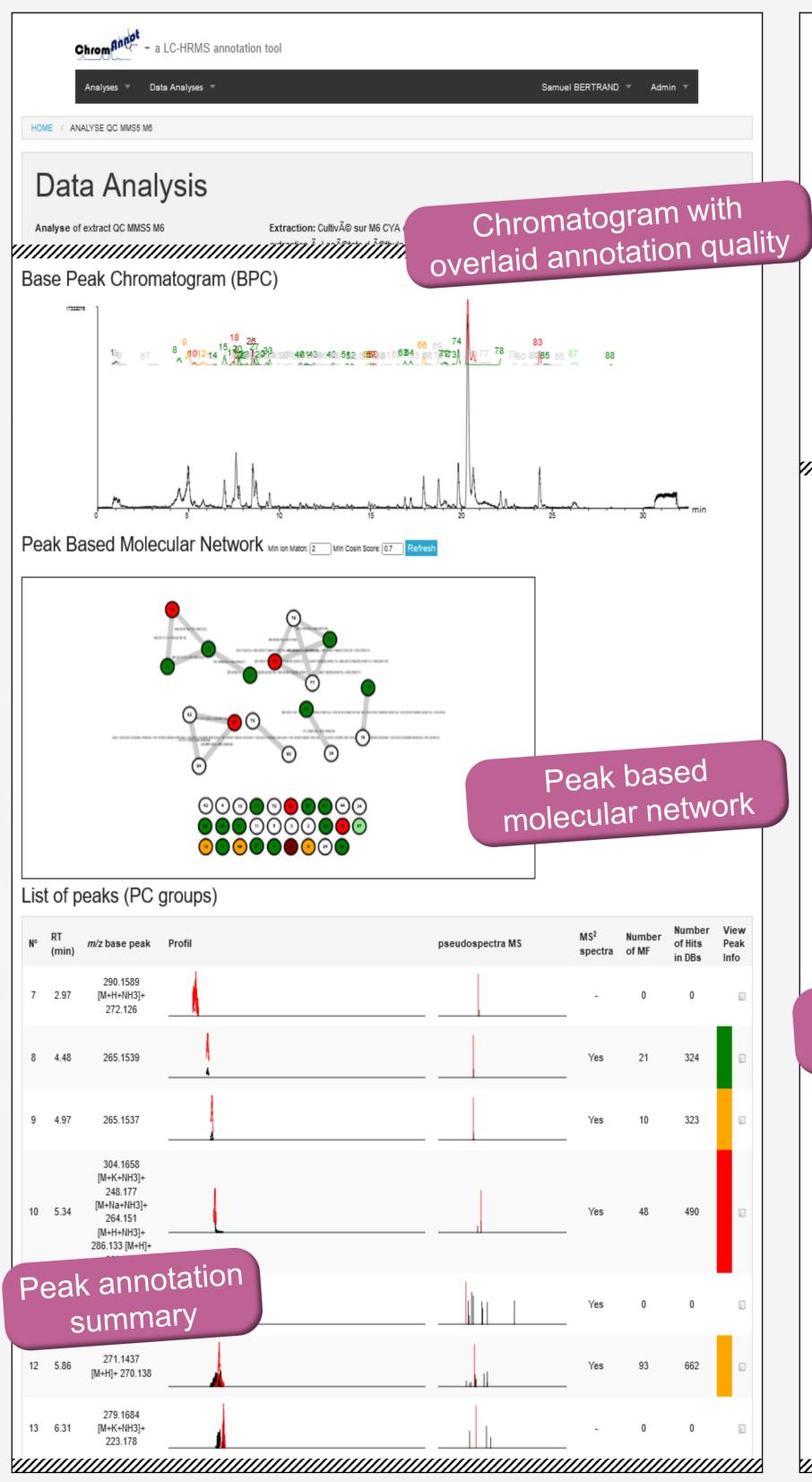
In metabolomic strategy, LC-HRMS/MS feature annotation is usually performed on those highlighted by the

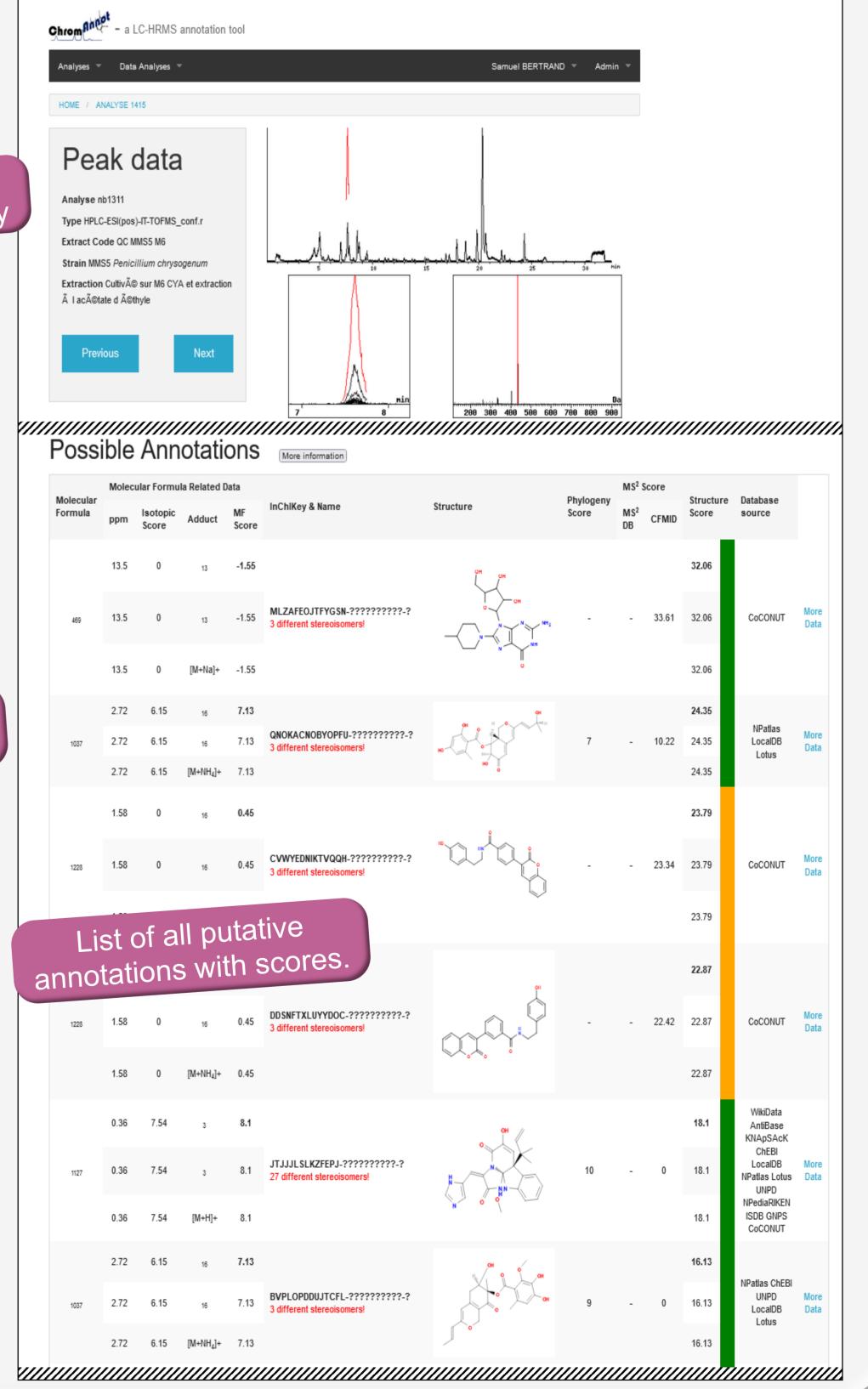
Analyses 🔻 Data Analyses 🔻		Samuel BERTRAND 🔻 Admin 🔻
New Analysis		
Date of demande : 2023-05-15 12:49		
Project*	 Created by*	
-	Samuel BERTRAND	
Extract*		
Entrade		



Visualisation on the webserver

		A	nalyses 👻 Data Analyses 👻					Samuel BERTRAND 👻 Ad	lmin 🔻	
Proje	ects		Organism code / strain	Extract code	Injected amount	Analysis type	Date of demande	Status	Profil	Deaks With MF With Hits in DB With good Hits With good Phylopeny
EW	FREE-NPs	MM S5	Wisconsin 54-1255 (Penicillium chrysogenum)	QC Wis M6	50 µg	HPLC-ESI(neg)-IT- TOFMS_conf.r (-, page 0)	2019-07-25	Profile OK, Peaks OK, MS ² extracted, MolecularNetwork OK, MF OK, DB OK, Phylogeny OK, MS ² DB OK, CFMID OK, Finished !		97
EW	FREE-NPs	MM \$5	Wisconsin 54-1255 (Penicillium chrysogenum)	QC Wis M7	50 µg	HPLC-ESI(neg)-IT- TOFMS_conf.r (-, page 0)	2019-07-25	Profile OK, Peaks Ok, MS ² extracted, MolecularNetwork Ok, MF OK, DB Ok, Phylogeny OK, MS ² DB Ok, CFMID Ok, Finished !		
of	all pe	rform	ed analys	sis wi	th	HPLC-ESI(neg)-IT- TOFMS_conf.r (-, page 0)	2019-07-25	Profile OK, Peaks Ok, MS ² extracted, MolecularNetwork Ok, MF Ok, DB Ok, Phylogeny OK, MS ² DB Ok, CFMID Ok, Finished !		50
Im	marv	or a	molation	s by 1	ne	HPLC-ESI(pos)-IT- TOFMS_conf.r (-, page 0)	2019-07-25	Profile OK, Peaks Ok, MS ² extracted, MolecularNetwork Ok, MF OK, DB Ok, Phylogeny OK, MS ² DB Ok, CFMID Ok, Finished !		59
			chart).	QC MMS5 M2	50 µg	HPLC-ESI(pos)-IT- TOFMS_conf.r (-, page 0)	2019-07-25	Profile OK, Peaks Ok, MS ² extracted, MolecularNetwork Ok, MF OK, DB Ok, Phylogeny OK, MS ² DB Ok, CFMID Ok, Finished !		
EW	FREE-NPs	MM \$5	MMS5 (Penicillium chrysogenum)	QC MMS5 M3	50 µg	HPLC-ESI(pos)-IT- TOFMS_conf.r (-, page 0)	2019-07-25	Profile Ok, Peaks Ok, MS ² extracted, MolecularNetwork Ok, MF Ok, DB Ok, Phylogeny Ok, MS ² DB Ok, CFMID Ok, Finished !		
EW	FREE-NPs	MMS5	MMS5 (Penicillium chrysogenum)	QC MMS5 M4	50 µg	HPLC-ESI(pos)-IT- TOFMS_conf.r (-, page 0)	2019-07-25	Profile OK, Peaks Ok, MS ² extracted, MolecularNetwork OK, MF OK, DB OK, Phylogeny OK, MS ² DB OK, CFMID OK, Finished !		63
EW	FREE-NPs	MM S5	MMS5 (Penicillium chrysogenum)	QC MMS5 M5	50 µg	HPLC-ESI(pos)-IT- TOFMS_conf.r (-, page 0)	2019-07-25	Profile OK, Peaks Ok, MS ² extracted, MolecularNetwork Ok, MF OK, DB Ok, Phylogeny OK, MS ² DB Ok, CFMID Ok, Finished !		63
EW	FREE-NPs	MM S5	MMS5 (Penicillium chrysogenum)	QC MMS5 M6	50 µg	HPLC-ESI(pos)-IT- TOFMS_conf.r (-, page 0)	2019-07-25	Profile OK, Peaks Ok, MS ² extracted, MolecularNetwork Ok, MF OK, DB Ok, Phylogeny OK, MS ² DB Ok, CFMID Ok, Finished !		
EW	FREE-NPs	MM S5	MMS5 (Penicillium chrysogenum)	QC MMS5 M7	50 µg	HPLC-ESI(pos)-IT- TOFMS_conf.r (-, page 0)	2019-07-25	Profile OK, Peaks Ok, MS ² extracted, MolecularNetwork Ok, MF OK, DB Ok, Phylogeny OK, MS ² DB Ok, CFMID Ok, Finished !		
EW	FREE-NPs	MMS5	MMS5 (Penicillium chrysogenum)	QC MMS5 M8	50 µg	HPLC-ESI(pos)-IT- TOFMS_conf.r (-, page 0)	2019-07-25	Profile OK, Peaks Ok, MS ² extracted, MolecularNetwork Ok, MF OK, DB Ok, Phylogeny OK, MS ² DB Ok, CFMID OK, Finished !		
EW	FREE-NPs	MM S5	Wisconsin 54-1255 (Penicillium chrysogenum)	QC Wis M1	50 µg	HPLC-ESI(pos)-IT- TOFMS_conf.r (-, page 0)	2019-07-25	Profile OK, Peaks Ok, MS ² extracted, MolecularNetwork Ok, MF Ok, DB Ok, Phylogeny Ok, MS ² DB Ok, CFMID Ok, Finished !		1
EW	FREE-NPs	MM S5	Wisconsin 54-1255 (Penicillium chrysogenum)	QC Wis M2	50 µg	HPLC-ESI(pos)-IT- TOFMS_conf.r (-, page 0)	2019-07-25	Profile OK, Peaks OK, MS ² extracted, MolecularNetwork OK, MF OK, DB OK, Phylogeny OK, MS ² DB OK, CFMID OK, Finished !		67
EW	FREE-NPs	MMS5	Wisconsin 54-1255 (Penicillium chrysogenum)	QC Wis M3	50 µg	HPLC-ESI(pos)-IT- TOFMS_conf.r (-, page 0)	2019-07-25	Profile Ok, Peaks Ok, MS ² extracted, MolecularNetwork Ok, MF Ok, DB Ok, Phylogeny		



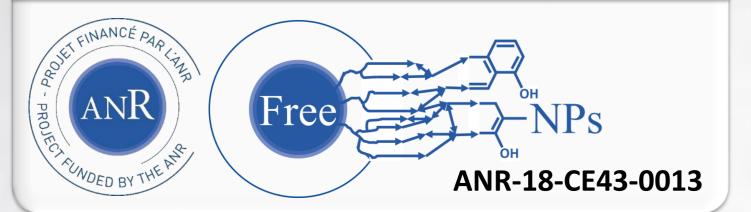


Conclusion

Once the complete workflow is achieved on a file, it provides for all peaks (if spectral quality are sufficient), spectral interpretation, molecular formulae, annotations for most peaks. The only limitation is the availability of chemical structures within the data bases. The full processes can takes hours to days depending to the depth of signal annotation (intensity limit) and chromatogram complexity.

As expected, even in model organisms like Penicillium chrysogenum (strain Winsconsin 54-1255) annotation is rather limited. This highlight the fact that there is still many compounds to be discovered.

References



Funding

[1] Analytical Chemistry 2019, 91 (1), 704. 10.1021/acs.analchem.8b05112; [2] Phytochemistry Letters 2017, 21, 297. 10.1016/j.phytol.2016.12.025; [3] BMC Bioinformatics 2008, 9, 504. 10.1186/1471-2105-9-504; [4] Analytical Chemistry 2012, 84 (1), 283. 10.1021/ac202450g; [5] BMC Bioinformatics 2015, 16, 118. 10.1186/s12859-015-0562-8; [6] Bioinformatics 2009, 25 (2), 218. 10.1093/bioinformatics/btn603; [7] F1000Research 2013, 2, 191. 10.12688/f1000research.2-191.v2; [8] Nature biotechnology 2016, 34, 828. 10.1038/nbt.3597; [9] Analytical Chemistry **2021**. 10.1021/acs.analchem.1c01465

to get access to ChromAnnot...

