

La locomotion des serpents : pourquoi autant de redondance dans les systèmes vivants et sont-ils de bons modèles pour la robotique ?





Perfect systems but poor design Why living systems are NOT perfect



MUSÉUM NATIONAL D'HISTOIRE NATURELLE

Anthony Herrel

Why lose limbs ?

Two commonly proposed hypotheses:

1. adaptation to a burrowing life-style ?

 loss of legs minimises the cross sectional surface area ~ force needed to burrow

- 2. adaptation to an aquatic life-style ?
 - loss of legs reduces 'resistance' & results in streamlined body shape
 - use of axial musculature allows for an efficient & continuous type of locomotion

Limbless lizards (including snakes)

> 4000 species (10 cm to 10 m)

enormous variation in habitat use despite similar morphology



Tetracheilostoma carlae



Snake locomotion

- versatile: can be used in different contexts (land, water, soil, trees)
- different modes of locomotion for different contexts by a single individual
- 'same' morphology yet versatility in locomotion patterns
- narrow diameter, can move in tunnels

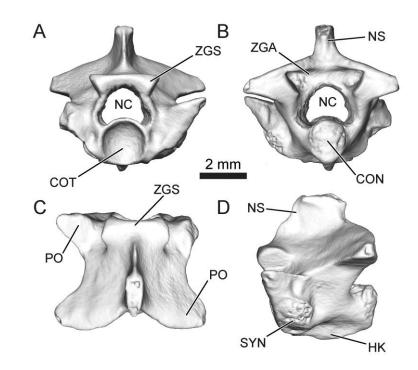
properties of interest for robotics

Osteology

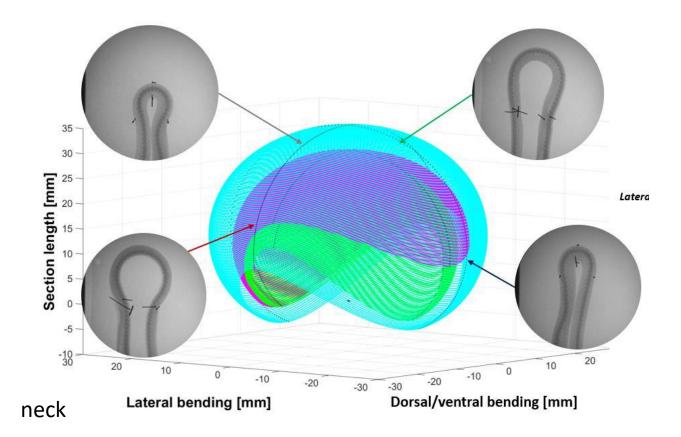
- large # vertebrae (up to 400)
- up to 5 articulation sites between the vertebrae:
 - * vertebral centrum
 - * left & right pre- & post zygapophyses
 - * left & right zygosphene-zygantrum articulation
- mobility is limited
 - * horizontal plane (± 9° per vertebra)
 - * vertical plane (± 3° per vertebra)
 - * torsion (± 2° per vertebra)

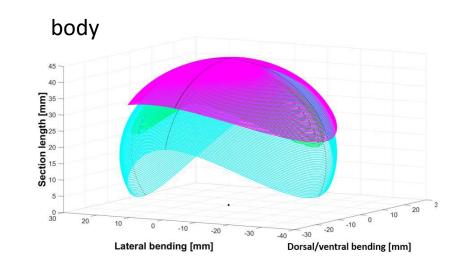


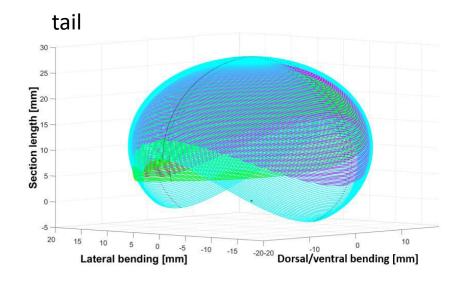
torsional capacity of 10 vertebrae in *P. melanoleucus*



Intervertebral mobility



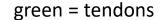


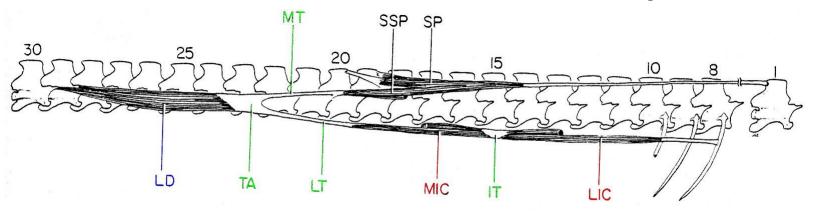



Geautreau et al., 2022

Muscle morphology in snakes

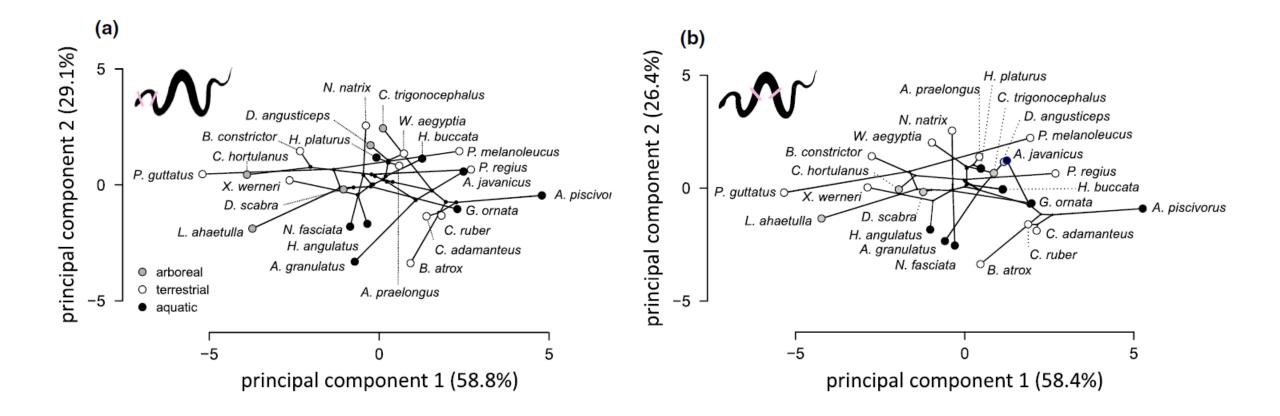
• very complex muscle-tendon systems !





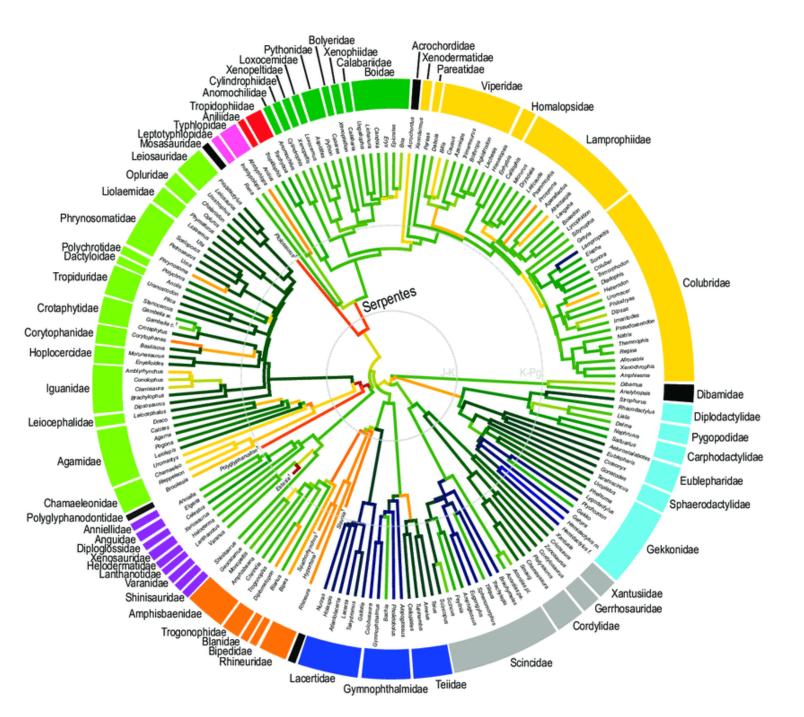


Muscle morphology in snakes




Wy so complex ?



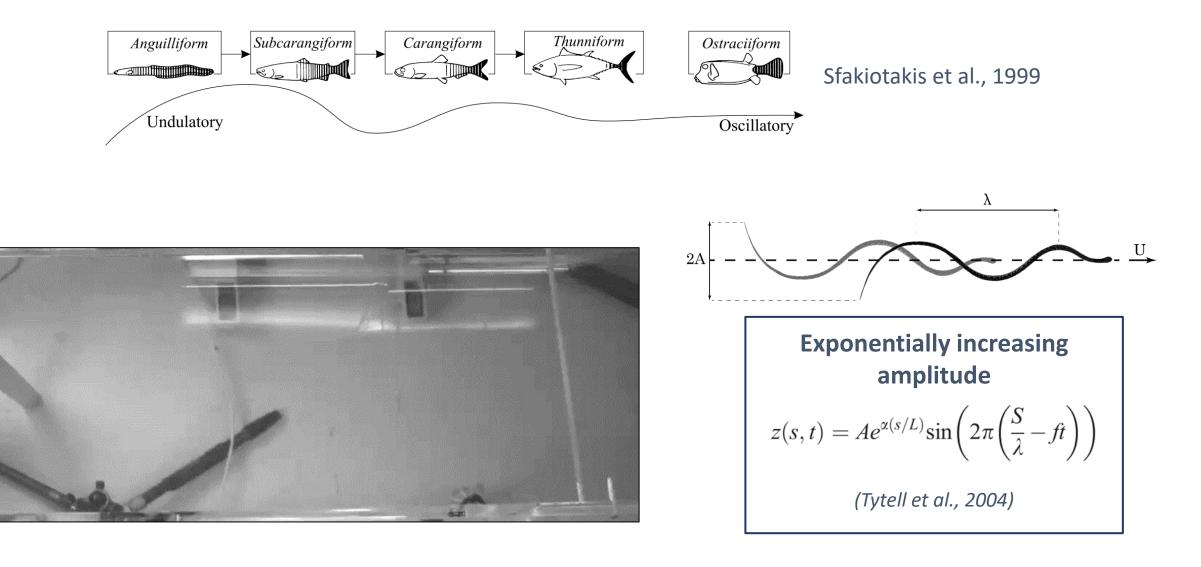


Swimming: simplest form of locomotion





Snakes are anguilliform swimmers



Theory

2D PIV



Large Amplitude Elongated Body Theory (Lighthill, 1971)




Swimming lamprey (Du Clos et al., 2019)





Swimming eel model (Borazjani & Sotiropoulos, 2009)



Need for a characterisation of the 3D wake


Volumetric PIV setup (TSI V3V 9000)

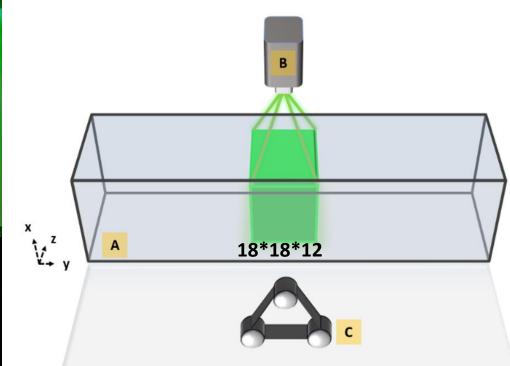
Laser Quantel Evergreen 200mJ, 15Hz

Seeded tank

50µm Polyamide particles

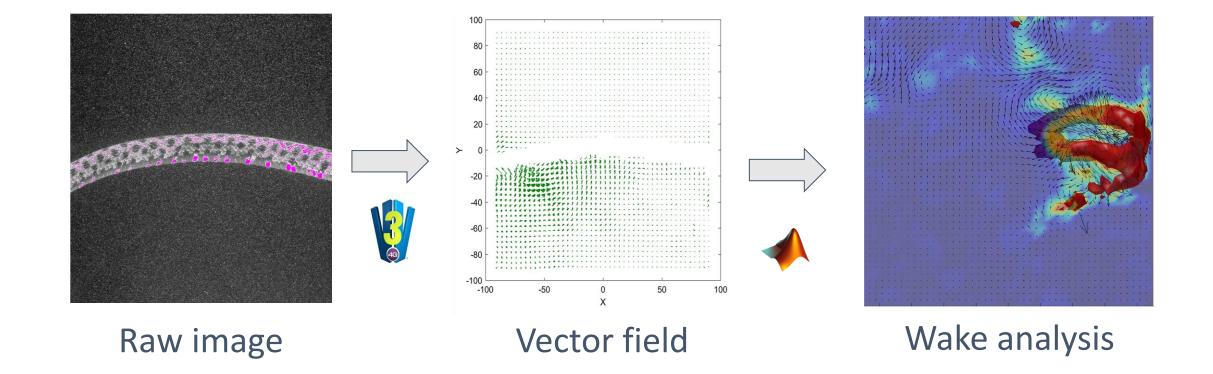
Cameras 2048 x 2048 pxl, 50mm, f#16





Stin et al., 2022

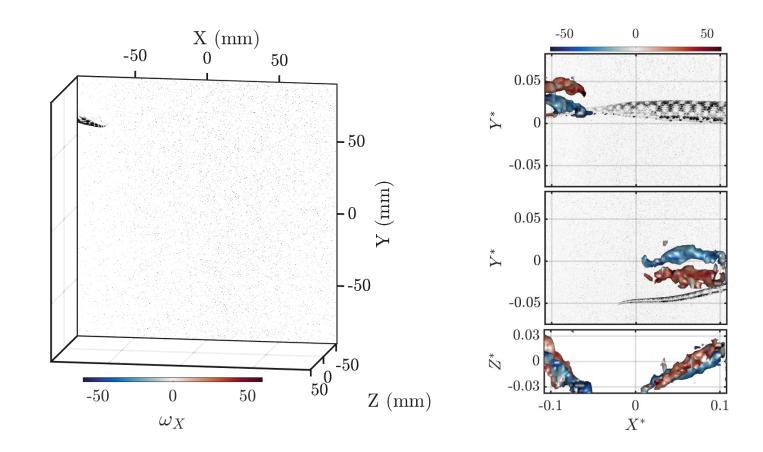
Image processing pipeline

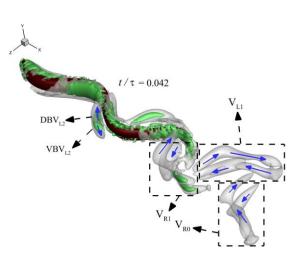


Stin et al., 2022

Trailing edge vortices highlighted with Q-criterion

 $Q = \parallel \Omega \parallel^2 - \parallel S \parallel^2$





Computed eel vortex street (Khalid et al., 2021)

Tailbeats create stretched vortex loops of alternating rotation

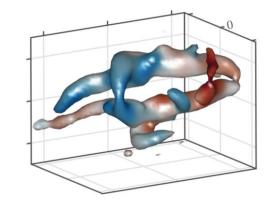
Hydrodynamics of swimming

• First experimental 3D caracterisation of the wake of an anguilliform swimmer

• Vortices are shed when the body wave reaches a maximum and changes direction


• Vortex tubes are linked and form hairpin-like structures

• dependent on the swimming behaviour

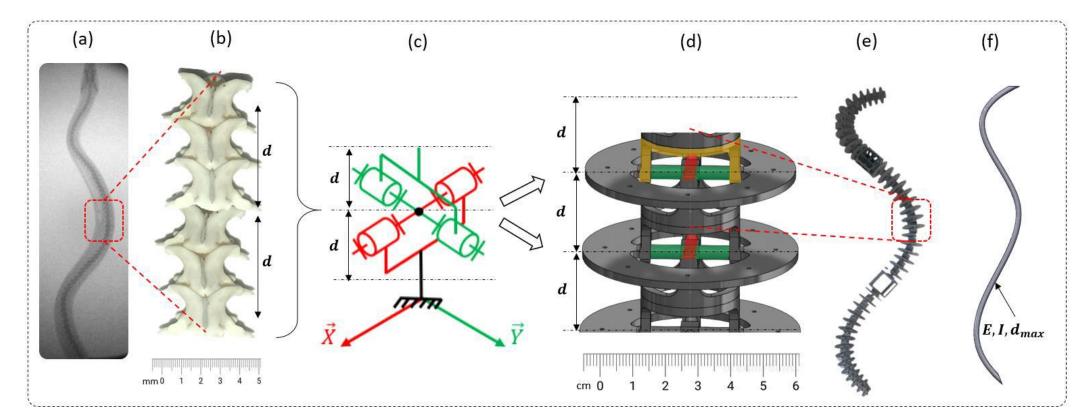


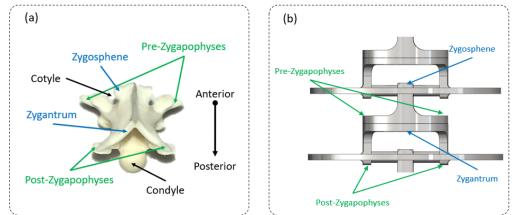
Stin et al., 2022

Snake robots



Snake robot – Dragon2





Geautreau et al., 2022

Conclusions

- Living systems have a history and are constrained
- Living systems are constrained by development and materials
- Living systems are governed by trade-offs
- Snakes are prefect systems but snake anatomy is a poor model for robotic inspiration
- Be inspired by, do not copy!

Acknowledgements

- GDR BIOMIM for inviting me
- ANR Dragon2 team

