EVs and Renewables : VtoX opportunities

Elite

Yannick Perez

CentraleSupélec – University Paris-Saclay

Yannick.perez@centralesupelec.fr

EV sales are starting

Global Electric Car Sales Doubled in 2021

Global registrations of electric vehicles (incl. plug-in hybrids), by region*



* incl. passenger cars and light commercial vehicles (vans, light trucks) Source: EV-volumes.com via IEA





Why the sales are booming?

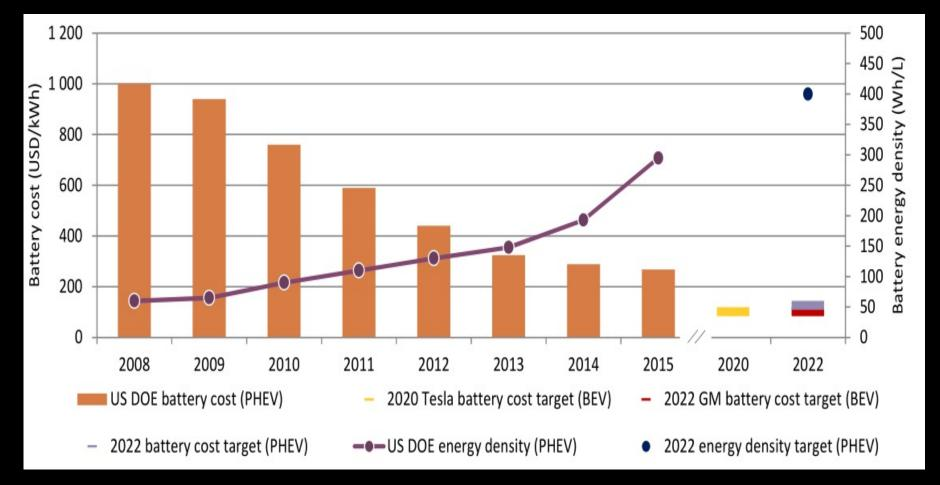
1. Cost of the battery is going down

2. Industrial strategies of car manufacturers

3. Charging infrastructures are the week point

4. Innovations are about to come

1. Evs enjoy a Double dynamic: Increase in ENERGY DENSITY & decrease of COST



Source: IEA Global EV Outlook 2016

Why the sales are booming?

1. Cost of the battery is going down

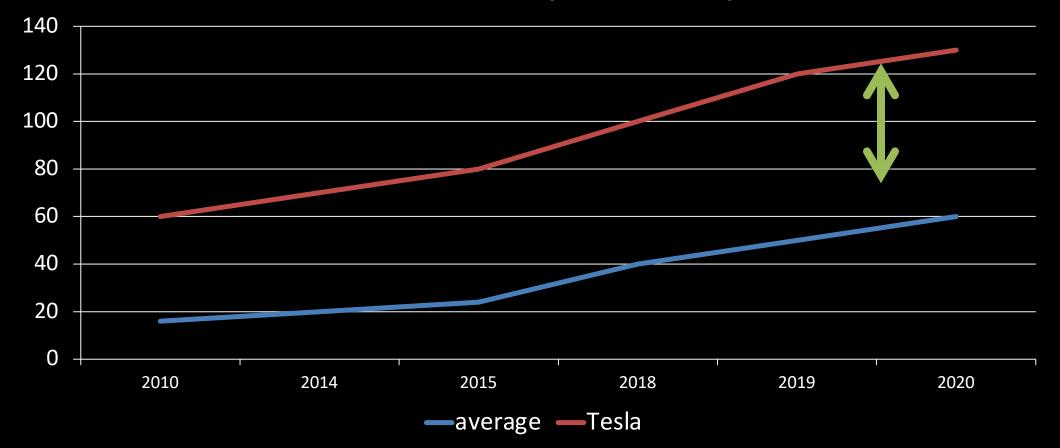
2. Industrial strategies of car manufacturers

3. Charging infrastructures are the week point

4. Innovations are about to come

Less cost => more stored energy / car

Evolution of the battery size in kWh per car



More « good cars » offers

World Plugin Vehicle Sales – Top Brands (January–December 2021)

Brands with most plugin electric vehicle sales across world, data aggregated by Jose Pontes of EV Volumes for CleanTechnica.com.

Tesla	936,172						
BYD	593,878						
SGMW	456,123						
Volkswagen	319,735						
BMW	276,037						
Mercedes	228,144						
SAIC	226,963						
Volvo	189,115						
Audi	171,371	CleanTechnica					
Hyundai	159,343						
Kia	158,134						
Great Wall	137,366						
Renault	136,750						

Real good cars



Why the sales are booming?

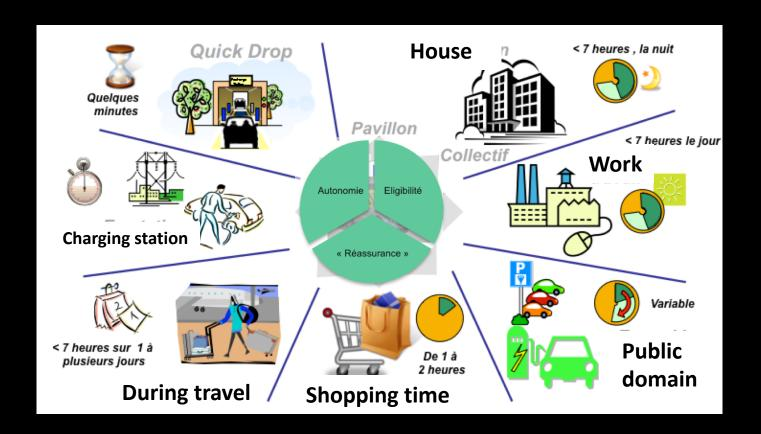
1. Cost of the battery is going down

2. Industrial strategies of car manufacturers

3. Charging infrastructures are the week point

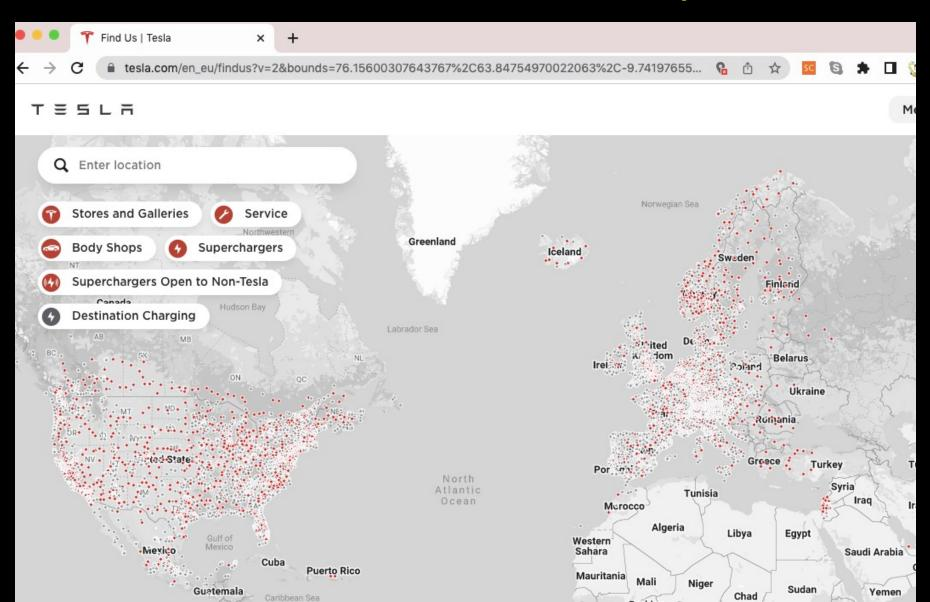
4. Innovations are about to come

Minimum charging infrastructures allows to start equipment

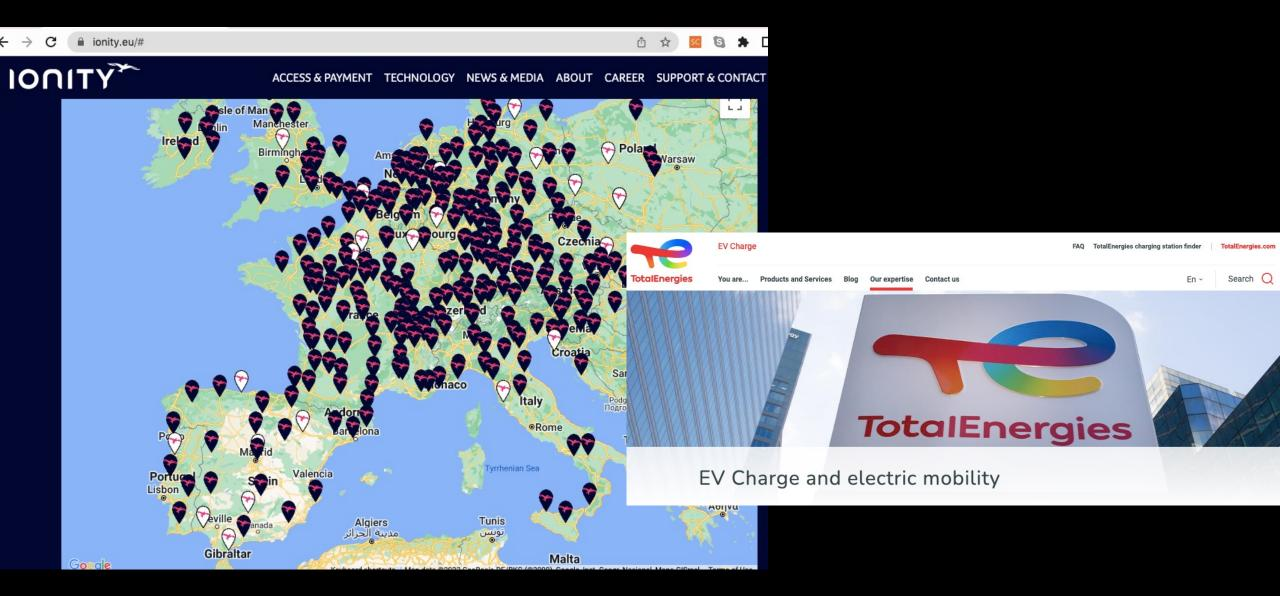


7 logical options to charge but 95% of the charging is made at home but a lot seems to be needed elsewhere to secure the EV buyer

The world leader is private



The followers are private and locals



And Public Investments are also displayed



But



European Court of Auditors -> Publications -> Special Report 05/2021: Infrastructure for charging electric cars is too sparse in the EU

Special Report





Infrastructure for charging electric vehicles: more charging stations but uneven deployment makes travel across the EU complicated

About the report:

The objective of our audit was to determine the effectiveness of the Commission's support for the deployment of an EU-wide publicly accessible infrastructure for charging electric vehicles.

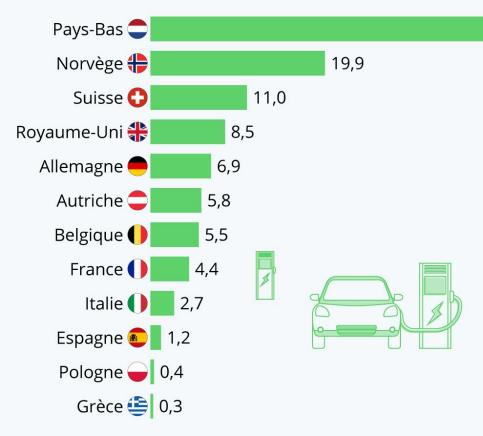
We found that despite successes such as in promoting a common EU plug standard, and improving access to different charging networks, obstacles to travel across the EU in electric vehicles remain. The availability of charging stations varies between countries, payment systems are not harmonised with minimum requirements and there is inadequate information for users. In the absence of a comprehensive infrastructure gap analysis, the Commission has been unable to ensure that EU funding goes where it is most needed. The EU is still a long way off its Green Deal target of 1 million charging points by 2025, and it lacks an overall strategic roadmap for electro-mobility.

We made a number of recommendations to the European Commission to help improve the deployment of publicly accessible charging infrastructure across the EU.

ECA special report pursuant to Article 287(4), second subparagraph, TFEU.

La densité des infrastructures dédiées à la mobilité électrique

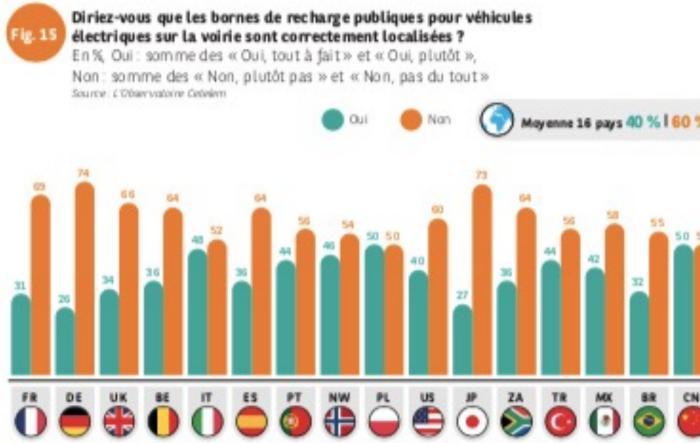
Nombre de bornes de recharge publiques pour véhicules électriques pour 100 km de routes en 2020 *



* Dans une sélection de pays européens. Sources : Observatoire européen des carburants alternatifs, Fédération routière internationale









Why the sales are booming?

1. Cost of the battery is going down

2. Industrial strategies of car manufacturers

3. Charging infrastructures are the week point

4. Innovations are about to come

Electric cars Store more energy than they daily use

- Size of the battery goes from 24 to 100 kWh
- EV consumes 15-20 kWh per 100 km
- EU- USA Mean Drivers Daily trips/day is between 24 km -40 km

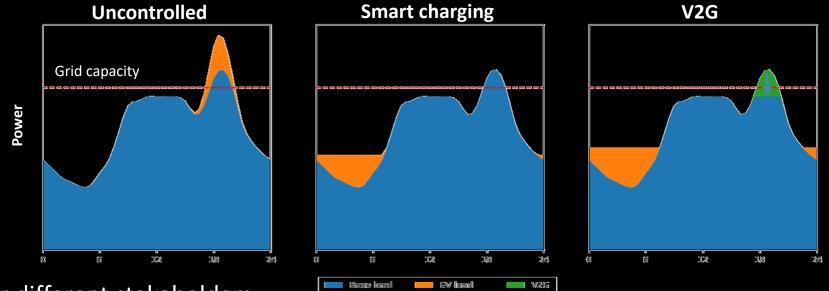
Electric cars store more energy than they daily use

- Size of the battery goes from 24 to 100 kWh
- EV consumes 15-20 kWh per 100 km
- EU- USA Mean Drivers Daily trips/day is between 24 km -40 km

–EVs are very flexible resources (to store or deliver electricity) if needed = Distributed Storage Services (DSS)

What is flexibility from EVs?

• Ability to adapt the (dis)charging pattern of the EV



Many uses, for different stakeholders:

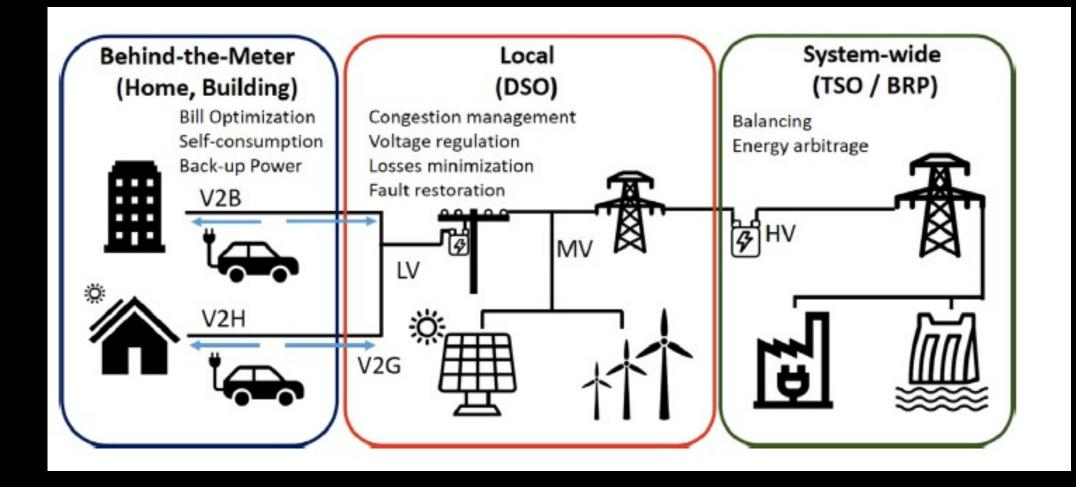
- For end-users: optimizing electricity bill, self-consumption
- For the whole system: frequency response, energy arbitrage
- For distribution systems: congestion management, voltage regulation, fault-restoration, investment deferral

Electric cars save more energy than they daily use

- Size of the battery goes from 24 to 100 kWh
- EV consumes 15-20 kWh per 100 km
- EU- USA Mean Drivers Daily trips/day is between 24 km -40 km
 - –EVs are very flexible resources (to store or deliver electricity) if needed = Distributed Storage Services (DSS)
 - –Arbitrage between private use (house-building) or other flexibility buyers of DSS (Energy markets / grids)

Who need flexible electricity storage? Who would buy flexibility provision?

Where are connected the Evs?



3 main sources

And Up to 16 services are tested around the world... and more to come

A		Demand Response– Wholesale	 Manages high wholesale price or emergency conditions on the grid by calling on users to reduce or shift electricity demand
		Energy Arbitrage	 Allows storage of inexpensive electricity to sell at a higher price later (includes only wholesale electricity purchase)
	Wholesale	Frequency Regulation	 Provides immediate (4-second) power to maintain generation- load balance and prevent frequency fluctuations
	ЧМ	Resource Adequacy	 Provides capacity to meet generation requirements at peak loading in a region with limited generation and/or transmission capacity
		Spinning/ Non-Spinning Reserves	 Maintains electricity output during unexpected contingency event (e.g., an outage) immediately (spinning reserve) or within a short period (non-spinning reserve)
в		Distribution Deferral	 Provide extra capacity to meet projected load growth for the purpose of delaying, reducing or avoiding distribution system investment in a region
	Utility	Transmission Deferral	 Provide extra capacity to meet projected load growth for the purpose of delaying, reducing or avoiding transmission system investment
		Demand Response– Utility	 Manages high wholesale price or emergency conditions on the grid by calling on users to reduce or shift electricity demand
с	Customer	Bill Management	 Allows reduction of demand charge using battery discharge and the daily storage of electricity for use when time of use rates are highest
		Backup Power	 Supplies power reserve for use by Residential and Commercial users when the grid is down

Conclusions

- We need to work on many issues and many different directions
 - Car's technologies need to be improved in many ways
 - Infrastructures providers need to by displayed at the right place, with the good power level for the needed use, in a timely manner...
 - Governments regulations need to accommodate EV innovations in power system, and mobility systems...
 - Academics must provide models and analytical tools to help this ecosystem to perform better in every dimensions and directions
 - Citizens should move forward and invest in EU-PV combo...

References on demand

- 1. Marc-Olivier Metais, Jaafar Berrada Oualid Jouini Yannick Perez and Emilia Suomalainen 2022. Too much or not enough? Planning electric vehicle charging infrastructure: a review of modeling options. Renewable and Sustainable Energy Review 153 (2022) 111719.
- 2. Icaro Silvestre Freitas Gomes, Yannick Perez, Emilia Suomalainen 2021. Rate design with distributed energy resources and electric vehicles: A Californian case study. Energy Economics 102 (2021) 105501.
- 3. Felipe Gonzalez Venegas, Marc Petit, Yannick Perez 2021. Barriers for the participation of distributed energy resources on local flexibility markets: an electric vehicle fleet case study. eTransportation 10 (2021) 100131.
- 4. Felipe Gonzalez Venegas, Marc Petit, Yannick Perez 2021. Active integration of electric vehicles into distribution grids: barriers and frameworks to use flexibility. Renewable and Sustainable Energy Review, Volume 145, July 2021, 111060.
- 5. Icaro Silvestre Freitas Gomes, Yannick Perez, Emilia Suomalainen 2020 *Coupling small batteries and PV generation: A review*, **Renewable and Sustainable Energy Reviews 126 (2020) 109835**.
- 6. And rew Thompson and Yannick Perez 2020, Vehicle-to-Anything (V2X) Energy Services, Value Streams, and Regulatory Policy Implications, Energy Policy 137 (2020) 111136.
- 7. Quentin Hoarau & Yannick Perez, 2019, Network tariff design with distributed energy resources and electric vehicles, Energy Economics, Volume 83, September, Pages 26-39.
- 8. Ramírez Díaz Alfredo, Marrero Gustavo, Ramos-Real Francisco, Perez Yannick, 2018 *Willingness to pay for the electric vehicle and their attributes in Canary Islands*, Renewable and Sustainable Energy Reviews Volume 98, December 2018, Pages 140-149.
- 9. Ramírez Díaz Alfredo, Ramos-Real Francisco Javier, Perez Yannick, Barrera Santana Josue, 2018, Interconnecting isolated electrical systems. What is the best strategy for the Canary Islands? Energy Studies Review- Vol. 22 (2018) pp. 37–46.
- 10. Hoarau Quentin and Perez Yannick, 2018, Interactions Between Electric Mobility And Photovoltaic Generation: A Review, Renewable and Sustainable Energy Reviews 94 (2018) 510–522.
- 11. Rodríguez Brito Maria Gracia, Ramírez-Díaz Alfredo Jesús, Ramos-Real Francisco J., Perez Yannick, 2018, *Psychosocial traits characterizing EV adopters' profiles: The case of Tenerife (Canary Islands)*, Sustainability 2018, 10, 2053.
- 12. Borne Olivier, Yannick Perez and Marc Petit 2018, Market integration or bids granularity to enhance flexibility provision by batteries of Electric Vehicles, Energy Policy, Volume 119, August 2018, Pages 140–148.
- 13. Borne Olivier, Korte Klaas, Perez Yannick, Petit Marc and Purkus Alexandra 2018, Barriers to entry in Frequency-Regulation Services Markets: Review of the status quo and options for improvements, Renewable and Sustainable Energy Reviews. Volume 81, Part 1, January 2018, Pages 605–614.
- 14. Codani Paul, Perez Yannick and Petit Marc 2016, Financial Shortfall for Electric Vehicles: economic impacts of Transmission System Operators market designs, Energy, Volume 113, pp 422-431.
- 15. Eid Cherrelle, Codani Paul, Perez Yannick, Reneses Javier, Hakvoort Rudi, 2016, Managing electric flexibility from Distributed Energy Resources: A review of incentives for market design, Renewable and Sustainable Energy Reviews, Volume 64, pp 237–247.
- 16. Ramírez Alfredo, Ramos-Real Francisco, Marrero Gustavo & Perez Yannick, 2015, Impact of Electric Vehicles as Distributed Energy Storage in Isolated Systems: The Case of Canary Islands, Sustainability, 7(11):15152-15178 November.
- 17. Marrero Gustavo, Perez Yannick, Petit Marc & Ramos-Real Francisco 2015, *Electric Vehicle Fleet contributions for Isolated Systems*. The case of the Canary Islands. International Journal of Automotive Technology and Management. Vol.15, No.2, pp.171 193.
- 18. Kempton Willett, Perez Yannick, and Petit Marc, 2014, Public Policy Strategies for Electric Vehicles and for Vehicle to Grid Power. Revue d'Economie Industrielle. N° 148, pp 263-291.

EVs and Renewables : VtoX opportunities

Elite

Yannick Perez

CentraleSupélec – University Paris-Saclay

Yannick.perez@centralesupelec.fr