Long-term issues with the energy-only market design in the context of electricity decarbonisation Insights from a system dynamics simulation model

Alexis Lebeau $^{1,2},$ Marie Petitet 1, Simon Quemin 1,3,4 Marcelo Saguan 1

¹EDF R&D ²CentraleSupélec ³Potsdam Institute for Climate Impact Research ⁴Climate Economics Chair ⁵IFPEN

13th Toulouse Conference on The Economics of Energy and Climate







- 1 Research question & main takeaways
- 2 Modelling framework
- **3** Simulations
- Occursion and further work
- **6** References

Ø Modelling framework

3 Simulations

Occursion of the conclusion of the conclusion

6 References



Most of the decarbonisation is yet to happen and many questions are still pending on technical aspects but also regarding the **institutional framework** and **market design choices** (Newbery 2018, Joskow 2021, Roques 2021).

70

Most of the decarbonisation is yet to happen and many questions are still pending on technical aspects but also regarding the **institutional framework** and **market design choices** (Newbery 2018, Joskow 2021, Roques 2021).

Theoretically, wholesale electricity markets have a twofold objective

- (short-term) to ensure an optimal dispatch for existing assets
- (long-term) to provide the adapted investment/divestment signals required for long-term efficiency

4/43

~?

Most of the decarbonisation is yet to happen and many questions are still pending on technical aspects but also regarding the **institutional framework** and **market design choices** (Newbery 2018, Joskow 2021, Roques 2021).

Theoretically, wholesale electricity markets have a twofold objective

- (short-term) to ensure an optimal dispatch for existing assets
- (long-term) to provide the adapted investment/divestment signals required for long-term efficiency

In practice, the ability of current market design options to deliver adequate signals for long-term decisions is largely questioned (Pollitt 2021, Joskow 2021). The problem is not new (Glachant et al. 2011) but the unprecedented scale, pace and required coordination of the necessary changes exacerbate this issue.

Motivations 2/2

Traditional modeling approach in prospective analysis resorts to Generation Expansion Planning (GEP) models based on optimization. They can provide optimal decarbonization pathways under a variety of constraints. However, GEPs are not suited for a comprehensive discussion on two crucial aspects: **investors' behavior** and **available information** (Petitet et al. 2017, Tao et al. 2021).

- Their outcome correspond to perfect competition with fully rational and informed agents
- No explicit representation of the decision making process.

Motivations 2/2

Traditional modeling approach in prospective analysis resorts to Generation Expansion Planning (GEP) models based on optimization. They can provide optimal decarbonization pathways under a variety of constraints. However, GEPs are not suited for a comprehensive discussion on two crucial aspects: **investors' behavior** and **available information** (Petitet et al. 2017, Tao et al. 2021).

- Their outcome correspond to perfect competition with fully rational and informed agents
- No explicit representation of the decision making process.

Equilibrium models constitute another option. They allow to relax perfect assumptions about market functioning and derive general analytical results. However, they demand specific mathematical properties and leave aside the overlooked out-of-equilibrium dynamics (Léautier 2018), albeit important in a transition phase.

Motivations 2/2

Traditional modeling approach in prospective analysis resorts to Generation Expansion Planning (GEP) models based on optimization. They can provide optimal decarbonization pathways under a variety of constraints. However, GEPs are not suited for a comprehensive discussion on two crucial aspects: **investors' behavior** and **available information** (Petitet et al. 2017, Tao et al. 2021).

- Their outcome correspond to perfect competition with fully rational and informed agents
- No explicit representation of the decision making process.

Equilibrium models constitute another option. They allow to relax perfect assumptions about market functioning and derive general analytical results. However, they demand specific mathematical properties and leave aside the overlooked out-of-equilibrium dynamics (Léautier 2018), albeit important in a transition phase.



۵Τ۵

\$

Simulation models complement the toolbox by allowing to explicitly model investors' behavior evolving in a given market structure.

Lebeau et al.

LT issues with the EOM (SD model)

Questions addressed:

Which assumptions about investor behaviour and available information are needed to ensure that an EOM induces the target mix trajectory, i.e. that which achieves decarbonisation objectives at least cost?

6/43

Questions addressed:

- which assumptions about investor behaviour and available information are needed to ensure that an EOM induces the target mix trajectory, i.e. that which achieves decarbonisation objectives at least cost?
- 2 how robust is an EOM (as measured by deviations between realized vs. optimal mix trajectories) when different assumptions are considered?

6/43

Questions addressed:

- Which assumptions about investor behaviour and available information are needed to ensure that an EOM induces the target mix trajectory, i.e. that which achieves decarbonisation objectives at least cost?
- 2 how robust is an EOM (as measured by deviations between realized vs. optimal mix trajectories) when different assumptions are considered?

First findings based on an illustrative case inspired by the Californian power system:

- EOM (completed with a carbon price signal) is able to reproduce the optimal mix trajectory **but required assumptions are demanding and do not fit with reality**.
- When relaxing some of these theoretical assumptions (to switch to more realistic ones), mix trajectory of the energy-only market can considerably deviate from the optimal trajectory.

- 2 Modelling framework
- Simulations
- Occursion and further work
- **6** References

7/43

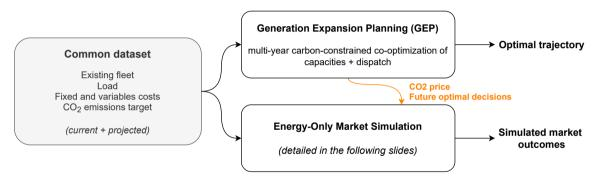


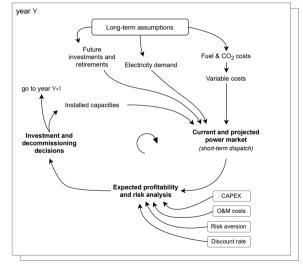
Figure 1: Modelling framework

Market Simulation with System Dynamics also has a long tradition for long-term policy evaluation (Ford 1983, Bunn et al. 1996, Petitet et al. 2017,Ousman Abani et al. 2018).

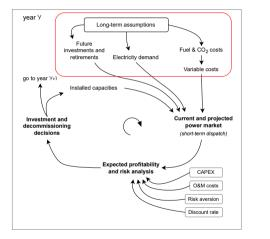
Key elements:

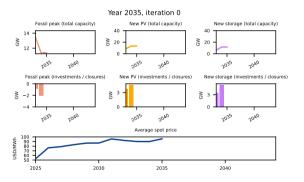
- Endogenous investment and decommissioning in thermal, variable renewables and storage technologies
- Particular emphasis on anticipated capacities (Tao et al. 2021)

Investment and decommissioning decisions are represented year by year, project by project.

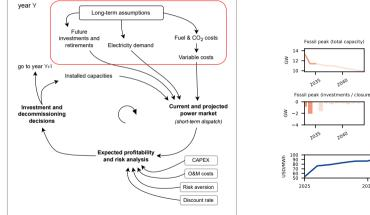


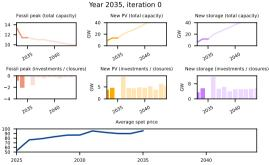
Step 1: long term assumptions (1/2)



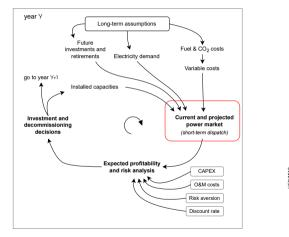


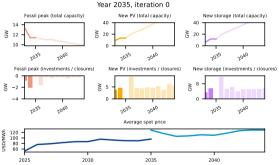
Step 1: long term assumptions (2/2)



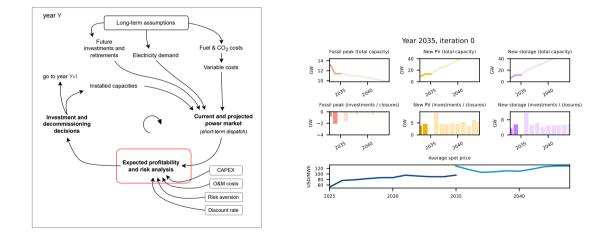


Step 2: current and projected power market

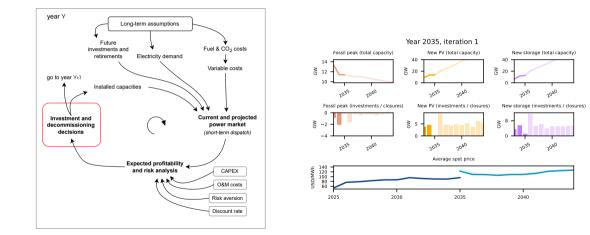




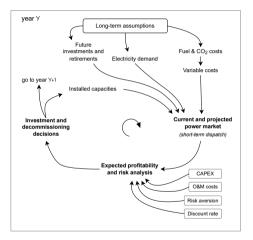
Step 3: economic assessment of possible decisions



Step 4: decision-making



Iteration until no decision is profitable



2 Modelling framework

3 Simulations

Case study

Case descriptior

Optimal trajectory from the GEP model

Results

Quasi-perfect EOM EOM with coordination issues EOM model with entry/exit decisions anticipation EOM model with weak anticipations of carbon pric

Occursion and further work

6 References

2 Modelling framework

3 Simulations

Case study

Case description

Optimal trajectory from the GEP model

Results

Quasi-perfect EOM EOM with coordination issues EOM model with entry/exit decisions anticipation EOM model with weak anticipations of carbon price

Occursion and further work

6 References

Lebeau et al.

Stylized California case study

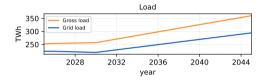


Figure 2: Load assumption → stagnating until 2030, followed by a strong increase (electrification) up to 2045

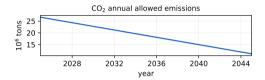


Figure 3: CO_2 annual emissions targets \rightarrow strong reduction (- 60% throughout the study horizon)

Data sources

All data adapted by authors from CPUC's RESOLVE (CPUC 2021), NINJA Renewables (Staffell et al. 2021, Staffell et al. 2016, Pfenninger et al. 2016) and historical data.

California case study : endogenous generation

Four technologies endogenously represented (investment or decommissioning decisions).

Technology	Available decision	CAPEX	Fixed O&M	Fuel Cost	Carbon intensity
		[USD/kW-Yr]	[USD/kW-Yr]	[USD/MWh]	$[tCO_2/MWh]$
CCGT	Decommissioning	126	30	Average: 31 • see app.	0.37
Peaker	Decommissioning	46	20	Average: 51 • see app.	0.61
PV	Investment & decommissioning	70	9	0	0
Storage	Investment & decommissioning	82	10	0	0

- Units have a discrete size of 200 MW.
- The storage technology is assumed to have a 4 hours duration and a 85% round-trip efficiency.
- Common WACC: 8 %
- Price cap on the energy market: 15 USD/kWh
- Other (exogenous) generation: existing fleet, nuclear, CHP, biomass, etc.

19/43

2 Modelling framework

3 Simulations

Case study

Case description

Optimal trajectory from the GEP model

Results

Quasi-perfect EOM EOM with coordination issues EOM model with entry/exit decisions anticipation EOM model with weak anticipations of carbon price

Occurrent Conclusions and further work

6 References

Lebeau et al.

Results from the CO₂-constrained GEP model

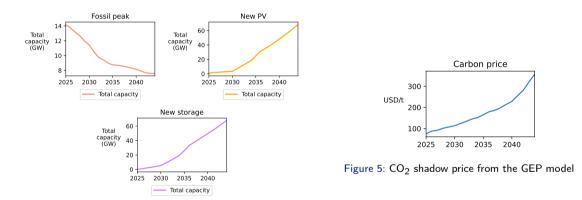


Figure 4: Optimal capacity trajectories from the GEP model

2 Modelling framework

3 Simulations

Case study Case description Optimal trajectory from the GEP model

Results

Quasi-perfect EOM EOM with coordination issues EOM model with entry/exit decisions anticipation EOM model with weak anticipations of carbon price

Occursion and further work

6 References

Lebeau et al.

Simulation results are organized in four batches:

- **1** First batch illustrating the functioning of a quasi-perfect Energy-Only Market Design.
- **2** A second batch pertaining to **coordination**.
- **3** A third batch pertaining to anticipation of future **entry**/**exit decisions anticipation**.
- **4** A final batch illustrating issues with the **carbon price anticipation**.

2 Modelling framework

3 Simulations

Case study Case description Optimal trajectory from the GEP model

Results

Quasi-perfect EOM

EOM with coordination issues EOM model with entry/exit decisions anticipation EOM model with weak anticipations of carbon price

Occursion and further work

6 References

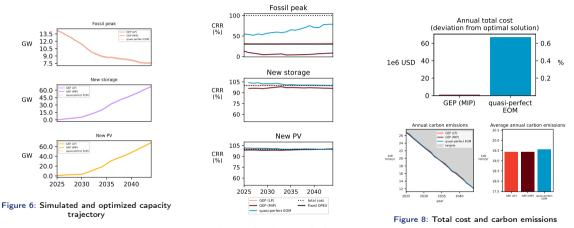
Lebeau et al.

Assumptions A1–A4

In order to trigger the optimal investment and decommissioning decisions, the four following assumptions need to jointly hold:

- A1. Perfect information about all exogenous parameters over the whole horizon including gross demand, distributed generation and costs (fuel, O&M and CAPEX).
- A2. Perfect information about the CO_2 price over the whole horizon. This price is assumed to coincide with the shadow price computed with the GEP model.
- A3. Perfect information about all concurrent decisions taken in a given year.
- A4. When making investment and retirement decisions in a given year, future optimal decisions need to be known for all subsequent years until the end of the horizon.

Quasi-perfect EOM simulation (compared with optimization results)





Trajectories are close, with a little less fossil peak that enables cost recovery.

Lebeau et al

LT issues with the EOM (SD model)

26 / 43

2 Modelling framework

3 Simulations

Case study Case description Optimal trajectory from the GEP model

Results

Quasi-perfect EOM

EOM with coordination issues

EOM model with entry/exit decisions anticipation EOM model with weak anticipations of carbon price

Occurrent Conclusions and further work

6 References

Lebeau et al.

Entry/exit coordination and anticipation of future decisions

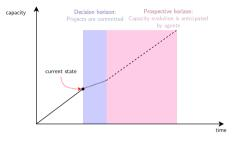
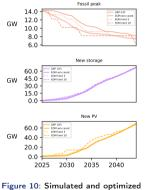


Figure 9: Decision and prospective horizons

Terminology used:

- coordination issue: no information exchange between market participants in the decision horizon (decisions are taken simultaneously)
- entry/exit anticipation issue: no anticipation of future decision in the prospective horizon.

Simulation results with coordination issues



capacity trajectory

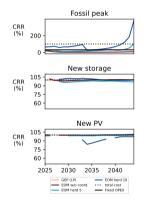
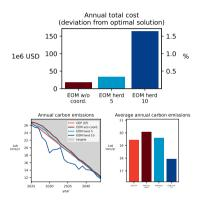
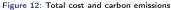


Figure 11: Cost Recovery Ratio





2 Modelling framework

3 Simulations

Case study Case description Optimal trajectory from the GEP model

Results

Quasi-perfect EOM EOM with coordination issues

EOM model with entry/exit decisions anticipation

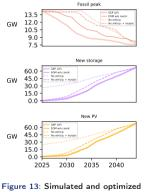
EOM model with weak anticipations of carbon price

Occursion and further work

6 References

Lebeau et al.

Simulation results without anticipation of subsequent decisions and myopia



capacity trajectory

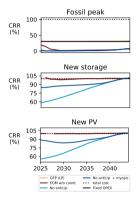
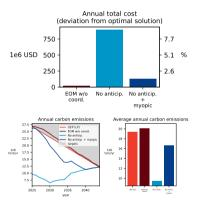
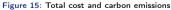


Figure 14: Cost Recovery Ratio





Research question & main takeaways

2 Modelling framework

3 Simulations

Case study Case description Optimal trajectory from the GEP model

Results

Quasi-perfect EOM EOM with coordination issues EOM model with entry/exit decisions anticipation EOM model with weak anticipations of carbon price

Occursion and further work

6 References

Lebeau et al.

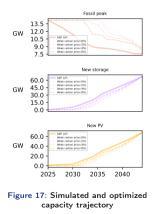
Figure 16

Narrative: carbon market prices are too low and volatile to convey credible long-term signals (Tvinnereim et al. 2018; Perino et al. 2021; Joskow 2021)

Lebeau et al.

LT issues with the EOM (SD model)

Simulation results with weak carbon price anticipations



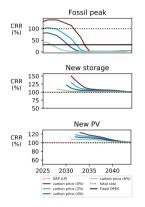
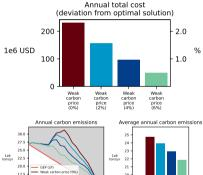


Figure 18: Cost Recovery Ratio






Figure 19: Total cost and carbon emissions

Research question & main takeaways

Ø Modelling framework

3 Simulations

Case description Optimal trajectory from the GEP model Quasi-perfect EOM EOM with coordination issues EOM model with entry/exit decisions anticipation EOM model with weak anticipations of carbon price

Occursion and further work

6 References

- EOM (completed with a carbon price signal) is able to reproduce the optimal mix trajectory **but required assumptions are demanding and do not fit with reality**.
- When relaxing some of these theoretical assumptions (to switch to more realistic ones), mix trajectory of the energy-only market can considerably deviate from the optimal trajectory.
 - This work highlights the importance of dynamic and out-of-equilibrium aspects that should not be overlooked in a transition phase.
 - While an EOM looks appealing in theory, its desirable properties suffer from a **lack of robustness** with regard to practical investor behaviors.
 - In turn, it is necessary to define a more adapted market design, e.g. in the form of hybrid markets (Roques and Finon 2017, Joskow 2021) that rely on long-term arrangements alongside short-term markets as we know them today.

Models and methods developed here allow to extend our work in several ways:

- Multiple scenarios & risk preference
- Alternative market designs
- Market design robustness to unexpected trend changes



The Working Paper is online on the CEEM website (click here).

38 / 43

Thank you for your attention !

Research question & main takeaways

Ø Modelling framework

3 Simulations

Case description Optimal trajectory from the GEP model Quasi-perfect EOM EOM with coordination issues EOM model with entry/exit decisions anticipation EOM model with weak anticipations of carbon price

Occurrent Conclusions and further work

6 References

Bibliography I

- Bunn, Derek and Isaac Dyner (1996). "Systems simulation to support integrated energy analysis and liberalised planning". In: *International Transactions in Operational Research* 3.2, pp. 105–115.
- CPUC (2021). RESOLVE Model and Preliminary Results used for 2019 IRP Portfolio Development. https://www.cpuc.ca.gov/General.aspx?id=6442462824. Accessed: 2021-06-02.
- Ford, Andrew (1983). "Using simulation for policy evaluation in the electric utility industry". In: *SIMULATION* 40.3, pp. 85–92.
- Glachant, Jean-Michel and Yannick Perez (2011). "The Liberalization of Electricity Markets". In: *International Handbook of Network Industries*. Ed. by Matthias Finger and Rolf W. Künneke. Chapters. Edward Elgar Publishing. Chap. 10.
- Joskow, Paul L. (2021). "From hierarchies to markets and partially back again in electricity: Responding to decarbonization and security of supply goals". In: *Journal of Institutional Economics*, pp. 1–17.

40 / 43

- Léautier, Thomas-Olivier (2018). "Introduction". In: Imperfect Markets and Imperfect Regulation. Ed. by Thomas-Olivier Léautier. Chapters. MIT press. Chap. 1.
- Newbery, David M. (2018). "What future(s) for liberalized electricity markets: Efficient, equitable or innovative?" In: *The Energy Journal* 39.1, pp. 1–28.
- Ousman Abani, Ahmed et al. (2018). "The impact of investors' risk aversion on the performances of capacity remuneration mechanisms". In: *Energy Policy* 112, pp. 84–97.
- Perino, Grischa et al. (2021). *EU ETS stability mechanism needs new design*. CEN Working Paper. Universität Hamburg.
- Petitet, Marie, Tanguy Janssen, and Dominique Finon (2017). "Capacity adequacy in power markets facing energy transition: A comparison of scarcity pricing and capacity mechanism". In: *Energy Policy* 103.C, pp. 30–46.

- Pfenninger, Stefan and Iain Staffell (2016). "Long-term patterns of European PV output using 30 years of validated hourly reanalysis and satellite data". In: Energy 114, pp. 1251–1265. ISSN: 0360-5442. DOI: https://doi.org/10.1016/j.energy.2016.08.060.
 Pollitt, Michael G. (2021). "The future design of the electricity market". In: Handbook on Electricity Markets. Ed. by Jean-Michel Glachant, Paul L. Joskow, and Michael G. Pollitt. Chapters. Edward Elgar Publishing. Chap. 16, pp. 428–442.
 Roques, Fabien (2021). An investment framework to support EU power system
 - decarbonization. CEEM Working Paper. Paris-Dauphine University.
- Roques, Fabien and Dominique Finon (2017). "Adapting electricity markets to decarbonisation and security of supply objectives: Toward a hybrid regime?" In: Energy Policy 105.C, pp. 584–596.

- Staffell, Iain and Stefan Pfenninger (2016). "Using bias-corrected reanalysis to simulate current and future wind power output". In: *Energy* 114, pp. 1224–1239. ISSN: 0360-5442. DOI: https://doi.org/10.1016/j.energy.2016.08.068.
- (2021). NINJA renewables. https://www.renewables.ninja/. Accessed: 2021-06-02.
- Tao, Zhenmin et al. (2021). "Review and analysis of investment decision making algorithms in long-term agent-based electric power system simulation models". In: *Renewable and Sustainable Energy Reviews* 136, p. 110405. ISSN: 1364-0321. DOI: https://doi.org/10.1016/j.rser.2020.110405.
- Tvinnereim, Endre and Michael Mehling (2018). "Carbon pricing and deep decarbonisation". In: Energy Policy 121, pp. 185–189.