

SIDISO: Wideband Images Fusion for High-Resolution François Orieux, Alain Abergel

▶ To cite this version:

François Orieux, Alain Abergel. SIDISO: Wideband Images Fusion for High-Resolution. Improving JWST Data Products Workshop, Nov 2023, Baltimore, United States. . hal-04288066

HAL Id: hal-04288066 https://hal.science/hal-04288066

Submitted on 15 Nov 2023

HAL is a multi-disciplinary open access archive for the deposit and dissemination of scientific research documents, whether they are published or not. The documents may come from teaching and research institutions in France or abroad, or from public or private research centers. L'archive ouverte pluridisciplinaire **HAL**, est destinée au dépôt et à la diffusion de documents scientifiques de niveau recherche, publiés ou non, émanant des établissements d'enseignement et de recherche français ou étrangers, des laboratoires publics ou privés.





Problem statement

- Observed sky is a hyperspectral image $2D + \lambda$
- Images are affected by spatial blurring and spectral integra
- The equivalent PSF is source dependent
- Common approach : homogenize at the longest wavelengt

Proposition : Inverse problem approach [1] to reconstruct the 21 sky from a set of wideband images.

Instrument model

- Sky is a $2D+\lambda$ cube $oldsymbol{x}[i,j,l]\in\mathbb{R}^N$ at detector spatial resol
- Optics introduce a spectral variant spatial PSF h_o

$$\boldsymbol{x}_{o}[i,j,l] = \boldsymbol{x}[i,j,l] \underset{i \neq i}{*} \boldsymbol{h}[i,j,l]$$

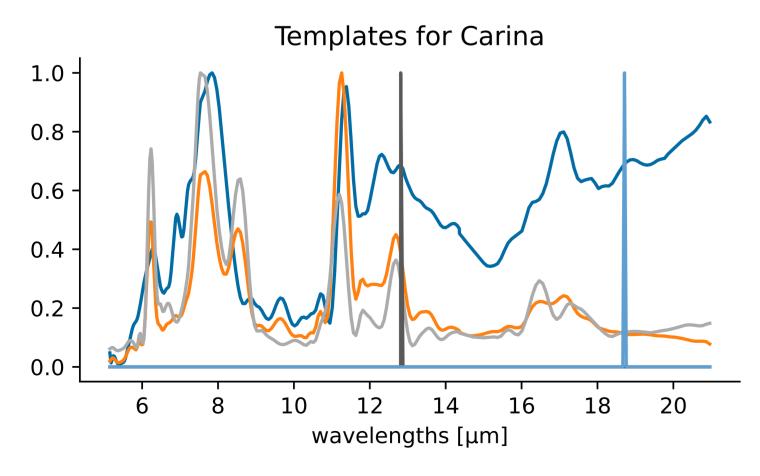
• Weighting by filter f with profile \boldsymbol{w}_f and detector integrati

$$m{x}_i[i,j] = \sum_{j} m{w}_f[l] m{x}_o[i,j,l]$$
Sky model

• Linear Mixing Model [2]: sum of template spectrum $m{s}_t$ and

$$oldsymbol{x}[i,j,l] = \sum_{t=1}^T oldsymbol{a}_t[i,j]oldsymbol{s}_t[l]$$

Ex: tpl. from Spitzer/IRS data of the PDR NGC 7023 [3]



- Reduce the number of unknowns, no physical meaning.
- Introduce correlation between wideband images.

SIDISO : Wideband Images Fusion for High-Resolution François Orieux¹ Alain Abergel²

¹Laboratoire des Signaux et Systèmes – Univ. Paris-Saclay, CNRS, CentraleSupélec ²Institut d'Astrophysique Spatiale – Univ. Paris-Saclay, CNRS

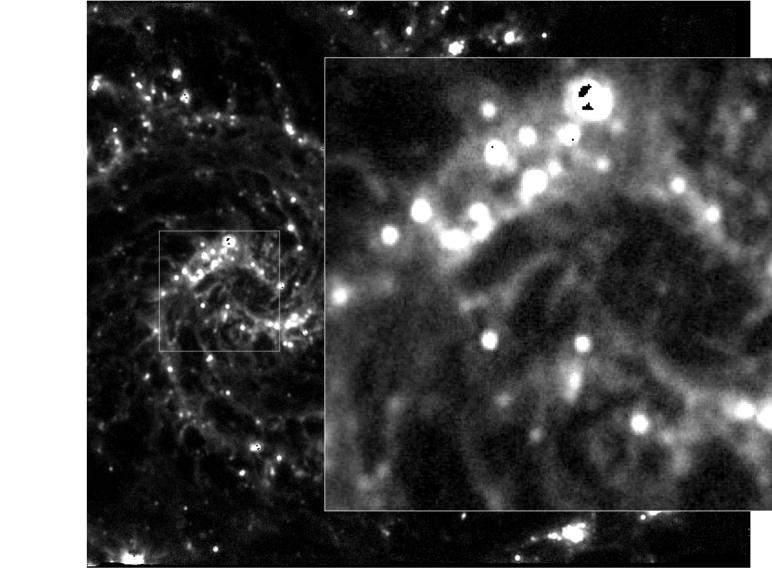
	Data model
	 Final image
gration	$oldsymbol{x}_i[i,j] = \sum_{t=1}^r oldsymbol{a}_t[i,j] st oldsymbol{h}_{t,f}[i,j]$
gth $2D + \lambda$	with the integrated equivalent spatial PSF $m{h}_{t,f}[i,j] = \sum m{w}_f[l] m{s}_t[l] m{h}[i,j,l]$
	• With sampling S_f the forward model writes
olution	$oldsymbol{x}_f = oldsymbol{H}_f oldsymbol{a} = oldsymbol{S}_f oldsymbol{C}_f oldsymbol{a}$ where $oldsymbol{C}_f$ is the sum of convolutions (4).
(1)	Criterion and algorithm
tion (2)	Criterion
	The solution is defined as the minimizer of
map $oldsymbol{a}_t$	$\hat{a}, \hat{o} = \operatorname*{argmin}_{a,o} \sum_{f=1}^{F} \frac{1}{\sigma_{f}^{2}} \ y_{f} - H_{f}a - o_{f}\ _{2}^{2} + \sum_{t=1}^{T} \mu_{t} \sum_{t=1}$
	$oldsymbol{o}_i \ge 0, orall i, \ (oldsymbol{La}_i)_i \ge 0, orall i,$
(3)	• Where \boldsymbol{a} are the abundances map, \boldsymbol{o} offsets,
	• ϕ a convex penalization to stabilize the solution,
	 {d_t} the vertical and horizontal differences betwee and positivity on the offsets and the hyperspectral
	Algorithm
	 The solution is computed with alternate direction b Half-Quadratic and Majorize-Minimize alg. for pen and Lagrange Multiplier (ADMM) for the positivity.

Results for MIRI – sidiso.github.io

Most of the infrared emission of galaxies is due to photo-dominated regions (PDR).

NGC626 – Fusion of F770W, F1000W, F1130W and F2100W (4)

F2100W measures



Carina – Fusion of F770W, F1130W, F1280W and F1800W

F1800W measures

 $\sum \phi_t \left(oldsymbol{d}_{t,c}^T oldsymbol{a}_t
ight)$ (7)

(5)

(6)

een pixels, al cube La.

between \boldsymbol{a} and \boldsymbol{o} ,


- Publication in prep. with joint Python code publicly available
- Acoust., Speech, Signal Processing, vol. 37, no. 12, pp. 2024–2036, Dec. 1989.
- [2] M. A. Hadj-Youcef et al., "Fast Joint Multiband Reconstruction from Wideband Images Based on Low Rank Approximation," IEEE Trans. Comput. Imaging, pp. 922–933, May 28, 2020.
- [3] O. Berné et al., "Analysis of the emission of very small dust particles from Spitzer spectro-imagery data using blind signal separation methods," A&A, vol. 469, no. 2, pp. 575–586, 2 Jul. 1, 2007.

- nalization,






F2100W reconstruction



F1800W reconstruction



Conclusion – Perspectives

• An inverse problem for wideband images fusion and deconvolution (flux preserved)

G. Demoment, "Image reconstruction and restoration: Overview of common estimation structures and problems," IEEE Trans.