

Mesozooplankton variability in the Bay of Marseille (NW Mediterranean): towards understanding the trophic context of small pelagics

Théo Garcia, Daniela Bănaru, Loïc Guilloux, Véronique Cornet, Gérald Gregori, Manon Peraud, François Carlotti

▶ To cite this version:

Théo Garcia, Daniela Bănaru, Loïc Guilloux, Véronique Cornet, Gérald Gregori, et al.. Mesozooplankton variability in the Bay of Marseille (NW Mediterranean): towards understanding the trophic context of small pelagics. SIBECOL-AIL Meeting 2ndMeeting of the Iberian Ecological Society (SIBECOL) XXI conference of the Iberian Association of Limnology (AIL) 21stNational Congress of the Portuguese Ecological Society (SPECO), Center for Environmental and Marine stusies at University of Aveiro, Portugal., Jul 2022, Aveiro, Portugal. hal-04276431

HAL Id: hal-04276431 https://hal.science/hal-04276431

Submitted on 9 Nov 2023

HAL is a multi-disciplinary open access archive for the deposit and dissemination of scientific research documents, whether they are published or not. The documents may come from teaching and research institutions in France or abroad, or from public or private research centers. L'archive ouverte pluridisciplinaire **HAL**, est destinée au dépôt et à la diffusion de documents scientifiques de niveau recherche, publiés ou non, émanant des établissements d'enseignement et de recherche français ou étrangers, des laboratoires publics ou privés.



Mesozooplankton variability in the Bay of Marseille (NW Mediterranean): towards understanding the trophic context of small pelagics.

<u>GARCIA Théo</u>, BĂNARU Daniela, GUILLOUX Loïc, CORNET Véronique, GREGORI Gérald, PERAUD Manon, CARLOTTI François

Institut Méditerranéen d'Océanographie, Aix-Marseille Université, campus Luminy, 13288 Marseille

Financial support: Région PACA (90%), Parc National des Calanques (10%)

Région



Provence-Alpes-Côte d'Azur



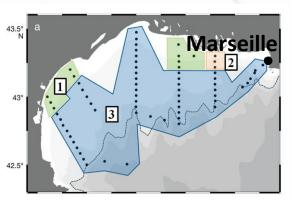


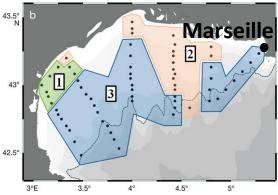


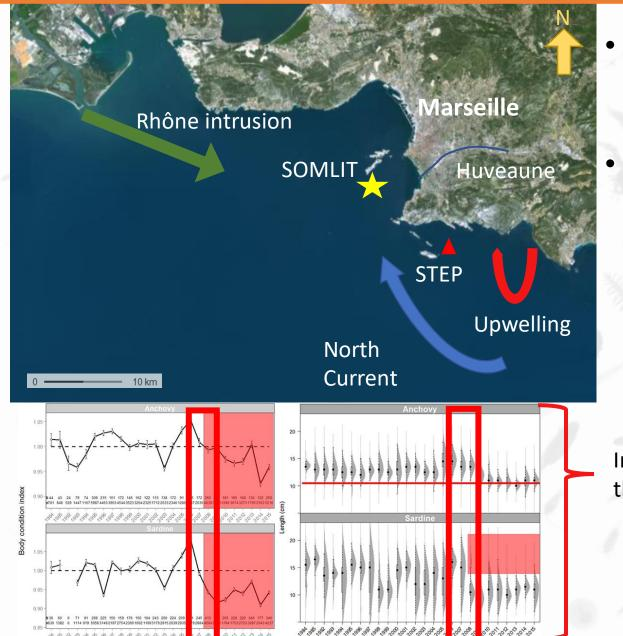
- Under coastal influence...
 - Anthropic pressures
 - Punctual phenomena
 - ...and offshore influence:
 - Intrusion of North current
 - Deep convexion



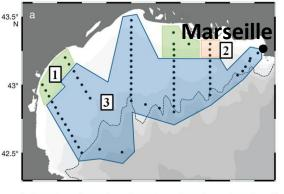
- Under coastal influence...
 - Anthropic pressures
 - Punctual phenomena
- ...and offshore influence:
 - Intrusion of North current
 - Deep convexion
- Zooplanktonic habitats characteristic of continental shelf of the Gulf of Lion (Espinasse et al. 2014) 42.5°

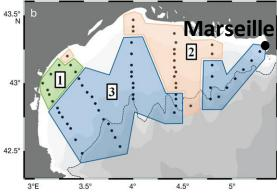




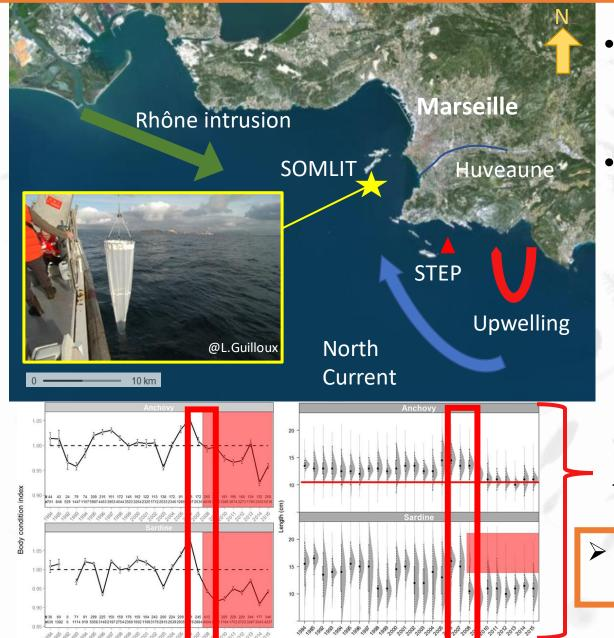


- Under coastal influence...
 - Anthropic pressures
 - Punctual phenomena
- ...and offshore influence:
 - Intrusion of North current
 - Deep convexion
- Zooplanktonic habitats characteristic of continental shelf of the Gulf of Lion (Espinasse et al. 2014) 42.5°

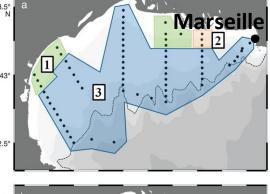


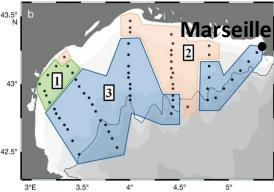


In parallel, diminution of body condition of small pelagic fish in the Gulf of Lion, around 2008 (Van Beveren et al. 2014, Saraux et al. 2019)



- Under coastal influence...
 - Anthropic pressures
 - Punctual phenomena
- ...and offshore influence:
 - Intrusion of North current
 - Deep convexion
 - Zooplanktonic habitats characteristic of continental shelf of the Gulf of Lion (Espinasse et al. 2014) 42.5°






In parallel, diminution of body condition of small pelagic fish in the Gulf of Lion, around 2008 (Van Beveren et al. 2014, Saraux et al. 2019)

Since 2005, bi-weekly monitoring of zooplankton and environmental conditions (SOMLIT) in the Bay of Marseille. The Bay of Marseille monitoring allow to study the detailed biological and physico-chemical zooplankton environment.

Biological and physico-chemical environment				Zooplankton compartment		
Nature of the variable	Number of variables	Example		of the variable	Numbre of variables	Example or rema
				class biomass	4	Biomass 200-300
Climatic index	2	West Mediterranean Oscillations	((weighing)		μm
				Community structure (imaging)	3	Indexes derived from abundance
Meteorological	2	Precipitations		(innaging)		tables
Somlit (physico- chemical)	12	Temperature, salinity, oxygene	Siz	e structure	2	Indexes derived from functional PCA of individual size
Microphytoplankton (2010-2013, 2016-2021)	2	Ratio Diat:Dino	1	(imaging)		
Flow cytometry (since 2009)	16	Abundance of picoplankton, picoplankton size	Abund	lance (imaging)	14	Abundance of <i>calanoids,</i> total zooplankton
TOTAL	34			TOTAL	23	

- To explore different modes of zooplankton variations and their link with environmental modification.
- > To furnish elements at the understanding of trophic context of small pelagic fish.



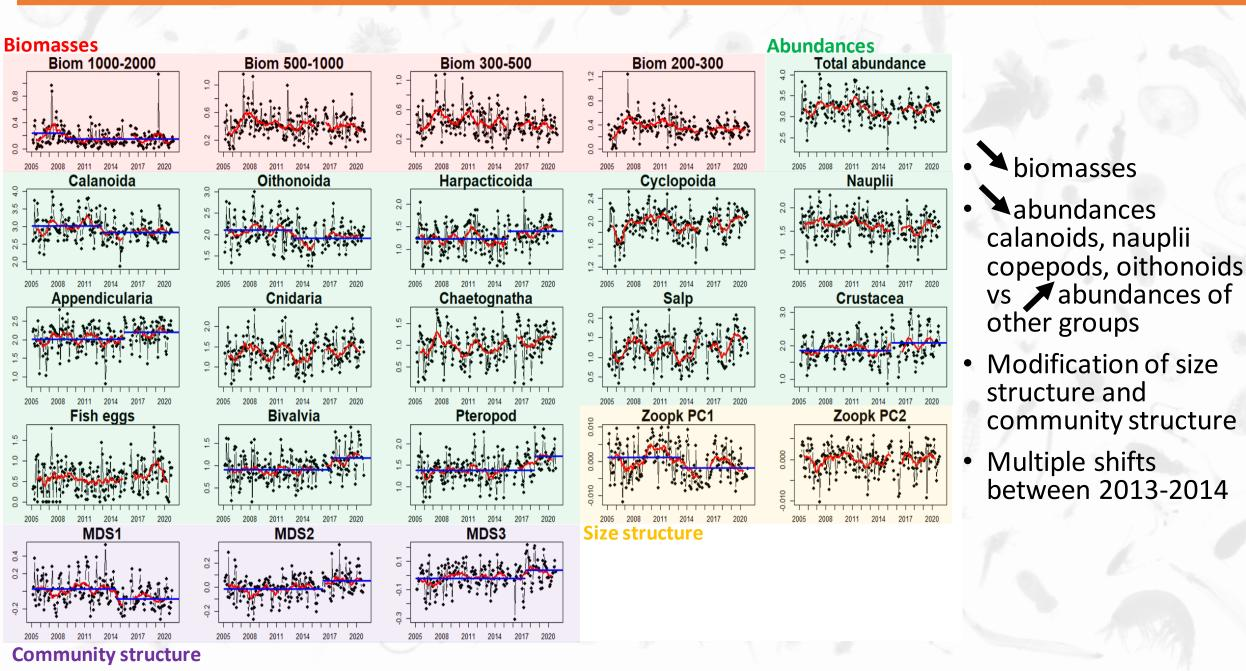
- To explore different modes of zooplankton variations and their link with environmental modification.
- > To furnish elements at the understanding of trophic context of small pelagic fish.

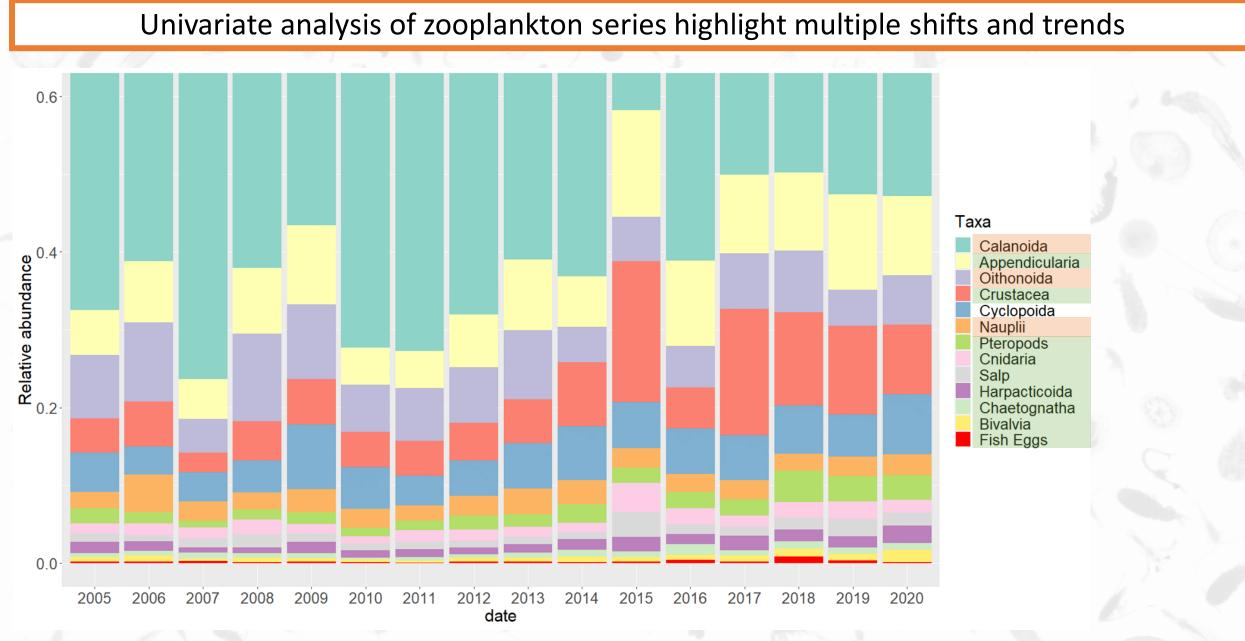
- Interannual evolution
 - Zooplankton: moving average and shift detection
 - Link with the environment: Dynamic factor analysis (DFA)
- Seasonal variations
 - Zooplankton: Level plot and dates of quantile 0.3
 - Link with the environment: Correlation 2 x 2 between dates of quantile 0.3 and winter mean of environmental variables

- To explore different modes of zooplankton variations and their link with environmental modification.
- > To furnish elements at the understanding of trophic context of small pelagic fish.

- Interannual evolution
 - Zooplankton: moving average and shift detection
 - Link with the environment: Dynamic factor analysis (DFA)
- Seasonal variations
 - Zooplankton: Level plot and dates of quantile 0.3
 - Link with the environment: Correlation 2 x 2 between dates of quantile 0.3 and winter mean of environmental variables

Univariate analysis of zooplankton series highlight multiple shifts and trends



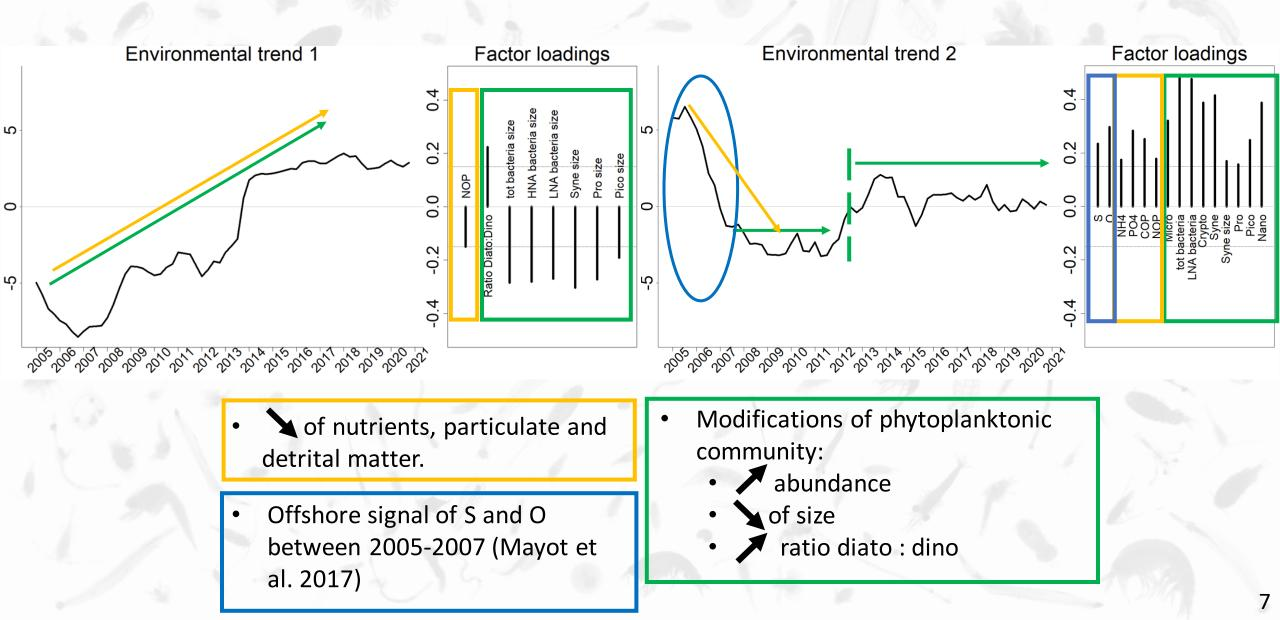


Diminution of <u>calanoid and oithonoid</u> relative abundance vs increase of <u>other taxonomic</u> groups.

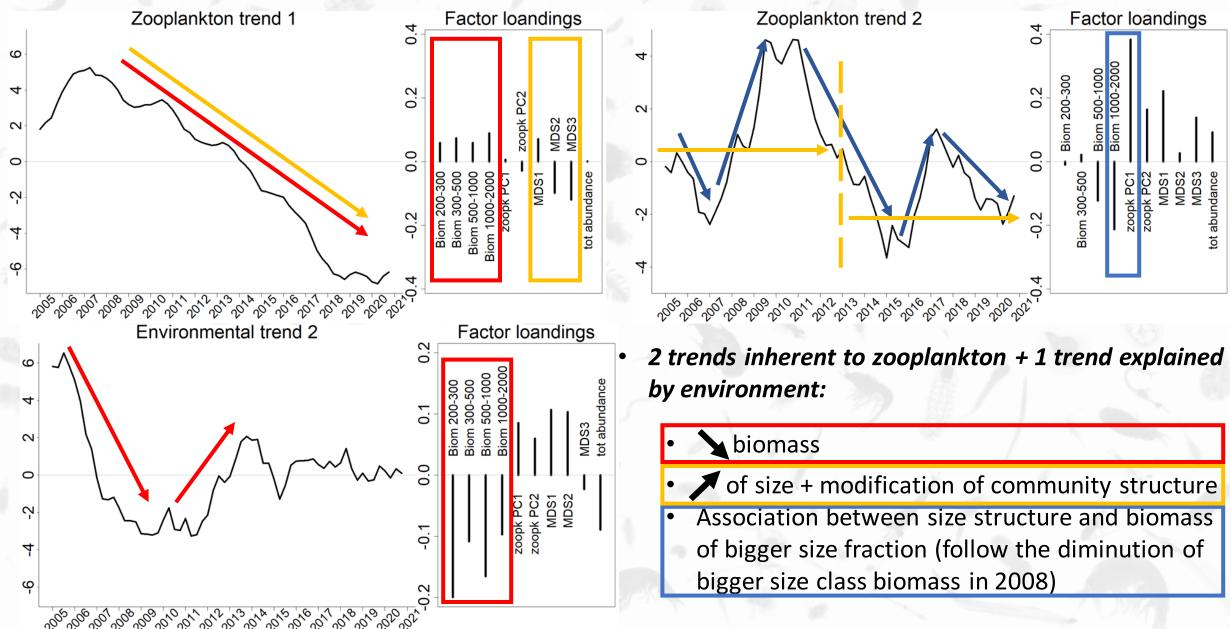
- To explore different modes of zooplankton variations and their link with environmental modification.
- > To furnish elements at the understanding of trophic context of small pelagic fish.

- Interannual evolution
 - Zooplankton: moving average and shift detection
 - Link with the environment: Dynamic factor analysis (DFA)
- Seasonal variations
 - Zooplankton: Level plot and dates of quantile 0.3
 - Link with the environment: Correlation 2 x 2 between dates of quantile 0.3 and winter mean of environmental variables

Trend analysis (DFA) of zooplankton environment variables evidenced 2 commons trends



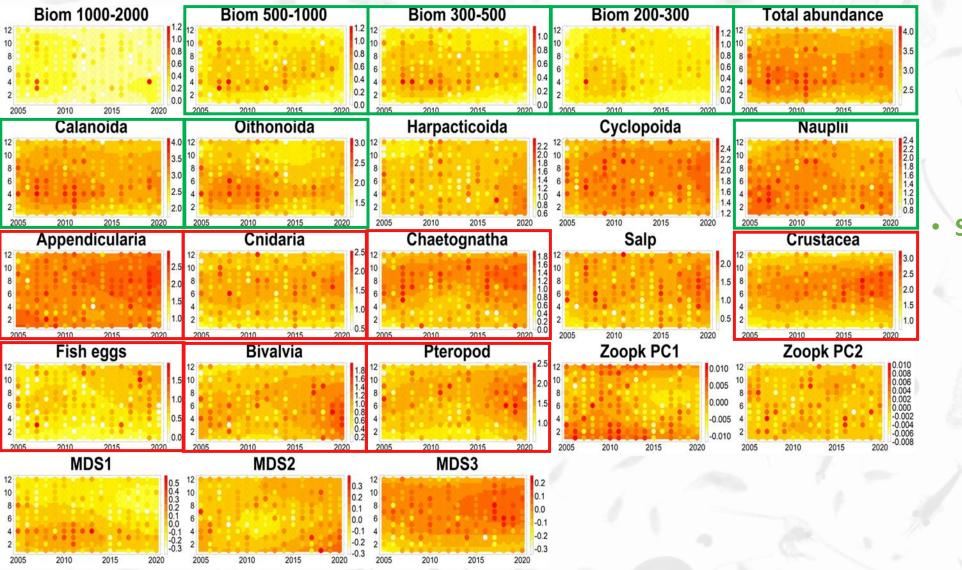
Trend analysis (DFA) of zooplankton variables evidenced 3 commons trends



- To explore different modes of zooplankton variations and their link with environmental modification.
- > To furnish elements at the understanding of trophic context of small pelagic fish.

- Interannual evolution
 - Zooplankton: moving average and shift detection
 - Link with the environment: Dynamic factor analysis (DFA)
- Seasonal variations
 - Zooplankton: Level plot and dates of quantile 0.3
 - Link with the environment: *Correlation 2 x 2 between dates of quantile 0.3 and winter mean of environmental variables*

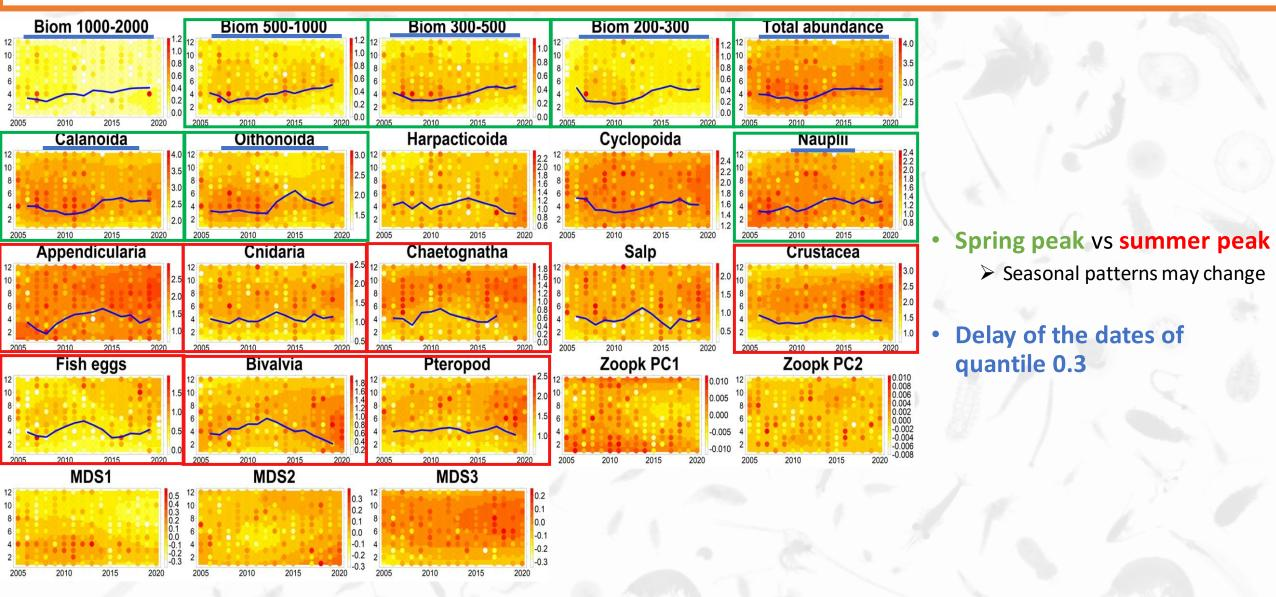
The *level plots* show seasonal pattern in zooplankton compartment. Date of quantile 0.3 seemed to delayed for some groups on the 2nd part of the decade.



Spring peak vs summer peak

Seasonal patterns may change

The *level plots* show seasonal pattern in zooplankton compartment. Date of quantile 0.3 seemed to delayed for some groups on the 2nd part of the decade.



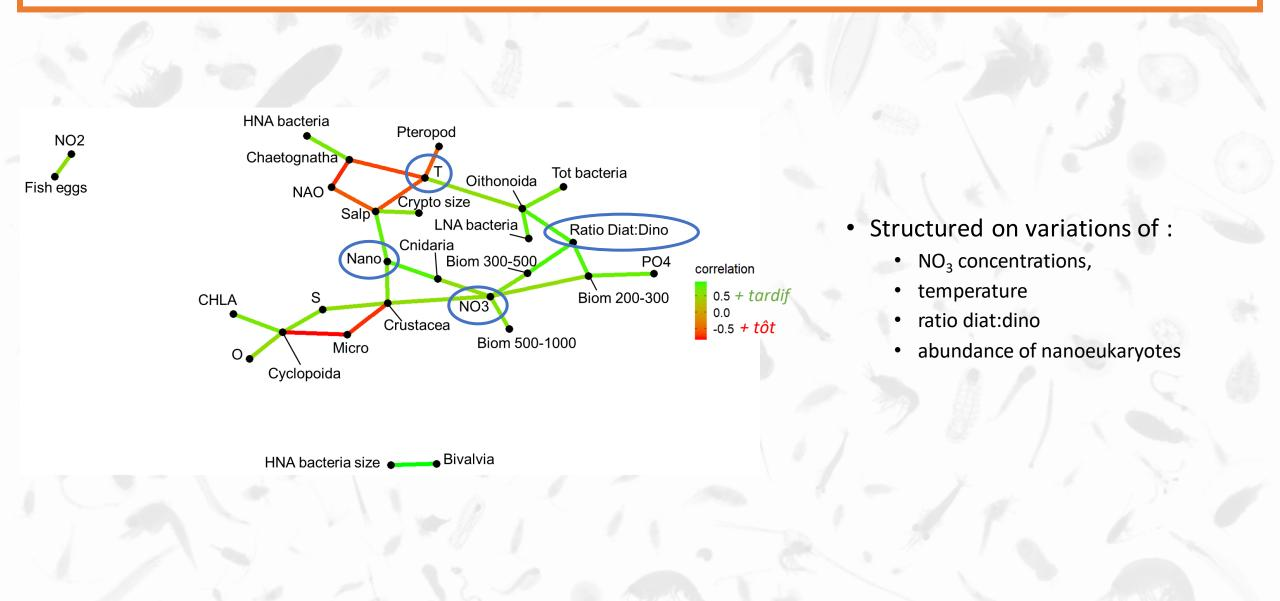
- To explore different modes of zooplankton variations and their link with environmental modification.
- > To furnish elements at the understanding of trophic context of small pelagic fish.

- Interannual evolution
 - Zooplankton: moving average and shift detection
 - Link with the environment: Dynamic factor analysis (DFA)

Seasonal variations

- Zooplankton: Level plot and dates of quantile 0.3
- Link with the environment: Correlation 2 x 2 between dates of quantile 0.3 and winter mean of environmental variables

Dates of quantile 0.3 seemed to be linked with winter values of some environmental variables.



Conclusions:



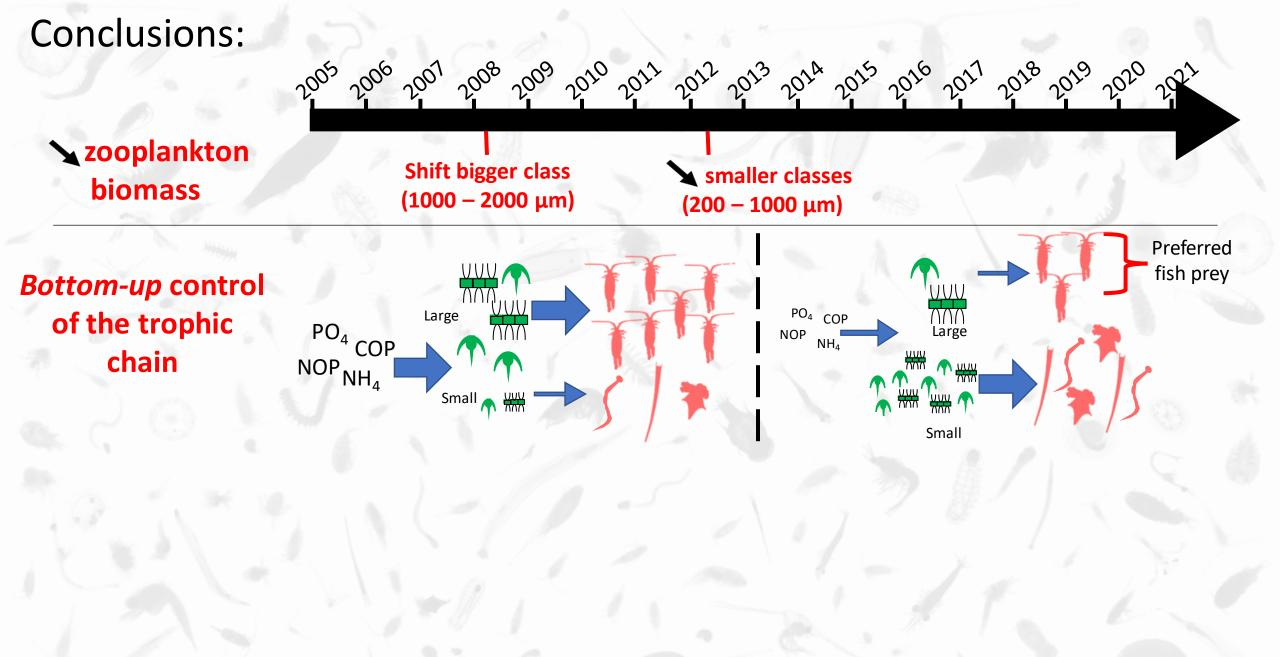
Conclusions:

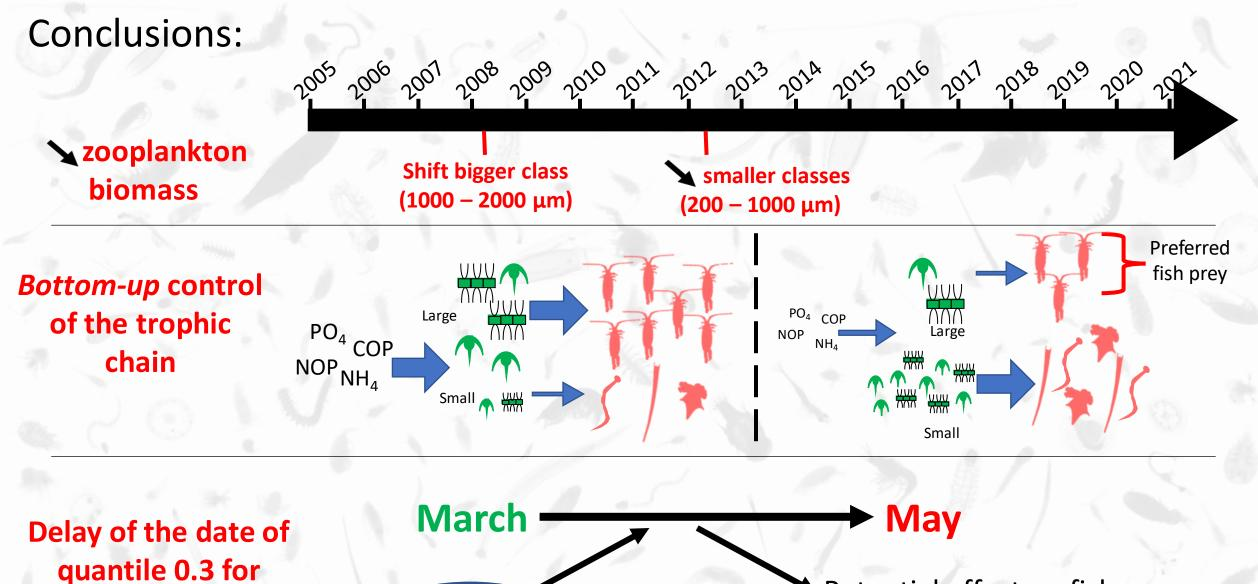
zooplankton biomass

Shift bigger class (1000 – 2000 μm)

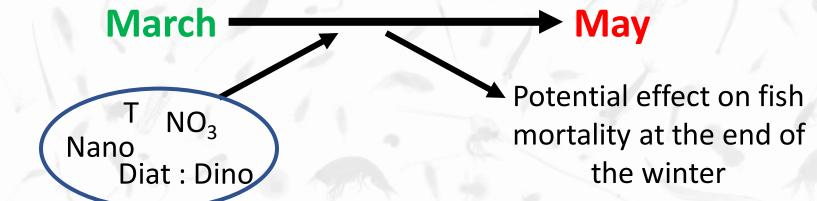
smaller classes (200 – 1000 μm)

2005 2006 2001 2008 2009 2010 2011 2012 2013 2014 2015 2016 2017 2018 2019 2020 2021





preferred fish prey



Thanks for your attention

