

# Better Steady than Speedy: Full Break of SPEEDY-7-192

Christina Boura, Nicolas David, Rachelle Heim Boissier, María Naya-Plasencia

## ▶ To cite this version:

Christina Boura, Nicolas David, Rachelle Heim Boissier, María Naya-Plasencia. Better Steady than Speedy: Full Break of SPEEDY-7-192. EUROCRYPT 2023 - 42nd Annual International Conference on Theory and Applications of Cryptographic Techniques, Apr 2023, Lyon, France. pp.36-66, 10.1007/978-3-031-30634-1 2. hal-04268885

HAL Id: hal-04268885

https://hal.science/hal-04268885

Submitted on 3 Nov 2023

**HAL** is a multi-disciplinary open access archive for the deposit and dissemination of scientific research documents, whether they are published or not. The documents may come from teaching and research institutions in France or abroad, or from public or private research centers.

L'archive ouverte pluridisciplinaire **HAL**, est destinée au dépôt et à la diffusion de documents scientifiques de niveau recherche, publiés ou non, émanant des établissements d'enseignement et de recherche français ou étrangers, des laboratoires publics ou privés.



## Better Steady than Speedy: Full break of SPEEDY-7-192

Christina Boura<sup>1</sup>, Nicolas David<sup>2</sup>, Rachelle Heim Boissier<sup>1</sup>, and María Naya-Plasencia<sup>2</sup>

Université Paris-Saclay, UVSQ, CNRS, Laboratoire de mathématiques de Versailles, 78000, Versailles, France {christina.boura,rachelle.heim}@uvsq.fr

<sup>2</sup> Inria, France
{nicolas.david,maria.naya-plasencia}@inria.fr

**Abstract.** Differential attacks are among the most important families of cryptanalysis against symmetric primitives. Since their introduction in 1990, several improvements to the basic technique as well as many dedicated attacks against symmetric primitives have been proposed. Most of the proposed improvements concern the key-recovery part. However, when designing a new primitive, the security analysis regarding differential attacks is often limited to finding the best trails over a limited number of rounds with branch and bound techniques, and a poor heuristic is then applied to deduce the total number of rounds a differential attack could reach. In this work we analyze the security of the SPEEDY family of block ciphers against differential cryptanalysis and show how to optimize many of the steps of the key-recovery procedure for this type of attacks. For this, we implemented a search for finding optimal trails for this cipher and their associated multiple probabilities under some constraints and applied non-trivial techniques to obtain optimal data and key-sieving. This permitted us to fully break SPEEDY-7-192, the 7round variant of SPEEDY supposed to provide 192-bit security. Our work demonstrates among others the need to better understand the subtleties of differential cryptanalysis in order to get meaningful estimates on the security offered by a cipher against these attacks.

**Keywords:** differential cryptanalysis  $\cdot$  block ciphers  $\cdot$  SPEEDY  $\cdot$  security claim  $\cdot$  key recovery

#### 1 Introduction

Differential cryptanalysis is a very powerful technique to analyse block ciphers. It was introduced in 1990 by Biham and Shamir who used this method to break the Data Encryption Standard (DES). The idea of this technique applied to

 $<sup>\</sup>bigcirc$  IACR 2023. This article is a minor revision of the version published by Springer-Verlag.

block ciphers is to exploit input differences that propagate through the cipher to output differences with a probability higher than what is expected for a random permutation.

Differential cryptanalysis is arguably the most well-known and studied technique in symmetric cryptography. Indeed, in the last 30 years, differential attacks have been applied to analyze a high number of primitives: [6-8, 4, 22, 9, 13, 19], to cite only a few. In parallel, several refinements and generalizations of the basic technique were introduced together with some new dedicated methods. One can for example mention the technique of truncated differentials [17], the use of structures to reduce data complexity (a technique already introduced in [8]), the technique of probabilistic neutral bits [15] or the conditional differential attacks [16]. However, applying differential cryptanalysis on a new cipher is in general a laborious, complex and potentially error-prone procedure. Indeed, combining together the different improvements and techniques for mounting interesting differential attacks is highly non-trivial. This is the reason why the designers of a new primitive provide most of the time only basic arguments on the security of their design against differential attacks. This is done for example by applying the branch-and-bound algorithm to determine the highest number of rounds covered by a single differential trail. Based on this, and without getting into too many details, designers then provide an estimate on the number of rounds that the key recovery steps could reach on top of the differential distinguisher. This estimation is used to state security claims, sometimes conservative, sometimes not, depending on the target application scenario. Examples of such kind of claims exist for almost all modern symmetric designs [10, 3, 12, 1, 2].

In this work we analyze SPEEDY against differential attacks. SPEEDY is a new ultra-low latency family of block ciphers [18], designed by Leander, Moos, Moradi and Rasoolzadeh. The authors provided in [18] a preliminary analysis that suggested that all versions of this cipher should be immune against this type of attack. However, we demonstrate here that SPEEDY-7-192 can be fully broken with differential cryptanalysis. Our attack that uses improved techniques for the key-recovery part, demonstrates in practice that a more in-depth analysis of a primitive against differential cryptanalysis is necessary in order to provide precise estimates of its security margin.

#### Our contribution

We analyzed SPEEDY, a new ultra-low latency family of block ciphers [18] against differential attacks. More precisely, we managed to break the full version of SPEEDY-7-192, one of the three main variants of this family. This variant iterates over 7 rounds and its designers claimed 192-bit time and data security. Our attack has a time of  $2^{187.84}$  and data complexity of  $2^{187.28}$ , and is thus more than  $2^4$  times faster than exhaustive search, contradicting therefore the security claim. We shared our results with the designers, that have agreed and acknowledged our attack. This attack is based on a 5.5-round distinguisher and is extended to 7 rounds, therefore it contradicts another claim of the designers: "the attacker

cannot add more than one round to extend a distinguisher". Our attack is non-trivial and is based on improved techniques for the key-recovery part. We believe that most of these ideas could be generalized to be applied to differential attacks against other ciphers and we hope that this work can be seen as a step towards a general framework that could help in the future designers precisely estimate the security margin of their design against differential cryptanalysis.

Finally, we provide a brief summary of our differential attacks on the  $\mathbf{r}=5$  and  $\mathbf{r}=6$ -round variants of SPEEDY-r-192 even if the attacks on the other variants do not contradict the designers' security claims, but they provide the best known attacks on these variants up to date. A summary of all our attacks together with other third-party cryptanalysis results on SPEEDY is given in Table 1.

Algorithm	# rounds	Ref.	Data	Time	Memory	Security claim
	attacked			$(in C_E)$		$(\mathcal{T},\mathcal{D})$
SPEEDY-5-192	3	[21]	$2^{17.6}$	$2^{52.5}$	$2^{25.5}$	$(2^{128}, 2^{64})$
SPEEDY-5-192	5	this work	$2^{101.65}$	$2^{107.8}$	$2^{42}$	$(2^{128}, 2^{64})$
SPEEDY-6-192	5.5	this work	$2^{121.65}$	$2^{127.8}$	$2^{42}$	$(2^{128}, 2^{128})$
SPEEDY-6-192	6	this work	$2^{121.65}$	$2^{151.67}$	$2^{42}$	$(2^{128}, 2^{128})$
SPEEDY-7-192	7	this work	$2^{187.28}$	$2^{187.84}$	$2^{42}$	$(2^{192}, 2^{192})$

Table 1. Summary of SPEEDY cryptanalysis

The rest of the paper is organized as follows. In Section 2, we summarize the classical framework for differential attacks and deduce generic complexity formulas. In Section 3, we present the SPEEDY family of block ciphers and describe our methodology for finding good differential trails. Our attack on SPEEDY-7-192 is given in Section 4. Finally, our results on the other main variants of the SPEEDY family are briefly presented in Section 5. This section also discusses open problems and directions.

## 2 Differential cryptanalysis

Differential attacks are a very popular chosen-plaintext cryptanalysis technique against symmetric primitives [5]. The invention of this technique in 1990 was devastating for the ciphers of the time, as demonstrated by the breaks of both full FEAL and full DES [6,8] among others. Similarly to the majority of attacks against block ciphers, differential attacks are built around a distinguisher. A differential distinguisher exploits as a distinguishing property the existence of a

pair of differences  $(a,b) \in \mathbb{F}_2^n$ , where n is the block size, such that the input difference a propagates through some rounds of the cipher to the output difference b with a probability significantly higher than  $2^{-n}$ . This distinguisher can then be extended a few rounds in both directions by adding some rounds that will serve as the key recovery part. In this part, an attacker will guess a reduced part of the key, and using this knowledge will be able to compute the first and/or the last state of the distinguisher in order to check if some plaintext or ciphertext pair follows the differential.

The goal of this section is to provide a global overview of a differential key recovery attack that extends a fixed differential in both directions together with generic formulas representing its time, data and memory complexity.

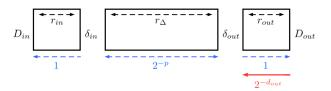


Fig. 1. Differential cryptanalysis context.

We start by considering a differential  $\Delta=(\delta_{in},\delta_{out})$  of probability  $P=2^{-p}$  covering  $r_{\Delta}$  rounds. The difference  $\delta_{in}$  (resp.  $\delta_{out}$ ) then maps to a truncated difference in  $D_{in}$ ,  $r_{in}$  rounds before (resp.  $D_{out}$  and  $r_{out}$ ) with probability 1. We denote by  $d_{in}$  (resp.  $d_{out}$ ) the  $log_2$  of the size of the input (resp. output) difference such that  $|D_{in}|=2^{d_{in}}$  (resp.  $|D_{out}|=2^{d_{out}}$ ). Note that the attack can be done in both directions (encryption or decryption) and the most interesting direction is determined by the concrete parameters. Without any further improvements, the data and time complexities should be the same in both directions, while the memory complexity is given by the size of one structure  $(2^{d_{in}}$  or  $2^{d_{out}}$ ). Similarly to our attack on SPEEDY-7-192, we will present a procedure in which we make calls to the decryption oracle (i.e. by generating ciphertexts). However, the general description of the attack remains unchanged regardless of the direction. To obtain the description of a chosen plaintext attack, it suffices to replace in what follows "ciphertexts",  $D_{out}$  and  $D_{out}$  by "plaintexts",  $D_{in}$  and  $D_{out}$  and  $D_{out}$  by "plaintexts",  $D_{in}$  and  $D_{out}$  of  $D_{out}$  and  $D_{out}$  by "plaintexts",  $D_{in}$  and  $D_{out}$  and  $D_{out}$  by "plaintexts",  $D_{in}$  and  $D_{out}$  by "plaintexts",  $D_{out}$  and

Data complexity In order to have enough data to expect that one pair satisfies the differential, we will use *structures*, as it is often done in differential attacks. A structure is a set of ciphertexts that have a fixed value in the non-active bits, and that take all possible values in the remaining  $d_{out}$  bits. This approach permits us to build  $(2^{2d_{out}-1})$  pairs inside a structure. The probability to start from a difference in  $D_{out}$  and to fall back to a difference  $\delta_{out}$  is usually  $2^{-d_{out}}$ . This means that to have one pair that satisfies the differential trail, we need a total of  $2^{p+d_{out}}$  pairs that we will obtain by using  $2^s$  structures where s is such that

 $2^{s+2d_{out}-1}=2^{p+d_{out}}$ , that is  $s=p-d_{out}+1$ . Therefore, we need to generate  $2^{d_{out}+s}=2^{p+1}$  ciphertexts and thus the data complexity is  $\mathcal{D}=2^{p+1}$ .

**Pair sieving** Since performing the key recovery phase with all the  $2^{p+d_{out}}$  pairs is too costly in general, the attacker will very probably need to perform a sieving step which will permit her to discard pairs that cannot follow the differential trail. This can be done efficiently by just looking at the plaintext corresponding to each ciphertext inside a structure: the attacker will only keep those ciphertext pairs, for which the difference of the corresponding plaintext pairs belongs to  $D_{in}$ , i.e. only those pairs that have the same value on the  $n-d_{in}$  non-active bits in the plaintext. This can be efficiently done by ordering the list of structures of size  $2^{d_{out}}$  with respect to the values of the non-active bits in the plaintext, or even with a hash table, in order to avoid the logarithmic factor of sorting and sieving the table. The total number of pairs that will get through this sieve will be  $2^{s+2d_{out}-1-n+d_{in}}=2^{p-n+d_{in}+d_{out}}$ . It is also possible to add an extra sieving step by looking at the concrete differences of active S-boxes. Indeed, by looking at the difference distribution table (DDT) of the primitive's S-box and by taking into account the activity pattern of each one of the active S-boxes, it is possible to further sieve the remaining pairs by removing all those that have an impossible difference on the concerned words. This approach was for example used in [11]. We denote by  $C_S$  the average cost of sieving a pair. This cost is in general quite small as it might simply correspond to a table lookup. However this is not always the case, as we will see in the attack of Section 4. Indeed, in our case, this cost will be a little higher than what it would have been with a straightforward approach, as we will consider simultaneously several configurations for the sieving filter.

Key recovery Although all of the pairs that were kept after the sieving step are candidates for having followed the differential, we now want to keep only those such that there exists an associated key that actually leads to the differential. By considering the first and last rounds, and performing partial key guesses that we will merge thanks to efficient list merging algorithms like the ones presented in [20], we can obtain quite low additional factors. In particular, we will denote by  $C_{KR}$ , the average cost to perform the key recovery steps per pair. The optimal way of doing this will depend on the round function structure of the analyzed cipher. However this is a step that can typically be done with a small factor. Its goal is to generate a final number of triplets formed by plaintext (or ciphertext) pairs and candidate associated keys that we expect smaller than the original number of pairs (and of the exhaustive search cost), and the cost of finding the secret key given these triplets is not expected to be the complexity bottleneck. In Section 4.4 we show some improved techniques to reduce this cost, and provide an example of such an accelerated key search in the context of SPEEDY.

Total time and memory complexity We denote by  $C_E$  the cost of one encryption. Taking into account the data generation, the data sieve and the key recovery steps described above, the *time complexity*  $\mathcal{T}^3$  is given by

$$\mathcal{T} = \left(2^{p+1} + 2^{p+1} \frac{C_S}{C_E} + 2^{s+2d_{out}-1-n+d_{in}} \frac{C_{KR}}{C_E}\right) C_E.$$

We present in the next two sections an application of the techniques introduced in Section 2 against the SPEEDY family of block ciphers. Section 3 is dedicated to the distinguisher part, while Section 4 describes the key recovery part for SPEEDY-7-192.

## 3 Finding Good Differentials on SPEEDY

We start by briefly presenting the specifications of the SPEEDY family of ciphers.

#### 3.1 Specifications of the SPEEDY family of block ciphers

The SPEEDY family of ciphers is a family of lightweight block ciphers introduced by Leander, Moos, Moradi and Rasoolzadeh at CHES 2021 [18]. The main design goal of these primitives was to be fast in CMOS hardware by achieving extremely low latency. This goal was notably reached thanks to the design of a dedicated 6-bit bijective S-box.

There are different SPEEDY variants that differ in block size, key size and number of rounds. More precisely, the block cipher SPEEDY-r-6 $\ell$  has a block and key size of  $6\ell$  bits and is iterated over r rounds. The internal state is viewed as a  $\ell \times 6$  rectangle-array of bits. Following the notation of [18], we will denote by  $x_{[i,j]}$ ,  $0 \le i < \ell$ ,  $0 \le j < 6$ , the bit located at row i and column j of the state x. Note that all indices start from zero and the zero-th bit or word is always considered to be the most significant one. Furthermore, if there is an addition or a subtraction in the indices of the state, this is done modulo  $\ell$  for the first (row) index and in modulo 6 for the second (column) index.

The default block and key size for SPEEDY is 192 bits and this instance is denoted by SPEEDY-r-192. It is suggested to iterate this instance over 5,6 or 7 rounds. Next, we provide the specifications of the round function for SPEEDY-r-192. Note that for this variant, the state is seen as  $(\ell \times 6)$ -bit rectangle, with  $\ell = 32$ .

Round function of SPEEDY-r-192 The internal state is first initialized with the 192-bit plaintext. Then, a round function  $\mathcal{R}_r$  is applied to the state r times, where r is typically 5, 6 or 7. The round function is composed of four operations: First, AddRoundKey ( $A_{k_r}$ ) XORs the round subkey  $k_r$  to the state. Then, the SubBox (SB) operation applies a 6-bit S-box to each row of the state. Follows the ShiftColumns (SC) operation that rotates each column of the state by

<sup>&</sup>lt;sup>3</sup> If k is the size of the secret key, for the attack to be valid, the time complexity  $\mathcal{T}$  should be smaller than  $2^k C_E$ .

a different offset. These two operations (SB and SC) are repeated twice in an alternating manner. After this, the MixColumns (MC) operation multiplies each column of the state by a binary matrix. Finally, a constant  $c_r$  is XORed to the state by the AddRoundConstant (AC) operation. Note that, for the last round, the last ShiftColumns as well as the MixColumns and the AddRoundConstant operations are omitted, while a post-whitening key is XORed to the state. The round function  $\mathcal{R}_r$  for the rounds  $0 \le r < r-1$  while also for the round r-1 are depicted in Figure 2.

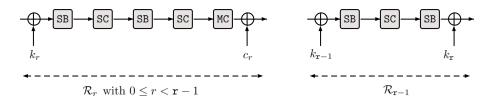


Fig. 2. The round function of SPEEDY-r-192 for the first r-1 rounds (left) and the last round (right).

In the rest of our paper, we assume that the input (resp. output) to each of the described operations is a vector x (resp. y)  $\in \mathbb{F}_2^{32 \times 6}$ .

• AddRoundKey  $(A_{k_r})$ : The 192-bit round key  $k_r$  is XORed to the internal state. Hence,

$$y_{[i,j]} = x_{[i,j]} \oplus k_{r[i,j]}.$$

• SubBox (SB): A 6-bit S-box S is applied to each row of the state. More precisely, for each row i,  $0 \le i < 32$ , SB operates as follows:

$$(y_{[i,0]},y_{[i,1]},y_{[i,2]},y_{[i,3]},y_{[i,4]},y_{[i,5]}) = S(x_{[i,0]},x_{[i,1]},x_{[i,2]},x_{[i,3]},x_{[i,4]},x_{[i,5]}).$$

The table representation of the S-box S is given in Table 2.

х	0	1	2	3	4	5	6	7	8	9	10	11	12	13	14	15
S(x)	8	0	9	3	56	16	41	19	12	13	4	7	48	1	32	35
х	16	17	18	19	20	21	22	23	24	25	26	27	28	29	30	31
S(x)	26	18	24	50	62	22	44	54	28	29	20	55	52	5	36	39
х	32	33	34	35	36	37	38	39	40	41	42	43	44	45	46	47
S(x)	2	6	11	15	51	23	33	21	10	27	14	31	49	17	37	53
х	48	49	50	51	52	53	54	55	56	57	58	59	60	61	62	63
S(x)	34	38	42	46	58	30	40	60	43	59	47	63	57	25	45	61

**Table 2.** Table representation of the 6-bit S-box S

• ShiftColumns (SC): This operation rotates the j-th column of the state,  $0 \le j < 6$ , upside by j bits:

$$y_{[i,j]} = y_{[i+j,j]}.$$

• MixColumns (MC): The MC operation of SPEEDY applies column-wise and is based on a cyclic binary matrix  $\alpha = (\alpha_1, \alpha_2, \alpha_3, \alpha_4, \alpha_5, \alpha_6)$  whose values depend on the number of rows  $\ell$ :

$$y_{[i,j]} = x_{[i,j]} \oplus x_{[i+\alpha_1,j]} \oplus x_{[i+\alpha_2,j]} \oplus x_{[i+\alpha_3,j]} \oplus x_{[i+\alpha_4,j]} \oplus x_{[i+\alpha_5,j]} \oplus x_{[i+\alpha_6,j]}.$$

Recall that the additions  $i + \alpha_*$  are considered mod  $\ell$ .

For  $\ell = 32$ ,  $\alpha = (1, 5, 9, 15, 21, 26)$ .

• AddRoundConstant ( $A_{c_r}$ ): The 192-bit round constant  $c_r$  is XORed to the internal state. Hence,

$$y_{[i,j]} = x_{[i,j]} \oplus c_{r[i,j]}$$

As this operation is not relevant to our analysis we omit the description of the constant values.

**Key Schedule** The 192-bit master key of SPEEDY-r-192 is loaded to the state of the first round key  $k_0$ . To obtain the next round key, the key schedule consists in simply applying a bit-permutation PB. Hence,

$$k_{r+1} = PB(k_r)$$
, with  $k_{r+1[i',j']} = k_{r[i,j]}$ ,

such that

$$(i',j') := P(i,j)$$
 with  $(6i'+j') \equiv (\beta \cdot (6i+j) + \gamma) \mod 6\ell$ ,

where  $\beta$  and  $\gamma$  are parameters depending on the block length of the cipher and that satisfy the condition that  $\gcd(\beta, 6\ell) = 1$ . For SPEEDY-r-192, the parameters  $\beta = 7$  and  $\gamma = 1$  are suggested, leading to the permutation P described in Table 3.

Security Claims The authors made security claims for the three main versions of SPEEDY-r-192. For the 5-round version the authors expect no attack with complexity better than 2<sup>128</sup> in time when data complexity is limited to 2<sup>64</sup>. On the other hand, SPEEDY-6-192 should achieve 128-bit security, while SPEEDY-7-192 is expected to provide full 192-bit security.

#### 3.2 Differential properties of SPEEDY

We describe in this section the differential properties of the non-linear and linear layer of SPEEDY.

i	0	1	2	3	4	5	6	7	8	9	10	11	12	13	14	15
P(i)	1	8	15	22	29	36	43	50	57	64	71	78	85	92	99	106
i	16	17	18	19	20	21	22	23	24	25	26	27	28	29	30	31
P(i)	113	120	127	134	141	148	155	162	169	176	183	190	5	12	19	26
i	32	33	34	35	36	37	38	39	40	41	42	43	44	45	46	47
P(i)	33	40	47	54	61	68	75	82	89	96	103	110	117	124	131	138
i	48	49	50	51	52	53	54	55	56	57	58	59	60	61	62	63
P(i)	145	152	159	166	173	180	187	2	9	16	23	30	37	44	51	58
i	64	65	66	67	68	69	70	71	72	73	74	75	76	77	78	79
P(i)	65	72	79	86	93	100	107	114	121	128	135	142	149	156	163	170
i	80	81	82	83	84	85	86	87	88	89	90	91	92	93	94	95
P(i)	177	184	191	6	13	20	27	34	41	48	55	62	69	76	83	90
i	96	97	98	99	100	101	102	103	104	105	106	107	108	109	110	111
P(i)	97	104	111	118	125	132	139	146	153	160	167	174	181	188	3	10
i	112	113	114	115	116	117	118	119	120	121	122	123	124	125	126	127
P(i)	17	24	31	38	45	52	59	66	73	80	87	94	101	108	115	122
i	128	129	130	131	132	133	134	135	136	137	138	139	140	141	142	143
P(i)	129	136	143	150	157	164	171	178	185	0	7	14	21	28	35	42
i	144	145	146	147	148	149	150	151	152	153	154	155	156	157	158	159
P(i)	49	56	63	70	77	84	91	98	105	112	119	126	133	140	147	154
i	160	161	162	163	164	165	166	167	168	169	170	171	172	173	174	175
P(i)	161	168	175	182	189	4	11	18	25	32	39	46	53	60	67	74
i	176	177	178	179	180	181	182	183	184	185	186	187	188	189	190	191
P(i)	81	88	95	102	109	116	123	130	137	144	151	158	165	172	179	186

**Table 3.** The bit-permutation P for SPEEDY-r-192 with  $\beta=7$  and  $\gamma=1$ .

Differential properties of the S-box The SPEEDY family of cipher employs a 6-bit S-box S whose differential uniformity is  $\delta_S = 8$ . This means that the highest probability of a differential transition through S is  $2^{-3}$ . One particularity of this S-box that we exploit in our attacks is that almost all 1-bit to 1-bit differential transitions are possible. Moreover, these minimal weight transitions often have a relatively high probability. Table 4 summarizes all these transitions, together with their corresponding probability.

$\alpha/\beta$	1	2	4	8	16	32
1	2	-	4	2	4	2
2	1	2	4	4	2	2
4	-	3	2	_	3	1
8	1	1	3	3	1	1
16	-	-	4	4	3	4
32	1	1	2	3	1	_

**Table 4.** Summary of all the 1-bit input differences  $\alpha$  to 1-bit output differences  $\beta$ . The corresponding probability can be obtained by multiplying the coefficients of the table by  $2^{-5}$ . The symbol - means that the corresponding transition is impossible.

The entire Difference Distribution Table (DDT) of S is provided in Appendix A. Another particularity is that 1-bit to 1-bit differential transitions can be chained within one round through the SB  $\circ$  SC  $\circ$  SB operation. All of them are possible and three of them achieve the maximum probability of  $2^{-6}$ .

Differential properties of the MixColumns operation The branch number of the MC operation is 8, which is the maximum possible value for the vector  $\alpha$  chosen. As the maximum differential probability over 1 round is  $2^{-6}$ , this means that an upper bound on the probability of any differential transition over two rounds is  $(2^{-6})^8 = 2^{-48}$ . The inverse MixColumns operation is defined with the vector

$$\alpha^{-1} = (4, 5, 6, 7, 10, 12, 14, 15, 16, 18, 19, 20, 21, 22, 23, 24, 25, 28).$$

This means in particular, that a column with a single active bit, will lead after the inverse of the MixColumns operation to 19 active bits, while a column with two active bits will be transformed after the inverse MixColumns to a column with at least 12 active bits.

#### 3.3 Searching for good differential trails

We describe in this section the methodology we followed to find the trails used in our attacks. Our idea was to precompute at first all good one-round trails and then chain them to create longer trails with high probability. Searching for good one-round trails. Let M be the matrix used in the MixColumns operation. In order to find good one-round trails, we first computed and stored all ordered pairs of columns  $(x, M(x)) \in \mathbb{F}_2^{32} \times \mathbb{F}_2^{32}$  such that both columns x and M(x) have at most 7 active bits each. This led to a total of 5248 pairs  $(x, M(x)) \in \mathbb{F}_2^{32} \times \mathbb{F}_2^{32}$ . However, these 5248 pairs can be divided into 164 equivalence classes, each equivalence class corresponding to the 32 rotations of a different activity pattern inside a column. We then stored in a table T one representative per equivalence class and used these pairs to precompute and store all 1-round trails satisfying some particular criteria. To describe this phase we need to introduce the following notation. Let  $\mathfrak{st}[0]$  be the initial state for our computation. We denote by  $\mathfrak{st}[1]$  the resulting state after applying MC to  $\mathfrak{st}[0]$ ,  $\mathfrak{st}[2]$  the state after applying SB to  $\mathfrak{st}[1]$ ,  $\mathfrak{st}[3]$  the state after applying SC to  $\mathfrak{st}[2]$ ,  $\mathfrak{st}[4]$  and finally  $\mathfrak{st}[6]$  the state after applying MC to  $\mathfrak{st}[5]$ :

$$\mathtt{st[0]} \xrightarrow{\mathtt{MC}} \mathtt{st[1]} \xrightarrow{\mathtt{SB}} \mathtt{st[2]} \xrightarrow{\mathtt{SC}} \mathtt{st[3]} \xrightarrow{\mathtt{SB}} \mathtt{st[4]} \xrightarrow{\mathtt{SC}} \mathtt{st[5]} \xrightarrow{\mathtt{MC}} \mathtt{st[6]}.$$

We computed all such propagations (st[0], st[6]) satisfying the following conditions:

- st[0] has a single active column  $c_0$  such that  $(c_0, M(c_0)) \in T$ ,
- st[5] has a single active column  $c_5$  such that  $(c_5, M(c_5)) \in T$ ,
- st[2] has at most two active bits per row,
- the probability of the trail (st[0], st[6]) is strictly higher than 2<sup>-49</sup>.

For all trails satisfying the above conditions, we stored in a table the states (st[0], st[5]) together with the probability of the corresponding trail. We obtained a total number of 48923 one-round trails, which we stored. Note that each trail can be be shifted column-wise to form 32 other valid one-round trails. Thus, in total, there are 1565536 one-round trails which satisfy our criteria.

We now justify the criteria used for computing these 1-round trails. Our main constraint was computing time, as considering all 1-round trails is computationally infeasible. Furthermore, as we wanted to store the trails and reuse them, memory needed to be reasonable as well. Limiting the computation to states with a single active column before and after each MixColumns computation is a reasonable assumption, as states with more active columns would lead by the inverse ShiftColumns operation to many active rows. Furthermore, by doing initial experiments for computing long trails, we noticed that all good trails found never had more than 7 active bits in a column. This can be explained by the fact that more active rows naturally lead to lower probability transitions through the SubBox operation. We then limited the transition through the first SubBox operation to only transitions from rows with Hamming weight one to rows with Hamming weight at most two. While transitions activating in the output more bits per row can still lead to good trails respecting the other criteria, only a small proportion of these transitions does so, while the computational gain for not considering them is huge. Finally, we limited the probability of the trails to  $2^{-49}$  in order not to have to store too many trails for the second phase. This particular bound came from our initial experiments, were we noticed that the probability of all 1-round trails that were part of the longer trails we found, had probability strictly higher than this bound.

We claim by no means that the chosen criteria lead to all the one-round trails that could be part of optimal longer trails, however we believe that our strategy is a reasonable trade-off between optimality and efficiency.

Searching for longer trails. In a second step we used the precomputed 1-round trails to create longer ones. To do so, we started by chaining our precomputed one-round trails in order to obtain r-round trails.

To begin, we exhaustively ran through all the precomputed one-round trails and searched for the ones that can be chained. Recall here that the starting state and ending state of each round trail are the states just before the MixColumns application. The chaining condition is very simple and consists in simply verifying that the final state of a one-round trail is the same as a column-wise rotation of the starting state of the following one by an integer  $0 \le \iota < 32$ . Note that when  $\iota \neq 0$ , the full one-round trail concerned is also rotated column-wise. Also note that doing so, we only obtain an element of an equivalence class modulo the column-wise rotation. In order to make our search efficient, we first sorted the states by Hamming weight and active column coordinate of their initial and final state. Following this procedure, we found 1476978 2-round trails, each of them giving by rotation another 32 valid 2-round trails. We followed a similar procedure to obtain 46471749 3-round trails which can also be rotated columnwise to obtain 32 times more valid 3-round trails. To compute the 4-round trails we use in our attack on the 7-round version, we chained the 2-round trails with themselves rather than using the 3-round trails in order for the search to be more efficient. We stored the most interesting 4-round trails we found based on criteria of low probability and adaptability to the key recovery step as described in the next section.

From now on, for each r-round trail, we use the following notations. Let  $\mathtt{st}^{\mathtt{start}}[\mathtt{k}]$  (resp.  $\mathtt{st}^{\mathtt{end}}[\mathtt{k}]$ ) be the starting state (resp. the ending state) of each one-round trail composing the r-round trail, for  $0 \le k < r$ . Denote also by  $\mathtt{c}_{\mathtt{start}}$  the active column of  $\mathtt{st}^{\mathtt{end}}[\mathtt{r}-1]$ . Let  $w_0$  be the Hamming weight of  $\mathtt{c}_{\mathtt{start}}$  (i.e. the number of active bits in  $\mathtt{c}_{\mathtt{start}}$ ) and let  $w_1$  be the Hamming weight of  $M(\mathtt{c}_{\mathtt{end}})$ , where M is the matrix used in MixColumns. Finally denote by  $P_k$ , the probability of the round k, for  $0 \le k < r$ . The probability of the r-round trail, that we will call from now on core trail, is then given by  $P_0 \times P_1 \times \cdots \times P_{r-1}$ .

Extending the core trail. To build our attack, we need to choose an r-round trail that will be extended one round backwards and half a round forwards as shown in Figure 3. In this section, we describe the criteria that we used to select an r-round trail that is likely to result in a good (r+1.5)-round trail. The resulting (r+1.5)-round trail must have good probability, but also needs to be

adapted to our key recovery step. In particular, as we will argue in detail in Section 4, it is important to have differentials that will allow for efficient sieving in the plaintext. In particular, it is desirable that the (r + 1.5)-round trail we construct has a sufficient number of inactive rows on the plaintext.

First, as described above, we need to make sure that the r-round trail selected leads to a (r+1.5)-round trail with good probability. For a r-round trail, the probability of the resulting (r+1.5)-round trail can be upper-bounded by  $2^{-(w_0+1)\times 3}\times P_0\times P_1\times \cdots \times P_{r-1}\times 2^{-w_1\times 3}$ . Indeed, if  $w_0$  is the Hamming weight of  $c_{\mathtt{start}}$ , then by computing backwards one round there will be at least  $w_0+1$  active S-boxes. As the highest probability transition through an S-box has probability  $2^{-3}$ , the highest possible probability of this prepended round will be  $2^{-(w_0+1)\times 3}$ . In the same way, if  $w_1$  is the Hamming weight of  $M(c_{\mathtt{end}})$ , then there will be exactly  $w_1$  active S-boxes through the first S-box layer of the next round. Thus, the probability of the appended half round will be at most  $2^{-w_1\times 3}$ . We generated all possible r-round core trails following the procedure described above and kept the ones providing high estimated probabilities.


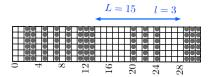


Fig. 3. Generating (r+1.5)-round trails from core r-round trails and extending them to mount (r+3)-round attacks on SPEEDY.

Second, we want the r-round trail selected to lead to a (r+1.5)-round trail that has a significant number of inactive rows on the plaintext in order for the sieving step to be efficient. First, consider the initial state of the r-round trail. The rows that are active in this state are exactly the rows that will be active in the state that follows the first SC operation in round 0 of the (r+1.5)-round trail. To achieve better sieving, we want the transition from this state through  $SC^{-1} \circ SB^{-1}$  to lead to an initial state of the (r+1.5)-round trail that has low Hamming weight. To achieve this, not only the number of active rows but also the way those are distributed inside this state play a role for the efficiency of the sieving procedure. Let L be the size of a block of consecutive rows, where all rows are non-active except for l out of them. An example of such a state is shown below with L=15 and l=3.



Large values of L combined with small values of l naturally lead to better complexities. Indeed, we can carefully control the l active rows with some probability at a given cost. By doing so, we can generate a number of inactive rows in the plaintext as high as L-5-l, thus leading to a sieving of  $2^{-[(L-5-l)]\times 6}$ .

Using the above criteria, we selected an r-round trail, which we then extended in two ways, starting first by appending a round backwards. This led to an (r+1)-round trail. Then, to further improve the probability of our trail (r+1)-round trail, we relied on the technique of multiple differentials.

#### 3.4 Multiple differentials

The technique of multiple differentials consists in considering multiple (r+1)-round differential trails that all have the same input and output difference. To make the description of our technique simpler, we will describe how we built our multiple differentials in the case of our 7-round attack. In this case, r=4. For our 7-round attack, the chosen 4-round core trail is the one displayed in red in Figure 4. This trail has probability  $2^{-161.15}$ . As shown in Figure 4, we extended it by one round backwards and obtained a 5-round trail of probability  $p_{main} = 2^{-170.56}$ . We call this trail the main trail. Note that it is possible to extend the 4-round core trail backwards with probability  $2^{-6}$  for one round. However, this propagation, due to the diffusion properties of the inverse MixColumns transformation would lead to a column with 19 active bits (see Section 3.2). Such a scenario would have complicated the key-recovery phase and was not retained.

We limited our search to trails with probability smaller or equal to  $p_{max} = p_{main} \times 2^{-25}$ . Our new trails must thus verify that

• their input difference is such that the bits of coordinate

$$(i, j) \in \{2, 3, 4, 7, 8, 10, 12, 14, 16, 17, 18, 25, 27, 29\} \times \{1\}$$

are active, whilst the other bits are inactive in the first state of Figure 4;

• their output difference is such the bits of coordinate

$$(i, j) \in \{1, 15, 16, 19, 21, 25, 31\} \times \{3\}$$

are active, whilst the other bits are inactive in the second state surrounded by red in Figure 4.

To build our new trails, we rely on an algorithm that operates round by round.

Initial round. We start by building a list of potential initial one-round trails. We denote the initial state by st[0], the state after the application of MC by st[1], and so on so forth as we did when constructing our one-round trails. We construct our initial one-round trails in a similar fashion to the way we constructed the one-round trails used to build our main trail. More precisely, we want our potential initial one-round trails to satisfy the following conditions:

- st[0] verifies the input condition;
- st[5] has a single active column  $c_5$  such that  $(c_5, M(c_5)) \in T$ ;
- st[2] has at most two active bits per row.

In order to make the search more efficient, we added constraints on these initial round trails' probability and Hamming weight, using the fact that (st[0], st[6]) must belong to a larger 5-round trail such that the probability of this larger trail is at most  $p_{max}$ . We will not describe these constraints in detail as they are very similar to previous techniques we used to build trails of reasonable probability. We obtained 6 potential initial round trails. Because of the second condition above, these new trails can be chained to our previously computed one-round trails. This property will be used to build our multiples.

Chaining the initial round. In order to find trails that satisfy our truncated differential constraints, we must now chain the potential initial round trails to the previously computed one-round trails. We do so in two steps in order for the chaining to be computationally feasible.

- 1. We chain the 2-round trails pre-computed to the potential initial one-round trails to form potential initial three-round trails. We get 8049 such 3-round trails.
- 2. We chain these potential initial 3-round trails to the previously computed 2-round trails to obtain 5-round trails.

We found 409 5-round trails that matched all our criteria. By adding their corresponding probabilities, we found a final probability of  $2^{-169.95}$ . As one can notice, using multiple differentials allows to improve the probability of the r-round differential, but this improvement is not as important as one would have expected by the number of found trails. This is due to the fact that all of the additional trails found had unfortunately quite bad probabilities compared to the main one.

**5.5-round differential trail** We describe now the 5.5-round differential trail we used to attack SPEEDY-7-192 in the following section. This trail is depicted in Figure 4.

As stated before, the 5-round trail has probability  $2^{-170.56}$ , which is improved to  $2^{-169.95}$  by using multiple trails. We then extended this differential 0.5 round forwards. For this step we followed a particular approach. To go through the last S-box layer of the distinguisher part (see the before last state of Figure 4) an attacker has several choices. One extreme would be to fix to some concrete output

value the transitions through all active S-boxes. This comes at a cost of a certain probability, but if we choose the transitions carefully we can guarantee very few active rows on the ciphertext. The other extreme is to consider truncated output differences for all the active S-boxes of this state. Thus the transition through the SubBox layer happens with probability 1, but almost all rows will be active in the output leading to very large structures of ciphertexts. What we decided to do is a trade-off between these two scenarios. More precisely, we decided to fix the transition  $0x4 \rightarrow 0x10$  for the active S-boxes of rows 5, 11 and 19 and to allow more transitions for the S-boxes of rows 0 and 28. The choice of these two rows comes from the fact that after the SC operation, these two S-boxes activate some common rows. Our goal was to activate at most 7 rows after the SC operation (last state of Figure 4) and for this we computed the highest probability to have at most 4 rows active between rows 23 and 31 and also row 0 after SC. We exhausted all possible configurations and we found the best one to be the one having the rows 24, 27, 28 and 31 active after SC. One possibility for this was to force the output difference of the S-box of row 0 to be of the form (0,\*,0,0,\*,0) and the output difference of the S-box of row 28 to be of the form (\*,\*,0,0,\*,0), where \* means that the corresponding bit is potentially active. The probability then to start from any difference of the above form in rows 0 and 28 and to activate at most the rows 24, 27, 28 and 31 after the SC is  $2^{-3.41}$ . This fact, together with the probability of  $2^{-3.41}$  for the transition 0x4 $\rightarrow$  0x10 for the other three active rows, gives a total probability of  $2^{-13.64}$ .

To summarize, as can be seen from Figure 4, our 5.5-round trail has then a total probability of

 $2^{-169.95} \times 2^{-13.64} = 2^{-183.59}$ .

#### 4 Attack on SPEEDY-7-192

SPEEDY-7-192 is the variant of the SPEEDY family suggested for applications where a security of 192 bits is needed. We show in this section, by using the techniques and ideas introduced earlier, how to recover the secret key of this version with less than  $2^{192}$  encryptions. In addition, we will propose two ideas that will allow us to optimize the complexity of the attack: one, already used for instance in [11], is to not consider the rounds as blocks regarding their treatment with respect to the differential distinguisher or the truncated part, but include some row transitions in the differential and let the rest go as truncated in the same round which we will apply in the input and output of the attack; the other is to consider the detailed equations over two rounds with merging techniques that will allow us to optimize the complexity of the key guessing part.

Our attack has a data complexity of  $2^{187.28}$ , a time complexity of  $2^{187.84}$  and a memory complexity of  $2^{42}$  and contradicts thus the designers' security claim for this variant, as has been acknowledged by them. More importantly, this cryptanalysis highlights that the security margin for this variant was overestimated. Our attack uses the differential found with the ideas from Section 2 and the implemented method described in Section 3.3. As described before, the

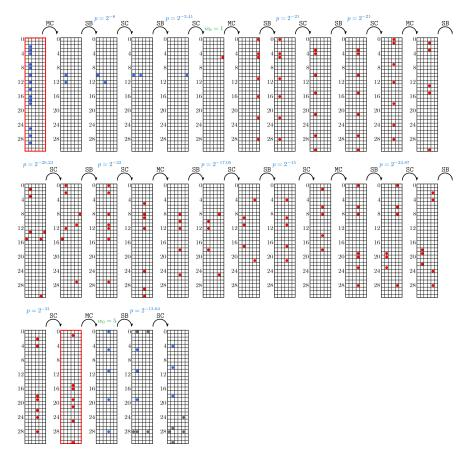


Fig. 4. 5.5-round differential trail used to attack SPEEDY-7-192. The red part corresponds to the 4-round core trail, while the blue part corresponds to the 1.5-round extension. Grey bits are bits with unknown difference. The two states surrounded in red are the starting and final states of the multiple differentials considered.

main differential trail depicted in Figure 4 covers 5.5 rounds and its probability, when taken together with its associated multiple trails described in Section 3.4, is  $2^{183.59}$ . The trail of Figure 4 can then be extended one round backwards and half a round forwards as shown in Figure 5, to finally cover 7 rounds. This fact contradicts a particular statement of the designers that wrote that a one-round security margin for the key-recovery part should be sufficient.

### 4.1 Trade-off between differential probability and efficient sieving

Our attack is performed in the decryption direction. The first step is to generate a number of relevant ciphertexts to implement the attack. If we impose no extra condition on the extension of the distinguisher to the plaintexts ( $\delta_{in} \to D_{in}$  as

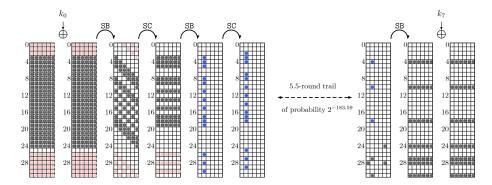


Fig. 5. Key recovery part of the 7-round attack against SPEEDY-7-192

denoted in Figure 1) then  $D_{in}$  will have all but one rows active (see Figure 4). This would lead to a very limited sieving and would thus leave us with too many potential pairs on which to perform the key recovery. For this reason, we propose a first improvement. This improvement consists in restricting the permitted transitions through the second S-box layer of Round 0. More precisely, the condition is that the three active bits in rows 26, 28 and 30 after the second S-box only generate a maximum of three active rows in the plaintext state (among rows 26 to 31 and among rows 0 to 2). This condition allows to have 7 inactive rows (instead of 1 before) in the plaintext state at the cost of decreasing the overall differential probability. We denote by  $P_{in}$  the probability that it is verified. As we show next, since this probability is relatively high, the impact on the overall differential probability is limited.

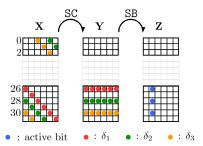


Fig. 6. Transition of rows 26, 28 and 30 through the inverse of the second SB of round 0.

To compute  $P_{in}$ , we start with the state  $\mathbf{Z}$ , corresponding to the state after the second S-box application of Round 0, where the rows 26, 28 and 30 all have an active difference of 010000. Therefore, on the state  $\mathbf{Y}$ , we consider differences  $\delta_1, \delta_2, \delta_3$  that propagate to 010000 through the S-box layer with probability  $\mathbb{P}(\delta_1), \mathbb{P}(\delta_2), \mathbb{P}(\delta_3)$  respectively. Propagating backwards through SC, we obtain  $\mathbf{X}_{\delta_1,\delta_2,\delta_3} = \mathrm{SC}^{-1}(\mathbf{Y}_{\delta_1,\delta_2,\delta_3})$ . We are interested in states  $\mathbf{X}_{\delta_1,\delta_2,\delta_3}$  that have at

most three nonzero rows among rows 26 to 31 and among rows 0 to 2. We define the function  $\mathbb{1}_3$  as follows:

$$\mathbb{1}_3(\mathbf{X}_{\delta_1,\delta_2,\delta_3}) = \begin{cases} 0 \text{ if } \mathbf{X}_{\delta_1,\delta_2,\delta_3} \text{has more than 3 nonzero rows} \\ 1 \text{ else.} \end{cases}$$

The overall probability for the transition is given by the formula

$$P_{in} = \int_{\delta_1, \delta_2, \delta_3} \mathbb{1}_3(\mathbf{X}_{\delta_1, \delta_2, \delta_3}) \mathbb{P}(\delta_1) \mathbb{P}(\delta_2) \mathbb{P}(\delta_3).$$

The obtained probability is  $P_{in} = 2^{-2.69}$ . We take this probability into account as part of the overall probability of the differential distinguisher, which now becomes  $2^{p^*} = 2^{-(183.59+2.69)} = 2^{-186.28}$ . Note that only 78 (instead of  $\binom{9}{3} = 84$ ) difference patterns are possible in the plaintext. These patterns are provided as supplementary material.

#### 4.2 Data generation

We build the data required for our attack in the decryption direction. Since there are 7 active rows on the ciphertexts, the size of each structure is  $2^{7\times 6}=2^{42}$ . By following now the notations introduced in Section 2, we build  $2^s$  structures of size  $2^{42}$  each, such that  $2^{s+42}$  equals  $2^{186\cdot 28+1}$ . This implies that there are  $2^s=2^{145\cdot 28}$  structures and  $2^{145\cdot 28+2\cdot 42-1}=2^{228\cdot 28}$  potential pairs. The cost of the data generation is  $2^{187\cdot 28}C_E$ , where  $C_E$  is the cost of one encryption and can be estimated as 6\*(1+6+6+6)+1+6+6=128 bit-operations. Indeed, MC, SB are 6 bit-operations, the cost of AK is 1, and all these transformations can be applied in parallel.

#### 4.3 Sieving of the pairs

Performing the key-recovery step on all 2<sup>228.28</sup> pairs would exceed the complexity of the exhaustive search. Therefore, we will start with a sieving step to eliminate pairs that cannot have followed the differential. This sieving is done by looking at the differences in the plaintext. As can be seen from Figure 5, the 'good' plaintext pairs have a zero-difference in row 25 as well as 6 inactive rows among rows 26 to 31 and 0 to 2. The sieving will be performed on both the inactive and the active rows.

*Inactive rows*. Each inactive row represents a 6-bit filter. We consider each of the 78 possible difference pattern in the plaintext. For each pattern, since there are 7 inactive rows at the input, the sieving obtained from these rows is  $2^{-42}$ .

Active rows [3-24]. We can proceed to a sieving on each of these 22 active rows by taking into account the first S-box layer of Round 0. To make this step clear, we start by explaining the sieve on row 6. As can be seen from Figure 5, to follow the differential, a plaintext pair should generate after the application

of the S-box a truncated difference of the form (0,\*,\*,\*,0,0). By looking at the DDT of SPEEDY's S-box, we see that the input differences 0x16, 0x2d and 0x3c never propagate to an output difference of the form (0,\*,\*,\*,0,0). Thus, any pair with one of those three plaintext differences at row 0 can be sieved out. This gives us a filter of  $log_2(61/64) = 0.07$ , as shown in Table 5. The filters for the other active rows are computed similarly and are reported in Table 5.

row	filter	row	filter	row	filter	row	filter
3	0.42	9	0.02	15	0.09	21	0.07
4	0.48	10	0.05	16	0.07	22	0.17
5	0.07	11	0.07	17	0.09	23	0.51
6	0.07	12	0.12	18	0	24	1.42
7	0.07	13	0.02	19	0.02		
8	0	14	0.07	20	0		
	<u> </u>	t	otal fi	lter	3.9		<u> </u>

**Table 5.** Sieving in the active rows [3-24] of the plaintext.

Considering the 78 different patterns in the rows [26-31] and [0-2]. Recall that there are in total 78 possible patterns pat, and each one corresponds to a subset of exactly 3 active rows among rows 26 to 31 and 0 to 2 in the plaintext. We start from the difference (0,1,0,0,0,0) on the rows 26, 28 and 30 after the second S-box of Round 0. Then we propagate this difference backwards through the two S-box layers of Round 0 and discard all the differences that do not follow the pattern considered. The number of possible differences on the plaintext allows us to filter  $2^{-f_{pat}} = \frac{\#\text{Possible differences}}{2^{3\cdot6}}$  (see Appendix B for the 78 possible values of  $f_{pat}$ ).

Summarizing the sieving step. For a pattern pat, the sieving corresponding to the inactive rows is  $2^{-42}$  while the one on the active rows is  $2^{-3.9} \cdot 2^{-f_{pat}}$ . Thus, the total number of potential pairs for the key recovery step is

$$\sum_{pat} 2^{228.28-45.9-f_{pat}} = 2^{182.38} \sum_{pat} 2^{-f_{pat}} = 2^{186.42}.$$

This sieving step is the reason why we decided to perform the attack in the decryption direction. Indeed, using the 78 patterns in initial structures would have further increased the complexity.

#### 4.4 Recovering the key

In this section, we describe our improved key recovery step. The key recovery algorithm is performed for each pair on the fly. As explained in the last section,

the total number of pairs we will try in this step is  $2^{186.42}$ . For each pair, we check whether there exists a key that allows the pair to follow the differential. If not, the pair is discarded. Otherwise, as we will show, we obtain a partial key on which all bits are determined but a small number  $n_l$  which is equal to 8 on average. For each of the remaining pairs and associated partial key, we then try exhaustively all possible  $2^{n_l}$  keys. For each pair, the key recovery is divided into three stages which can be summarized as follows. First, we determine bits of the last subkey  $k_7$  using the fact that if the pair follows the trail, then it must belong to  $\delta_{out}$  before the last SB application. Since the key schedule of SPEEDY consists simply in a permutation of the key bits, this in turn constrains the bits of  $k_0$ . Second, we determine more bits of  $k_0$  using the fact that the pair must belong to  $\delta_{in}$ . Lastly, we determine a few extra key bits using the penultimate S-box application (first S-box application of the last round).

Stage 1 - Last subkey addition  $(k_7)$ . For each pair, we start by determining several bits of  $k_7$ . As can be seen from Figure 5, the ciphertext pairs are active on the rows [4,10,18,24,27,28,31]. For the rows [4,10,18,27,31] (respectively row 24), we want the partial key to be such that these rows satisfy the differential (0,1,0,0,0,0) (respectively (0,0,0,0,1,0)) before the last SB application. For each pair, this determines  $6 \times 6 = 36$  key bits on average. The case of row 28 is only slightly different. If active, there are  $2^6$  possibilities for the six key bits, but 4 different patterns are possible before SB. A correct pattern is thus reached with probability  $2^{-4}$ . The row 28 can thus determine 6 additional key bits at the cost of  $2^2$  guesses on average. This stage thus allows us to determine up to 42 key bits at the cost of  $2^2$  guesses. In Table 6, we detail which key bits of the master key are fixed after determining the value of  $k_7$  on the rows corresponding to one of the 7 active rows in the ciphertext.

row							row						
4	145	8	63	118	173	36	27	55	110	165	28	83	138
10	13	68	123	178	41	96	28	1	56	111	166	29	84
18	157	20	75	130	185	48	31	31	86	141	4	59	114
24	25	80	135	190	53	108							

**Table 6.** Guessed master key bits from the subkey  $k_7$ . Each row corresponds to one of the 7 active rows of the ciphertexts.

About the potentially active ciphertext rows. For the sake of simplicity, we consider in this analysis that the four ciphertext rows [24,27,28,31] are active, as it simplifies the key guessing procedure. In fact, we could just discard the pairs that do not verify this, leaving us with  $2^{24+24-1}-2^{47-6}\approx 2^{46.91}$  pairs for the partial structure on 4 lines instead of  $2^{47}$ , but with a higher probability of

reaching a good difference before the penultimate SB. In practice, there is no need to discard this data. It can also be treated with similar methods to the one presented here. Although these methods are slightly more expensive than the one presented here as a few more key bits might have to be partially guessed, they are used to handle a very small proportion of data. Thus, the difference in the cost will be negligible. We thus limit our explanations to the predominant case, with all the rows active. We allow rows [4,10,18] to be non active. For each of these rows, this gives on average a probability of  $2^{-6}$  of having a difference that can match the required one (including the 0 difference). Thus, on average, only one 6-bit key word leads to the desired difference.

Stage 2 - First subkey addition  $(k_0)$  We now focus on the addition of the first subkey  $k_0$ . This key recovery stage is performed row by row, and the order in which each row is treated is important in order to keep our time complexity as low as possible. For each row, we will use available information from both SubBox layers of Round 0 to determine more triplets of possible pairs and associated key. Table 7 helps us understand how to exploit the first S-box of Round 0 for rows  $[3, \ldots, 24]$ . Recall that these rows are active rows in the plaintext and that they allowed us to perform a specific sieving given in Section 4.3. For each row, Table 7 provides the following information:

- Key determined gives the number of key bits already determined during Stage 1 (i.e. with subkey  $k_7$ ).
- Key left gives the number of key bits that remain to be determined for this row (note that the sum of Key determined and Key left is always 6).
- Differential Filter gives the value of the filter that was applied during the sieving step to each pair.
- Fixed bits gives the amount of inactive bits after the first SubBox layer.
- First S-box Cost gives the overall cost in bits for a given row to check the propagation through the first SubBox. Since one can precompute the valid pairs of values and associated partial keys for each row, this cost is equal to (Key left + Differential filter - Fixed bits) rather than Key left. For each row and for each key, the probability that they satisfy the differential is 2<sup>Differential filter-Fixed bits</sup>. In particular, for rows where the value of First S-box Cost is negative, then for each pair, there exists a key that satisfies the differential with probability < 1. Such rows allow us to discard more pairs.

Since row 25 is inactive, it does not provide any information about  $k_0$  through the first SB. For the sake of simplicity, we do not analyze how to exploit the rows 0 to 2 and 26 to 31. This could have been done by looking at the case of each specific pattern, but it wouldn't have significantly improved the attack whilst considerably lengthening the description of the key recovery step.

To perform the key recovery, we will also look into the propagation through the second S-box. More precisely, we will use the conditions set on the rows [3,4,5,8,9,11,13,15,17,18,19] after the application of the second S-box to

							ı		T		I
row							Key	"	Differential		
							determined	left	Filter	bits	S-box Cost
0	0	1	2	3	4	5	2	4	*	*	*
1	6	7	8	9	10	11	1	5	*	*	*
2	12	13	14	15	16	17	1	5	*	*	*
3	18	19	20	21	22	23	1	5	0.42	4	1.42
4	24	25	26	27	28	29	3	3	0.48	4	-0.52
5	30	31	32	33	34	35	1	5	0.07	3	2.07
6	36	37	38	39	40	41	2	4	0.07	3	1.07
7	42	43	44	45	46	47	0	6	0.07	3	3.07
8	48	49	50	51	52	53	2	4	0	2	2
9	54	55	56	57	58	59	3	3	0.02	2	1.02
10	60	61	62	63	64	65	1	5	0.05	3	2.05
11	66	67	68	69	70	71	1	5	0.07	3	2.07
12	72	73	74	75	76	77	1	5	0.12	3	2.12
13	78	79	80	81	82	83	2	4	0.02	2	2.02
14	84	85	86	87	88	89	2	4	0.07	3	1.07
15	90	91	92	93	94	95	0	6	0.09	3	3.09
16	96	97	98	99	100	101	1	5	0.07	3	2.07
17	102	103	104	105	106	107	0	6	0.09	3	3.09
18	108	109	110	111	112	113	3	3	0	2	1
19	114	115	116	117	118	119	2	4	0.02	2	2.02
20	120	121	122	123	124	125	1	5	0	2	3
21	126	127	128	129	130	131	1	5	0.07	3	2.07
22	132	133	134	135	136	137	1	5	0.17	3	2.17
23	138	139	140	141	142	143	2	4	0.51	4	0.51
24	144	145	146	147	148	149	1	5	1.42	5	1.42
25	150	151	152	153	154	155	0	6	*	*	*
26	156	157	158	159	160	161	1	5	*	*	*
27	162	163	164	165	166	167	2	4	*	*	*
28	168	169	170	171	172	173	1	5	*	*	*
29	174	175	176	177	178	179	1	5	*	*	*
30	180	181	182	183	184	185	1	5	*	*	*
31	186	187	188	189	190	191	1	5	*	*	*

Table 7. This table represents the information used for efficiently solving the keyrecovery part of the attack. Each line in the table is associated to the same row in
the state. The column Key determined indicates how many bits are already known
from Stage 1 (those bits are depicted in red), and Key left is the number of bits that
remains to be known. Fixed bits represents the number of inactive bits after the first
SB of Round 0 and that therefore can be used to perform a sieving on the candidate
keys. The cost is the difference between the previous values, and the second filter
denotes the active rows in the second SB, as they will provide an additional filtering to
produce the fixed output difference.

sieve the pairs. At the output of the second S-box, these rows must have the exact difference (0,1,0,0,0,0). This provides us with a  $2^{-6}$  filter, but it is not straightforward how to exploit it. Indeed, because of the SC step, each row at the output of the second S-box layer depends on 6 rows at the output of the first S-box layer. It thus seems that in order to get a  $2^{-6}$  filter, one first has to guess 6 rows of  $k_7$ , which is very costly. However, we use several improved techniques in order to get filters without having to guess too many rows before the first S-box step. We describe these techniques through an example which can be found in the paragraph dedicated to the rows [18,19,22,21,23] below. We now describe in detail the first three steps of Stage 2. Table 8 sums up the rest of Stage 2.

Rows [4]. We start by considering row 4. This row allows us to perform a filter of -0.52 at the first S-box level of Round 0.

Rows [18,19,20,21,23]. We next consider the rows 18,19,20,21 and 23. To understand why these rows are the next ones we consider, one must take into account the second S-box transition. Indeed, consider the rows [17,18,19] after the second S-box transition. These three rows are active, and must thus have the exact difference (0,1,0,0,0,0). Since these rows are positioned next to each other, one does not need to guess  $3 \times 6 = 18$  rows at the input of the first S-box, but only 8, namely the rows [17,18,...,24]. Further, we show that to get a filter, one does not need to guess all of the 8 rows on which the rows [17,18,19] after the second S-box transition depend. We start by precomputing all the pairs of values that are in the codomain of the function

$$a, b, c, d, e, f \mapsto (S^{-1}(a, b, c, d, e, f), S^{-1}(a, b, c, d, e \oplus 1, f))$$

and store them in a table of size  $2^6$ . We can thus build precomputed table of size 2<sup>18</sup> which contains all possible valid values of rows [17,18,19] at the entry the second S-box layer. We guess the rows [18.19.20.21.23] at the entry of the first S-box. In total, 13 bits of the rows [18,19,22,21,23] later impact the rows [17,18,19] at the entry of the second S-box. There are thus  $2^{26}$  possible pairs of values for these bits, whilst in total, the table contains 2<sup>18</sup> possible pairs that verify the condition at the output of the S-box on the rows [17,18,19]. This thus results in a  $2^{-8}$  filter. More precisely each pair matches a pre-computed valid pair in the table of size  $2^{18}$  with probability  $2^{-8}$ . In particular, whenever a pair is not discarded, the rows [17,18,19] before the second S-box are completely determined. This will allow us to filter more pairs as we guess more rows in the plaintext which impact the value of the rows [17,18,19] before the second S-box. The guess of rows 18,19,21 and 23 can be done with merging techniques developed in [14] resulting in a reduction of the guessing cost from  $2^{2.02+2.07+1+0.51+2.17} = 2^{7.77}$  to  $2^{4.09} + 2^{3.68} + 2^{7.77-8} = 2^{4.94}$ , or else can be more efficiently performed with small precomputations regarding these partial transitions with a cost for each step given by the number of remaining solutions, so  $2^{7.77-8} = 2^{-0.23}$  in this example.

Row 24. The next step consists in guessing row 24. As we have described previously, for the pairs that have not been discarded yet, the three rows [17,18,19] before the second S-box are fixed. Two bits of row 24 later impact the value of these rows. Thus, we obtain an extra  $2^{-2}$  filter. Therefore, as can be seen from Table 7 we obtain a partial guessing cost of  $2^{1.42}$  and a partial data cost of  $2^{-0.58}$ .

The next steps of the key recovery are described in Table 8. This table must to be read from top to bottom. Its columns provide the following informations:

- Row guessed at the input. This column displays the coordinate of the row guessed. The column considered first is at the top and the last one is at the bottom.
- Partial guessing cost. This column displays the cost of guessing each row and checking that the first S-box transition is valid (See Table 7).
- Partial data filter. For each row, this column displays the log of the probability that a valid partial key exists for each pair, taking into account the filter provided by the constraints after the second S-box. This column provides information on the evolution of the data after guessing each row (or group of rows). For a (group of) row(s), if the entry on this column is -x, then the number of pairs remaining after handling this (these) column(s) is multiplied by  $2^{-x}$ .
- Row determined at second S-box. This column displays the second S-box rows that are fully determined after a given guess.

The complexity of the key recovery so far is given by the formula

$$\left[ 2^{186.42 + 2} 2^{-0.52} (2^{4.94} + 2^{-0.23} (2^{1.42} + 2^{-0.58} (2^3 + 2^{-3} (\cdots (2^{1.42} + 2^{0.58}))))) \right] 2^{-7} C_E$$

$$= 2^{186.15} C_E$$

and there are  $2^{168.3}$  remaining pairs.

Stage 3 - Back to  $k_7$  using the penultimate S-box. For the remaining key bits, we will go back to  $k_7$  and study the penultimate S-box. A similar approach to the second S-box is applied here: instead of using the second S-box transition to perform a guess and filter approach, the penultimate S-box is used. For each row of  $k_7$ , Table 9 shows which bits of the master key still need to be guessed (the bits in black). For each pair, we wish to find partial keys such that they lead to the difference 000100 before the first S-box of the last round on rows [0,5,11,19,31]. For each of these rows, Table 10 displays which rows of  $k_7$  need to be guessed in order to check the transition to 000100 before the first S-box of the last round. More precisely, it provides the following information.

- Row considered. This column displays the coordinate of the row before the first S-box of the last round which will be used to filter the right key guesses.
- Involved rows of  $k_7$ . This column displays which rows of  $k_7$  must be guessed in order to check the condition on the row considered before the first S-box of the last round.

Row guessed	Partial guessing	Partial data	Row determined
at the input	cost	filter	at second S-box
4	-0.52	-0.52	
18,19,22,21,23	4.9	-0.23	17,18,19
24	1.42	-0.58	
20	3	-3	15
17	3.09	-0.91	
16	2.07	0.07	13
15	3.09	-0.91	
14	1.07	-0.93	11
13	2.02	-1.98	
11	2.07	0.07	9
12	2.12	-1.88	8
9	1	-3	
10	2.05	-1.95	
8	2	0	5
6	1.07	-0.93	3
5	2.07	-1.93	
7	3.07	-0.93	
3	1.42	-0.58	

Table 8. Description of Stage 2 of the key recovery.

- Number of missing bits. This columns displays the number of bits in the involved rows of  $k_7$  that have not yet been determined.

For each remaining pair and for each of these five transitions, we recover the key bits that allow this transition and put them in tabs. By merging them, we then recover the pairs and associated partial keys that allow the whole state transition. After this step, only the key bits [15,16,152,153,159,180,187,188] are left to determine. This is done by guessing them. The complexity associated to this step is

$$2^{168.3}(2^8 + 2^8 + 2^9 + 2^{10} + 2^{10} + 2^{11}(1 + 2^8)) = 2^{180.31}C_E.$$

Complexity summary. The final time complexity of our attack is

$$\mathcal{T} = 2^{187.28}C_E + 2^{179.42}C_E + 2^{186.15}C_E + 2^{180.31}C_E = 2^{187.84}C_E$$

#### 5 Discussion and conclusion

We presented in this work an attack on SPEEDY-7-192 that fully breaks this variant of the SPEEDY family of ciphers. In parallel, we could also build attacks on other variants, even if our attacks on these smaller-round versions do not

row							Key	row							Key
							left								left
0	169	32	87	142	5	60	2	16	73	128	183	46	101	156	2
1	115	170	33	88	143	6	2	17	19	74	129	184	47	102	1
2	61	116	171	34	89	144	1	18	157	20	75	130	185	48	0
3	7	62	117	172	35	90	2	19	103	158	21	76	131	186	2
4	145	8	63	118	173	36	0	20	49	104	159	22	77	132	1
5	91	146	9	64	119	174	2	21	187	50	105	160	23	78	1
6	37	92	147	10	65	120	1	22	133	188	51	106	161	24	1
7	175	38	93	148	11	66	2	23	79	134	189	52	107	162	2
8	121	176	39	94	149	12	2	24	25	80	135	190	53	108	0
9	67	122	177	40	95	150	2	25	163	26	81	136	191	54	2
10	13	68	123	178	41	96	0	26	109	164	27	82	137	0	2
11	151	14	69	124	179	42	3	27	55	110	165	28	83	138	0
12	97	152	15	70	125	180	3	28	1	56	111	166	29	84	2
13	43	98	153	16	71	126	2	29	139	2	57	112	167	30	2
14	181	44	99	154	17	72	3	30	85	140	3	58	113	168	2
15	127	182	45	100	155	18	2	31	31	86	141	4	59	114	0

**Table 9.** In red, the master key bits that have already been determined. In black, the bits that still need to be determined.

Row	Involved rows	Number of
considered	of $k_7$	missing bits
0	27,28,29,30,31,0	8
5	0,1,2,3,4,5	9
11	6,7,8,9,10,11	10
19	14,15,16,17,18,19	10
31	23,24,25,26,27,28	8

**Table 10.** Description of Stage 3 of the key recovery.

contradict the corresponding security claims. For completeness we provide a summary of these attacks, that are at the best of our knowledge the best known attacks on these versions.

SPEEDY-5-192. Following the trail depicted in Figure 7 and its associated multiple differential probability of  $2^{104.02}$ , computed as explained in Section 3.4, we can build a differential attack on 5 rounds, very similar to the 7-round one. We just need to take into account the new parameters. Note that the complexity for the key recovery is extrapolated from the 7 round version, since the first round is the same and we have the same amount of key bits, we expect similar complexity for the first part of the key recovery. Regarding 5 rounds the new complexity is given by (with  $C_E = 2^{6.47}$  here):

$$\mathcal{T} = 2^{107.71}C_E + 2^{100.38}C_E + 2^{105.38}C_E + 2^{86.85}C_E \approx 2^{107.98}C_E,$$

a data complexity of  $2^{107.71}$  and a memory complexity of  $2^{42}$ . The authors stated that this version should achieve 128-bit security when data complexity is limited to  $2^{64}$ . Therefore, due to the data limitation, our attack does not contradict the security claim of the designers but still represents the best known attack against SPEEDY-5-192.

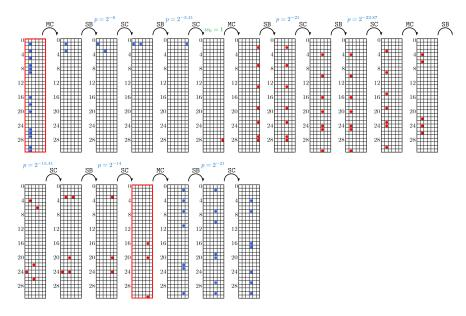


Fig. 7. 3.5-round differential trail used to attack SPEEDY-5-192. The red part corresponds to the 2-round core trail, while the blue part corresponds to the 1.5-round extension.

SPEEDY-6-192. For 5.5 and 6 rounds we can use the trail depicted in Figure 7 with multiple differential probability of  $2^{125.41}$  and  $2^{149.28}$  respectively. We take into account the new parameters and the complexities are (with  $C_E^{5.5}=2^{6.67}$  and  $C_E^6=2^{6.75}$ ):

$$\mathcal{T}_6 = 2^{152.97} C_E + 2^{145.36} C_E + 2^{150.36} C_E + 2^{132.36} \approx 2^{153.19} C_E,$$

and data complexity given by the first term and still a memory complexity of  $2^{42}$ . We can do similar computations for 5.5 rounds to obtain  $\mathcal{T}_{5.5} = 2^{129.34}C_E$  with the same memory complexity and a data of  $2^{129.1}$ . To the best of our knowledge, our results are the best known attacks on SPEEDY and represent a significant gain over previous results.

*Open problems.* We believe, as a future research, that it would be interesting to develop different algorithmic methods in order to search for higher-probability




Fig. 8. 4.5-round differential trail used to attack SPEEDY-6-192. The red part corresponds to the 3-round core trail, while the blue part corresponds to the 1.5-round extension.

trails for SPEEDY. In parallel, different theoretical but also programming techniques should permit to improve our approach for finding multiple differentials. Being able to find more trails of good probability would greatly increase the complexities of the attacks. In parallel, new tools that would permit to compute propagations through two rows at once with no constraint in the middle part would potentially permit to find better differentials. Finally, we believe that it would be interesting to develop an automatic tool for differential cryptanalysis that could give an approximate of the best attack complexity for certain types of ciphers.

Acknowledgements. This project has received funding from the European Research Council (ERC) under the European Union's Horizon 2020 research and innovation program (grant agreement no. 714294 - acronym QUASYModo). It was also partially supported by the French Agence Nationale de la Recherche through the SWAP project under Contract ANR-21-CE39-0012. We would also like to thank Shahram Rasoolzadeh and Zahra Ahmadian for fruitful discussions and for pointing out an error in our initial analysis.

#### References

1. Banik, S., Bao, Z., Isobe, T., Kubo, H., Liu, F., Minematsu, K., Sakamoto, K., Shibata, N., Shigeri, M.: WARP: Revisiting GFN for lightweight 128-bit block cipher. In: SAC 2020. LNCS, vol. 12804, pp. 535–564. Springer (2020)

- Banik, S., Pandey, S.K., Peyrin, T., Sasaki, Y., Sim, S.M., Todo, Y.: GIFT: A small Present - towards reaching the limit of lightweight encryption. In: CHES 2017. LNCS, vol. 10529, pp. 321–345. Springer (2017)
- Beierle, C., Jean, J., Kölbl, S., Leander, G., Moradi, A., Peyrin, T., Sasaki, Y., Sasdrich, P., Sim, S.M.: The SKINNY family of block ciphers and its low-latency variant MANTIS. In: CRYPTO 2016, Part II. LNCS, vol. 9815, pp. 123–153. Springer (2016)
- Biham, E., Furman, V., Misztal, M., Rijmen, V.: Differential cryptanalysis of Q. In: FSE 2001. LNCS, vol. 2355, pp. 174–186. Springer (2001)
- 5. Biham, E., Shamir, A.: Differential cryptanalysis of DES-like cryptosystems. In: CRYPTO '90. LNCS, vol. 537, pp. 2–21. Springer (1990)
- Biham, E., Shamir, A.: Differential cryptanalysis of Feal and N-Hash. In: EURO-CRYPT '91. LNCS, vol. 547, pp. 1–16. Springer (1991)
- Biham, E., Shamir, A.: Differential cryptanalysis of Snefru, Khafre, REDOC-II, LOKI and Lucifer. In: CRYPTO '91. LNCS, vol. 576, pp. 156–171. Springer (1991)
- 8. Biham, E., Shamir, A.: Differential cryptanalysis of the full 16-round DES. In: CRYPTO '92. LNCS, vol. 740, pp. 487–496. Springer (1992)
- Blondeau, C., Gérard, B.: Multiple differential cryptanalysis: Theory and practice. In: FSE 2011. LNCS, vol. 6733, pp. 35–54. Springer (2011)
- Bogdanov, A., Knudsen, L.R., Leander, G., Paar, C., Poschmann, A., Robshaw, M.J.B., Seurin, Y., Vikkelsoe, C.: PRESENT: an ultra-lightweight block cipher. In: CHES 2007. LNCS, vol. 4727, pp. 450–466. Springer (2007)
- Broll, M., Canale, F., David, N., Flórez-Gutiérrez, A., Leander, G., Naya-Plasencia, M., Todo, Y.: New attacks from old distinguishers improved attacks on serpent. In: CT-RSA 2022. LNCS, vol. 13161, pp. 484–510. Springer (2022)
- 12. Canteaut, A., Duval, S., Leurent, G., Naya-Plasencia, M., Perrin, L., Pornin, T., Schrottenloher, A.: Saturnin: a suite of lightweight symmetric algorithms for post-quantum security. IACR Trans. Symmetric Cryptol. **2020**(S1), 160–207 (2020)
- 13. Canteaut, A., Fuhr, T., Gilbert, H., Naya-Plasencia, M., Reinhard, J.: Multiple differential cryptanalysis of round-reduced PRINCE. In: FSE 2014. LNCS, vol. 8540, pp. 591–610. Springer (2014)
- Canteaut, A., Naya-Plasencia, M., Vayssière, B.: Sieve-in-the-middle: Improved MITM attacks. In: CRYPTO 2013, Part I. LNCS, vol. 8042, pp. 222–240. Springer (2013)
- 15. Choudhuri, A.R., Maitra, S.: Differential cryptanalysis of Salsa and ChaCha—An evaluation with a hybrid model. Cryptology ePrint Archive, Paper 2016/377 (2016), https://eprint.iacr.org/2016/377
- Knellwolf, S., Meier, W., Naya-Plasencia, M.: Conditional differential cryptanalysis of nlfsr-based cryptosystems. In: ASIACRYPT 2010. LNCS, vol. 6477, pp. 130–145. Springer (2010)
- Knudsen, L.R.: Truncated and higher order differentials. In: FSE 1994. LNCS, vol. 1008, pp. 196–211. Springer (1994)
- 18. Leander, G., Moos, T., Moradi, A., Rasoolzadeh, S.: The SPEEDY family of block ciphers engineering an ultra low-latency cipher from gate level for secure processor architectures. IACR Trans. Cryptogr. Hardw. Embed. Syst. **2021**(4), 510–545 (2021)
- Leurent, G.: Improved differential-linear cryptanalysis of 7-round Chaskey with partitioning. In: EUROCRYPT 2016, Part I. LNCS, vol. 9665, pp. 344–371. Springer (2016)
- 20. Naya-Plasencia, M.: How to improve rebound attacks. In: CRYPTO 2011. LNCS, vol. 6841, pp. 188–205. Springer (2011)

- 21. Rohit, R., Sarkar, S.: Cryptanalysis of reduced round SPEEDY. In: AFRICACRYPT 2022. pp. 133–149. LNCS, Springer Nature Switzerland (2022)
- 22. Wang, M.: Differential cryptanalysis of reduced-round PRESENT. In: AFRICACRYPT 2008. LNCS, vol. 5023, pp. 40–49. Springer (2008)

#### A DDT of the SPEEDY S-box

Table 11 describes the Difference Distribution Table (DDT) of the S-box S. The rows correspond to input differences  $\alpha$  and the columns to output differences  $\beta$ . An entry DDT[ $\alpha$ ][ $\beta$ ] provides the number of solutions to the equation:

$$\mathtt{DDT}[\alpha][\beta] = \#\{x \in \mathbb{F}_2^{64} : S(x) \oplus S(x \oplus \alpha) = \beta\}.$$

To ease readability, impossible transitions are represented with a '.'.

## B Top Pattern

We detail here the 78 patterns used for the sieving of the pairs on the plaintext together with the filter  $f_{pat}$  associated. Each vector describes a set of 3 active rows among rows 26 to 31 and among rows 0 and 2. A 1 describes an active row. The leftmost coordinate corresponds to row 26, while the rightmost one to row 2.

```
26 27 28 29 30 31 0
                          1
                                 filter
                                             26 27 28 29 30 31 0
                                                                          filter
    [1, 1, 1, 0, 0, 0, 0, 0, 0]
                                  3.49
                                        40. [0, 0, 1, 0, 1, 0, 0, 1, 0
1.
                                                                           1.34
    [1, 1, 0, 1, 0, 0, 0, 0, 0]
                                  3.30
                                        41. [0, 0, 0, 1, 1, 0, 0, 1, 0
                                                                           1.17
    [1, 1, 0, 0, 1, 0, 0, 0, 0]
                                  2.96
                                        42. [1, 0, 0, 0, 0, 1, 0, 1, 0]
                                                                           2.03
    [1, 0, 1, 0, 1, 0, 0, 0, 0]
                                  2.19
                                        43. [0, 1, 0, 0, 0, 1, 0, 1, 0]
                                                                           3.04
    [0, 1, 1, 0, 1, 0, 0, 0, 0]
                                  3.28
                                        44. [0, 0, 1, 0, 0, 1, 0, 1, 0
                                                                           1.42
    [1, 0, 0, 1, 1, 0, 0, 0, 0
                                  2.02
                                        45. [0, 0, 0, 1, 0, 1, 0, 1, 0
                               1
                                                                           2.25
7.
    [0, 1, 0, 1, 1, 0, 0, 0, 0]
                               ]
                                  3.11
                                        46. [0, 0, 0, 0, 1, 1, 0, 1, 0
                                                                           0.76
    [0, 0, 1, 1, 1, 0, 0, 0, 0]
                                  1.26
                                        47. [1, 0, 0, 0, 0, 0, 1, 1, 0]
                                                                           3.54
    [1, 1, 0, 0, 0, 1, 0, 0, 0
                                        48. [0, 1, 0, 0, 0, 0, 1, 1, 0
                                  2.91
                                                                           3.36
10. [1, 0, 1, 0, 0, 1, 0, 0, 0]
                                  2.37
                                        49. [0, 0, 1, 0, 0, 0, 1, 1, 0]
                                                                           2.15
11. [0, 1, 1, 0, 0, 1, 0, 0, 0]
                                  4.08
                                        50. [0, 0, 0, 1, 0, 0, 1, 1, 0]
                                                                           2.93
12. [1, 0, 0, 1, 0, 1, 0, 0, 0]
                                  2.20
                                        51. [0, 0, 0, 0, 1, 0, 1, 1, 0
                                                                           1.50
13. [0, 1, 0, 1, 0, 1, 0, 0, 0
                                        52. [0, 0, 0, 0, 0, 1, 1, 1, 0
                                                                           2.71
                                  3.90
14. [0, 0, 1, 1, 0, 1, 0, 0, 0]
                                  1.35
                                        53. [1, 0, 1, 0, 0, 0, 0, 0, 1]
                                                                           3.72
15. [1, 0, 0, 0, 1, 1, 0, 0, 0]
                                  1.63
                                        54. [0, 1, 1, 0, 0, 0, 0, 0, 1]
                                                                           4.25
16. [0, 1, 0, 0, 1, 1, 0, 0, 0]
                                  1.90
                                        55. [1, 0, 0, 1, 0, 0, 0, 0, 1]
                                                                           3.53
17. [0, 0, 1, 0, 1, 1, 0, 0, 0]
                                  0.89
                                        56. [0, 1, 0, 1, 0, 0, 0, 0, 1]
                                                                           4.08
                                        57. [0, 0, 1, 1, 0, 0, 0, 0, 1]
18. [0, 0, 0, 1, 1, 1, 0, 0, 0]
                                  0.87
                                                                           3.39
19. [1, 0, 1, 0, 0, 0, 1, 0, 0]
                                  2.67
                                        58. [1, 0, 0, 0, 1, 0, 0, 0, 1]
20. [0, 1, 1, 0, 0, 0, 1, 0, 0]
                                  3.32
                                        59. [0, 1, 0, 0, 1, 0, 0, 0, 1]
                                                                           3.08
21. [1, 0, 0, 1, 0, 0, 1, 0, 0]
                                  2.53
                                        60. [0, 0, 1, 0, 1, 0, 0, 0, 1]
```

$\alpha/\beta$	0	1	2	4	<u> </u>			8						16												3:	2																					_	]
0	64																																																1
1	١.			6 8				4.						8	4		2					2				. 4			2 4				4.	2					4		2				. 2			. 0	
2	١.			4 8				8 4					٠	4	2 (	6.		•						٠		. 4			. 4					2		٠		٠				٠			: :	٠		. 0	
3		٠		. 4				2 6			4 4		٠			. 4	4			:	٠			٠			4		٠.				2.		4.	٠		:					4.		2 2			. 0	
4	١.			. 4			-		_				٠	6		4.										2			. 6				2 .		2 .	٠		4							٠.		2.	. 0	
5 6	·	:								٠	2 :	2.	٠	2	٠ '	42			2. 2.			2 2			4 .	. 2			2 4				. 2	-	. 2		4 .			22				2	. 2		2 2		
7	·			 2 .	. 2				. 2	•	2	. 2		2	2	. 6	2		2. 4.2			. :			2 2		2	٠	2 4	1.	4	2			. 2		4 2 2		2 :	2.	2		2.		. 2 2 .			4 2	
8	:		2				2		1 2	÷		. 4 4.	2	2		. 2			4 2		2		2 2	4	2 2	2 .						2	. 2		. 2	2	2 2	2			2	•	2 2		2 .	4 .	۷.	. 0	
9	١.										4 :					2.		4			4			-		2		4	2		4	2	: :	•		•	. 2			. 2		•		•	, .	2		. 0	
10	1:			. 4								24				2.	-		22	. 4		2		•	: :				2	. 4			: :		: :	•	. 2		2	. 4								. 0	
11				. 4			2			Ċ			4	2	2		-				2		2.	4			Ċ		2 2			. :	22	Ċ		2	2 .	4		4 2		Ċ				Ċ		. 0	
12	١.	4		2.						2	2				2	. 2	2	2	. 4	١.			2.			. 2		2		. 2	٠.		. 2				4 2			. 2	2			4	2 2	. :	2.	. 2	2
13	١.	2		2.				. 2	2 2							. 4		. :	2 6			. 4	1 2	2	. 4			2	4 .		2	. :	2.	4			2.	2				4	. 2			2		4 2	2
14	١.		2	2.			2	2.				. 2	2			. 2	٠.	2	. 2				2.		4.		4		2 .	. 2	٠.	2	2.		4 2			2		. 2	٠.	2	. 4		2 2	. :	2 2	2 0	1
15	١.		2		2	2		2 2	2.	2						. 2	2		. 4	١.	2	2 .		2	. 6	5 2			2 2	2.				2	2 2				4	. 4		. :	2 2	٠.	. 2		. 2	2 2	2
16	۱.			. 8	3 2	4		8 6	δ.					6		4.										. 8	8			-			. 2					2	2									. 0	
17							4								4	. 2				4			2.	2	. 2	2 .				1 4			4.				4.		4	. 2	٠.	4				2	. 2	. 2	
18		٠			2		٠			2				2	2	. 2	6		. 2			2 4							. 4				4 4	. :	2 4		٠.		. :	2.					. 2	:		. 0	
19		٠					٠		. ;		4	. 2	2	٠				٠.	. 4				1.	٠		:			: .	. 4					. 4		. 2		:	٠:				:	. 2		6.	. 6	
20 21			4			:		2.	. 4	2	:		2	:	2	. 2		2	2.	_		2 4 2	2 2		2 .	. 4			4 .	_		2		_	. 2		. 2			. 4 2 2			2.	_	 2 2	2	2.	2 4	
22	١.		2							2		. 4		:	2	. 2		2			2	4 .	2 2		2.				. 4				2.		: :		2 .			. 4			. 4 4 4		22		2.	2 4	
23	ľ							2 2		Ċ	:	. 4			_			4	. 2						4 2				. '		2		2. .2		22		2.			. 4			24		. 2	2	2. .6		
24	Ι:		Ċ			Ċ			2 2		6						2		2 2				. 2		. 2					1.			42									2				-	. 4		
25	l :	Ċ	Ċ			Ċ				-		. 2		Ċ	Ċ				2 4		2				2 2			Ċ		2.	2				2 2	2	2 2		-				2 2	2	4.	Ċ	. 2		
26	١.										2						2		2.	2					8 2										2 2								. 6		4.			. 2	2
27	١.					2					. :	2 2	2				4	2	2.					4	. 4	١.			. 4	1.		2	2 2		. 4	2		2	2		2	. :	2.	2	2 2	2	. 4	2 2	2
28	١.				4						. :	2 2	2		2	. 4				2		. 4	1.		. 2	2.			2 6	ŝ.	4	. :	2.	4	. 2	2		2	2 4	4.			. 2	2		2 :	2 2	. 0	1
29	١.						2				2	2.			. :	2.			. 2	٠.		2 4			4 2					. 2				. :	2.		2.			4 4			2 2	٠.	. 2	2	2.	. 2	
30	۱.						2		. 2		•	. 2				. 2		. :	2.				2 2									6	4.		. 4		2 2			2 2					. 4	4	. 2		
31	١.			2 2							4		4	2	. 4	4.			. 2			2			. 2					2 2					2.		. 2			2 2		. '	4 2		4 2			2 2	
32	١.			. 4		6			2 6		2		٠	2			٠		4.			2	. 4		: :				: .		2	:			: :		٠.			2.	2	٠	. 2	2		2		. 0	
33				: :			2	2 2			:			2	: :		:		. 2	4	2		2 .		2 .	. 2	2	2	2 .						2 2		. 2			2.	:	٠ '	4 .		٠.		6.	. 0	
34 35			2					. 2			2 :	. 2		. 2	2 :	2.		2 .	4.		4	2	. 2		2 2				2 2		•		2.						4	2 2	2 2			2	. 2		2.	2 2	
36	:		2									. 2		2		22			42	. 4	:	2	. 6		2 2				2 2								2 2			4. 2.		:			24	2 :	2 2		
37	١.			. 2				2 .		2		. 2		:	•	 2 .						4 2			. 2				. 4				2. 22		2.		2.			. 2			: :	:	2 4		22	2 2	
38	:		~			Ċ				~		. 2		2			4		2.			. :			2 2						-		. 4		22		4.			2 2		2		-	. 4			2 0	
39	l :	Ċ	Ċ			2	Ċ	2.	2	2	2 :				2		2			Ċ	Ċ		2 .		2 2						2	. :	2 2			-	. 4	4					2 2		2 2		2.	. 0	
40	١.		2									2 4							2.		2		5 2								2		. 2						2				2 2			2		4 0	,
41	١.		2						4	2	2	2.	4		2	. 2	٠.	. :	2.	2		. :	2 2	4			4					6	. 2	2			. 2		. :	2.		2 :	2.		2 4			. 4	Į
42	١.			2.				. 2								. 4	2			4			. 2		2 2					. 2	٠.			. :	2.	2	. 2			. 4			4.		4.			. 0	1
43	١.			4.								2 2	2	2		2.			. 2	٠.				2		. 2			2 .							2			. 4	4.			. 4		. 2		. 2		
44	١.			4.				. 4				. 2				2.			2.			2							4 .	. 2					2 4					4.			2.		2.		2.	. 2	
45				4.					. 2	٠		2.			2 :							2 2			. 4				2 .				4 .		2.		. 2		2		:		4.				2 2		
46		2					2		:			2 2	2	2			٠	٠	٠.						2 .		4		2			:			4 .		2 2						2 4			2	٠.	. 0	
47 48		4					٠		. 4	2		2. 62	•			. 2			. 2		4				2.	. 2				. 2					. 2		. 2		٠ '	4.	2	2			2.	٠	. 2		
48		6	2					. 2		2		52 .2		2		22		2				2 .			2 .		:		4 .				2. 26		2.		2 2					. :	2.	2	6.		. 2	. 0	
50				2 .		:	2			2		22	•	2		2 2		2					. 2		2 4		2		2				2 6		24		2.		: :	2.	2	: ,	2 .	. 2	ь. .2	4		. 0	
51	Ι.			2 2	2 2		:	: :				2.	2			. 2			2.	•					2 .	2				. 2	2	:			24		. 2			. 2		2	. 4	2	2.	2	± . . 2		
52	:			2.	2		:			Ċ	2		2	2			2						2 2		4.		2					4	. 4							2.			2.		44	Ĩ.,	22	2 2	
53	١.	Ċ						: :				6.	2	-		22		2 :							2 2				2 .				. 2		22		. 2			2.			- :		4 2	2	. 2		
54	١.	Ċ								4			-			2.	·					2			2 2					. 4			2.		2.		4 .			. 2		4			2 2		42		
55	١.	2				2		2.		2			8						2 2			. :		4		. 2						. :	2 2		2.	2	2.		6	. 2	4				2 2			2 2	2
56	١.			2 2	2			2 6	5 2				2	2	. :	2.		. :	2.				2.		2 6	· .			2 .		2		. 2		2.		6.		. :	2.				2			2.	. 0	
57		2				2	2			2						. 2				2		2 2			. 2	2.	2		2 .				. 2	4	2 2		2 4		2	. 2	٠.		4.			2 4	4.	2 0	
58	١.								. 2			2.		4		4.	2		2 4	2		2 2	2.	2			2		4				. 2			2		2	2					2			. 4		
59	١.	٠		2.	4		2			2	2					2 2		. :	2.		2	-	. 2				2			2 2			2 2	2			. 2			2 4			. 2	2		:	. 4		
60		:		4.		2	2	٠.	4	:		4.	٠	٠		2 4				٠	2							4		2.		2	2 2		4 4		. 4		2		2	2 '	4.	:		2	. 2		
61		2		2 .		٠		. 2		4		. 2	٠		2 :	2.	٠	. '	6 2				. 2						4 .	. 2		:			2 2		4 2			2 2	2		. 2	4	2.	2	2.	. 0	- 1
62 63		2	-	4 2	_		2	2 2		٠			•	2	٠,	 2 .	•		. 2	2		2		٠	2.	. 2		2	2 2	2 2		4	2 2	•	 2 .	2	. 4	2	2		•	2	. 4	. 2	. 2	2 4	. 4 42		1
63	١.	2	•	4 2	٠.	2	2	. 4	٠.	•		. 2	٠	2		۷ .	•	٠		-2	٠	2 .		٠	۷.		-2	2		. 4					۷.	2	. 2	- 2			•	2	. 4	: 2	. 2	2 '	+ 2	. 2	J

**Table 11.** DDT of the SPEEDY S-box

```
22. [0, 1, 0, 1, 0, 0, 1, 0, 0] 3.21
                                       61. [0, 0, 0, 1, 1, 0, 0, 0, 1]
23. [0, 0, 1, 1, 0, 0, 1, 0, 0]
                                 1.79
                                       62. [1, 0, 0, 0, 0, 1, 0, 0, 1]
                                                                         3.14
24. [1, 0, 0, 0, 1, 0, 1, 0, 0]
                                 2.12
                                       63. [0, 1, 0, 0, 0, 1, 0, 0, 1]
                                                                         3.65
                                       64. [0, 0, 1, 0, 0, 1, 0, 0, 1]
25. [0, 1, 0, 0, 1, 0, 1, 0, 0]
                                 2.00
                                                                         2.43
26. [0, 0, 1, 0, 1, 0, 1, 0, 0]
                                 1.38
                                       65. [0, 0, 0, 1, 0, 1, 0, 0, 1]
                                                                         2.26
27. [0, 0, 0, 1, 1, 0, 1, 0, 0]
                                 1.21
                                       66. [0, 0, 0, 0, 1, 1, 0, 0, 1]
                                                                         1.69
28. [1, 0, 0, 0, 0, 1, 1, 0, 0]
                                 2.14
                                       67. [1, 0, 0, 0, 0, 0, 1, 0, 1]
                                                                         3.67
29. [0, 1, 0, 0, 0, 1, 1, 0, 0]
                                 2.42
                                       68. [0, 1, 0, 0, 0, 0, 1, 0, 1]
                                                                         3.49
30. [0, 0, 1, 0, 0, 1, 1, 0, 0]
                                 1.45
                                       69. [0, 0, 1, 0, 0, 0, 1, 0, 1]
                                                                         3.18
31. [0, 0, 0, 1, 0, 1, 1, 0, 0]
                                 1.39
                                       70. [0, 0, 0, 1, 0, 0, 1, 0, 1]
                                                                         2.95
32. [0, 0, 0, 0, 1, 1, 1, 0, 0]
                                 0.82
                                       71. [0, 0, 0, 0, 1, 0, 1, 0, 1]
                                                                         2.36
33. [1, 0, 1, 0, 0, 0, 0, 1, 0]
                                 2.50
                                       72. [0, 0, 0, 0, 0, 1, 1, 0, 1]
                                                                         2.36
34. [0, 1, 1, 0, 0, 0, 0, 1, 0]
                                 3.16
                                       73. [1, 0, 0, 0, 0, 0, 0, 1, 1]
35. [1, 0, 0, 1, 0, 0, 0, 1, 0]
                                       74. [0, 1, 0, 0, 0, 0, 0, 1, 1]
                                 2.37
                                                                         3.42
36. [0, 1, 0, 1, 0, 0, 0, 1, 0]
                                 4.21
                                       75. [0, 0, 1, 0, 0, 0, 0, 1, 1]
                                                                         3.01
37. [0, 0, 1, 1, 0, 0, 0, 1, 0]
                                 1.63
                                       76. [0, 0, 0, 1, 0, 0, 0, 1, 1]
                                                                         2.79
38. [1, 0, 0, 0, 1, 0, 0, 1, 0]
                                 2.08
                                       77. [0, 0, 0, 0, 1, 0, 0, 1, 1]
39. [0, 1, 0, 0, 1, 0, 0, 1, 0] 1.96 78. [0, 0, 0, 0, 0, 1, 0, 1, 1]
```