

Weathering the storm: Decreased activity and glucocorticoid levels in response to inclement weather in breeding Columbian ground squirrels

Anouch Tamian, Phoebe D Edwards, Peter Neuhaus, Rudy Boonstra, Anna Neuhaus Ruckstuhl, Patience Emmanuel, Sylvia Pardonnet, Rupert Palme,

Dominique Filippi, F. Stephen Dobson, et al.

▶ To cite this version:

Anouch Tamian, Phoebe D Edwards, Peter Neuhaus, Rudy Boonstra, Anna Neuhaus Ruckstuhl, et al.. Weathering the storm: Decreased activity and glucocorticoid levels in response to inclement weather in breeding Columbian ground squirrels. Hormones and Behavior, 2023, 155, pp.105426. 10.1016/j.yhbeh.2023.105426 . hal-04265798

HAL Id: hal-04265798 https://hal.science/hal-04265798

Submitted on 31 Oct 2023

HAL is a multi-disciplinary open access archive for the deposit and dissemination of scientific research documents, whether they are published or not. The documents may come from teaching and research institutions in France or abroad, or from public or private research centers. L'archive ouverte pluridisciplinaire **HAL**, est destinée au dépôt et à la diffusion de documents scientifiques de niveau recherche, publiés ou non, émanant des établissements d'enseignement et de recherche français ou étrangers, des laboratoires publics ou privés.

1	Weathering the storm: decreased activity and glucocorticoid levels in				
2	response to inclement weather in breeding Columbian ground squirrels				
3					
4	Anouch TAMIAN ¹ , Phoebe D. EDWARDS ² , Peter NEUHAUS ³ , Rudy BOONSTRA ² , Anna				
5	NEUHAUS RUCKSTUHL ³ , Patience EMMANUEL ³ , Sylvia PARDONNET ¹ , Rupert				
6	PALME ⁴ , Dominique FILIPPI ⁵ , F. Stephen DOBSON ^{1,6} , Claire SARAUX ^{1*} , and Vincent A.				
7	VIBLANC ^{1*}				
8	¹ Institut Pluridisciplinaire Hubert Curien, CNRS, Département Ecologie, Physiologie et				
9	Ethologie, 23 Rue du Loess, 67037 Strasbourg, France				
10	² Department of Biological Sciences, University of Toronto Scarborough, ON M1C 1A4,				
11	Canada				
12	³ Department of Biological Sciences, University of Calgary, Calgary, AB T2N 1N4, Canada				
13	⁴ Department of Biomedical Sciences, University of Veterinary Medicine, Vienna, Austria				
14	⁵ Sextant Technology Ltd., 131 Tutaenui Rd, RD2, 4788 Marton, New Zealand				
15	⁶ Department of Biological Sciences, Auburn University, Auburn, AL, 36849, USA				
16					
17	Corresponding author: Anouch Tamian, Université de Strasbourg, Centre National de la				
18	Recherche Scientifique, Institut Pluridisciplinaire Hubert Curien, Unité Mixte de Recherche				
19	7178, 67087 Strasbourg, France. anouch.tamian@gmail.com				
20	*Claire Saraux and Vincent A Viblanc contributed equally to the work reported here.				

21 Highlights

22	٠	Columbian ground squirrels are montane rodents that occupy habitats in rapidly
23		changing environments.
24	•	Activity, foraging, and space utilization decreased during inclement weather during
25		the breeding season.
26	•	Fecal cortisol metabolite levels were lower after inclement weather than during
27		control periods.
28	•	Body mass and body mass gain were not affected by days of inclement weather.
29	٠	These ground squirrels appeared well adapted to inclement weather.
30		

31 Abstract

32 Inclement weather can rapidly modify the thermal conditions experienced by animals, 33 inducing changes in their behavior, body condition, and stress physiology, and affecting their 34 survival and breeding success. For animals living in variable environments, the extent to which 35 they have adapted to cope with inclement weather is not established, especially for hibernating 36 species with a short active season that are constrained temporally to breed and store energy for 37 subsequent hibernation. We examined behavioral (foraging, activity) and physiological (body 38 mass and fecal cortisol metabolites) responses of Columbian ground squirrels (Urocitellus 39 columbianus), small hibernating rodents inhabiting open meadows in Rocky Mountains, to 3 40 events of inclement weather (two snow storms in May 2021 and May 2022, one heavy rainfall 41 in June 2022). We found that individuals adapted to inclement weather conditions by (1) 42 reducing above-ground activity, including foraging, (2) decreasing the mobilization of stored resources as indicated by a decrease in the activity of the hypothalamo-pituitary-adrenal (HPA) 43 44 axis and lower fecal cortisol metabolites in the hours/days following periods of inclement 45 weather; and (3) compensating by increased foraging and more local activity when favorable 46 conditions resumed. As a result, body mass and growth did not decrease following short periods 47 of inclement weather. Columbian ground squirrels were well-adapted to short periods of 48 inclement weather, coping via modifications of their behaviour and the activity of the HPA 49 axis.

50 Keywords: Behavioural shifts, energy mobilization, extreme climate events, hibernating
 51 sciurid, HPA activity, precipitation-modified behavior, weather-induced stress responses

53 Introduction

54 With global change, the frequency of extreme weather events is increasing along with 55 their effects on organisms, which are predicted to continue increasing in the future (Quante et 56 al., 2021; Seneviratne et al., 2021; van de Pol et al., 2017). Such events can induce marked 57 changes in animal phenology, physiology, and behavior, consequently affecting survival and 58 breeding success (Krause et al., 2016; Kucheravy et al., 2021; van de Pol et al., 2017). Even for 59 animals adapted to harsh climate conditions, the occurrence of extreme heat, long freezing 60 events, or heavy precipitation can threaten individual survival and reproductive success, and as 61 a result population dynamics (see Frederiksen et al., 2008; Ropert-Coudert et al., 2015; 62 Wingfield et al., 2017 in birds). Energy regulation is a key factor in animal life histories (Brown 63 et al., 2004). Energy acquisition and expenditure can be strongly influenced by weather 64 conditions either via effects on foraging resources (modifications of resource availability and 65 acquisition; Allison and Conway, 2022) or via effects on animal behavior (e.g. foraging behavior) and metabolism (e.g. thermoregulation) (Levy et al., 2019; Schweiger and Frey, 66 2021). 67

68 From a climatology perspective, extreme weather events may be characterized as 69 unusual weather events, that contribute to climate variability, that are at the extremes of 70 historical records in a given place (e.g. heat and cold waves, heavy rainfalls, and snow storms, 71 Matthews et al., 2021). Another perspective defines extreme weather events from a biological 72 point of view, an event being considered as extreme when it significantly impacts individuals, 73 populations, or ecosystem functions (Ummenhofer and Meehl, 2017; van de Pol et al., 2017). 74 Thus, from an animal's perspective, the extent to which events of inclement weather constitute 75 extremes, depends on their effects on the organism, especially on body condition and stress 76 physiology, and on whether and how animals cope with these environmental changes (Bize et 77 al., 2010; Krause et al., 2016; Wingfield et al., 2017). Assessing the extent to which various

species are able to cope (behaviorally and physiologically) with inclement weather conditions
is necessary for discerning the scope of plasticity that they might exhibit in the current context
of rapid global change (Harris et al., 2018; Ummenhofer and Meehl, 2017).

81 Assessing behavioral and physiological modifications to inclement weather should be 82 particularly relevant for animals inhabiting mountainous temperate ecosystems where 83 variations in thermal conditions are high, favorable living conditions are constrained temporally 84 (viz. to spring and summer months), and the occurrence and intensity of snowstorms and 85 rainfalls is projected to increase with ongoing climate change (Quante et al., 2021; Seneviratne 86 et al., 2021). Many species rely strongly on foraging conditions during the spring/summer 87 period to sustain their reproduction. This short temporal window is especially challenging for 88 hibernating species, that not only rely on energy income for reproduction, but also for 89 replenishing fat stores in anticipation of the following hibernation (Humphries et al., 2003). 90 Thus, resource acquisition and storage during the active period may have strong influences on 91 survival and reproductive success (Carrier et al., 2022; Murie and Boag, 1984; Zervanos et al., 92 2014). Inclement weather that occurs during the short spring/summer period can have direct 93 consequences on the mortality of individuals (e.g. flooding; Golet et al., 2013, Viblanc et al., 94 personal observations), or indirect consequences through food consumption, reflected in 95 reduced body mass (Lenihan and Vuren, 1996; Neuhaus et al., 1999). As an example, Belding's ground squirrels survival, reproduction, and behavior was strongly impacted by a long spring 96 97 snowstorm inducing sharp mass loss, decreased reproduction, and increased mortality in the 98 population (Morton and Sherman, 1978). What remains unclear however, is how animals that 99 live in fluctuating environments react to inclement weather: their hormonal, physiological, and 100 behavioral responses (Wingfield et al., 2011).

When conditions are beyond those normally experienced, *e.g.* stressful weather events,
 vertebrate behavior and physiology is modified through the hypothalamic-pituitary-adrenal axis

103 (HPA; Boonstra, 2004; Wingfield et al., 2011). Several studies showed that the activity of HPA 104 axis increases when conditions become more stressful, which can be measured in 105 glucocorticoids concentrations (hormonal mediators of allostasis that trigger a "stress 106 response", Baker et al., 2013; Boonstra et al., 2020; King et al., 2023; McEwen and Wingfield, 107 2003; Romero and Wingfield, 2015; Walker et al., 2015). Even though the stress response 108 allows individuals to quickly respond to unpredictable stressful events and is considered 109 adaptive (Angelier and Wingfield, 2013; Boonstra et al., 2001; McEwen, 2019), long exposure 110 to stressful stimuli can also have deleterious effects on individuals and affect their long-term 111 survival (Boonstra et al., 1998; Romero, 2004; Sapolsky et al., 2000; Wingfield and Kitaysky, 112 2002).

113 Glucocorticoids are responsible for energy mobilization and fat and protein catabolism, 114 which can ultimately lead to changes in body condition (Angelier et al., 2007; Sapolsky et al., 115 2000). In case of inclement weather and limited access to food, nutritional stress usually triggers 116 the HPA axis (Jenni-Eiermann et al., 2008; Pravosudov and Kitaysky, 2006) and the response 117 is reflected in increased circulating cortisol concentrations, an important glucocorticoid in 118 mammals (Haase et al., 2016; Vijayan et al., 2010; Zhang and Buck, 2022). In contrast, one 119 hypothesis would be that species adapted to unpredictable environments, such as mountainous 120 ones, could save energy by shutting down the HPA axis and decreasing energy mobilization. 121 This can be the case for hibernating species, which already rely on shelters (e.g. burrows, dens) 122 as part of their natural history, and seasonally limit their metabolism. One non-invasive way to 123 assess HPA activity is to examine fecal cortisol metabolites (FCMs, Gormally and Romero, 124 2020; Palme, 2019; Sheriff et al., 2011; Zhang and Buck, 2022).

We tested the hypothesis that animals inhabiting mountainous ecosystems have adapted to cope with short periods of inclement weather. For this test, we studied Columbian ground squirrel (*Urocitellus columbianus*), a model species that is regularly subjected to highly variable

128 and unpredictable weather conditions in its montane habitat (Zammuto and Millar 1985). To do 129 so, we examined the effect of inclement weather on activity patterns, foraging behavior, 130 glucocorticoid levels, and body mass of ground squirrels during two late snowfall events in 131 2021 and 2022 and one rainfall event in 2022. Specifically, we (1) tested whether these weather 132 events were considered as 'extreme' from a climatological point of view, (2) described 133 behavioral changes during inclement weather in 2022, (3) analyzed whether hormonal 'stress' 134 levels or body mass changed after weather events compared to controls. Unlike several species 135 showing increased activity of the stress axis during periods of inclement weather (Bize et al., 136 2010; Krause et al., 2016; Romero et al., 2000; Wingfield et al., 1983) or food deprivation 137 (Kitaysky et al., 2007, 1999), we predicted that in response to inclement weather, these mountain rodents would adapt by weathering the storm, *i.e.*, saving energy by reducing their 138 139 overall activity and metabolism.

140 We expected animals to avoid wet and cold weather conditions by increasing the time 141 spent in sheltered burrow-systems and reducing above-ground foraging activity. We thus 142 expected to observe less individuals foraging during periods of inclement weather, but expected 143 foraging activity to re-increase to higher levels afterwards, perhaps compensating for the 144 inclement periods of lowered resource acquisition. We further expected decreases in metabolic 145 activity during inclement weather to be reflected in overall decreased levels of glucocorticoid 146 levels (Haase et al., 2016) shortly after the period of inclement weather conditions (as measured 147 through fecal glucocorticoid metabolites FCM; Bosson et al., 2009; Sosa et al., 2020), reflecting 148 an overall metabolic state geared towards minimized use of stored energy (for associations 149 between metabolic activity and GCs, see Bonier et al., 2009; Haase et al., 2016). In turn, we 150 predicted such adaptations to result in minimal loss of body mass during periods of detrimental 151 weather.

152 Columbian ground squirrels are an ideal model for testing the effects of acute inclement 153 weather on animal condition and stress, and the hypothesis of adaptation. These hibernating 154 herbivorous, and diurnally active rodents inhabit open meadows in the Rocky Mountains 155 (Elliott and Flinders, 1991) that are honeycombed with communal and individual burrows in 156 which the animals sleep and raise their young, and in which they may take shelter from 157 inclement weather conditions and predators. They hibernate from August to April of the 158 following year (about 70% of the year, Dobson et al., 1992; Murie and Harris, 1982). Their 159 active period, during which reproduction and fattening for subsequent hibernation occur, is thus 160 notably short. During the active season, they spend most of their daily time-budget foraging on 161 vegetation, being inactive in their burrows at night. Their daily time-budget varies during the 162 season, with variations according to sex and breeding status (MacWhirter, 1991; Ritchie, 1990, 163 unpublished data). Columbian ground squirrels rely strongly on current foraging conditions to 164 sustain reproduction, although their stored energy capital at the start of the breeding season is 165 also important (Broussard et al., 2005; Dobson et al., 1999; Rubach et al., 2016).

166 During their short active period, unfavorable weather conditions might be expected to 167 negatively impact above-ground ground squirrels activity and thus the time they spend foraging. 168 Rainfall and snow cover can render the animals wet, decreasing fur insulation, and inducing 169 high energy losses (Lovegrove, 2003; Webb and King, 1984). Additionally, vegetation is not 170 accessible when covered with snow (Korslund and Steen, 2006), and prolonged periods of snow 171 cover during the active season (e.g. 2 consecutive weeks of snow storm – more than half of the 172 mating season in normal years) are known to negatively affect male survival and female 173 breeding success (Neuhaus et al., 1999). However, for shorter spells of inclement weather, little 174 is known about how the animals adapt.

176 Materials & Methods

177 Data collection

178 The study was conducted during the 2021 and 2022 active seasons of Columbian ground 179 squirrels in the Sheep River Provincial Park in Alberta, Canada (50°38'N, 114°39'W, 1500-180 1570m elevation), located in the foothills of the Rocky Mountains. The study area included 181 three meadows with different ground squirrel populations: meadow A (MA), meadow B (MB), 182 and meadow C (MC). Individuals were trapped (using live-traps National Live Traps; 183 Tomahawk Co., WI, USA: 13 x 13 x 40 cm³ baited with peanut butter) and permanently marked 184 as juveniles, or when they first appeared in the meadow as immigrant adults, with application 185 of unique metal numbered ear tags (Monel no. 1, National Band & Tag Co.). Sex was 186 determined based on visual inspection of genitalia (Murie & Harris, 1982). Each year, the 187 population was monitored daily from before the first emergences from hibernation (early April 188 each year) to the end of lactation for breeding females. At the first capture of the season, each 189 ground squirrel was given a unique individual black hair-dye mark (Clairol® Hydrience hair 190 dye N°52 Black Pearl, Clairol Inc., New York, USA) on their dorsal pelage for visual 191 identification in the field. At each capture, individuals were weighed to the nearest 5g using a 192 Pesola® spring-slide scale.

In 2021 and 2022, we checked the weather forecast for the Sheep River area (Alberta, Canada) to anticipate possible periods of inclement weather occurring in our populations. We were able to anticipate 2 periods of inclement weather, one late spring snow storm (in 2022) and one period of summer rainfall in 2022. We target-trapped and weighed the animals, and collected fecal samples just before (control) and after (treatment) these events occurred, i.e., typically the next day within 24h (average $6.8 \pm$ (SD) 5.9 hours, min = 0.25 hours, max = 22.9

199 hours) following the end of the period of weather deterioration (see Fig. 1). In 2021, we were 200 not able to anticipate a sudden snow storm, and were thus only able to acquire fecal samples 201 after the event occurred. Thus, we collected control samples roughly one week after the event 202 had passed. In 2021, animals were weighed and feces were collected just after a snow storm in 203 May (treatment, between 11:00am and 3:37pm on 22 May 2021), and around a week after this 204 event (control, between 10:43am on 27 May 2021 and 10:10am on 30 May 2021). In 2022, 205 animals were weighed and feces were collected just before a snow storm in May (control, 206 between 10:50am and 6:55pm on 6 May 2022), and just after (treatment, between 11:15am and 207 7:11pm on 11 May 2022), before a rain fall in June (control, between 09:54am on 11 June 2022 208 and 6:23pm on 12 June 2022, only on MB) and just after (treatment, between 11:01am and 209 7:02pm on 15 June 2022, only on MB). Given that FCM concentrations reflect circulating 210 glucocorticoid levels ca. 7 hours before sampling (Bosson et al., 2009), the fecal samples 211 collected thus reflected the activity of the stress axis immediately after (or towards the end of) 212 respective storms. On a few occasions, individuals were not weighed and the sample was not 213 considered in the further statistical analyses. We ensured that traps were clean before being 214 deployed, and fecal samples were collected within minutes of capture of animals. Fecal samples 215 were most often collected either directly into 2mL sterile vials as the female defecated or from 216 the floor of the trap. In this latter case, the female was always observed defecating in the trap 217 and the feces collected immediately. We insured no fecal sample was contaminated by urine 218 upon collection. Samples that were contaminated were systematically discarded. Fecal samples 219 were stored on ice packs in the field, transferred to a -20°C freezer within the following hours 220 of sampling, and at the end of the 2022 field season, all samples were transported on dry ice to 221 the University of Toronto and analyzed during summer 2022. Overall, we acquired 547 fecal 222 samples for 272 individuals of known age, but see Table 1 for details of the number of observations per meadow and event. 223

225 Analysis of fecal cortisol metabolites (FCMs)

Fecal cortisol metabolites were estimated as previously validated and described for 226 227 Columbian ground squirrels (Bosson et al., 2009). Briefly, lyophilized fecal samples were 228 frozen in liquid nitrogen, and pulverized with a small grinding pestle. We weighed 0.050 \pm 229 0.005 g of the sample, recorded the exact weight, and vortexed it in 1ml of 80% methanol to 230 extract FCMs (30 min at 2500g). FCM amounts (in ng/g of dried feces) were determined using 231 a 5α -pregnane- 3β ,11 β ,21-triol-20-one enzyme immunoassay (EIA), which measures 232 metabolites with a 5α - 3β ,11 β -diol structure (Touma et al., 2003). All samples were run in 233 duplicate (except 3 samples with one of the measures out of the range, and thus only the other 234 one was kept) on eighteen 96 well plates, showing a high repeatability (R = 0.896, SE = 0.008, 235 CI = [0.878, 0.910], p-value < 0.001, n = 1251 observations, using the *rpt* function from 'rptR' 236 package). Pooled samples with low value (~60% binding) and high value (~30% binding) were 237 run on each plate as controls. Mean intra-assay coefficient of variation was 9.7%, and the mean 238 inter-assay coefficients of variation based on the pools were 12.42% (low pool) and 13.74% 239 (high pool).

240

241 Behavioral sampling & analyses

242 Behavioral observations

From May 4th to 15th 2022 (*i.e.*, 5 days before, 2 days during and 5 days after the snow event), behavioral observations were performed daily for two hours in the morning (from 8:30am for the earliest start until 11:40 am for the latest end) from the top of 3 high observation 246 towers (1 observer per tower, the allocated tower to an observer changing each day). Visual 247 scans of meadow B were performed every 15 minutes, recording the foraging versus other 248 behaviors of all individuals present, and estimate the proportion of foraging (main behavior of 249 Columbian ground squirrels, which represents 54% of their time on average, and between 38% 250 and 68% of their total time budget over the entire active season). Individuals were identified 251 from their back hair dye mark. Finally, the location of each individual was recorded along with 252 its behavior within 1-m on a 10 m x 10 m Cartesian grid system that covered the meadow with 253 color-flagged wire pins.

From these observations, we estimated 4 daily behavioral variables: the mean number of observations per scan, the daily percentage of individuals seen above-ground (compared to the actual number of individuals alive and emerged from hibernation on the meadow as of the particular day), the percentage of time spent foraging compared to other behaviors, and finally the mean total area used by each individual (in m²). For each individual, area use was estimated from the minimum convex polygon of all observations on a given day (with *mcp* function from 'adehabitatHR' package, with a minimum of five observations per individual).

261

262 Above-ground activity from loggers

From June 10th to June 16th 2022 (*i.e.*, 3 days before, 2 days during and 2 days after) we equipped 16 individuals (4 yearlings, 6 older females, and 6 older males) at MB with biologging collars that were specifically designed for the ground squirrels. The collars were fitted with a light sensor, microcontroller and internal memory chip. The collars recorded to continuous recording of the presence of light from three red, blue, green (RGB) channels that were summed and combined *in-situ* into a binary variable 1 (light detected) / 0 (no light) every 2 seconds (Mamtag collars, Sextant Technology Ltd., Marton, New Zealand). Thus, we were able to continuously determine if animals were present above ground (light =1) or remained below in their burrow systems (light = 0). From these data, we were able to determine aboveground activity of the equipped animals between 8am and 6pm. Between these hours, we calculated the hourly proportion of time spent out of the burrow. The duration of data logging varied among animals depending on logger-battery life and our success at recapturing the animals. In total, we collected 1,516,780 records, *i.e.*, 13,543 records on average per day per individual over a period of 7 days.

277

278 Characterization of weather events

279 Observed snow & rain events

280 To quantify snow and rain events, we used several climate sources. Local rainfall (in 281 2022) was recorded at a local weather station (Davis, Vantage Pro2) that was installed on 282 meadow B. However, because the weather station did not record snow, we relied on another 283 weather station situated in Pekisko (closest available data, located 32-m south of the study site, 284 50°22'N, 114°25'W, 1341m elevation, data provided by Agriculture and Irrigation, Alberta 285 Climate Information Service, ACIS, https://acis.alberta.ca/) to assess snow. In 2022, to obtain 286 more detailed local data, we combined records from this weather station with 4 camera traps (photos taken every 30 min) installed on meadow B. The cameras faced wooden poles that were 287 288 graduated every 5cm, which provided continuous records of snow depth at various locations on the meadow. 289

In 2021, it snowed up to 15 cm between the 19-20th of May. Snow remained on the ground until the 22nd of May. In 2022, it snowed during the night between 8th and 9th May up to 38 cm, and the snow melted on the 11th of May. It rained continuously on the 13th and 14th 293 of June 2022 (up to 9.8 mm/hour, 110 mm in total over the two days). Because weather events 294 could not be controlled and happened at different biological periods in the season (*i.e.*, during the mating season for earlier events vs. during lactation for later events), further analyses on 295 296 biological measures and samples were conducted separately for each weather event (Snow 2021, Snow 2022, Rain 2022). 297

- 298
- 299

Extreme events? Assessment of long-term trends

300 We tested whether the observed events could be characterized as 'extreme' from a 301 climatological perspective, compared to the past climate in the study area. To access past and 302 long-term local weather conditions, we used the Kearney et al. (2020) microclimate model to 303 estimate past snow events on the studied meadow. The modelling function (micro_ncep from 304 'NicheMapR' package; Kearney et al., 2020) downscales global atmospheric climate-forcing 305 data using terrain-specific corrections, including spatial variations in slopes, soil composition 306 and hydrological properties, orientation, and hill shade (NCEP Reanalysis, historical data from 307 the National Center for Environmental Predictions, provided by the NOAA/OAR/ESRL PSL, 308 Boulder, CO, USA, from their website at https://psl.noaa.gov/). Because local precipitation 309 events (from a weather station situated in Sheep River Provincial Park from 2009, 50°39'N, 310 114°37'W, 1525m elevation, data provided by Agriculture and Irrigation, Alberta Climate 311 Information Service, ACIS, https://acis.alberta.ca/) were available starting in 2009 and used as 312 input in the model to increase accuracy, the model was run from 2009 to 2022. The 313 microclimate model, combined with local precipitation data, increases the resolution of large-314 scale weather data and has been empirically validated (Kearney et al., 2020; Lembrechts and 315 Lenoir, 2020; Maclean, 2020; Saleeba et al., 2020; Tamian et al., 2022). We estimated hourly

climate conditions at 4 different points on meadow B, estimating the snowfalls and snow depthon the ground (in centimeters).

From the modelled snow data and recorded precipitation, we calculated the number of snowfalls and rainfalls (uninterrupted snow/rain events), the duration of snow and rain events (in hours), and the mean snow depth of the snow events (in cm) or the total precipitation amount of the rain event (in mm) from the 15th of April each year (average day of first hibernation emergences, typically by older males) until the beginning of August (in the period of immergences into hibernation, Neuhaus, 2000; Young, 1990).

324

325 Statistical analyses

326 All data analyses and statistical procedures were conducted using R version 4.0.3 (2020-10-10). Although we report statistical tests at a probability error threshold of 5%, results are 327 328 discussed with regards to biological effect sizes rather than threshold p-values, which is more 329 meaningful (Halsey et al., 2015; Nakagawa and Cuthill, 2007), especially considering 330 ecological results. Results presented are means \pm SE, along with the number of observations 331 (n). Where appropriate (i.e. for linear models), we ensured that model residuals were normally 332 distributed by visual inspection of density distributions, Q-Q plots, cumulative distribution 333 functions, and P-P plots using the 'fitdistrplus' package in R (Delignette-Muller and Dutang, 334 2015).

335

336 Age & sex considerations

Because the sampled animals differed in terms of sex and reproductive characteristics,
we examined separately reproductive males and reproductive females (mature individuals), and

one-year-old individuals, usually non-reproductive (immature individuals), resulting in three
sex/age categories: 'Yearlings', '2+ Females', and '2+ Males'.

341

342 Weather effects on physiology (FCMs & body mass)

343 For each weather event (Snow 2021, Snow 2022, and Rain 2022), we ran a linear mixed 344 effect model (LMMs) with the FCM levels as the dependent variable, and tested for an 345 interaction between the period at which the sample occurred, hereafter called treatment (control 346 vs after weather event) and the sex/age category. We included body mass as a covariate in the 347 analyses and controlled for plate, individual, and meadow effects as random terms. Because 348 sampling hour did not significantly affect FCM levels, we did not consider it in the models 349 (LMM, t = 0.837, p = 0.403, n = 547 observation, N = 272 individuals). The ranges of trapping 350 times compared to the occurrence of weather events are shown Fig. 1. We compared the models 351 with and without the interactions, and chose the final model according to Akaike's information 352 criterion (lowest AIC and for $\triangle AIC < 2$, we chose the most parsimonious model; Burnham and 353 Anderson, 2004). When the interaction was retained within the best model, we ran LMM for 354 each sex/age category separately to test for treatment effects on FCM levels.

To test whether there was a difference in body mass between the control period and after the weather event, we ran similar linear mixed effect models (for each of the 3 weather events and testing the interaction of the treatment with the sex/age category, controlling for individual and meadow effects, set as random terms) but with body mass as the response variable.

Because individuals were expected to fatten-up during their short activity period, we further examined whether the weather events impacted their mass gain. During the 2022 active season, we weighed individuals on Meadow B (several individuals of each individual category every week) and calculated the average weekly mass when trapped (yearlings: n = 348 captures and 39 individuals in total, 2+ females: n = 456 captures and 39 individuals, 2+ males: n = 299 captures and 19 individuals). We then compared these patterns to patterns in mean weekly body mass from the long-term monitoring of the same population (same trapping and weighing methods as described previously). This represented 2067 captures of yearlings (n = 664 individuals), 5487 captures of 2+ females (n = 320 individuals), and 1481 captures of 2+ males (n = 186 individuals) spanning 24 years (1994, 1999-2021).

369

370 *Ethics statement*

Authorizations for conducting research and collecting samples in Sheep River Provincial Park were obtained from Alberta Environment and Parks and Alberta Tourism, Parks, and Recreation. Animal care was carried out in accordance with Auburn University IACUC protocols, with additional approvals from the University of Calgary.

375

376 Results

377 Long-term trends in weather events

Based on the microclimate model, during the 2009-2022 period, the meadows experienced an average of 7.1 ± 0.4 snowfall events during the active periods of the ground squirrels. There was important interannual variability in the number of events, their duration and the snow depth, with lowest values recorded in 2016 (only a couple of very short events) and an increasing trend since (Fig. 2.A, C, G). These snow events usually lasted 12.3 ± 1.5 hours and spread from only a few millimeters up to 13 cm (Fig. 2.C, H). Compared to all other weather events, the two snow events studied here lasted an average duration, but the amount of snow on the ground was quite different between the two, with a moderate event in 2021 (4.5
cm *vs* 4.1 cm on average) and a large one in 2022 (6.8 cm *vs* 4.1 cm on average, above the 90th
percentile) (Fig. 2.H).

388 From the weather data in the provincial park that were recorded from 2009-2022, there 389 were on average 15.1 ± 0.4 rainfall events (13 to 17) during the active period of ground squirrels 390 (Fig. 2.B). The number, duration and amount of rain events were also characterized by an 391 important interannual variability, without displaying longer-term trends. These rainfalls usually 392 lasted 2.8 ± 0.1 days and ranged from only a few millimeters up to 255 mm in total (Fig. 2.E, 393 I). Compared to all past rainfalls, the event in June 2022 was only slightly longer than the 394 average (3 days vs 2.8 days on average, Fig 2.F) and relatively extreme (110 mm vs 18 mm on 395 average, Fig. 2.J).

396

397 Behavioral responses to weather event

398 During the May 2022 snow event, the total number of observations per scan and the 399 percentage of individuals seen above ground dropped drastically after the snowfall (when the meadow was snow-covered), on May 9th (from 49 observations par scan on average to 2 400 401 observations per scan, and from more than 92% of individuals seen on average to 7%) (Fig. 3.A 402 and 3.B). The percentage of time spent foraging by those active above ground was less than 403 20% on May 9th, coincident with the low number of observations (Fig. 3.C). In comparison, before the snow event (between May 4^{th} and 8^{th}), yearlings spent $63 \pm 1\%$ of their time foraging, 404 405 2+ females 56 \pm 2%, and 2+ males 32 \pm 2%. However, after snow had melted (between May 11th and 15th), males foraged 88% more than they did before, but females and yearlings did not 406 407 (LMs, males: p < 0.001, t = 11.44, females: p = 0.82, t = 0.236, yearlings: p = 0.103, t = 1.871, 408 n = 9 observation sessions for all). Finally, we were not able to calculate the area used by individuals on May 9th because of too few observations of animals being active. However, older males and females covered a 53% and 31% larger area before the snowfall (males: $858 \pm 127m^2$, females: $278 \pm 35m^2$) than after (LMMs, males: $403 \pm 54m^2$, p = 0.001, t = -3.273, n = 91 observations, females: $192 \pm 24m^2$, p = 0.056, t = -1.922, n = 202 observations, Fig. 3.D). The area used by yearlings did not seem to change before and after the snowfall ($209 \pm 34m^2$ before and $197 \pm 30m^2$ after, p = 0.776, t = -0.286, n = 135 observations).

415 During the rainfall in June 2022, the above-ground activity during the day (8am-6pm) 416 decreased significantly for all sex/age categories (LMs, yearlings: p < 0.001, t = -583.2, females: p < 0.001, t = -474.1, males: p < 0.001, t = -805.7, Fig. 4). Indeed, between June 10th-417 12^{th} , yearlings, 2+ females, and 2+ males spent $82 \pm 0.09\%$, $67 \pm 0.09\%$, and $88 \pm 0.06\%$ of 418 419 their time outside of their burrow respectively, compared to $11 \pm 0.07\%$, $14 \pm 0.07\%$, and $11 \pm$ 0.07% during the rainfall (June 13th and 14th). After the rainfall, the above-ground activity 420 421 increased to similar levels to 75%, 67%, and 82% of their time outside of their burrow 422 respectively.

423

424 *Physiological responses to weather events*

When testing for snow and rainfall effects on fecal cortisol metabolites and on body mass, the interaction between treatment (control/after the snow event) and sex/age category was always retained in the best models (LMMs, $3.5 < \Delta AIC < 8.7$), except for FCM levels in 2021 ($\Delta AIC = 0.2$, see sample sizes in Table 1).

In the context of the snow event of 2021, there was no difference in FCM levels between the control (a week after the weather event, Fig. 5.A in red) and the treatment (just after the event, Fig. 5.A in blue, p = 0.067, t = -1.845, n = 264 observations). When examining changes 432 in mass, weather effects differed depending on the sex/age category (LMM, $\Delta AIC = 6.9$). 433 Whereas yearlings and older males tended to be 5% and 8% heavier a week after the snow event 434 respectively, than just after the event (yearlings: 28 ± 6 g heavier, p < 0.001, t = 4.890, n = 96 435 observations, 2 + males: 30 ± 13 g heavier, p = 0.036, t = 2.314, n = 47 observations), body mass of older females did not change (0.4% difference, $-13 \pm 11g$, p = 0.249, t = -1.161, n = 121 436 437 observations, Fig. 5.B). Because the control was sampled 1 week after the treatment, 438 conclusions cannot be drawn easily as the mass changes could simply reflect the usual mass 439 gain of individuals at this time of the season (see typical mass gain between week 20 and 21 on 440 the blue line, Figure 6).

441 For the snow event in 2022, the weather effects on FCM levels and body mass depended 442 on the sex/age category (LMMs, FCM: $\triangle AIC = 8$, mass: $\triangle AIC = 3.9$). All individuals had lower 443 FCM levels after the snow fall than before but the effect was stronger in adult males: 48% lower 444 FCM levels after the event for older males versus 43% and 34% lower FCM levels for older 445 females and yearlings, respectively (yearlings: -162 ± 40 ng/g, p < 0.001, t = -4.075, n = 60 446 observations, 2+ females: -163 ± 33 ng/g, p < 0.001, t = -5.003, n = 100 observations, 2+ males: 447 -426 ± 138 ng/g, p = 0.004, t = -3.093, n = 44 observations, Fig. 5.C). Whereas the body mass 448 of adult males did not change (p = 0.856, t = 0.184, n = 44 observations, Fig. 5.D), yearlings 449 and older females had 3% higher body mass after the event than before (yearlings: 14 ± 4 g, p 450 = 0.002, t = 3.620, n = 60 observations, 2+ females: 17 ± 6 g, p = 0.008, t = 2.809, n = 100 451 observations).

For the rain event in 2022 on MB individuals, the weather effects on FCM levels and body mass again depended on the sex/age category (LMMs, FCM: $\Delta AIC = 3.5$, mass: $\Delta AIC =$ 8.7). Only yearlings had statistically significant lower FCM levels after the rainfall than before (27% lower, -155 ± 60 ng/g, p = 0.017, t = -2.606, n = 33 observations, Fig. 5.E), but older females had lower FCM levels that approached significance (2+ females: 17% lower, -48 ± 457 22 ng/g, p = 0.077, t = -2.196, n = 28 observations, 2+ males: p = 0.972, t = -0.036, n = 18 458 observations). In terms of body mass, there were no significant changes before and after the 459 weather event for any sex/age category (yearlings: 33 ± 21 g, p = 0.136, t = 1.532, n = 33 460 observations, 2+ females: -28 ± 22 g, p = 0.220, t = -1.255, n = 28 observations, 2+ males: -24 461 ± 13g, p = 0.090, t = -1.808, n = 18 observations, Fig. 5.F).

462 Finally, the trend in body mass through the active season did not seem to differ greatly 463 in 2022 compared to previous years of monitoring (n = 23 years, Fig. 6), for any of the sex/age 464 categories. During the 2022 snow event, all individuals gained mass at a similar rate as in past 465 records (first interval of dashed lines, Fig. 6). During the period of rain in 2022, although older 466 females seemed to always lose mass, the mass of older males stayed constant in 2022 compared 467 to other years (second interval of dashed lines, Fig. 6). Finally, only yearling individuals seemed 468 to experience a decreased body mass after the rain in 2022 compared to a slight increase usually, 469 but this trend was not statistically significant when testing for weather effects on yearling mass 470 (see above).

471

472 Discussion

473 We examined the effects of periods of inclement weather on the behavior, mass change, 474 and physiology of Columbian ground squirrels, a species inhabiting mountain regions with 475 pronounced weather variation (Zammuto and Millar, 1985). Consistent with our predictions, 476 we found that behavioral activity and foraging decreased during events of inclement weather, 477 and that following these events FCM decreased in most individuals, or did not change, likely 478 reflecting an overall decrease in metabolic activity and metabolic rate (Haase et al., 2016), and 479 lower use of stored energy resources (i.e. carbohydrates and fat). Thus, inclement weather and 480 decreased behavioral activity did not strongly impact the body mass of individuals, despite

481 expected decreases in activity and foraging during the weather events. Taken together, these 482 results confirm the hypothesis that these mountain rodents have evolved to cope with short 483 periods of inclement weather both through behavioral and metabolic adaptations.

484 For small mammals, high precipitation and high humidity in the environment, combined 485 with low temperatures, can impose substantial thermoregulatory energy losses by decreasing 486 body insulation through wet fur (Lovegrove, 2003; McCafferty et al., 2017; Webb and King, 487 1984). A way for animals to minimize such costs is to modify behavior (Levy et al., 2019; 488 Williams et al., 2016). Indeed, during snowfalls and rainfalls, we observed that ground squirrels 489 spent less time foraging in the above-ground habitat, but rather increased the time spent in their 490 burrows. The few observations we made of ground squirrels briefly emerging from their 491 burrows during the rainy/snowy periods showed that their fur was dry (AT, CS, VAV, personal 492 observations), suggesting that burrows were indeed efficient shelters against the elements.

493 Due to reduced foraging, energy intake during inclement weather periods was 494 necessarily reduced as well. In our study, the costs of missed foraging opportunities might have 495 been somewhat higher for males than females. We found that older males, but not females, 496 tended to compensate and forage more just after the snow melt in 2022. Similarly, the activity 497 of older males, which exhibited a large activity range prior to the snowfall during the mating 498 season, appeared to be restricted to smaller areas during and after the snow melt, spending more 499 time foraging and potentially avoiding areas with remaining snow (Korslund and Steen, 2006; 500 Stokes et al., 2001). In ground squirrels, the mating season is a period of intense territoriality 501 and aggression for males (Manno and Dobson, 2008; Murie and Harris, 1988, 1978), which do 502 not gain, and at best maintain their body mass through daily foraging activities (Raveh et al., 503 2010; see Michener and Locklear, 1990 for similar results on Richardson's ground squirrels). 504 Thus, it would make sense that males have more at stake than females in terms of energy 505 acquisition during this period, and that the costs of missed foraging opportunities may rapidly

506 accumulate. For instance, during a prolonged period of snow cover (2 weeks) during the mating 507 season in 1996, Neuhaus et al. (1999) found male survival and mass changes to be more strongly 508 impacted than female survival. Yet, if there was some immediate cost to decreased foraging 509 activity in the present study, this was not clear, at least in terms of changes in body mass. 510 Individuals did not exhibit decreased body mass after inclement weather, and some of them 511 even gained mass over the few days (yearlings and older females in 2022 snow event).Nor did 512 individuals appear to gain less mass than usual when compared with past records of body mass 513 gain at similar periods of the year, and when compared with results in the earlierstudy (males 514 lost up to 96g of mass between 30 April and 14 May 1996, Neuhaus et al., 1999).

515 Our hypothesis to explain the lack of effects of detrimental weather conditions on body 516 mass is that the animals have generally adapted to cope with the fluctuating environments 517 characteristic of their mountain habitat, and geared behavioral and physiological responses 518 towards saving energy in times of hardship. Whereas changes in weather conditions have been 519 found to induce increased HPA activity and stress levels in various species (Bize et al., 2010; 520 Krause et al., 2016; Wingfield and Kitaysky, 2002), we found the opposite: individuals 521 emerging from their burrows following the period of inclement weather had lower (or similar) 522 fecal cortisol metabolite levels as compared to before the weather event. Because FCM levels 523 reflect circulating cortisol levels some 7 hours before (Bosson et al., 2009), the glucocorticoid 524 levels measured in our study would have coincided with the physiological status of the animals 525 shortly after, rather than during, the respective periods of inclement weather. These results 526 suggest a general hypo-responsiveness of the HPA axis which may have persisted shortly after 527 storms had passed, quite possibly related to a general hypometabolic response aimed at saving 528 energy during periods of inclement weather (see Haase et al., 2016 for cortisol – metabolic rate 529 relationships in mammals). Whereas it would have been interesting to know whether such a 530 hypometabolic response was even more pronounced during the inclement weather events, this

was unfortunately impossible since ground squirrels were mostly sheltered below ground andcould not be trapped.

533 To conclude, we were able to combine behavioral and physiological examinations to 534 assess the effects of inclement weather on a species well-adapted to variable and unpredictable 535 environments. Whereas our results suggest that these mountain rodents have adapted to life in 536 a stochastic climatic environment, the question remains whether this kind of event will increase 537 in terms of frequency or duration in the future with climate change (i.e. real 'extreme weather 538 events' opposed to inclement weather; McPhillips et al., 2018; Seneviratne et al., 2021; van de 539 Pol et al., 2017). Past research (Neuhaus et al., 1999) shows that even these highly adapted 540 animals may suffer in terms of reproduction or survival if periods of inclement weather last 541 more than a few days. If the amplitude of observed events in our study was high (high snow 542 depth and high precipitation amount), their duration was average compared to past climate 543 records. This corroborates the idea that animals have adapted to 'short' detrimental weather 544 events without direct consequences on their stress levels or body condition, but consequences 545 would be different in the case of more frequent and prolonged storms (Harris et al., 2018; 546 Morton and Sherman, 1978). If the frequency of weather events increases with global change, individuals might not be able to compensate, with negative consequences on survival and 547 548 population viability (Neuhaus et al., 1999).

549

550 Acknowledgements

We are grateful to Edward A. Johnson and Steven Vamosi (Directors, Biogeosciences Institute,
University of Calgary), Judy Mappin-Buchannan and Adrienne Cunnings (Managers,
Kananaskis Field Stations), and Kathreen Ruckstuhl (faculty member responsible for the R.B.
Miller Field Station) for housing and facilities during fieldwork. We are particularly grateful to

555 Edward A. Johnson and Kathreen Ruckstuhl for their continued support and friendship 556 throughout the years. We are specifically indebted to Jan O. Murie for initiating the long-term 557 research on Columbian ground squirrels and for his continued advice and friendship, and to 558 David A. Boag for his earlier work on the species. We wish to thank two anonymous reviewers 559 for insightful comments on a previous version of the paper. This research was supported by an Initiative d'Excellence (IDEX attractivité) research grant to C. Saraux, a CNRS Projet 560 561 International de Coopération Scientifique grant (PICS-07143) to V.A.V, a research grant from 562 the Fondation Fyssen to V.A.V, a USA National Science Foundation grant (DEB-0089473) to 563 F.S.D., and a fellowship grant from the Institute of Advanced Studies of the University of 564 Strasbourg to F.S.D. and V.A.V. A.T. was supported by a PhD scholarship from the Ministère de l'Enseignement Supérieur, de la Recherche et de l'Innovation. F.S.D. thanks the Région 565 566 Grand Est and the Eurométropole de Strasbourg for the award of a Gutenberg Excellence Chair.

567

568 Conflict of Interest

569 The authors declare no conflict of interest.

570 Author Contributions

Anouch Tamian, Claire Saraux and Vincent A. Viblanc conceived the ideas and designed methodology; Anouch Tamian, Anna Neuhaus Ruckstuhl, Patience Emmanuel, Sylvia Pardonnet, Peter Neuhaus, Stephen F. Dobson, Dominique Filippi, Claire Saraux, and Vincent A. Viblanc collected the data; Anouch Tamian, Phoebe D. Edwards, and Rudy Boonstra did the lab work. Rupert Palme provided antibodies and expertise on FCM measurements. Anouch Tamian analyzed the data and wrote the manuscript. All authors contributed critically to the drafts and gave final approval for publication. 578

579 Data Availability Statement

580 Data supporting this publication will be made available on Figshare upon acceptance of the581 paper.

582

583 References

- Allison, A.Z.T., Conway, C.J., 2022. Daily foraging activity of an imperiled ground squirrel:
 effects of hibernation, thermal environment, body condition, and conspecific density.
 Behav. Ecol. Sociobiol. 76, 28. https://doi.org/10.1007/s00265-022-03142-4
- Angelier, F., Clément-Chastel, C., Gabrielsen, G.W., Chastel, O., 2007. Corticosterone and
 time–activity budget: an experiment with Black-legged kittiwakes. Horm. Behav. 52,
 482–491. https://doi.org/10.1016/j.yhbeh.2007.07.003
- Angelier, F., Wingfield, J.C., 2013. Importance of the glucocorticoid stress response in a
 changing world: theory, hypotheses and perspectives. Gen. Comp. Endocrinol., 10th
 International Symposium on Avian Endocrinology 190, 118–128.
 https://doi.org/10.1016/j.ygcen.2013.05.022
- Baker, M.R., Gobush, K.S., Vynne, C.H., 2013. Review of factors influencing stress hormones
 in fish and wildlife. J. Nat. Conserv. 21, 309–318.
 https://doi.org/10.1016/j.jnc.2013.03.003
- Bize, P., Stocker, A., Jenni-Eiermann, S., Gasparini, J., Roulin, A., 2010. Sudden weather
 deterioration but not brood size affects baseline corticosterone levels in nestling Alpine
 swifts. Horm. Behav. 58, 591–598. https://doi.org/10.1016/j.yhbeh.2010.06.020

- Bonier, F., Moore, I.T., Martin, P.R., Robertson, R.J., 2009. The relationship between fitness
 and baseline glucocorticoids in a passerine bird. Gen. Comp. Endocrinol., 9th
 International Symposium on Avian Endocrinology 163, 208–213.
 https://doi.org/10.1016/j.ygcen.2008.12.013
- Boonstra, R., 2004. Coping with Changing Northern Environments: The role of the stress axis
 in birds and mammals. Integr. Comp. Biol. 44, 95–108.
 https://doi.org/10.1093/icb/44.2.95
- Boonstra, R., Bodner, K., Bosson, C., Delehanty, B., Richardson, E.S., Lunn, N.J., Derocher,
 A.E., Molnár, P.K., 2020. The stress of arctic warming on polar bears. Glob. Change
 Biol. 26, 4197–4214. https://doi.org/10.1111/gcb.15142
- Boonstra, R., Hik, D., Singleton, G.R., Tinnikov, A., 1998. The impact of predator-induced
 stress on the Snowshoe hare cycle. Ecol. Monogr. 68, 371–394.
 https://doi.org/10.1890/0012-9615(1998)068[0371:TIOPIS]2.0.CO;2
- Boonstra, R., McColl, C.J., Karels, T.J., 2001. Reproduction at all costs: the adaptive stress
 response of male Arctic ground squirrels. Ecology 82, 1930–1946.
 https://doi.org/10.1890/0012-9658(2001)082[1930:RAACTA]2.0.CO;2
- Bosson, C.O., Palme, R., Boonstra, R., 2009. Assessment of the stress response in Columbian
 ground squirrels: laboratory and field validation of an enzyme immunoassay for fecal
 cortisol metabolites. Physiol. Biochem. Zool. 82, 291–301.
 https://doi.org/10.1086/597530
- Broussard, D.R., Dobson, F.S., Murie, J.O., 2005. The effects of capital on an income breeder:
 evidence from female Columbian ground squirrels. Can. J. Zool. 83, 546–552.
 https://doi.org/10.1139/z05-044
- Brown, J.H., Gillooly, J.F., Allen, A.P., Savage, V.M., West, G.B., 2004. Toward a metabolic
 theory of ecology. Ecology 85, 1771–1789. https://doi.org/10.1890/03-9000

- Burnham, K.P., Anderson, D.R., 2004. Multimodel inference: understanding AIC and BIC in
 model selection. Sociol. Methods Res. 33, 261–304.
 https://doi.org/10.1177/0049124104268644
- 628 Carrier, B., Hamel, S., Garel, M., Côté, S.D., 2022. Coping with seasonality: dynamics of adult
 629 body mass and survival in an alpine hibernator. Oikos 2022, e09043.
 630 https://doi.org/10.1111/oik.09043
- 631 Delignette-Muller, M.L., Dutang, C., 2015. fitdistrplus: an R package for fitting distributions.
 632 J. Stat. Softw. 64, 1–34.
- Dobson, F.S., Badry, M.J., Geddes, C., 1992. Seasonal activity and body mass of Columbian
 ground squirrels. Can. J. Zool. 70, 1364–1368. https://doi.org/10.1139/z92-192
- Dobson, F.S., Risch, T.S., Murie, J.O., 1999. Increasing returns in the life history of Columbian
 ground squirrels. J. Anim. Ecol. 68, 73–86.
- Elliott, C.L., Flinders, J.T., 1991. Spermophilus columbianus. Mamm. Species 1–9.
 https://doi.org/10.2307/3504178
- 639 Frederiksen, M., Daunt, F., Harris, M.P., Wanless, S., 2008. The demographic impact of
- 640 extreme events: stochastic weather drives survival and population dynamics in a long-
- 641 lived seabird. J. Anim. Ecol. 77, 1020–1029. https://doi.org/10.1111/j.1365642 2656.2008.01422.x
- Golet, G.H., Hunt, J.W., Koenig, D., 2013. Decline and recovery of small mammals after
 flooding: implications for pest management and floodplain community dynamics. River
- 645 Res. Appl. 29, 183–194. https://doi.org/10.1002/rra.1588
- 646 Gormally, B.M.G., Romero, L.M., 2020. What are you actually measuring? A review of
 647 techniques that integrate the stress response on distinct time-scales. Funct. Ecol. 34,
 648 2030–2044. https://doi.org/10.1111/1365-2435.13648

- Haase, C.G., Long, A.K., Gillooly, J.F., 2016. Energetics of stress: linking plasma cortisol
 levels to metabolic rate in mammals. Biol. Lett. 12, 20150867.
 https://doi.org/10.1098/rsbl.2015.0867
- Halsey, L.G., Curran-Everett, D., Vowler, S.L., Drummond, G.B., 2015. The fickle P value
 generates irreproducible results. Nat. Methods 12, 179–185.
 https://doi.org/10.1038/nmeth.3288
- Harris, R.M.B., Beaumont, L.J., Vance, T.R., Tozer, C.R., Remenyi, T.A., Perkins-Kirkpatrick,
 S.E., Mitchell, P.J., Nicotra, A.B., McGregor, S., Andrew, N.R., Letnic, M., Kearney,
- 657 M.R., Wernberg, T., Hutley, L.B., Chambers, L.E., Fletcher, M.-S., Keatley, M.R.,
- 658 Woodward, C.A., Williamson, G., Duke, N.C., Bowman, D.M.J.S., 2018. Biological
- responses to the press and pulse of climate trends and extreme events. Nat. Clim.
 Change 8, 579–587. https://doi.org/10.1038/s41558-018-0187-9
- Humphries, M.M., Thomas, D.W., Kramer, D.L., 2003. The role of energy availability in
 mammalian hibernation: a cost-benefit approach. Physiol. Biochem. Zool. 76, 165–179.
 https://doi.org/10.1086/367950
- Jenni-Eiermann, S., Glaus, E., Grüebler, M., Schwabl, H., Jenni, L., 2008. Glucocorticoid
 response to food availability in breeding barn swallows (*Hirundo rustica*). Gen. Comp.
 Endocrinol. 155, 558–565. https://doi.org/10.1016/j.ygcen.2007.08.011
- Kearney, M.R., Gillingham, P.K., Bramer, I., Duffy, J.P., Maclean, I.M.D., 2020. A method for
 computing hourly, historical, terrain-corrected microclimate anywhere on earth.
 Methods Ecol. Evol. 11, 38–43. https://doi.org/10.1111/2041-210X.13330
- 670 King, A.G., Edwards, P.D., Cote, S., Palme, R., Boonstra, R., Sicotte, P., 2023. Assessing stress
- 671 in wild black-and-white colobus monkeys non-invasively. Gen. Comp. Endocrinol. 334,
- 672 114212. https://doi.org/10.1016/j.ygcen.2023.114212

- Kitaysky, A., Piatt, J., Wingfield, J., 2007. Stress hormones link food availability and
 population processes in seabirds. Mar. Ecol. Prog. Ser. 352, 245–258.
 https://doi.org/10.3354/meps07074
- Kitaysky, A.S., Wingfield, J.C., Piatt, J.F., 1999. Dynamics of food availability, body condition
 and physiological stress response in breeding Black-legged Kittiwakes. Funct. Ecol. 13,
 577–584. https://doi.org/10.1046/j.1365-2435.1999.00352.x
- Korslund, L., Steen, H., 2006. Small rodent winter survival: snow conditions limit access to
 food resources. J. Anim. Ecol. 75, 156–166.
- 681 Krause, J.S., Pérez, J.H., Chmura, H.E., Sweet, S.K., Meddle, S.L., Hunt, K.E., Gough, L., 682 Boelman, N., Wingfield, J.C., 2016. The effect of extreme spring weather on body condition and stress physiology in Lapland longspurs and White-crowned sparrows 683 684 breeding in the Arctic. Gen. Comp. Endocrinol. 237, 10 - 18. 685 https://doi.org/10.1016/j.ygcen.2016.07.015
- Kucheravy, C.E., Waterman, J.M., dos Anjos, E.A.C., Hare, J.F., Enright, C., Berkvens, C.N.,
 2021. Extreme climate event promotes phenological mismatch between sexes in
 hibernating ground squirrels. Sci. Rep. 11, 21684. https://doi.org/10.1038/s41598-02101214-5
- Lembrechts, J.J., Lenoir, J., 2020. Microclimatic conditions anywhere at any time! Glob.
 Change Biol. 26, 337–339. https://doi.org/10.1111/gcb.14942
- Lenihan, C., Vuren, D.V., 1996. Growth and survival of juvenile Yellow-bellied marmots
 (*Marmota flaviventris*). Can. J. Zool. 74, 297–302. https://doi.org/10.1139/z96-037
- Levy, O., Dayan, T., Porter, W.P., Kronfeld-Schor, N., 2019. Time and ecological resilience:
 can diurnal animals compensate for climate change by shifting to nocturnal activity?
 Ecol. Monogr. 89, e01334. https://doi.org/10.1002/ecm.1334

- 697 Lovegrove, B.G., 2003. The influence of climate on the basal metabolic rate of small mammals:
- a slow-fast metabolic continuum. J. Comp. Physiol. B 173, 87–112.
 https://doi.org/10.1007/s00360-002-0309-5
- Maclean, I.M.D., 2020. Predicting future climate at high spatial and temporal resolution. Glob.
 Change Biol. 26, 1003–1011. https://doi.org/10.1111/gcb.14876
- 702 MacWhirter, R.B., 1991. Effects of reproduction on activity and foraging behaviour of adult
- 703 female Columbian ground squirrels. Can. J. Zool. 69, 2209–2216.
 704 https://doi.org/10.1139/z91-308
- Manno, T.G., Dobson, F.S., 2008. Why are male Columbian ground squirrels territorial?
 Ethology 114, 1049–1060. https://doi.org/10.1111/j.1439-0310.2008.01556.x
- Matthews, J.B.R., Méndez, C., Semenov, S., Barimalala, R., Cox, P.M., Koven, C., Otto, F.,
 Monteiro, P.S., Smith, S.L., Sun, Y., Turner, A., Xiao, C., Zanis, P., 2021. Annex VII.
 Glossary: IPCC Intergovernmental Panel on Climate Change 2222.
- McCafferty, D.J., Pandraud, G., Gilles, J., Fabra-Puchol, M., Henry, P.-Y., 2017. Animal
 thermoregulation: a review of insulation, physiology and behaviour relevant to
 temperature control in buildings. Bioinspir. Biomim. 13, 011001.
 https://doi.org/10.1088/1748-3190/aa9a12
- 714 McEwen, B.S., 2019. What is the confusion with cortisol? Chronic Stress 3,
 715 2470547019833647. https://doi.org/10.1177/2470547019833647
- McEwen, B.S., Wingfield, J.C., 2003. The concept of allostasis in biology and biomedicine.
 Horm. Behav. 43, 2–15. https://doi.org/10.1016/S0018-506X(02)00024-7
- 718 McPhillips, L.E., Chang, H., Chester, M.V., Depietri, Y., Friedman, E., Grimm, N.B.,
- 719 Kominoski, J.S., McPhearson, T., Méndez-Lázaro, P., Rosi, E.J., Shafiei Shiva, J., 2018.
- 720 Defining extreme events: a cross-disciplinary review. Earths Future 6, 441–455.
- 721 https://doi.org/10.1002/2017EF000686

- Michener, G.R., Locklear, L., 1990. Differential costs of reproductive effort for male and
 female Richardson's ground squirrels. Ecology 71, 855–868.
 https://doi.org/10.2307/1937357
- Morton, M.L., Sherman, P.W., 1978. Effects of a spring snowstorm on behavior, reproduction,
 and survival of Belding's ground squirrels. Can. J. Zool. 56, 2578–2590.
 https://doi.org/10.1139/z78-346
- Murie, J.O., Boag, D.A., 1984. The relationship of body weight to overwinter survival in
 Columbian ground squirrels. J. Mammal. 65, 688–690. https://doi.org/10.2307/1380854
- Murie, J.O., Harris, M.A., 1988. Social interactions and dominance relationships between
 female and male Columbian ground squirrels. Can. J. Zool. 66, 1414–1420.
 https://doi.org/10.1139/z88-207
- Murie, J.O., Harris, M.A., 1982. Annual variation of spring emergence and breeding in
 Columbian ground squirrels (*Spermophilus columbianus*). J. Mammal. 63, 431–439.
 https://doi.org/10.2307/1380440
- Murie, J.O., Harris, M.A., 1978. Territoriality and dominance in male Columbian ground
 squirrels (*Spermophilus columbianus*). Can. J. Zool. 56, 2402–2412.
 https://doi.org/10.1139/z78-325
- Nakagawa, S., Cuthill, I.C., 2007. Effect size, confidence interval and statistical significance: a
 practical guide for biologists. Biol. Rev. 82, 591–605. https://doi.org/10.1111/j.1469185X.2007.00027.x
- Neuhaus, P., 2000. Timing of hibernation and molt in female Columbian ground squirrels. J.
 Mammal. 81, 571–577. https://doi.org/10.1644/15451542(2000)081<0571:TOHAMI>2.0.CO;2

- Neuhaus, P., Bennett, R., Hubbs, A., 1999. Effects of a late snowstorm and rain on survival and
 reproductive success in Columbian ground squirrels (*Spermophilus columbianus*). Can.
 J. Zool. 77, 879–884. https://doi.org/10.1139/z99-052
- Palme, R., 2019. Non-invasive measurement of glucocorticoids: advances and problems.
 Physiol. Behav. 199, 229–243. https://doi.org/10.1016/j.physbeh.2018.11.021
- 750 Pravosudov, V.V., Kitaysky, A.S., 2006. Effects of nutritional restrictions during post-hatching
- development on adrenocortical function in western scrub-jays (*Aphelocoma californica*). Gen. Comp. Endocrinol. 145, 25–31.
 https://doi.org/10.1016/j.ygcen.2005.06.011
- Quante, L., Willner, S.N., Middelanis, R., Levermann, A., 2021. Regions of intensification of
 extreme snowfall under future warming. Sci. Rep. 11, 16621.
 https://doi.org/10.1038/s41598-021-95979-4
- 757 Raveh, S., Heg, D., Dobson, F.S., Coltman, D.W., Gorrell, J.C., Balmer, A., Neuhaus, P., 2010.
- Mating order and reproductive success in male Columbian ground squirrels (*Urocitellus columbianus*). Behav. Ecol. 21, 537–547. https://doi.org/10.1093/beheco/arq004
- Ritchie, M.E., 1990. Optimal foraging and fitness in Columbian ground squirrels. Oecologia
 82, 56–67. https://doi.org/10.1007/BF00318534
- Romero, L.M., 2004. Physiological stress in ecology: lessons from biomedical research. Trends
 Ecol. Evol. 19, 249–255. https://doi.org/10.1016/j.tree.2004.03.008
- Romero, L.M., Reed, J.M., Wingfield, J.C., 2000. Effects of weather on corticosterone
 responses in wild free-living passerine birds. Gen. Comp. Endocrinol. 118, 113–122.
 https://doi.org/10.1006/gcen.1999.7446
- Romero, L.M., Wingfield, J.C., 2015. Tempests, poxes, predators, and people: stress in wild
 animals and how they cope. Oxford University Press.

769 I	Ropert-Coudert, Y., Kato, A., Meyer, X., Pellé, M., MacIntosh, A.J.J., Angelier, F., Chastel,
770	O., Widmann, M., Arthur, B., Raymond, B., Raclot, T., 2015. A complete breeding
771	failure in an Adélie penguin colony correlates with unusual and extreme environmental
772	events. Ecography 38, 111-113. https://doi.org/10.1111/ecog.01182

- Rubach, K., Wu, M., Abebe, A., Dobson, F.S., Murie, J.O., Viblanc, V.A., 2016. Testing the
 reproductive and somatic trade-off in female Columbian ground squirrels. Ecol. Evol.
 6, 7586–7595. https://doi.org/10.1002/ece3.2215
- Saleeba, K., Phillips, B.L., O'Shea, M., Kearney, M.R., 2020. Using biophysical models to
 improve survey efficiency for cryptic ectotherms. J. Wildl. Manag. 84, 1185–1195.
 https://doi.org/10.1002/jwmg.21890
- Sapolsky, R.M., Romero, L.M., Munck, A.U., 2000. How do glucocorticoids influence stress
 responses? Integrating permissive, suppressive, stimulatory, and preparative actions.
 Endocr. Rev. 21, 55–89. https://doi.org/10.1210/edrv.21.1.0389
- Schweiger, B.R., Frey, J.K., 2021. Weather determines daily activity pattern of an endemic
 chipmunk with predictions for climate change. Clim. Change Ecol. 2, 100027.
 https://doi.org/10.1016/j.ecochg.2021.100027
- 785 Seneviratne, S.I., Zhang, X., Adnan, M., Badi, W., Dereczynski, C., Di Luca, A., Ghosh, S.,
- 786 Iskandar, I., Kossin, J., Lewis, S., Otto, F., Pinto, I., Satoh, M., Vicente-Serrano, S.M.,
- Wehner, M., Zhou, B., 2021. Weather and climate extreme events in a changing climate,
 in: climate change 2021: the physical science basis. Contribution of working group I to
- the sixth assessment report of the Intergovernmental Panel on Climate Change.
- 790 Cambridge, United Kingdom and New York, NY, USA, pp. 1513–1766.
- Sheriff, M.J., Dantzer, B., Delehanty, B., Palme, R., Boonstra, R., 2011. Measuring stress in
 wildlife: techniques for quantifying glucocorticoids. Oecologia 166, 869–887.
 https://doi.org/10.1007/s00442-011-1943-y

Sosa, S., Dobson, F.S., Bordier, C., Neuhaus, P., Saraux, C., Bosson, C., Palme, R., Boonstra,
 R., Viblanc, V.A., 2020. Social stress in female Columbian ground squirrels: density-

independent effects of kin contribute to variation in fecal glucocorticoid metabolites.

797 Behav. Ecol. Sociobiol. 74, 50. https://doi.org/10.1007/s00265-020-02830-3

- Stokes, M.K., Slade, N.A., Blair, S.M., 2001. Influences of weather and moonlight on activity
 patterns of small mammals: a biogeographical perspective. Can. J. Zool. 79, 966–972.
 https://doi.org/10.1139/z01-059
- 801 Tamian, A., Viblanc, V.A., Dobson, F.S., Neuhaus, P., Hammer, T.L., Nesterova, A.P., Raveh, 802 S., Skibiel, A.L., Broussard, D., Manno, T.G., Rajamani, N., Saraux, C., 2022. 803 Integrating microclimatic variation in phenological responses to climate change: A 28-804 year study in a hibernating mammal. Ecosphere 13, e4059. 805 https://doi.org/10.1002/ecs2.4059
- Touma, C., Sachser, N., Möstl, E., Palme, R., 2003. Effects of sex and time of day on
 metabolism and excretion of corticosterone in urine and feces of mice. Gen. Comp.
 Endocrinol. 130, 267–278. https://doi.org/10.1016/S0016-6480(02)00620-2
- Ummenhofer, C.C., Meehl, G.A., 2017. Extreme weather and climate events with ecological
 relevance: a review. Philos. Trans. R. Soc. B Biol. Sci. 372, 20160135.
 https://doi.org/10.1098/rstb.2016.0135
- 812 Van de Pol, M., Jenouvrier, S., Cornelissen, J.H.C., Visser, M.E., 2017. Behavioural, ecological 813 and evolutionary responses to extreme climatic events: challenges and directions. 814 20160134. Philos. Trans. R. Soc. В Biol. Sci. 372, 815 https://doi.org/10.1098/rstb.2016.0134
- Vijayan, M.M., Aluru, N., Leatherland, J.F., 2010. Stress response and the role of cortisol. Fish
 Dis. Disord. Vol. 2, CABI Books 182–201.
 https://doi.org/10.1079/9781845935535.0182

819	Walker, B.G., Meddle, S.L., Romero, L.M., Landys, M.M., Reneerkens, J., Wingfield, J.C.,
820	2015. Breeding on the extreme edge: Modulation of the adrenocortical response to acute
821	stress in two High arctic passerines. J. Exp. Zool. Part Ecol. Genet. Physiol. 323, 266-
822	275. https://doi.org/10.1002/jez.1923

- Webb, D.R., King, J.R., 1984. Effects of wetting of insulation of bird and mammal coats. J.
 Therm. Biol. 9, 189–191. https://doi.org/10.1016/0306-4565(84)90020-2
- Williams, C.T., Wilsterman, K., Zhang, V., Moore, J., Barnes, B.M., Buck, C.L., 2016. The
 secret life of ground squirrels: accelerometry reveals sex-dependent plasticity in aboveground activity. R. Soc. Open Sci. 3, 160404. https://doi.org/10.1098/rsos.160404
- Wingfield, J.C., Kelley, J.P., Angelier, F., 2011. What are extreme environmental conditions
 and how do organisms cope with them? Curr. Zool. 57, 363–374.
 https://doi.org/10.1093/czoolo/57.3.363
- Wingfield, J.C., Kitaysky, A.S., 2002. Endocrine responses to unpredictable environmental
 events: stress or anti-stress hormones? Integr. Comp. Biol. 42, 600–609.
 https://doi.org/10.1093/icb/42.3.600
- Wingfield, J.C., Moore, M.C., Farner, D.S., 1983. Endocrine responses to inclement weather in
 naturally breeding populations of White-Crowned sparrows (*Zonotrichia leucophrys pugetensis*). The Auk 100, 56–62. https://doi.org/10.1093/auk/100.1.56
- 837 Wingfield, J.C., Pérez, J.H., Krause, J.S., Word, K.R., González-Gómez, P.L., Lisovski, S., 838 Chmura, H.E., 2017. How birds cope physiologically and behaviourally with extreme 839 climatic events. Philos. Trans. R. Soc. B Biol. Sci. 372, 20160140. 840 https://doi.org/10.1098/rstb.2016.0140
- Young, P.J., 1990. Hibernating patterns of free-ranging Columbian ground squirrels. Oecologia
 842 83, 504–511. https://doi.org/10.1007/BF00317201

- Zammuto, R.M., Millar, J.S., 1985. Environmental predictability, variability, and Spermophilus
 columbianus life history over an elevational Gradient. Ecology 66, 1784–1794.
 https://doi.org/10.2307/2937374
- 846 Zervanos, S.M., Maher, C.R., Florant, G.L., 2014. Effect of body mass on hibernation strategies
- 847 of Woodchucks (*Marmota monax*). Integr. Comp. Biol. 54, 443–451.
 848 https://doi.org/10.1093/icb/ict100
- Zhang, V.Y., Buck, C.L., 2022. Seasonal patterns in behavior and glucocorticoid secretion of a
 specialist Holarctic tree squirrel (*Sciurus aberti*). J. Comp. Physiol. B 192, 541–559.
- 851 https://doi.org/10.1007/s00360-022-01429-6

852

854 Table and figure captions

855 Table 1. Number of samples analyzed (fecal samples with known body mass and individual 856 characteristics) for each weather event, condition (control and after), and age/sex category. In 857 total, 547 fecal samples were obtained from 272 different individuals.

Figure 1. The density of fecal sampling times and dates compare to snow and rain events are
presented for each weather event (grey filled area, snow depth in 2021 and 2022, and rain in
2022).

Figure 2. Weather events characterization: long-term trends in climate regarding past snow (days with snow on the ground) and rain (continuous rainfall) events from 2009-2022: (A) and (B) yearly number of snow and rain events, (C & E) yearly mean duration of snow and rain events, (D) duration of 2021 and 2022 snow events (in hours), (F) duration of 2022 rain event (in days), (G) mean yearly snow depth of events, (H) snow depth of 2021 and 2022 snow events (in cm), (I) mean yearly total precipitation of events, (J) total precipitation of 2022 rain event (in mm).

Figure 3. From behavioral observations during the snow event in 2022, we calculated the number of observations per scan (A), the percentage of individuals seen compared to the theoretical number of individuals alive and having already emerged from hibernation (B), the percentage of time spent foraging (C), and the total area used by individual (D). The last two were calculated independently for each sex/age category (yearlings in black squares, older females in black circles, older males in white circles). The grey filled area in the background corresponds to the snow depth on the meadow during the weather event.

Figure 4. Hourly percentage of time spent out of the burrow, or diurnal above-ground activityof all individuals during the period of the rain event in 2022. The above-ground activity

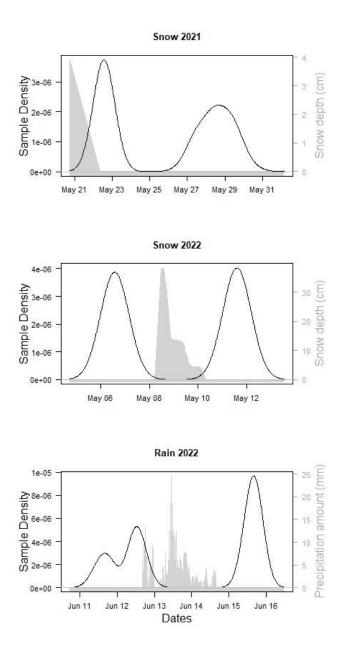
decreased during hours and days with rain (13th and 14th of June 2022, strong precipitation
presented in grey in background).

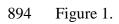
Figure 5. Fecal cortisol metabolite concentrations (FCM, left) and mass (right) comparisons
between the control (orange) and after the climatic event (light blue), for each climatic event
(A and B: snow in 2021, C and D: snow in 2022; E and F: rain in 2022) and for each sex/age
category (yearlings, older females, older males).

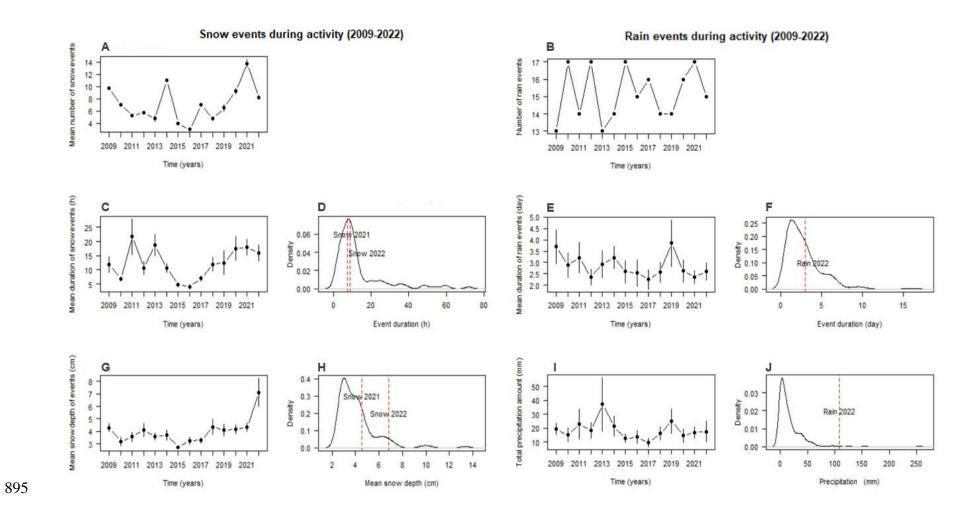
Figure 6. Comparison between theoretical (blue, calculated from other years) and observed (red, in 2022) weekly body mass (given in weeks since 1 January; week 15 = beginning of April, week 30 = end of July) during the active season of ground squirrels for each individual category (yearlings, older females, older males). The mean body mass (in g) along with standard errors is plotted for each week during active season. The vertical dashed lines represent the occurrence and duration of 2022 weather events (snow and rain).

890 Table 1.

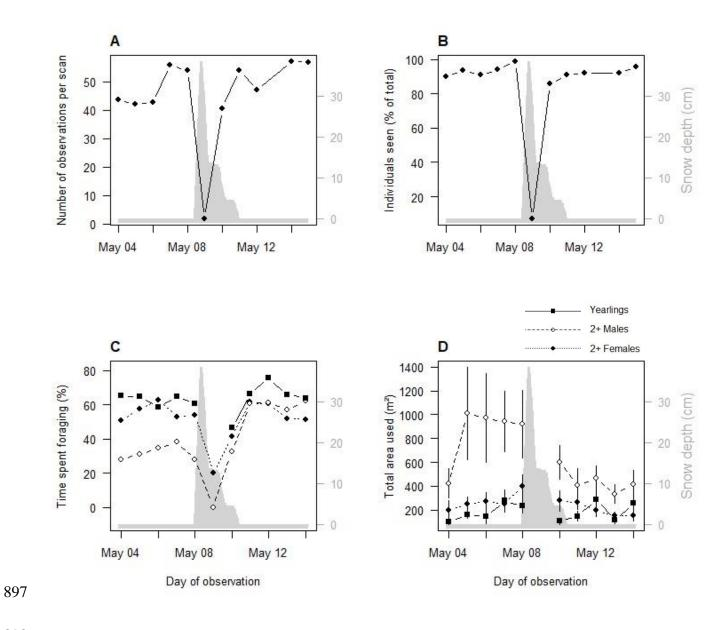
		Yearlings	2+ Males	2+ Females
Snow 2021	Control	58	24	58
(MA, MB, MC)	After weather event	38	23	63
Snow 2022	Control	27	20	53
(MA, MB, MC)	After weather event	33	24	47
Rain 2022	Control	16	9	12
(MB)	After weather event	17	9	16



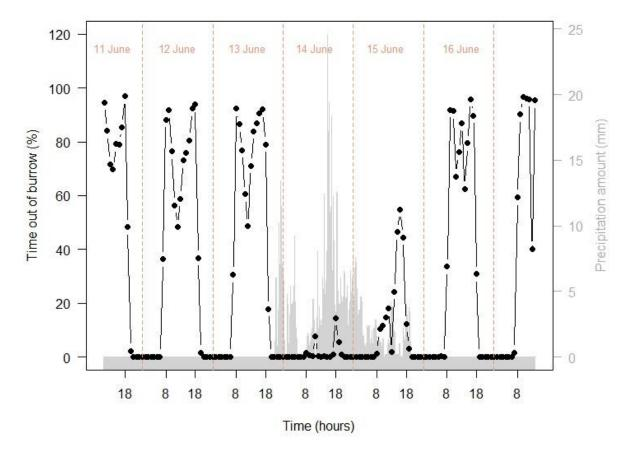




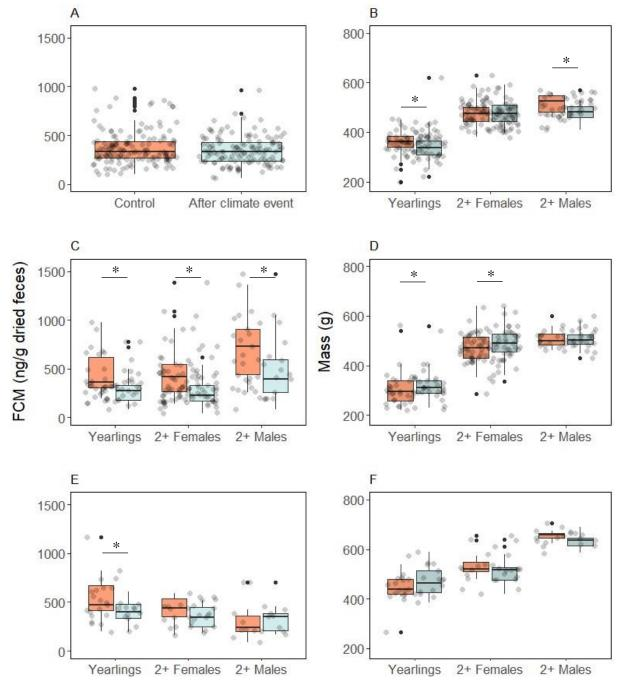
896 Figure 2.



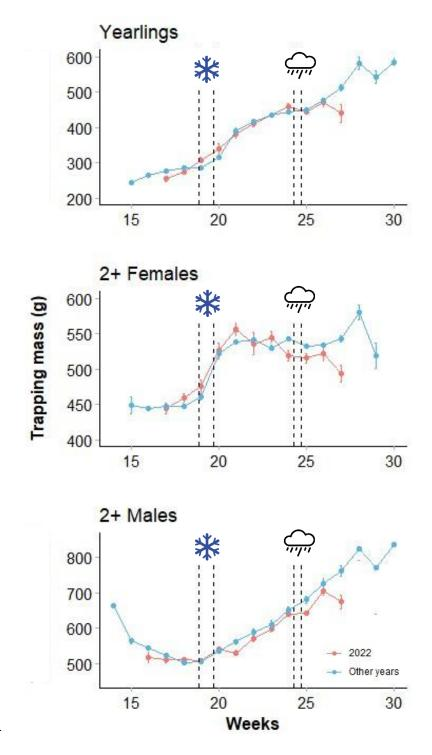
899 Figure 3.



901 Figure 4.



903 Figure 5.





905 Figure 6.