

Multi-year datasets of PM1 chemical composition and organic aerosol sources in different French urban and suburban areas

H. Chebaicheb, O. Favez, J. F. De Brito, B. Chazeau, J.-E. Petit, N. Marchand, C. Marchand, Véronique Riffault

▶ To cite this version:

H. Chebaicheb, O. Favez, J. F. De Brito, B. Chazeau, J.-E. Petit, et al.. Multi-year datasets of PM1 chemical composition and organic aerosol sources in different French urban and suburban areas. American Association for Aerosol Research 41st Annual Conference, Oct 2023, Portland, OR, United States. hal-04261973

HAL Id: hal-04261973

https://hal.science/hal-04261973

Submitted on 27 Oct 2023

HAL is a multi-disciplinary open access archive for the deposit and dissemination of scientific research documents, whether they are published or not. The documents may come from teaching and research institutions in France or abroad, or from public or private research centers. L'archive ouverte pluridisciplinaire **HAL**, est destinée au dépôt et à la diffusion de documents scientifiques de niveau recherche, publiés ou non, émanant des établissements d'enseignement et de recherche français ou étrangers, des laboratoires publics ou privés.

Multi-year datasets of PM₁ chemical composition and organic aerosol sources in different French urban and suburban areas

H. Chebaicheb, O. Favez, J.F. de Brito, F. Couvidat, B. Chazeau, J.-E. Petit, N. Marchand, C. Marchand, V. Riffault,













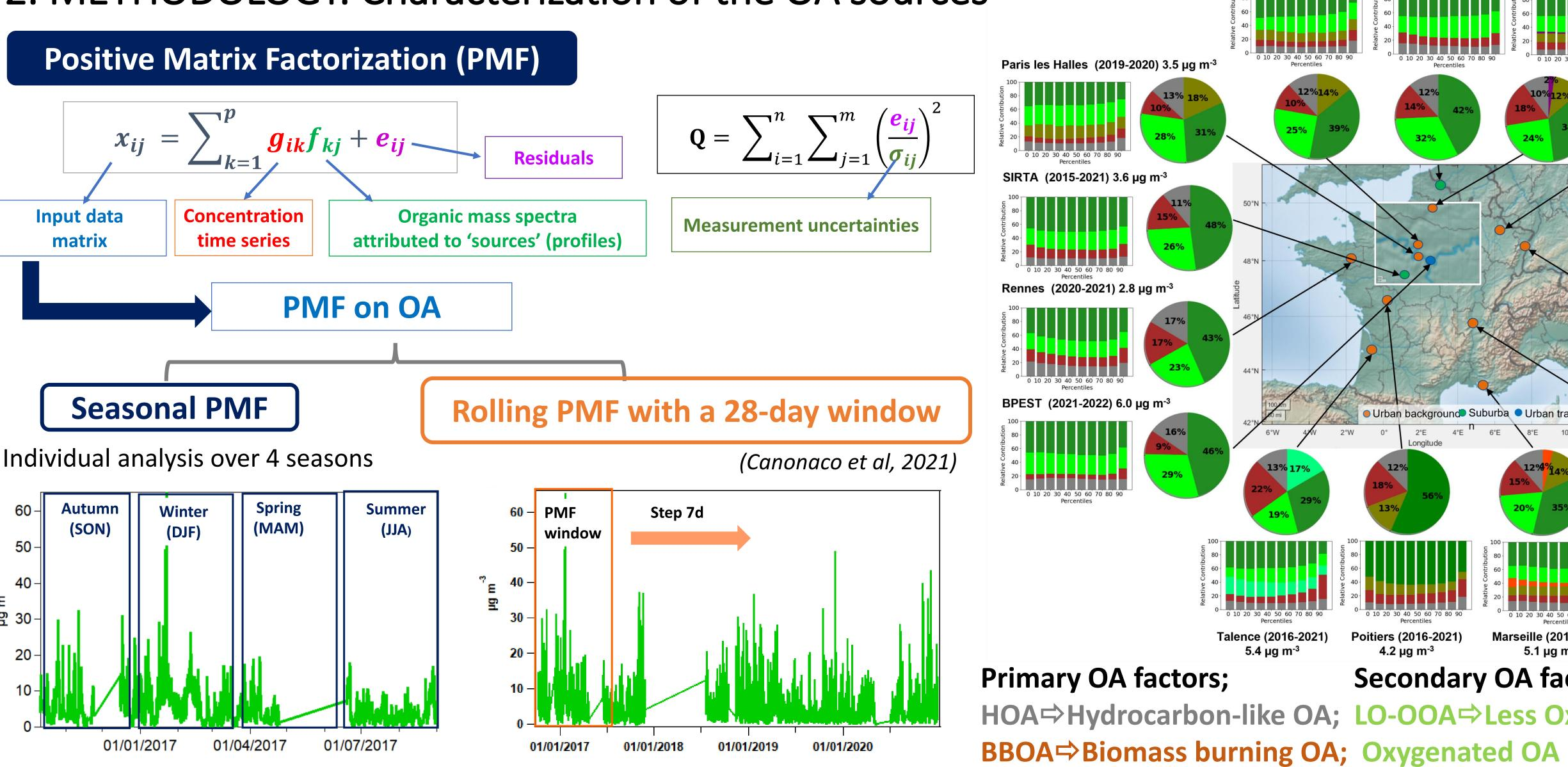




1. CONTEXT & OBJECTIVES

- ✓ Diverse impacts of particulate matter (PM) on climate (IPCC, 2021) and human health (WHO, 2021).
- ✓ Importance of Organic Aerosols (OA), a complex mixture of different emission sources and formation mechanisms.
- ✓ Exceedance of PM levels in various French cities (EEA, 2022)
- ☐ French long-term observations at (peri)-urban sites => CARA program (funded by the French Ministry of Ecological Transition).
- □ 13 datasets were collected for this analysis (2015-2021) using ACSM (Aerosol Chemical Speciation Monitor; NR-PM₁: OA, NH₄, SO₄, NO₃ et Cl; TR \approx 30 min) and *Aethalometer* (AE33; BC et σ_{abs} ; TR ≈ 1 min).

2. METHODOLOGY: Characterization of the OA sources

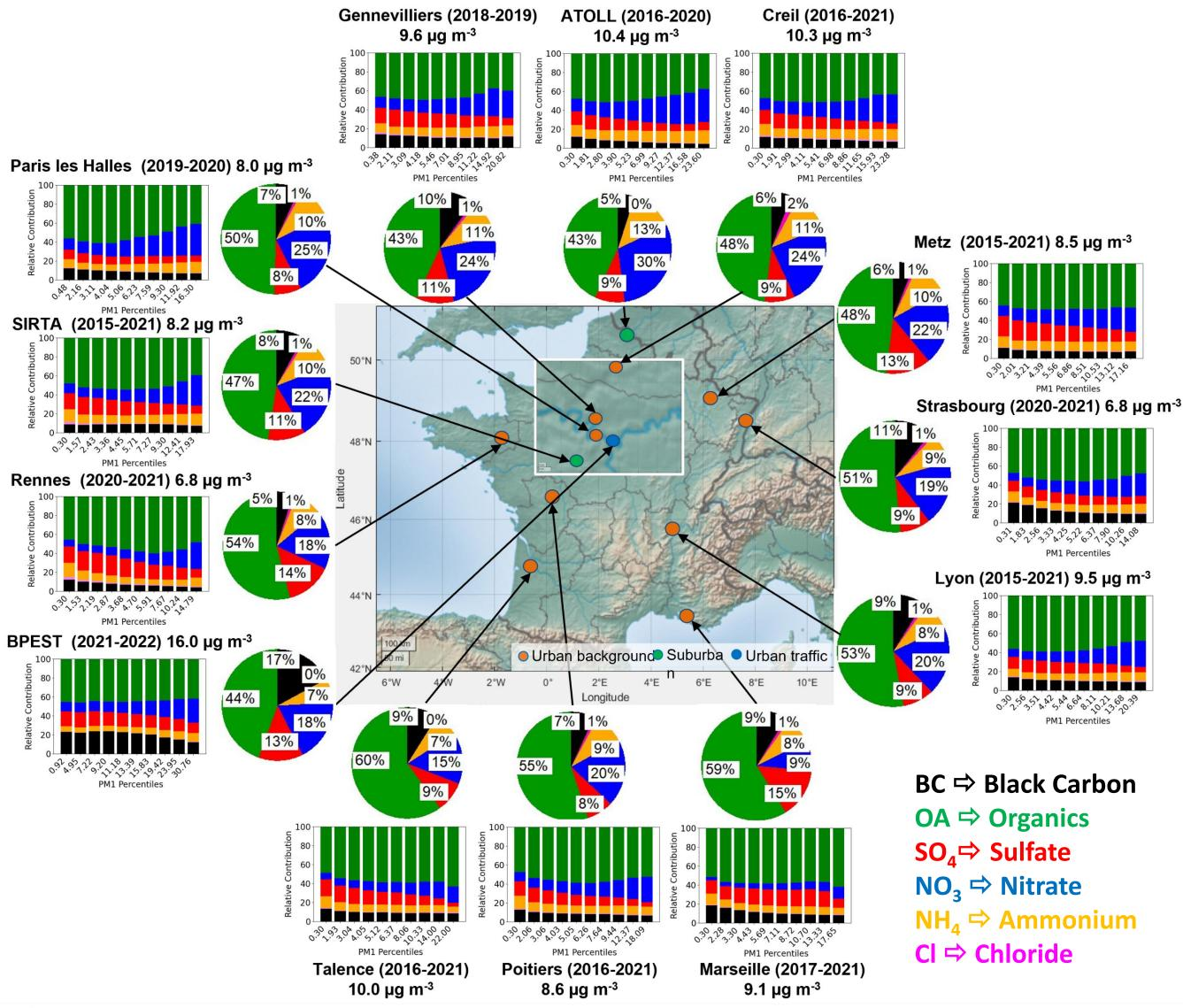


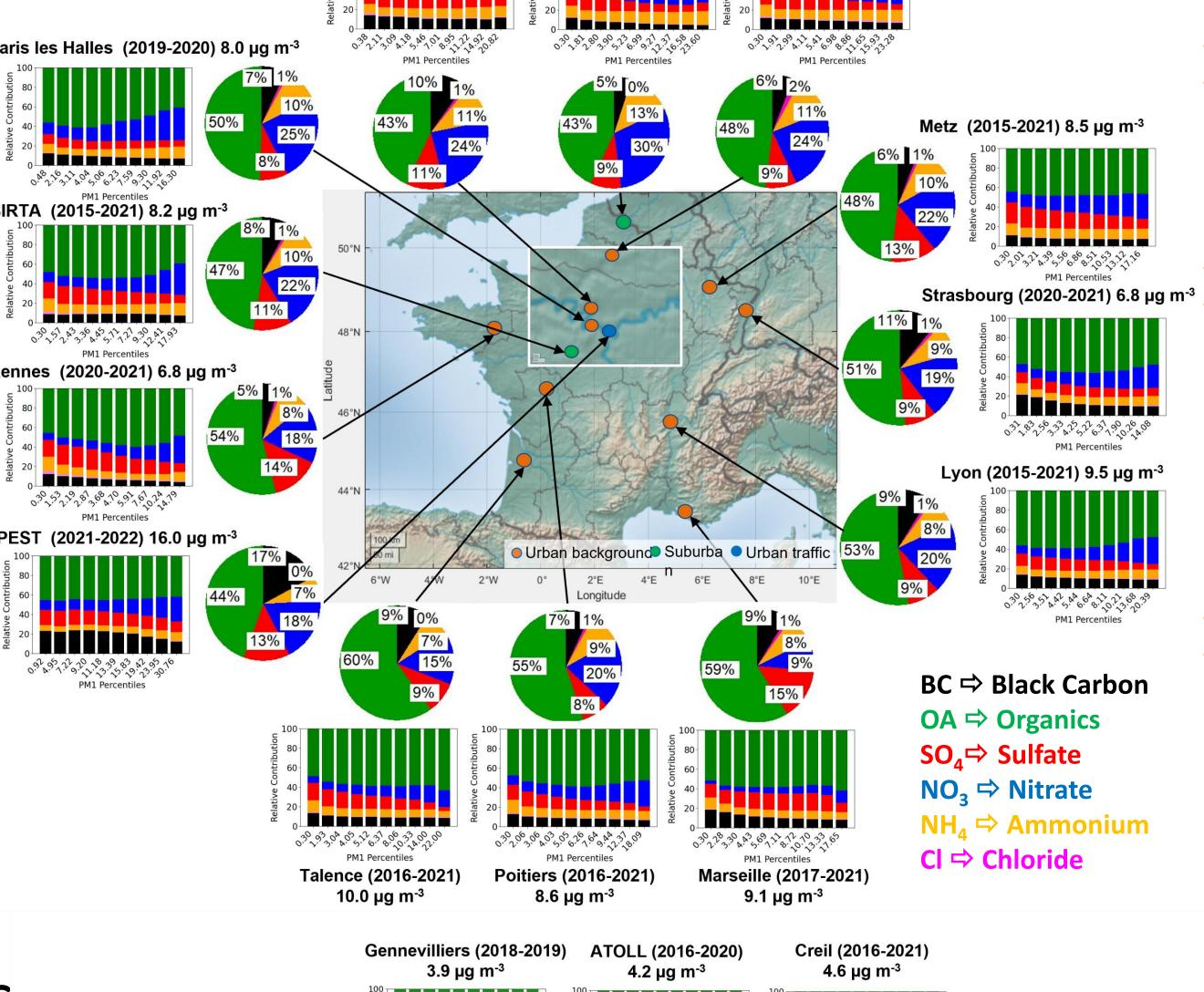
Intra-seasonal variability of profiles

3. RESULTS

Identification of OA factors

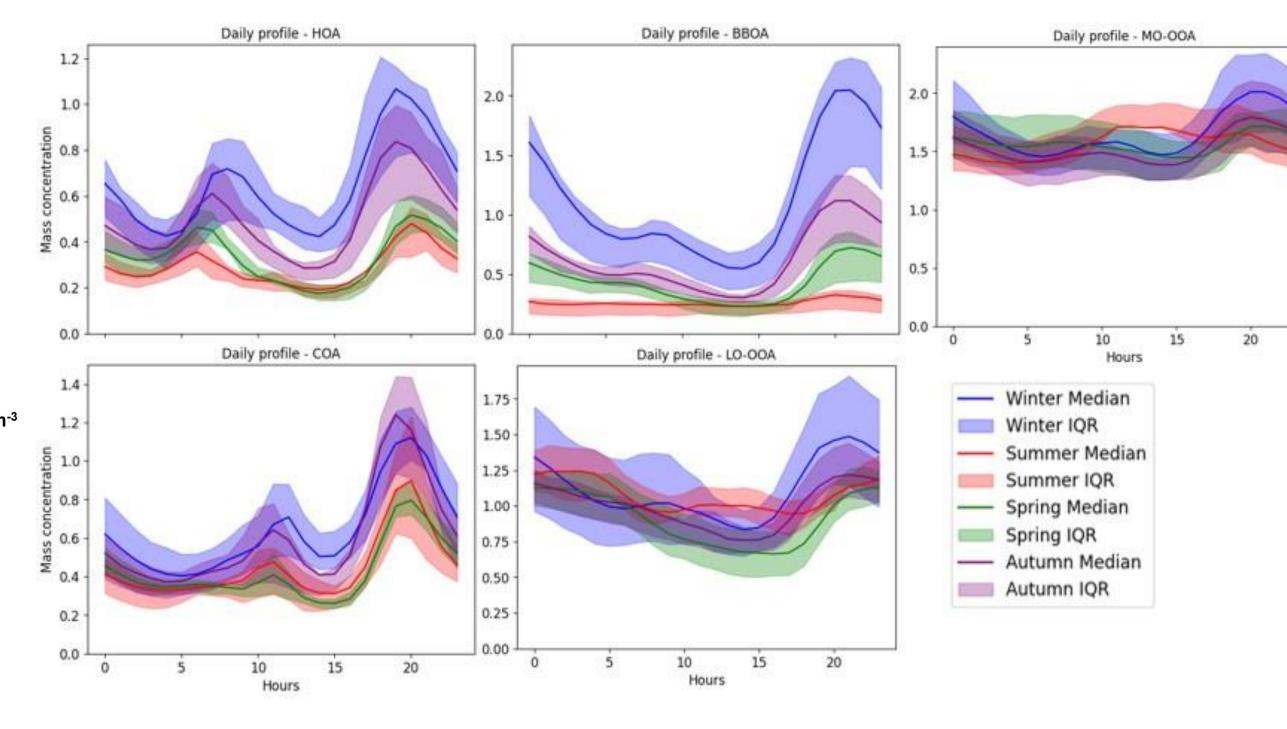
- > OOA dominates OA at all sites (74%).
- Strong seasonality for HOA and BBOA factors, with maximum concentrations in winter and autumn due to residential heating emissions, and decreasing in summer
- > POA from wood combustion increases with OA levels, dominating at highest OA loadings (pollution episodes).
- > Strong correlation between LO-OOA and BBOA in winter increases biomass combustion's contribution during cold periods.
- > Spatial and seasonal variabilities of f44 vs f43 in the OOA factors (LO-OOA and MO-OOA).





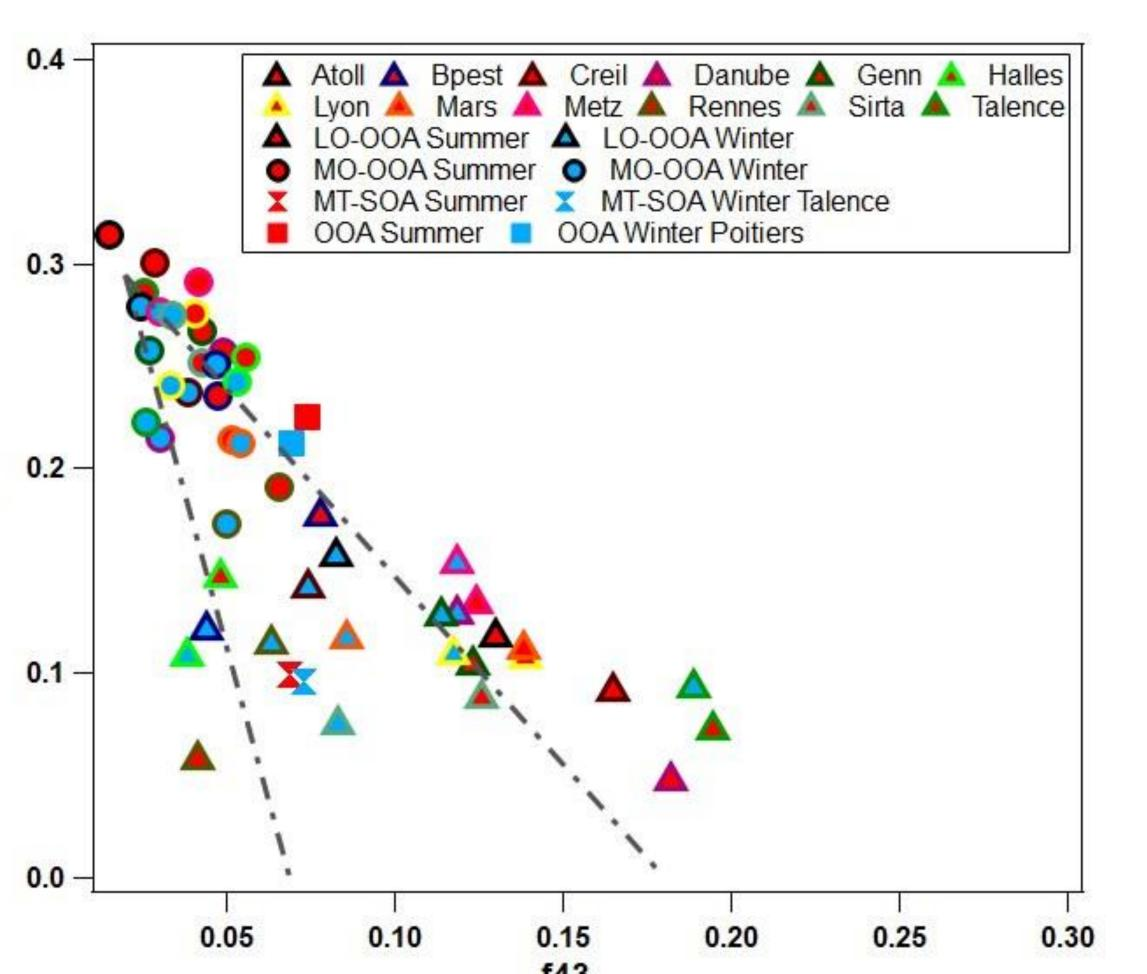


- Stations in central and southern France have higher OA mass concentrations (due to more intense secondary formation processes?).
- OA shows higher contributions to elevated PM1 levels during winter pollution episodes (due to the influence of biomass combustion?) and during summer due to the impact of secondary formation of organic compounds.
- > NO₂ contributions are more pronounced at northern sites due to more favorable conditions for the formation of AN particles, which play an during pollution episodes important role (particularly in spring).



4. CONCLUSIONS & PERSPECTIVES

- > Rolling PMF applied on 13 multi-annual datasets from the French air quality network.
- ➤ Oxidized OA (aged/secondary) dominated organic matter throughout all sites (74%).
- ➤ Biomass combustion dominates OA during winter (not only BBOA)
- >Unique factors or specific aged components identified at some of the sites. Further work is required to better constrain the oxidized factors => Future work includes comparison with the CHIMERE 3D model and filter-based aerosol tracers.



HOA→ **Hydrocarbon-like OA**; **LO-OOA**→ **Less Oxidized**

Sh-IndOA⇒Mixed shipping/industrial factor

58-OA⇒Site-specific OA; MT-SOA⇒Monoterpenes SOA

Secondary OA factors;

MO-OOA⇒More Oxidized OOA

BPEST (2021-2022) 6.0 µg m⁻³

5. REFERENCES

- IPCC: Short-Lived Climate Forcers. In Climate Change 2021: The Physical Science Basis. Contribution of Working Group I to the Sixth Assessment Report of the Intergovernmental Panel on Climate Change, 2021.
- WHO, Air Quality Guidelines: https://www.c40knowledgehub.org/s/article/WHO-Air-Quality-Guidelines.
- Canonaco, F., et al., 2021. AMT. 14, 923–943. https://doi.org/10.5194/amt-14-923-2021.
- European Environment Agency, 2022: https://www.eea.europa.eu//publications/air-quality-in-europe-

