

A Description of the Minimal Elements of Shi Regions in Classical Weyl Groups

Balthazar Charles

▶ To cite this version:

Balthazar Charles. A Description of the Minimal Elements of Shi Regions in Classical Weyl Groups. 34th Conference on Formal Power Series and Algebraic Combinatorics, IISc, Jun 2022, Bangalore, India. hal-04258739

HAL Id: hal-04258739 https://hal.science/hal-04258739

Submitted on 25 Oct 2023

HAL is a multi-disciplinary open access archive for the deposit and dissemination of scientific research documents, whether they are published or not. The documents may come from teaching and research institutions in France or abroad, or from public or private research centers. L'archive ouverte pluridisciplinaire **HAL**, est destinée au dépôt et à la diffusion de documents scientifiques de niveau recherche, publiés ou non, émanant des établissements d'enseignement et de recherche français ou étrangers, des laboratoires publics ou privés. *Séminaire Lotharingien de Combinatoire* **86B** (2022) Article #51, 12 pp.

A Description of the Minimal Elements of Shi Regions in Classical Weyl Groups

Balthazar Charles^{1*}

¹Université Paris-Saclay, CNRS, Laboratoire Interdisciplinaire des Sciences du Numérique, 91405, Orsay, France

Abstract. In this extended abstract, we show how a bijection between parking functions and regions of the Shi arrangement from Athanasiadis and Linusson [3] (in type A_n) and Armstrong, Reiner, and Rhoades [1] (in type B_n , C_n , D_n) allows for the computation of the minimal elements of the Shi regions. This gives a combinatorial interpretation of these minimal elements: they can be seen as counting non-crossing arcs in non-nesting arc diagrams.

Keywords: parking functions, Shi regions, classical Weyl groups, non-nesting partitions

The Shi arrangements are a well studied subject in algebraic combinatorics, and their investigation has generated a number of results of bijective nature (for instance [5, 6, 11]). Recently, a push has been made to understand the minimal elements of Shi regions in connection with [4, Conjecture 2] from Dyer and Hohlweg. In the case of a crystallographic root system Φ , Shi gives in [8] a description of the elements of the affine Weyl group associated to Φ as vectors in \mathbb{Z}^{Φ^+} . Shi [9] also proves in the crystallographic case that the Shi regions can be described by a so called *sign type* and that they have a unique minimal element. Given these two results, we ask ourselves how to compute the minimal element of a given sign type.

In [3], Athanasiadis and Linusson give a simple bijection between *parking functions* and Shi regions of type A_n , specifically as described by their sign type. In [1], Armstrong, Reiner, and Rhoades extend this bijection to all crystallographic root systems. We show in this extended abstract that this bijection can, in the classical type A_n , B_n , C_n , D_n be used to precisely describe the minimal element of each Shi region. This description is essentially combinatorial: in the simplest case A_n , if the parking function is described as a permutation together with a non-nesting partition, the coefficient of $e_i - e_j$ is the number of non-crossing arcs between the values *i* and *j*.

Although we assume some familiarity with crystallographic root systems and Weyl groups, we give some light background in Section 1 to fix the notations. In Section 2 we describe the minimal elements in type A_n with a detailed proof. Finally, in Section 3, we discuss how to extend the result in type B_n , C_n , D_n with sketches of proofs. As this is an extended abstract, we do not include the proofs in this last section.

^{*}balthazar.charles@universite-paris-saclay.fr

1 Affine Weyl groups and Shi regions

1.1 Affine Weyl Groups

Let *V* be an Euclidean space with inner product $\langle \cdot | \cdot \rangle$. Let Φ be an irreducible crystallographic root system in *V*. Additionally, we suppose that Φ spans *V*. For $\alpha \in \Phi$, $k \in \mathbb{Z}$, consider the orthogonal affine reflections:

$$s_{\alpha,k} = x \longmapsto x - 2 \left(\langle x \mid \alpha \rangle - k \right) \frac{\alpha}{\langle \alpha, \alpha \rangle}.$$

The *Weyl group* W (resp. *affine Weyl group* W) associated with Φ is the group generated by $\{s_{\alpha,0} \mid \alpha \in \Phi\}$ (resp. $\{s_{\alpha,k} \mid \alpha \in \Phi, k \in \mathbb{Z}\}$).

Let *f* be a linear form such that $\Phi \cap \ker f = \emptyset$. This gives a choice of *positive roots* $\Phi^+ = \Phi \cap f^{-1}\{\mathbb{R}^+\}$ and of *simple roots*, defined as the roots in Φ^+ that generate the extreme rays of $\operatorname{cone}(\Phi^+) = \sum_{\alpha \in \Phi^+} \mathbb{R}^+ \alpha$. We denote the set of simple roots by Δ . Because we supposed that Φ spans *V*, Δ is a basis of *V*.

Since Φ is crystallographic, it has the property that $\Phi^+ \subset \mathbb{N}\Delta$. This allows for the definition of the *root poset* on (Φ^+, \leq) where for $\alpha, \beta \in \Phi^+$ we say $\alpha \leq \beta$ if $\beta - \alpha \in \mathbb{N}\Delta$. This poset is graded by the *height* function $h: \Phi^+ \to \mathbb{N}$ where $h(\alpha)$ is the sum of the coefficients in the (unique) decomposition of α over Δ . The root poset has a unique maximal element called the *highest root* that will be denoted by α_0 .

1.2 Alcoves and Shi relations

Consider the collections of affine hyperplanes (respectively, half-spaces):

$$H_{\alpha,k} = \{ x \in V \mid \langle \alpha \mid x \rangle = k \}, \quad H_{\alpha,k}^+ = \{ x \in V \mid \langle \alpha \mid x \rangle > k \}, \quad H_{\alpha,k}^- = \{ x \in V \mid \langle \alpha \mid x \rangle < k \}$$

for $\alpha \in \Phi^+$ and $k \in \mathbb{Z}$. We denote the arrangement of the $H_{\alpha,k}$ hyperplanes by:

$$\mathcal{A} = \bigcup_{\alpha \in \Phi^+, k \in \mathbb{Z}} H_{\alpha, k}.$$

The connected components of $V \setminus A$ are called *alcoves*. The *fundamental chamber* and the *fundamental alcove* are, respectively:

$$C = \bigcap_{\alpha \in \Delta} H^+_{\alpha,0}, \qquad A_e = C \cap H^-_{\alpha_0,1}.$$

It is well known that the set of alcoves is in bijection with the affine Weyl group W, the bijection being $w \mapsto wA_e$. Given $w \in \widetilde{W}$ and its corresponding alcove A_w , define:

$$K(w) = (k(w, \alpha))_{\alpha \in \Phi^+}, \text{ where } k(w, \alpha) = \max\{i \in \mathbb{Z} \mid A_w \subset H^+_{\alpha, i}\}.$$

The map *K* is an injection of \widetilde{W} in \mathbb{Z}^{Φ^+} as it essentially is a description of the so-called *inversion set* of *w* (see [8]). We are interested in the elements of \mathbb{Z}^{Φ^+} of the form K(w) which we call *Shi vectors*. Shi vectors are characterized by Shi:

Theorem 1 ([10, Theorem 1.1]). Consider $v \in \mathbb{Z}^{\Phi^+}$. There exists some $w \in \widetilde{W}$ such that K(w) = v if and only if, for all $\alpha, \beta, \gamma \in \Phi^+$ such that $\alpha + \beta = \gamma$, we have $v_{\alpha} + v_{\beta} + \varepsilon_{\alpha,\beta} = v_{\gamma}$ for some $\varepsilon_{\alpha,\beta} \in \{0,1\}$. We call these equations the Shi relations.

Remark. We want to bring the attention of the reader to the fact that in Shi's original formulation given as reference, the condition on α , β , γ in the previous theorem is $\alpha^{\vee} + \beta^{\vee} = \gamma^{\vee}$ where for some non zero vector $v \in V$, v^{\vee} is defined as $2v/\langle v | v \rangle$. However, this is because the $H_{\alpha,k}$ are instead defined as $\{x \in V | \langle \alpha^{\vee} | x \rangle = 0\}$. In our convention, the successive applications of $\alpha \mapsto \alpha^{\vee}$ "cancel out", giving this formulation.

1.3 Shi arrangement and Shi regions

Definition 2. We denote by A_1 the *Shi arrangement* defined by:

$$\mathcal{A}_1 = \bigcup_{\alpha \in \Phi^+} (H_{\alpha,0} \cup H_{\alpha,1}).$$

The connected components of $V \setminus A_1$ are called the *Shi regions*.

The Shi arrangement A_1 being a sub-arrangement of A which defines the alcoves, for a Shi region R we have $\overline{R} = \bigcup_{A_w \cap R \neq \emptyset} \overline{A_w}$: said more loosely, a Shi region is a union of alcoves. Using this fact, for $w \in \widetilde{W}$ we (abusively) write that $w \in R$ to mean $A_w \subset R$.

Setting, for a real number x, $\operatorname{sign}(x) = -\operatorname{if} x < 0$, $\operatorname{sign}(x) = 0$ if x = 0 and $\operatorname{sign}(x) = +\operatorname{if} x > 0$, we can define $\operatorname{sign}(w)$ for $w \in \widetilde{W}$ as $(\operatorname{sign}(k(w, \alpha)))_{\alpha \in \Phi^+}$. We have the following (see [9] for a discussion):

Proposition 3. Let R be a Shi region. The value of sign(w) is constant for all $w \in R$. The sign type of R, denoted by sign(R), is defined as sign(w) for any $w \in R$. The map $R \mapsto sign(R)$ is an injection of the set of Shi regions in $\{-, 0, +\}^{\Phi^+}$.

Example 4. A consequence of Theorem 1 is that not all sign types are possible. In type A_2 for instance, we have 3 roots $e_1 - e_2, e_2 - e_3, e_1 - e_3$. Giving the signs in the order $(e_1 - e_2, e_1 - e_3, e_2 - e_3)$ (as we do everywhere a A_2 sign type appears in the remainder of this paper), the A_2 sign types are the following:

$$\left\{ \begin{array}{ll} (+,+,+), & (-,-,-), & (+,+,-), & (-,+,+), & (-,-,+), & (+,-,-), \\ (+,+,0), & (0,+,+), & (+,0,-), & (-,0,+), & (-,-,0), & (0,-,-), \\ & & (0,+,0), & (0,0,-), & (-,0,0), & (0,0,0) \end{array} \right\}.$$

Notice that replacing all the zeros of a possible A_2 sign type with pluses gives one of the possible A_2 sign types of the first row above. This is an important example as we will, in Sections 2 and 3, interpret triples of signs as an A_2 sign type.

Given the sign type sign(R) of some Shi region R, it seems natural to ask to exhibit an element $w \in \widetilde{W}$ such that sign(w) = sign(R). We can actually do slightly better than exhibit any element: in [9, Proposition 7.2], Shi proves that every Shi region has a *minimal element*. We set out to describe these minimal elements in Sections 2 and 3.

Proposition 5. Let *R* be a Shi region. There exists a unique minimal element $\min(R) \in R$ in the sense that for every $w \in R$ and every $\alpha \in \Phi^+$, $|k(\min(R), \alpha)| \le |k(w, \alpha)|$.

Remark. The minimal element can be defined in other equivalent ways: it is also the unique element such that $\sum_{\alpha \in \Phi^+} |k(w, \alpha)|$ is minimized, or the unique minimal element of *R* for the *left weak order* of \widetilde{W} . We refer to [9, Section 7] for details. For our application, the version of Proposition 5 is the most convenient.

2 Type A_n

In this section we systematically refer to root systems, Weyl groups, Shi regions.???? of type A_n , with the following usual conventions for the underlying root system Φ :

$$\Phi^+ = \{e_i - e_j \mid 1 \le i < j \le n+1\}, \qquad \Delta = \{e_i - e_{i+1} \mid 1 \le i \le n\}$$

If v is a vector indexed by Φ^+ , we abreviate the notation $v_{e_i-e_j}$ to $v_{i,j}$. It will sometimes be useful to write $v_{i,j}$ as $v_{j,i}$: this is non-ambiguous as $e_i - e_j \in \Phi^+$ if and only if i < j.

As usual, we have a realization of A_n as \mathfrak{S}_{n+1} . Let π be a permutation of $[\![1, n+1]\!]$. If $a, b \in [\![1, n+1]\!]$ are distinct, let $c = \pi(a)$, $d = \pi(b)$. We define an *arc* on π as $\{(a, c), (b, d)\}$: this choice of definition is motivated by the fact that we are interested both in the values at the extremities of an arc, and by the positions. Thus, π being fixed, we will designated the arc $\{(a, c), (b, d)\}$ by [a, b] or [b, a] when we care about positions, and (c, d) or (d, c) if we care about values. An *arc diagram* is a pair (π, P) where $\pi \in \mathfrak{S}_{n+1}$ and P is a partition of $[\![1, n+1]\!]$. If $P = \{P_1, \ldots, P_k\}$ and $P_i = \{p_{i,1}, \ldots, p_{i,k_i}\}$ with $p_{i,i} \leq p_{i,i+1}$ for all $i \in [\![1,k]\!]$, $j \in [\![1,k_i-1]\!]$, the *set of arcs* of (π, P) is:

Arcs
$$(\pi, P) = \{ [p_{i,j}, p_{i,j+1}] \mid i \in [[1, k]], j \in [[1, k_i - 1]] \}.$$

Note that we can recover *P* from the set of arcs, meaning we can graphically represent *P* by an arc diagram as in Figure 1. Two arcs [a, b] and [c, d] with a < b, c < d and a < c are *crossing* if a < c < b < d. They are *nesting* (in what we call a "*pictorial*" sense) if a < c < d < b. An arc diagram is *non-crossing* (resp. *non-nesting*) if no two of its arcs are crossing (resp. nesting).

2.1 The Athanasiadis–Linusson bijection with parking functions

In this section, we present a bijection between Shi regions of type A_{n-1} and certain types of arc diagrams given by Athanasiadis and Linusson in [3].

Consider a Shi region of type A_{n-1} given by its sign type $v = (v_{i,j})_{1 \le i < j \le n}$. Construct the vector $I = (|\{v_{i,j} = 0 \text{ or } + | j \in [\![1, n]\!]\}|)_{1 \le i < n}$. From [3], this is the inversion vector of some $\pi \in \mathfrak{S}_n$, meaning that there exists a unique $\pi \in \mathfrak{S}_n$ such that I_i is equal to the number of values lower than *i* that appear to the left of *i*. Finally, for every $1 \le i < j \le n$, if $v_{i,j} = +$, add an arc between *i* and *j*, removing any arc that contains another.

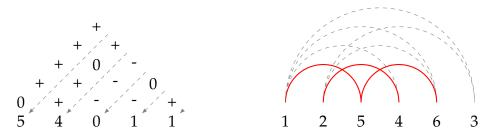


Figure 1: Example of computation of the Athanasiadis–Linusson bijection. The sign type v is given as a pyramid: $v_{i,j}$ is the *i*-th sign from the left on the j - i-th row from the bottom. For instance, the "middle 0" is $v_{2,5}$.

By construction, the set of arcs is non-nesting, and any block of the partition is sorted (meaning if the positions p < q are in the same block, then $\pi(p) < \pi(q)$).

Theorem 6 ([3, Theorem 2.2]). *This defines a bijection between Shi regions in type* A_{n-1} *and non-nesting arc diagrams with sorted blocks on* $[\![1,n]\!]$ *. For the purpose of this paper, we call* (type A_{n-1}) parking function *any such diagram* (π, P) .¹

2.2 The minimal elements

In this section, we prove the following result:

Proposition 7. Let *R* be a Shi region, v = sign(R). Let (π, P) be the parking function associated to *v*. We define $\eta_{i,j}$ to be the maximal number of non-crossing arcs of *P* between the values *i* and *j*. The vector $m \in \mathbb{Z}^{\Phi^+}$ defined as follows is *R*'s minimal element:

$$m_{i,j} = \begin{cases} \eta_{i,j} & \text{if } v_{i,j} = 0, +, \\ -(\eta_{i,j} + 1) & \text{if } v_{i,j} = -. \end{cases}$$

This, together with Theorem 6, gives an explicit bijection between parking functions and the minimal elements of the Shi regions. The following lemma is the main ingredient for proving our proposition.

Lemma 8. Let *P* be a non-nesting partition of $\llbracket 1, n \rrbracket$ (meaning it forms a non-nesting arc diagram with the identity permutation). Let $\eta \in \mathbb{N}^{\Phi^+}$ as defined in Proposition 7. Then for any $1 \le a < b < c \le n$, $\eta_{a,c} = \eta_{a,b} + \eta_{b,c} + \varepsilon_{\eta}$, with $\varepsilon_{\eta} \in \{0,1\}$.²

¹Because from [3, Theorem 2.2], these diagrams are in bijection with the usual parking functions.

²Although ε_{η} depends on *a*, *b*, *c*, we do not signify it by the notation, as it is always clear in context.

Proof. For $i, j \in [\![1, n]\!]$, let $S_{i,j}$ be a set of non-nesting, non-crossing arcs between i and j of maximal cardinality. It is clear that $\eta_{a,c} \ge \eta_{a,b} + \eta_{b,c}$ since $S_{a,b} \cup S_{b,c}$ is a set of non-crossing, non-nesting arcs. Conversely, in $S_{a,c}$, by definition of η , at most $\eta_{a,b}$ arcs are between a and b and similarly for b and c. Any arc in $S_{a,b}$ that is not between a and b or b and c must therefore be of the form (d, e) with d < b < e and two such arcs must be either nesting or crossing. Thus $S_{a,b}$ contains at most $\eta_{a,b} + \eta_{b,c} + 1$ elements.

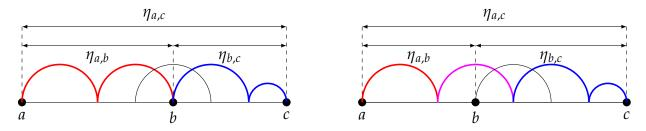


Figure 2: Illustration of Lemma 8: the arcs of $S_{a,b}$ are represented in bold. On the left, the case where $\varepsilon_{\eta} = 0$, on the right, the case where $\varepsilon_{\eta} = 1$. Note that we need not to choose the same set of non-nesting non-crossing arcs to compute $\eta_{a,b}$, $\eta_{b,c}$ and $\eta_{a,c}$.

Proof of Proposition 7. Firstly, we show that the vector *m* is a Shi vector, meaning it verifies the Shi relations $m_{a,c} = m_{a,b} + m_{b,c} + \varepsilon_m^3$ for $1 \le a < b < c \le n + 1$. Interpret $(v_{a,b}, v_{a,c}, v_{b,c})$ as an A_2 sign type: applying the Athanasiadis–Linusson bijection, we associate it to a permutation of $\mathfrak{S}_{\{a,b,c\}}$ called its *pattern*. The pattern is unchanged when replacing all zeros with pluses in a sign type, leaving 6 cases to check: we do so in Table 1 (patterns are given on $\{a, b, c\} = \{1, 2, 3\}$ for simplicity).

Sign type	Pattern	<i>m</i> _{1,3}	=	<i>m</i> _{1,2}	+	<i>m</i> _{2,3}	+	ε_m
(+,+,+)	1,2,3	$\eta_{1,2} + \eta_{2,3} + \varepsilon_{\eta}$	=	$\eta_{1,2}$	+	η _{2,3}	+	ε_{η}
(+,+,-)	1,3,2	$\eta_{1,2} - \eta_{2,3} - \varepsilon_{\eta}$	¦ =	$\eta_{1,2}$	+ -	$-(\eta_{2,3}+1)$	+	$1 - \varepsilon_\eta$
(-,+,+)	2,1,3	$\eta_{2,3} - \eta_{1,2} - \varepsilon_{\eta}$	¦ = –	$(\eta_{1,2}+1)$	+	η _{2,3}	+	$1 - \varepsilon_\eta$
(-, -, +)	2,3,1	$-(\eta_{1,2}-\eta_{2,3}-\varepsilon_{\eta}+1)$	¦ = -	$(\eta_{1,2} + 1)$	+	$\eta_{2,3}$	+	$arepsilon_\eta$
(+, -, -)	3,1,2	$-(\eta_{3,2}-\eta_{1,2}-\varepsilon_{\eta}+1)$! =	$\eta_{1,2}$	+ -	$-(\eta_{2,3}+1)$	+	$arepsilon_\eta$
(-, -, -)	3, 2, 1	$-(\eta_{3,2}+\eta_{1,2}+\varepsilon_{\eta}+1)$; = -	$(\eta_{1,2} + 1)$	+ -	$-(\eta_{2,3}+1)$	+	$1 - \varepsilon_\eta$

Table 1: In each case we translate the Shi relation according to our Proposition 7. Notice that every time, the ε_{η} given by Lemma 8 gives $\varepsilon_{m} \in \{0, 1\}$: *m* is a Shi vector.

Secondly, we show that *m* is minimal. Let $1 \le a < b \le n + 1$ and $c = \pi^{-1}(a), d = \pi^{-1}(b)$. We proceed by strong induction on |c - d|. If |c - d| = 1, the definition of the Athanasiadis–Linusson bijection authorizes only three cases: either $c < d, \eta_{a,b} = 1$ so $m_{a,b} = 1$; $c < d, \eta_{a,b} = 0$ so $m_{a,b} = 0$ or $c > d, \eta_{a,b} = 0$ so $m_{a,b} = -1$. In all 3 cases, this is

³Same remark as footnote 2.

the minimal possible value that respects the sign type. Suppose now that |c - d| = k > 1. If $S_{a,b} = \{(a,b)\}$ or $S_{a,b} = \emptyset$ we are in the same situation as before and *m* could not be smaller. Otherwise, we may choose an extremity *e* of some arc in $S_{a,b}$, strictly between the positions *c* and *d* such that Lemma 8 applied to *a*, *e*, *b* yields $\varepsilon_{\eta} = 0$. Depending on the pattern formed by *a*, *e*, *b*, we have again six cases, which we check in Table 2.

a,e,b	Sign type	$m_{a,b}$	I	$m_{a,e}$		$m_{e,b}$		ε_m
1,2,3	(+,+,+)	$\eta_{1,2} + \eta_{2,3}$	= +	$\eta_{1,2}$	+	$\eta_{2,3}$	+	0
1,3,2	(+,+,-)	$\eta_{1,3} + \eta_{3,2}$	¦ = +	$\eta_{1,3}$	-	$-(\eta_{2,3}+1)$	-	1
2,1,3	(-,+,+)	$\eta_{2,1} + \eta_{1,3}$	¦ = -	$-(\eta_{1,2}+1)$	+	$\eta_{1,3}$	-	1
2,3,1	(-, -, +)	$-(\eta_{2,3}+\eta_{3,1}+1)$	¦ = -	$\eta_{2,3}$	+	$-(\eta_{1,3}+1)$	-	0
3,1,2	(+, -, -)	$-(\eta_{3,1}+\eta_{1,2}+1)$	= +	$-(\eta_{2,3}+1)$	-	$\eta_{1,2}$	-	0
3, 2, 1	(-,-,-)	$-(\eta_{3,2}+\eta_{2,3}+1)$. = +	$-(\eta_{2,3}+1)$	+	$-(\eta_{1,2}+1)$	+	1

Table 2: The formula for *m* gives a minimal vector. We first express $m_{a,b}$ as given by our Proposition, and then using the Shi relations. Notice the last column: in every case, depending on the sign of $m_{a,b}$ and whether ε_m is added or subtracted, ε_m takes the value that minimizes the absolute value of $m_{a,b}$.

If we make the induction hypothesis that our formula gives the minimal possible coefficient for $m_{i,j}$ with $|\pi^{-1}(i) - \pi^{-1}(j)| < k$, then $m_{a,e}$ and $m_{e,b}$ are minimal and, from Table 2, so is $m_{a,b}$.

3 Generalization to classical types

3.1 Generalized parking functions

In this section it will be useful to see a Shi region *R* with sign type *v* as defined by inequalities. Specifically, *R* can be defined as the set of vectors $x \in V$ such that:

$$\text{for all } \alpha \in \Phi^+, \quad \langle x | \alpha \rangle < 0 \text{ if } v_\alpha = -, \quad 0 < \langle x | \alpha \rangle < 1 \text{ if } v_\alpha = 0, \quad 1 < \langle x | \alpha \rangle \text{ if } v_\alpha = +.$$

The *floors* of *R* are the roots $\alpha \in \Phi^+$ such that the inequality $1 < \langle x | \alpha \rangle$ is irredundant in the above set of inequalities (equivalently, such that $H_{\alpha,1}$ contains a facet of \overline{R} and $R \subset H_{\alpha,1}^+$). The set of floors of *R* is denoted by fl(R).

The philosophy of Athanasiadis and Linusson's bijection is to encode a Shi region by two things: an element $w \in W$ and the floors of R. The element w allows to situate R with respect to the hyperplanes $H_{\alpha,0}$, while the floors give the missing information about the (relevant) $H_{\alpha,1}$. The fact that these floors form a non-nesting partition is not a "type A_n miracle" and the objective of this paragraph is to state a result from Armstrong, Reiner and Rhoades [1] that generalizes this labeling of Shi regions to the other crystallographic groups. To that end, we need to define the notions of non-nesting partition (following Postnikov [7, Remark 2]), and of parking functions (using a slightly modified, low-tech version of the definition from [1]) in other Weyl types.

Definition 9. Recall the definition of root poset from §1.1. A *non-nesting partition* (of type *W*) is an antichain of the root poset Φ^+ .

Importantly, this definition coincides with the "pictorial" notion of non-nesting partition in type A_n . The question of interpreting this definition in the "pictorial" sense used in Section 2 for the types B_n , C_n , D_n is discussed in the next paragraph.

Definition 10 (Parking function). Let *W* be a Weyl group and Φ^+ the set of its positive roots. A (*type W*) *parking function* is a pair (*w*, *P*) where *P* is a non-nesting partition of type *W* and *w* is an element of *W* such that for all $\alpha \in P, w(\alpha) \in \Phi^+$.

Theorem 11 ([1, Proposition 10.3]). Let W be a Weyl group.

- Let R be a region of the Shi arrangement of W and w the unique element of W such that $R \subset wC$. Then $w^{-1}fl(R)$ is a non-nesting partition.⁴
- The map that associates to a region R the pair $(w, w^{-1}fl(R))$ is a bijection between Shi regions and parking functions.

Comparing this result with Theorem 6, the roots in $w^{-1}(fl(R))$ can be seen as the arcs of the arc diagram. The use of w^{-1} comes from the fact that two arcs are nesting or not only depends on the positions of their extremities: the root α gives the values of the arc while $w^{-1}(\alpha)$ gives its positions.

3.2 Types B_n, C_n, D_n

Definition 12. The root systems described in Table 3 are called the *classical root systems*.

Туре	Φ^+	$ $ Δ
A_n	$e_i - e_j$ for $i, j \in [[1, n]], i < j$	$e_i - e_{i+1}$ for $i \in [[1, n]]$
B_n	$e_i \pm e_j$ for $i, j \in [[1, n]], i < j, e_i$ for $i \in [[1, n]]$	$e_n, e_i - e_{i+1}$ for $i \in [[1, n-1]]$
C_n	$e_i \pm e_j$ for $i, j \in [[1, n]], i < j, 2e_i$ for $i \in [[1, n]]$	$2e_n, e_i - e_{i+1}$ for $i \in [[1, n-1]]$
D_n	$e_i \pm e_j$ for $i, j \in \llbracket 1, n \rrbracket$, $i < j$	$e_{n-1} + e_n, e_i - e_{i+1}$ for $i \in [[1, n-1]]$

⁴Note that in [1], the authors actually prove the result for the *ceilings* of *R*, that is the roots α such that the inequality $\langle v | \alpha \rangle < 1$ for $v \in R$ is irredundant. However, the proof is the same, replacing "ceilings inequalities" with "floor inequalities" wherever they appear.

When examining the proof of Proposition 7, the essential element appears to be Lemma 8. Thus we need to check mainly two things:

In type A_n, we used the fact that a relation α + β = γ corresponds to a triple of integers in [1, n] on which we applied Lemma 8. This implicitly used the realization of A_n as a permutation group. As B_n, C_n, D_n can also be realized as permutation groups of [-n, n], this extends to all classical groups, using the correspondence between roots and pairs of integers given in Table 4.

Root
$$e_i - e_j$$
 $e_i + e_j$ $2e_i$ e_i Extremities i to j and $-j$ to $-i$ i to $-j$ and j to $-i$ i to $-i$ i to 0 and 0 to $-i$

Table 4: Roots and corresponding arcs in classical types. The table gives the *positions* of the extremities of the arcs when constructing the arc diagram from a partition *P*, and the *values* of the extremities when computing the minimal Shi vector.

It is easy to check that all the relations between roots on which Theorem 1 applies correspond to suitable integer triples (for instance, the relation $e_i - e_j + e_i + e_j = 2e_i$ can correspond to (i, j, -i) or (-i, -j, i))

2. Lemma 8 applies only for the "pictorial" notion on non-nesting arcs, meaning for two arcs [a, b], [c, d] with a < b, c < d and a < c we do not have a < c < d < b. Thus, to use Theorem 11, we need to get a "pictorial" representation of the "antichain" definition of non-nesting. We discuss this point below. In particular, this requires an extension of Lemma 8 in the case D_n .

Type B_n , C_n : The groups B_n and C_n are isomorphic to the permutation group:

$$\{\pi \in \mathfrak{S}_{\llbracket -n,n \rrbracket} \mid \text{for all } i \in \llbracket 1,n \rrbracket, \pi(i) = -\pi(-i)\}.$$

Note that although B_n and C_n are isomorphic, they require a slightly different treatment as their Shi arrangements are not the same. Given such a permutation π , we write it as the sequence of its values in the following order:

$$\pi(1)$$
 $\pi(2)$... $\pi(n)$ 0 $\pi(-n)$... $\pi(-2)$ $\pi(-1)$

By convention, we say that the identity permutation written in this format is sorted. We define arc diagrams as before: given a Shi region R, we compute the corresponding parking function (π, P) , we write π as above, and then, for every root in P, we draw arcs between *positions* encoded by the root as specified in Table 4: the difference between B_n and C_n is reflected in the fact that $2e_i$ and e_i do not correspond to the same arcs. It is known (see for instance [2]) that, using these conventions, a non-nesting partition in the

"antichain" sense corresponds to a non-nesting partition in the "pictorial" sense as we have used in Section 2.

Given $i, j \in [-n, n]$ and for $T \in \{B_n, C_n\}$, we define $\eta_{i,j}^T$ as the maximal number of non-nesting non-crossing arcs that can be chosen between the *i* and *j*.

Type D_n : The group D_n is isomorphic to the permutation group:

 $\{\pi \in B_n \mid \{i \in \llbracket 1, n \rrbracket \mid \pi(i) < 0\}$ has even cardinality $\}$.

Given such a permutation π , we will write it as the sequence of its values in the following order:

$$\pi(1)$$
 $\pi(2)$ \cdots $\pi(n-1)$ $\pi(n)$ $\pi(-n+1)$ \cdots $\pi(-2)$ $\pi(-1)$ $\pi(-1)$

Again, by convention, we say that the identity permutation written in this format is sorted, meaning *n* and -n are incomparable, both greater than n - 1 and both lesser than -n + 1. We do this to "solve" an issue noted in [2]: if we simply ordered the elements of [-n, n] as we did in case B_n , C_n , the antichain $\{e_{n-1} - e_n, e_{n-1} + e_n\}$ in type D_n would correspond to two nesting arcs. By making *n* and -n incomparable we preserve the correspondence between the "antichain" definition of non-nesting and the "pictorial" definition. This has the advantage to (almost) allow us the use of Lemma 8 when we define arc diagrams as before: for (π, P) , write π in the above format, then draw arcs as indicated by Table 4. The drawback is that the definition of the arc-counting vector η is slightly more complicated. See Figure 3 for a sketch of a proof the following Lemma.

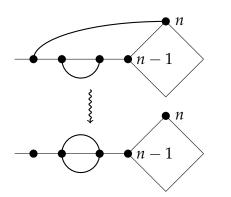
Lemma 13. Let $(\operatorname{Id}_{[-n,n]}, P)$ be a non-nesting arc diagram of type D_n . Let $a, b \in [[-n,n]] \setminus \{0\}$. We define $\eta_{a,b}^+$ (resp. $\eta_{a,b}^-$) as the maximal number of non-nesting, non-crossing arcs between a and b, excluding arcs connected to -n (resp. to n). Define $\eta_{a,b}^D = \max(\eta_{a,b}^+, \eta_{a,b}^-)$. Then we have $\eta_{a,c}^D = \eta_{a,b}^D + \eta_{b,c}^D + \varepsilon_{\eta}$, with $\varepsilon_{\eta} \in \{0,1\}$.

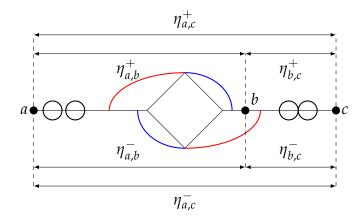
Describing the minimal elements. Given the preceding points, the proof of the following Proposition is, with small caveats, essentially the same as in type A_n .

Proposition 14. Let *R* be a Shi region of type $T \in \{B_n, C_n, D_n\}$ of sign type v = sign(R). Let (π, P) be the arc diagram of type *T* associated to *v*. We define *m* as:

$$m_{lpha} = egin{cases} \eta_{i,j}^T & ext{if } v_{lpha} = 0,+, \ -(\eta_{i,j}^T+1) & ext{if } v_{lpha} = -, \end{cases}$$

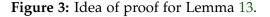
where i, j are given by Table 3 depending on α . Then m is R's minimal element.





(a) Except in $\pm n$, a symmetric choice of arcs to compute $\eta_{a,b}$ can be made, thus

(b) allowing to reason on this kind of picture. Different cases corresponding to the positions of *a*, *b*, *c* must be checked.



As in type A_n , this construction together with the bijection from Theorem 11 give an explicit bijection between parking functions of type T and the minimal elements of the Shi regions of type T.

4 Final remarks

Two main questions arise when considering this construction. Firstly, how to extend it to exceptional types? An analysis of this arc counting method prompts a formulation only in terms of roots: given an antichain P, η_{α} can be defined as the maximal possible number of occurrences of elements of P when writing α as a sum of positive roots. In the classical types this corresponds to the definition used in this paper, and it still makes sense in all crystallographic types. However, to prove that this definition verifies Lemma 8, we have strongly used the permutation groups realizations in the classical types but no equivalent realization exists in the exceptional cases. As of now, it appears that further examination of the root poset is needed in this context.

Secondly, for $m \in \mathbb{N}_{>0}$, a *m*-Shi arrangement can be defined. Can this construction be extended to the *m*-Shi arrangements? In [3], Athanasiadis and Linusson extend their bijection the *m*-Shi regions. Due to the similar use of non-nesting arc diagrams, it seems that our description of the minimal elements can be extended to *m*-Shi arrangements, at least in type A_n .

Acknowledgments

This work was initiated in a working group with Antoine Abram, Nathan Chapelier-Laget and Elias Thouant, whom the author thanks. The author also wants to thank Hugo Mlodecki and Daniel Tamayo-Jiménez for many interesting discussions on this matter as well as renew his thanks to Nathan Chapelier-Laget for providing many references and writing advice.

References

- D. Armstrong, V. Reiner, and B. Rhoades. "Parking spaces". Adv. Math. 269 (2015), pp. 647– 706. DOI.
- [2] C. A. Athanasiadis. "On noncrossing and nonnesting partitions for classical reflection groups". *Electron. J. Combin.* **5**.1 (1998), R42. DOI.
- [3] C. A. Athanasiadis and S. Linusson. "A simple bijection for the regions of the Shi arrangement of hyperplanes". *Discrete Math.* **204**.1-3 (1999), pp. 27–39. DOI.
- [4] M. Dyer and C. Hohlweg. "Small roots, low elements, and the weak order in Coxeter groups". *Adv. Math.* **301** (2016), pp. 739–784. DOI.
- [5] S. Fishel and M. Vazirani. "A bijection between dominant Shi regions and core partitions". *European J. Combin.* **31**.8 (2010), pp. 2087–2101. DOI.
- [6] D. Levear. "A bijection for Shi arrangement faces". Sém. Lothar. Combin. 82B (2020), Art. 47, 12. Link.
- [7] V. Reiner. "Non-crossing partitions for classical reflection groups". Discrete Math. 177.1-3 (1997), pp. 195–222. DOI.
- [8] J. Y. Shi. "Alcoves corresponding to an affine Weyl group". J. London Math. Soc. (2) 35.1 (1987), pp. 42–55. DOI.
- [9] J. Y. Shi. "Sign types corresponding to an affine Weyl group". J. London Math. Soc. (2) 35.1 (1987), pp. 56–74. DOI.
- [10] J. Y. Shi. "On two presentations of the affine Weyl groups of classical types". J. Algebra 221.1 (1999), pp. 360–383. DOI.
- [11] E. Tzanaki and M. Kallipoliti. "Bijections of dominant regions in the *m*-Shi arrangements of type *A*, *B* and *C*". *Discrete Mathematics & Theoretical Computer Science* (2015). Link.